

# TABLE OF CONTENTS

GENERAL INFORMATION	
Table of Contents, Quick Facts	1
2006-07 Schedule	2
2006-07 Roster	
2006-07 Preview	
2000 01 11011011 1111111111111111111111	
PLAYER PROFILES	
Dewey Burke	
Wes Miller	
Reyshawn Terry	
Quentin Thomas	
Surry Wood	
Marc Campbell	
Mike Copeland	
Bobby Frasor	21-23
Marcus Ginyard	24-26
Danny Green	27-29
Tyler Hansbrough	30-33
Wayne Ellington	34
William Graves	
Ty Lawson	
Alex Stepheson	
Deon Thompson	
Brandan Wright	
Brandan Wilgitt	39
COACHING STAFF PROFILES	S
Roy Williams	
Joe Holladay	
Steve Robinson	
C.B. McGrath	
Jerod Haase	
Marc Davis, Jonas Sahratian, Wayne Walder	
Eric Hoots	
Support Staff	53
CAROLINA BASKETBALL TRADI	TION
Five National Championships	
2005 National Championship	
16 Final Fours	
Academic Success	
This is Carolina	
Top Facilities	
Why Carolina?	
Roy Williams	
Tar Heel Pros	
Tar Heels in the NBA Draft	
Michael Jordan	
National Exposure	
First in Flight	
Carolina in the Community	
Smith Center Game Day	81
Late Night with Roy Williams	82
2005-06 SEASON REVIEW	
2005-06 Review Notes	83-85
Departed Player Bios	85

2005-06 Game-by-Game Team Statistics 2005-06 Highs and Lows	
HISTORY	
Carolina Basketball Fast Facts	90-91
Carolina Basketball History	
Dean Smith	
Bill Guthridge & Frank McGuire	100-102
NCAA Tournament History	
NCAA Tournament Results	
NCAA Tournament Records	
1957 NCAA Championship	
1982 NCAA Championship	
1993 NCAA Championship	
2005 NCAA Championship	
Final Four History	. 114-117
ACC Tournament History	. 118-121
Fantastic Finishes	
Smith Center Jerseys	. 126-135
Tar Heels in the NBA	
NBA Award Winners	
Tar Heels in the NBA Draft	
All-Time Pro Roster	
Tar Heel Hall of Famers	146
	140
RECORD BOOK	
Team Records	
Scoring Records	. 149-150
Field Goal Records	
Three-Point Field Goal Records	
Free Throw Records	153
Rebounding Records	154
Assist Records	155
Steal Records	156
Blocked Shot Records	157
Miscellaneous Records	158
Opponent Records	159
Yearly Statistical Leaders	
Bests vs. the ACC	
30 Points, 15 Rebounds, 10 Assists	
Annual Team Statistics	
UNC Team & Opponent Awards	
Honor Roll	
ACC Honor Roll	
Winning & Losing Streaks	
Year-by-Year Records	
Scores Since 1953-54	
Series History vs. 2006-07 Opponents	
Associated Press Poll History	
All-Time Tar Heel Lettermen	
Career Stats for 1,000-Point Scorers	199
THE UNIVERSITY OF NORTH CAR	OLINA
University Profile	200
Chancellor Dr. James Moeser	201
Director of Athletics Dick Baddour	201
Rams Club	

Dean E. Smith Center	. 204
Smith Center Records 20	5-206
MISCELLANEOUS	

2006-07 Opponent Information. . . . . . . . . . . . . 207

The Tar Heel Sports Network . . . . . . . . . . . . . . . . . 208

Media Information.....



The official 2006-07 University of North Carolina men's basketball media guide is published by the UNC Athletic Communications office. Additional copies of the media guide may be purchased by sending a check for \$15 to: UNC Athletic Communications, P.O. Box 3760, Chapel Hill, N.C., 27514.

Edited & Designed by: Matt Bowers Written by: Steve Kirschner

Editorial Assistance: Brent Bearden, Lee Becker, Rick Brewer, John D. Edwards, Dan Findlay, Dana Gelin, Kristen Hankins, Dale Herman, John Martin, Jeff McLerran, T. Kermit Roberts, Kathryn Roth, Liz Ryan, Michael Wintrob

**Photography:** Player, coach and staff head shots by Jeffrey Camarati. Action photos as noted. Photos of NBA players are courtesy of NBA Entertainment and Getty Images unless otherwise noted.

Covers: Designed by Dana Gelin

Cover Photos: FRONT: Bob Donnan (Miller layup), Peyton Williams (Miller dribbles) and Grant Halverson (both Terry photos); INSIDE FRONT: Robert Crawford (Frasor, Ginyard, Green) and Donnan (Thomas); INSIDE BACK: Sally Sather (Worthy/Perkins), Hugh Morton (Black/Brust) and Allen Dean Steele/Daily Tar Heel (Jordan's shot); BACK: Donnan (Hansbrough blue uniform), Crawford (dunking) and Kevin Cox (shooting, white uniform)

"Carolina Basketball Tradition" Section: Designed by John Martin and Matt Bowers

Printing: Phillips Brothers Printers, Springfield, III.

#### CAROLINA BASKETBALL 2006-07 QUICK FACTS

Founded         178           Enrollment         26,87           Nickname         Tar Hee           School Colors         Carolina Blue & Whi           Conference         Atlantic Coa           Chancellor         Dr. James Moes           Athletic Director         Dick Baddo	GENERAL INFORMATION					
Enrollment         26,8'           Nickname         Tar Hee           School Colors         Carolina Blue & Whi           Conference         Atlantic Coa           Chancellor         Dr. James Moes           Athletic Director         Dick Baddo	Location	Chapel Hill, N.C.				
Nickname Tar Hee School Colors Carolina Blue & Whi Conference Atlantic Coa Chancellor Dr. James Moes Athletic Director Dick Baddo	Founded	1789				
School Colors     Carolina Blue & Whi       Conference     Atlantic Coa       Chancellor     Dr. James Moes       Athletic Director     Dick Baddo	Enrollment	26,878				
Conference         Atlantic Coa           Chancellor         Dr. James Moes           Athletic Director         Dick Baddo	Nickname	Tar Heels				
Chancellor         Dr. James Moes           Athletic Director         Dick Baddo	School Colors	Carolina Blue & White				
Athletic Director Dick Baddo	Conference	Atlantic Coast				
	Chancellor	Dr. James Moeser				
Arona Doon E Smith Contar (21.75	Athletic Director	Dick Baddour				
Alena Dean E. Smith Center (21,75	Arena	Dean E. Smith Center (21,750)				
<b>2005-06 Record</b> 23-8 (NCAA 2nd roun	2005-06 Record	23-8 (NCAA 2nd round)				
<b>2005-06 ACC Record</b> 12-4 (2nd place	2005-06 ACC Record	12-4 (2nd place)				

#### **COACHING STAFF**

Head Coach	Roy Williams
Record at Carolina	75-23, three seasons
Record Overall (seasons)	493-124 (18 seasons)

#### **Assistant Coaches**

Joe Holladay, Steve Robinson, C.B. McGrath

Director of Basketball Operations Jerod Haase

Strength & Conditioning Coordinator

Jonas Sahratian

Head Athletic Trainer & Physical Therapist

Marc Davis
Video Assistant Eric Hoots

STARTERS RETURNING (4)

	STARTERS RETORNING (4)						
No.	Player	Ht.	Wt.	CI.	Pos.		
4	Bobby Frasor	6-3	208	So.	G		
50	Tyler Hansbrough	6-9	245	So.	F		
22	Wes Miller	5-11	190	Sr.	G		
3	Revshawn Terry	6-8	232	Sr.	F	_	

0	THER	LET	TERW	INNERS	RET	URNING	(6)

No.	Player	Ht.	Wt.	CI.	Pos.
15	Dewey Burke	6-0	185	Sr.	G
40	Mike Copeland	6-7	225	So.	F
1	Marcus Ginyard	6-5	218	So.	G/F
14	Danny Green	6-5	210	So.	F/G
11	Quentin Thomas	6-3	185	Jr.	G
24	Surry Wood	6-5	205	.Jr	F

NEWCOMERS (7)							
No.	Player	Ht.	Wt.	CI.	Pos.		
25	Marc Campbell	5-11	165	So.	G		
2	Wayne Ellington	6-4	195	Fr.	G		
13	William Graves	6-6	260	Fr.	F		
5	Ty Lawson	5-11	193	Fr.	G		
32	Alex Stepheson	6-9	225	Fr.	F		
21	Deon Thompson	6-8	245	Fr.	F		
34	Brandan Wright	6-9	205	Fr.	F		



## SCHEDULE



DAY	DATE	OPPONENT	SITE	TIME	TV
Wed.	Nov. 1	St. Augustine's (exhibition)	Chapel Hill	7:30 p.m.	TarHeelBlue.com
Sat.	Nov. 11	Pfeiffer (exhibition)	Chapel Hill	TBA	TarHeelBlue.com
NIT TIP		va Carred Heart (Charlette Behaste Arena)	Charlotta N.C	7 n m	ECONILI
Tue.	Nov. 14	vs. Sacred Heart (Charlotte Bobcats Arena)	Charlotte, N.C.	7 p.m.	ESPNU
Wed.	Nov. 15	vs. Iona or Winthrop (Charlotte Bobcats Arena)	Charlotte, N.C.	7 p.m.	ESPN
Sun.	Nov. 19	Gardner-Webb	Chapel Hill	1 p.m.	Fox Sports South/NESN
			·		•
	-OFF (if ne				
Wed.	Nov. 22	Semifinals (Madison Square Garden)	New York, N.Y.	7 & 9:15 p.m.	ESPN2
Fri.	Nov. 24	Final/Consolation (Madison Square Garden)	New York, N.Y.	7 & 4:30 p.m.	ESPN2/ESPN
Wed.	Nov. 29	Ohio State (ACC/Big Ten Challenge)	Chapel Hill	9 p.m.	ESPN
Sat.	Dec. 2	Kentucky	Chapel Hill	Noon	CBS
Sat.	Dec. 9	High Point	Chapel Hill	7 p.m.	TBA
Sat.	Dec. 16	UNC Asheville	Chapel Hill	2 p.m.	Fox Sports Net
Tue.	Dec. 19	Florida Atlantic	Chapel Hill	7 p.m.	ESPNU
Fri.	Dec. 22	at Saint Louis (Scottrade Center)	St. Louis, Mo.	7 p.m.	ESPNU
Thu.	Dec. 28	Rutgers	Chapel Hill	7 p.m.	ESPN2
Sun.	Dec. 31	Dayton	Chapel Hill	3 p.m.	Fox Sports Net
Wed.	Jan. 3	Pennsylvania	Chapel Hill	8 p.m.	ESPN
Sun.	Jan. 7	Florida State	Chapel Hill	7 p.m.	Fox Sports Net
Wed.	Jan. 10	Virginia	Chapel Hill	9 p.m.	Raycom/LF
Sat.	Jan. 13	at Virginia Tech (Cassell Coliseum)	Blacksburg, Va.	3:30 p.m.	ABC
Wed.	Jan. 17	at Clemson (Littlejohn Coliseum)	Clemson, S.C.	7 p.m.	ESPN
Sat.	Jan. 20	Georgia Tech	Chapel Hill	9 p.m.	ESPN
Wed.	Jan. 24	at Wake Forest (Lawrence Joel Coliseum)	Winston-Salem, N.C.	7 p.m.	ESPN
Sat.	Jan. 27	at Arizona (McKale Center)	Tucson, Ariz.	1 p.m.	CBS
Wed.	Jan. 31	Miami	Chapel Hill	7 p.m.	ESPN
Sat.	Feb. 3	at NC State (RBC Center)	Raleigh, N.C.	3:30 p.m.	ABC
Wed.	Feb. 7	at Duke (Cameron Indoor Stadium)	Durham, N.C.	9 p.m.	ESPN/Raycom/LF
Sat.	Feb. 10	Wake Forest	Chapel Hill	1:30 p.m.	Raycom/LF
Tue.	Feb. 13	Virginia Tech	Chapel Hill	8 p.m.	Raycom/LF
Sat.	Feb. 17	at Boston College (Conte Forum)	Chestnut Hill, Mass.	9 p.m.	ESPN
Wed.	Feb. 21	NC State	Chapel Hill	9 p.m.	Raycom/LF
Sun.	Feb. 25	at Maryland (Comcast Center)	College Park, Md.	5:30 p.m.	Fox Sports Net
Thu.	March 1	at Georgia Tech (Alexander Memorial Coliseum)		9 p.m.	ESPN/Raycom/LF
Sun.	March 4	Duke	Chapel Hill	4 p.m.	CBS

#### 2007 ATLANTIC COAST CONFERENCE TOURNAMENT, ST. PETE TIMES FORUM, TAMPA, FLA.

March 8	#8 seed vs. #9 seed
	#5 seed vs. #12 seed
	#7 seed vs. #10 seed
	#6 seed vs. #11 seed
March 9	#1 seed vs. 8/9 winner
	#4 seed vs. 5/12 winner
	#2 seed vs. 7/10 winner
	#3 seed vs. 6/11 winner
March 10	Semifinals
March 11	Championship
	March 9



Noon Raycom/LF Raycom/LF 2:30 p.m. ESPN2 7 p.m. 9:30 p.m. Raycom/LF Raycom/LF/ESPN2 Noon Raycom/LF/ESPN2 2:30 p.m. 7 p.m. Raycom/LF/ESPN2 Raycom/LF/ESPN2 9:30 p.m. 1:30 & 4 p.m. Raycom/LF/ESPN Raycom/LF/ESPN 1 p.m.

#### **2007 NCAA TOURNAMENT SITES**

**First & Second Round:** March 15 and 17 – Winston-Salem, N.C.; Buffalo, N.Y.; Spokane, Wash.; Sacramento, Calif; March 16 and 18 – Lexington, Ky.; Chicago, Ill.; Columbus, Ohio; New Orleans, La. **Regionals:** March 22 and 24 – San Antonio, Texas, and San Jose, Calif.; March 23 and 25 – East Rutherford, N.J. and St. Louis, Mo.

Final Four: March 31 and April 2 – Atlanta, Ga.

(All Times are Eastern)



The University of North Carolina and Nike extended their agreement for eight more years beginning in July 2002. The agreement provides each varsity team with shoes, apparel, equipment bags and other products. It also provides \$100,000 annually to the Chancellor's Academic Enhancement Fund for undergraduate teaching and \$100,000 annually to the athletic department to reward Olympic sport programs and coaches for academic and athletic excellence.

The Tar Heel men's basketball team wears Nike's Jumpman line, named after Michael Jordan.





## ROSTER

No.	Player	Yr.	Pos.	Ht.	Wt.	Hometown	High School
1	Marcus Ginyard*	So.	G/F	6-5	218	Alexandria, Va.	Bishop O'Connell
2	Wayne Ellington	Fr.	G	6-4	195	Wynnewood, Pa.	The Episcopal Academy
3	Reyshawn Terry***	Sr.	F	6-8	232	Winston-Salem, N.C.	R.J. Reynolds
4	Bobby Frasor*	So.	G	6-3	208	Blue Island, III.	Brother Rice
5	Ty Lawson	Fr.	G	5-11	193	Clinton, Md.	Oak Hill Academy (Va.)
11	Quentin Thomas**	Jr.	G	6-3	185	Oakland, Calif.	Oakland Technical Senior
13	William Graves	Fr.	F	6-6	260	Greensboro, N.C.	Dudley
14	Danny Green*	So.	F/G	6-5	210	North Babylon, N.Y.	St. Mary's
15	Dewey Burke*	Sr.	G	6-0	185	Philadelphia, Pa.	Conestoga
21	Deon Thompson	Fr.	F	6-8	245	Torrance, Calif.	Torrance
22	Wes Miller**	Sr.	G	5-11	190	Charlotte, N.C.	New Hampton Prep (N.H.)
24	Surry Wood*	Jr.	F	6-5	205	Raleigh, N.C.	Cary Academy
25	Marc Campbell	So.	G	5-11	165	Raleigh, N.C.	Ravenscroft
32	Alex Stepheson	Fr.	F	6-9	225	Los Angeles, Calif.	Harvard-Westlake
34	Brandan Wright	Fr.	F	6-9	205	Nashville, Tenn.	Brentwood Academy
40	Mike Copeland*	So.	F	6-7	225	Winston-Salem, N.C.	R.J. Reynolds
50	Tyler Hansbrough*	So.	F	6-9	245	Poplar Bluff, Mo.	Poplar Bluff

#### **ALPHABETICAL**

No.	Player	Yr.	Pos.	Ht.	Wt.	Hometown	High School
15	Dewey Burke*	Sr.	G	6-0	185	Philadelphia, Pa.	Conestoga
25	Marc Campbell	So.	G	5-11	165	Raleigh, N.C.	Ravenscroft
40	Mike Copeland*	So.	F	6-7	225	Winston-Salem, N.C.	R.J. Reynolds
2	Wayne Ellington	Fr.	G	6-4	195	Wynnewood, Pa.	The Episcopal Academy
4	Bobby Frasor*	So.	G	6-3	208	Blue Island, III.	Brother Rice
1	Marcus Ginyard*	So.	G/F	6-5	218	Alexandria, Va.	Bishop O'Connell
13	William Graves	Fr.	F	6-6	260	Greensboro, N.C.	Dudley
14	Danny Green*	So.	F/G	6-5	210	North Babylon, N.Y.	St. Mary's
50	Tyler Hansbrough*	So.	F	6-9	245	Poplar Bluff, Mo.	Poplar Bluff
5	Ty Lawson	Fr.	G	5-11	193	Clinton, Md.	Oak Hill Academy (Va.)
22	Wes Miller**	Sr.	G	5-11	190	Charlotte, N.C.	New Hampton Prep (N.H.)
32	Alex Stepheson	Fr.	F	6-9	225	Los Angeles, Calif.	Harvard-Westlake
3	Reyshawn Terry***	Sr.	F	6-8	232	Winston-Salem, N.C.	R.J. Reynolds
11	Quentin Thomas**	Jr.	G	6-3	185	Oakland, Calif.	Oakland Technical Senior
21	Deon Thompson	Fr.	F	6-8	245	Torrance, Calif.	Torrance
24	Surry Wood*	Jr.	F	6-5	205	Raleigh, N.C.	Cary Academy
34	Brandan Wright	Fr.	F	6-9	205	Nashville, Tenn.	Brentwood Academy
(* da	notos letters wen)						

(\* denotes letters won)

(Campbell will sit out the 2006-07 season as a redshirt after transferring from UNC Greensboro)

Head Coach: Roy Williams (19th year, 4th at Carolina)

Assistant Coaches: Joe Holladay, Steve Robinson, C.B. McGrath

**Director of Basketball Operations:** Jerod Haase

**Strength & Conditioning Coordinator:** Jonas Sahratian **Head Athletic Trainer & Physical Therapist:** Marc Davis

Video Coordinator: Eric Hoots

Managers: Preston Puckett (head manager), Bobby Cooper, Matthew Fletcher, Brandon Rhodes, Sean Stout, Lauren Ripley

Roster by Class
-----------------

Seniors (3)Bobby FrasorDewey BurkeMarcus GinyardWes MillerDanny GreenReyshawn TerryTyler HansbroughJuniors (2)Freshmen (6)Quentin ThomasWayne Ellington

Surry Wood

Sophomores (6)

Mark Campbell

Mike Copeland

Br

William Graves Ty Lawson Alex Stepheson Deon Thompson Brandan Wright

#### **Pronunciation Guide**

Bobby Frasor: rhymes with "razor"
Marcus Ginyard: GINN-yard
Tyler Hansbrough: hands-BRO
Jerod Haase: rhymes with "class"
Jonas Sahratian: suh-RAY-shun
Alex Stepheson: Steevis-son
Reyshawn Terry: RAY-shawn
Quentin Thomas: QUINN-ton

#### 2006-07 Preview

## **2006-07 PREVIEW**

Depth. Size. Experience. Three things the North Carolina Tar Heels lacked a year ago are once again at head coach Roy Williams' disposal at the start of the 2006-07 college basketball season. Of course, experience is relative these days and a UNC team comprised of 11 scholarship freshmen and sophomores is still one of the youngest in school history.

Two years ago the Tar Heels won the NCAA championship with two seniors and three juniors in the starting lineup. Last year, the youngest team in Carolina history proved to be one of the most pleasant surprise stories in the country as Williams directed a team with two and sometimes three freshman starters to a 23-8 record, a second-place finish in the Atlantic Coast Conference and a No. 3 seed in the NCAA Tournament.

This year, Carolina returns 80 percent of its scoring and 76 percent of its rebounding, a stark contrast to last season when senior David Noel was the leading returning scorer at just 3.9 points per game.

Sophomore All-America Tyler Hansbrough and senior Reyshawn Terry were the top scorers last year. They averaged 18.9 and 14.3 points, respectively, and combined to grab more than 14 rebounds per contest. They lead a cast of three seniors (including walk-on Dewey Burke), two juniors (including walk-on Surry Wood), six sophomores and six freshmen who look to build on last season's accomplishments, which included wins at No. 1 Duke and No. 10 Kentucky, a 7-1 ACC record on the road and a No. 10 final ranking in the Associated Press poll.


Hansbrough, a 6-9 power forward from Poplar Bluff, Mo., had one of the most decorated freshman seasons in ACC history and became the first Tar Heel freshman to earn All-America honors. He was the consensus National Freshman of the Year and was the first freshman to earn unanimous first-team All-ACC and conference rookie of the year honors. A 10time ACC Rookie of the Week, Hansbrough became the first UNC frosh to lead the team in both scoring and rebounding - and also led the team in field goal percentage and steals.

"I don't think there will be any more pressure on Tyler," says Williams, who sports a 493-124 record in 18 years as a collegiate head coach. "Last year people looked at him in the preseason to be our savior. I would expect him to do almost the same as he did except he may play three or four minutes less because of our depth. We hope we can keep him fresher in crucial parts of the game."

The ACC's second-leading scorer netted 20 or more points 14 times, including an ACC freshman and Smith Center record 40 points against Georgia Tech.

"Tyler had an unbelievable freshman year," says Williams, who earned National and ACC Coach-of-the-Year honors in 2006. "He does more to prepare his body than any player I have ever been around. He has total dedication and is a fierce competitor. He will push himself to have an even better year. One area he needs to improve is playing without turning the ball over, but I am confident he will do that."


Terry, a 6-8 swingman from Winston-Salem, N.C., increased his scoring by 12.0 points from his sophomore to junior season. That was the best improvement by any player in the ACC last year



25 at Kentucky. Terry averaged 16.0 points in ACC road action.

"Reyshawn improved drastically," says Williams. "And he worked harder this off-season than he ever has. He just needs to relax and allow himself to think through what he does on the floor. If he does that he will be a well-rounded player. He's such a nice young man that he worries about making mistakes."

Wes Miller and Bobby Frasor, Carolina's starting backcourt the final two months, return to the



lineup. They combined to make 47 starts, including all 31 games by Frasor. Miller, a 5-11 senior, was Carolina's defensive

player of the year, earning the coaches' award for best defense in nine games (eight times in ACC play). The Charlotte, N.C., native led UNC with 64 three-point field goals and shot 44.1 percent from behind the arc, the seventh-highest percentage ever by a Tar Heel. Miller was inserted into the starting lineup at Florida State in late January and responded with six three-pointers and a career-high 18 points in a crucial, 81-80 road victory.

"Wes Miller probably got more out of individual work habits than any player I've ever been around," says Williams. "He knows he has a challenge ahead of him to stay on the floor. It's hard to keep going to the well by working harder than everyone else because at some point they are going to work harder, too. But Wes was huge for us last year."

Frasor, a 6-3 point guard from Blue Island, Ill., was fourth in the ACC in assists and earned all-conference freshman team honors. He had a season high 17 points in the home win over NC State and had 12 assists against Saint Louis, the best single-game figure in the ACC all year. Frasor committed only one turnover every 11 minutes and had more assists than errors in 24 games.

"Confidence is such a big part of the game and it really manifests itself in the point guard position," says Williams. "I expect Bobby to be more comfortable this season because he has the confidence gained from his experiences last year."


Junior point guard Quentin Thomas has 125 assists in 65 college games. The Oakland, Calif., native played his best basketball as a Tar Heel in a stretch of key ACC games in February. He had 78 assists and 37 turnovers for the season and had more assists than turnovers in 14 of the final 16 games. He matched his career high with seven points and had three second-half assists in the win at Duke.

> "Quentin improved a great deal late in the season because he was enjoying the game more and not trying to meet expectations," says Williams. "As he felt less pressure he began to play well."

Sophomore guard Marcus Ginyard started the first 14 games, then settled into an integral role off the bench over the second half of the season. He was hampered by a preseason thumb injury and a mid-season illness. Still, the Alexandria, Va., native averaged 9.8 points in a five-game stretch in February that included wins over Wake Forest, NC State, Maryland, Virginia and Duke. He scored a season-high 14 points twice and was in double figures four other times. He played outstanding defense in the win at Duke, as he helped limit JJ Redick to one field goal in his last 16 attempts.

"Marcus was set back by the injury at the beginning of the year and I'm sure it was disappointing for him to lose his starting position, but he kept playing hard," says Williams. "I think he will be much more confident this year. He's really worked hard on his shot. He had a sensational defensive game at Duke. He will be one of the better defenders to play at Carolina when his career is over."

Sophomore forward Danny Green showed



## **2006-07 Preview**

**2006-07 PREVIEW** 

flashes of brilliance and versatility throughout his rookie season. The 6-5 small forward from North Babylon, N.Y., led the Tar Heels with 32 blocked shots and was fourth in scoring at 7.5 points per game. He became the first perimeter player to ever lead Carolina in blocked shots. He scored 17 points in his collegiate debut versus Gardner-Webb, one of nine games in which he scored in double figures. He hit a trio of three-pointers in the win at Florida State, made the game-saving defensive play in the win at Duke and had 15 points against Murray State in the first round of the NCAA Tournament.


"Danny showed his athleticism by being our leading shot blocker as the substitute three man," says Williams. "He has a habit of getting his hand on the ball. I like his shot and I expect he will have more urgency this year in going after the ball and defending. He will become a really solid player when he pays more attention to detail."

Sophomore forward **Mike Copeland** played in 16 contests last year after joining the Tar Heels just prior to the start of the school year. The 6-7 Winston-Salem, N.C., native showed improved play as the year went on.

"Michael got better and better," says Williams. "He had a huge deficit early because he came in later than the others and hurt his knee at the start of practice. He got much tougher as the year went on. Michael can score, but he must continue to improve defensively."

The 10 returning Carolina players are joined by six scholarship freshmen that are among the most heralded newcomers in the country.

Wayne Ellington, a 6-4 shooting guard from Wynnewood, Pa., was co-MVP in Philadelphia last year, won the three-point shooting contest at the Mc-Donald's All-Star Game and matched Hansbrough's event record with 31 points in the Nike Hoop Sum-



"Wayne is a tremendous scorer," says Williams. "He has the ability to

score a lot without anyone thinking he's a ball hog. I know he's going to work hard to become a complete player."

William Graves, a 6-6 forward, led Greensboro (N.C.) Dudley to consecutive state championships and was the 2006 Associated Press Player of the Year in North Carolina.

"William is really gifted," says Williams. "He can shoot, handle, pass, defend and rebound. He has to work to maintain his weight and therefore his stamina, but if he does those things he can be an outstanding player."

Ty Lawson, a 5-11 point guard from Clinton, Md., led Oak Hill Academy to a 42-1 record last year and earned first-team All-America honors from USA Today after averaging 23.8 points and 9.1 assists per game.

"Ty has tremendous acceleration and explosiveness," says Williams. "He has the ability to push the ball at the pace I want."

Alex Stepheson, a 6-9 forward from Los Angeles, Calif., had 16 games last year with 20 or more rebounds and was co-MVP of the Roundball Classic.

"He's an outstanding defender, shot blocker and rebounder," says Williams. "Alex continues to work on being comfortable on the offensive end of the

Deon Thompson, a 6-8 forward from Torrance, Calif., averaged 21.5 points, 13.8 rebounds and 4.6 blocked shots last year.


"Deon made tremendous strides during his last two years in high school, as much as any player I've ever seen," says Williams. "He was a 6-5, 305-pound defensive tackle as a freshman. But he made a commitment to improve his game and came into college just under 250 pounds. Now that he has his body where it needs to be, he can work on his game and he is making big strides there."

Brandan Wright, a 6-9 forward from Nashville, Tenn., scored more than 2,600 career points and blocked nearly 600 shots. He was MVP of the state tournament four times and was Tennessee's Mr. Baskethall in each of the last three seasons.

"Brandan has a tremendous natural sense of blocking shots and rebounding the ball," says Williams. "He's got to get bigger and stronger and improve shooting the ball."

For the first time as head coach of the Tar Heels, Williams has the depth to comfortably play his style of fast-paced basketball on both ends of the court. The Tar Heels are three-deep at the point (Frasor, Thomas and Lawson), two-guard (Miller, Ginyard and Ellington) and small forward (Terry, Green and Graves) positions and have five frontcourt players (Hansbrough, Copeland, Stepheson, Thompson and Wright).

'I like having more depth," says Williams. "Of course that means we are counting on freshmen to come through and sometimes they don't. But I am



Bob Donnar

hopeful that they will. I am hopeful that we will play an even faster pace than we've played the last two years. With depth you need to play faster. If you play a 60-possession game and a guy plays half the game, he plays 30 possessions. But if you play 100 possessions and a guy plays half the game then he plays 50 possessions.'

Williams says the added depth will lead to even more aggressive defense.

"It allows us to pick up more in the backcourt, especially with Bobby and Ty, and we can probably trap some more. We can gamble a little more on defense because Tyler can be more of a shot blocker with more depth. Brandan and Alex have also shown they can block shots."

Williams isn't worried that the success from a year ago will negatively impact his returning play-

"I am not concerned for one second about them being complacent," he says. "They worked so hard in the off-season. They made some really significant gains there. The sophomores will be more comfortable, especially Bobby, Danny and Marcus. All three should show significant improvement. Their comfort level will be better and they will be more confident.

"It's good for everyone to have competition. The kids will determine who plays, not me. It's easy. This is what I'll tell them from day one - 'Do what I tell you to do to win. Run, rebound, defend and share the ball. Don't get caught up in the X's and O's. There is no middle ground. Do those things or you will not play.'

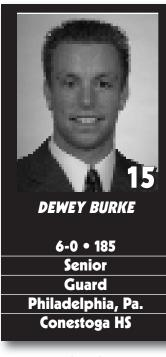
"The character of our kids is so high they are going to take care of playing time issues. They are going to accept whatever they need to accept for the team to do well. I haven't spent one second worrying about that."

The Tar Heels open the 2006-07 regular season in Charlotte on Nov. 14 against Sacred Heart in the opening round of the NIT Tip-Off.



### Player Profiles **DEWEY BURKE**





#### AT CAROLINA

In his second year with the varsity after two seasons on the junior varsity.

#### JUNIOR SEASON (2005-06)

Played in 11 games in 2005-06 in his first season with the varsity • Started at point guard for two years in the Carolina junior varsity program • Scored six points and had four rebounds, two assists and three steals • Hit a three-pointer in the win over UC Santa Barbara • Appeared in five ACC games • Participates in the sports business and real estate clubs at UNC • Transferred from Fairfield University after the school discontinued its football program.

#### PREP/PERSONAL

Played for Coach Ben Campetti at Conestoga High School Was an all-league selection in football and basketball and an allarea pick in basketball

• Captain of both teams (two years in basketball) • Averaged 10 points and five assists • Played quarterback, defensive back and wide receiver • Had 53 catches and 13 touchdowns . Conestoga's scholar of the year in 2002 • Volunteered with Buddies for Special Olympics and Habitat for Humanity • Honor student • Born Francis Dewey Burke on Nov. 25, 1983 • Son of J.R. and Betsy Burke.

# THE BURKE FILE Full Name: Francis Dewey Burke Born: Nov. 25, 1983, in Bryn Mawr, Pa. Parents: J.R. & Betsy Burke Prep Coach: Ben Campetti Major: **Economics and Management &** Society (double-major)

#### **BURKE'S CAREER HIGHS**

Points: 3 vs. UCSB (Nov. 25, 2005) Three-Point Field Goals: 1 vs. UCSB (Nov. 25, 2005)

Rebounds: 2 vs. Cleveland State (Nov. 22, 2005) & UNC Asheville (Dec. 28, 2005)

Assists: 1 vs. Santa Clara (Dec. 17,

2005) & Virginia (Mar. 1, 2006)

#### PERSONALITY PROFILE

Hobbies: Golf, watching movies and hanging ut with my teammates

Favorite video game: Virtua Tennis for PSP Favorite food: Italian

The best-tasting food I make is: Chicken

Favorite TV shows: Entourage, Seinfeld, 24 and Ali G

Nobody can believe I watch: Shark Week

on the Discovery Channel
The reality TV show I could win is: The Amazing Race

avorite movies: The Boondock Saints and

Favorite musical performers: Phish, Billy Joel, Ne-Yo and Eminem

Nobody can believe I listen to: The RENT

If I could spend three hours doing anything, it would be: Playing 18 holes with my

mom, dad and cousin If I could play another sport at Carolina, it

would be: Football My greatest sports moment: Beating Duke

at Cameron on their senior night

Favorite shot I've hit in a game: My first three against UC Santa Barbara

pretended to be (this player) as a kid: Chris Mullin

got started playing basketball: At age five in the YMCA league with my dad as my coach. I love the speed of the game and how you need to be a cerebral player to be good. Favorite NBA team: Philadelphia 76ers

Favorite former Carolina basketball players: King Rice and David Noel

This summer I worked on this part of my

game: Ball handling and quickness I did this for fun this summer: Lots of golf

with Bobby Frasor

My favorite class in high school: Criminal

Talent I have outside of basketball: Play

Non-basketball skill (or activity) I wish I could do better: My golf game

Person in history I'd most like to meet: Pete Maravich

Person I admire the most and why: My youngest brother Brady, for being strong enough to survive cancer twice.

The best advice I ever received (and who told me that): "In this life, you don't have to prove nothing to nobody but yourself."- from the movie "Rudy

My most prized possessions are: My golf

Post-school ambitions: Work in an NBA front office

My SportsCenter dream highlight would

be: A birdie to win The Masters

Most notable thing someone in my family other than me has accomplished: My

cousin Kristen was a three-time All-America, Big Ten champ and Big Ten Player of the Yea in women's golf at Ohio State

The best thing about going to school at

Carolina is: Going to a school where the students love their institution and are proud to be

The best part about being a Tar Heel basketball player is: The family atmosphere and being part of something bigger than yourself
The best thing about Coach Williams is: His brilliance as a teacher

The funniest thing Coach Williams says all the time is: "It's a wonderful day in the neigh borhood," before every practice

						BURKE	'S CARL	EER STATI	STICS										
YEAR	GP-GS	MIN	AVG	FGM-A	PCT	3FGM-A	PCT	FTM-A	PCT	OFF	DEF	REB	AVG	Α	TO	В	S	PTS	AVG
2005-06	11-0	17	1.5	2-6	33.3	1-3	33.3	1-2	50.0	2	2	4	0.4	2	3	0	1	6	0.5
						BURKE'S	CAREE	R ACC STA	TISTIC	S									
YEAR	GP-GS	MIN	AVG	FGM-A	PCT	3FGM-A	PCT	FTM-A	PCT	OFF	DEF	REB	AVG	Α	TO	В	S	PTS	AVG
2005-06	5-0	8	1.6	0-2	0.0	0-1	0.0	1-2	50.0	0	0	0	0.0	1	1	0	0	1	0.2



## **Player Profiles WES MILLER**

# **WES MILLER**

#### Charlotte, N.C. **New Hampton** Prep (N.H.)

5-11 • 190

Senior

Guard

#### AT CAROLINA

One of four returning starters • Is as hard-working a player as Roy Williams has ever coached . Collegiate odyssey has gone from James Madison (where he played in 2002-03), to walk-on at Carolina (transferred to UNC in 2003-04), to starting two-guard for the defending national champions • Was the team's best defender and threepoint shooter last year • Became a starter in late January and the Tar Heels went 13-4 the rest of the season • Gym rat who can be found shooting and working on his game at all hours • Worked in the off-season on his ball-handling skills and shooting off the dribble • Is quick enough to defend the other team's point guards, something he often did last year • Scored 26 points in 24 games as a sophomore and 222 points in 31 games in 2005-06.

#### JUNIOR SEASON (2005-06)

Season Notes: Shot 44.1 percent from three-point range, the seventh-best figure in UNC single-season history • Won the Carmichael Cobb Award (2005-06 defensive player of the year) and the Foy Roberson Award (most improved player) • Led the Tar Heels with nine defensive player-of-the-game awards and 64 three-point field goals • Won Carolina's defensive player of the game eight times in ACC action (NC State, Miami, Virginia, Boston College, Maryland, Clemson, at NC State and Virginia in ACC Tournament) • Connected on three or more three-pointers nine times (six at Florida State, five

at NC State and four vs. Arizona and Boston College in ACC semifinal) • Made at least two threepointers in 17 of the last 23 games • Had a streak of 22 consecutive games with a three snapped in regular-season finale at Duke • Scored a total of 222 points, 192 from three-point range · Made 19 more three-

in threes made per game. Had 45 assists, 13 turnovers and 21 steals in the last 18 games

pointers than any other Tar

Heel • Was eighth in the ACC

THE MILLER FILE Full Name: Warren Weston Miller Born: Jan. 28, 1983, in Greensboro, N.C Parents: Susan & Ken Miller Prep Coach: Jamie Arsenault Major: Political Science

• Committed 10 turnovers in 439 minutes played in the 17 games after he joined the starting lineup (on Jan. 22) • Carolina was 13-4 with him in the starting lineup • Played at least 20 minutes 22 times

• Played turnover-free in 10 of 22 games in which he played at least 20 minutes • Had a 2.7 to 1 assist/turnover ratio (60 to 22) • Shot free throws in just 11 games • Scored in double figures eight times • In addition to a career-high 18 at

Florida State, scored 15 at NC

State, 15 vs. Virginia in ACC quarterfinal, 14 vs. Arizona, 12 at Kentucky, 12 vs. Boston College in ACC semifinal, 11 against Cleve(losses to Duke and BC).


#### **Game Highlights**

November: Played 14 minutes with two assists and no turnovers against Illinois and did a good job defending Dee Brown.

December: Hit a pair of firsthalf three-pointers at Kentucky, then hit a three and a driving lay-up in the second half in the win in Lexington • Seven points (2-3 3FG) and career-high five rebounds vs. Davidson.

January: Three-pointer with

Robert Crawford



						MILLER	'S CAR	EER STATI	STICS										
YEAR	GP-GS	MIN	AVG	FGM-A	PCT	3FGM-A	PCT	FTM-A	PCT	OFF	DEF	REB	AVG	Α	TO	В	S	PTS	AVG
2002-03*	30-0	515	17.2	42-120	35.0	33-103	32.0	6-10	60.0	6	25	31	1.0	40	29	0	14	123	4.1
2004-05	24-0	92	3.8	6-20	30.0	5-16	31.3	9-13	69.2	0	4	4	0.2	12	6	0	0	26	1.1
2005-06	31-16	711	22.9	70-160	43.8	64-145	44.1	18-25	72.0	11	32	43	1.4	60	22	0	33	222	7.2
											0.4					_			
TOTAL *NOTE: M	85-16 liller plaved	1318 at James	15.5 Madison in	118-300 2002-03 befo	39.3 ore trans	102-264 sferring to Ca	38.6 rolina.	33-48	68.8	17	61	78	0.9	112	57	0	47	371	4.4
				<b>118-300</b> a 2002-03 befo			rolina.				61	78	0.9	112	57	0	47	371	4.4
						sferring to Ca	rolina.					78 REB	0.9	112 A	57 TO	0 B	47 S	971	AVG
*NOTE: M	liller played	at James	Madison in	1 2002-03 bef	ore trans	sferring to Ca	rolina.	R ACC STA	ATISTIC	s									
*NOTE: M YEAR	liller played  GP-GS	at James	Madison in	2002-03 before FGM-A	PCT	oferring to Ca MILLER'S 3FGM-A	rolina.  CAREE PCT	R ACC STA	ATISTIC PCT	S OFF	DEF		AVG	A				PTS	AVG

## Player Profiles **WES MILLER**



	WE	S M	ILLER	2 GA	M	E-RY	4G	ΔМІ	=		
		<i>y</i>		<u> </u>		61	-0,	-11/1	_		
Game	FG	3FG	FT	2004-0 REB	5 PF	PTS	Α	то	BIR	STL	MP
Santa Clara	0-2	0-1	0-0	0-1-1	1	0	3	0	0	0	13
Brigham Young	0-2	0-1	0-0	0-0-0	0	0	1	0	0	0	6
Tennessee	0-0	0-0	0-0	0-0-0	0	0	0	0	0	0	1
lowa	0-0	0-0	0-0	0-0-0	0	0	0	0	0	0	2
USC	0-0	0-0	3-4	0-0-0	0	3	0	0	0	0	3
Loyola	1-2	1-2	2-2	0-1-1	0	5	1	0	0	0	8
at Virginia Tech	1-1	0-0	0-0	0-0-0	0	2	1	0	0	0	3
Vermont	1-2	1-2	0-0	0-0-0	2	3	0	0	0	0	4
Cleveland State	1-2	1-2	3-4	0-1-1	2	6	0	2	0	0	9
William & Mary	0-0	0-0	0-0	0-0-0	0	0	1	0	0	0	2
Maryland	0-0	0-0	0-0	0-0-0	0	0	0	1	0	0	5
Georgia Tech	0-0	0-0	0-0	0-0-0	0	0	0	0	0	0	1
at Clemson	0-0	0-0	0-0	0-0-0	0	0	1	0	0	0	4
Miami	0-0	0-0	0-0	0-0-0	1	0	1	0	0	0	3
at Virginia	1-3	1-2	0-0	0-0-0	1	3	<del> </del>	2	0	0	10
NC State	0-0	0-0	0-1	0-0-0	0	0	1	0	0	0	2
at Florida State	0-0	0-0	0-0	0-0-0	0	0	0	0	0	0	2
at Duke	0-0	0-0	0-0	0-0-0	0	0	0	0	0	0	1
Virginia	0-0	0-0	0-0	0-0-0	0	0	0	0	0	0	3
Clemson	0-0	0-0	0-0	0-0-0	1	0	0	1	0	0	5
at NC State	0-2	0-0	0-0	0-0-0	0	0	0	0	0	0	1
	1-2		0-0		0	3	1	0	0	0	3
Oakland (NCAA) lowa State (NCAA)		1-2 0-1	1-1	0-0-0	0	1	0	0	0	0	<u> </u>
Mich. St. (NCAA)	0-0	0-1	0-0	0-0-0	0	0	0	0	0	0	1
MICH. St. (NOAA)	0-0	0-0	0-0	0-0-0	U	U	U	U	U	U	- 1
				2005-0	6						
Game	FG	3FG	FT	REB	PF	PTS	Α	то	BLK	STL	MP
Gardner-Webb	0-1	0-1	0-0	0-0-0	1	0	0	1	0	1	14
Gardner-Webb Cleveland State	0-1 4-10	0-1 3-8	0-0 0-0	0-0-0 1-1-2	1						14 17
						0	0	1	0	1	
Cleveland State	4-10	3-8	0-0	1-1-2	1	0 11	0 4	1	0	1	17
Cleveland State UCSB Illinois	4-10 3-4	3-8 2-3	0-0 0-0	1-1-2 0-1-1	1	0 11 8	0 4 1	1 0 0	0 0	1 3 2	17 21
Cleveland State UCSB Illinois at Kentucky	4-10 3-4 0-0 4-6	3-8 2-3 0-0 3-5	0-0 0-0 0-0 1-2	1-1-2 0-1-1 0-0-0 0-0-0	1 1 0	0 11 8 0	0 4 1 2	1 0 0	0 0 0	1 3 2 0	17 21 14
Cleveland State UCSB Illinois at Kentucky Saint Louis	4-10 3-4 0-0 4-6 3-5	3-8 2-3 0-0 3-5 3-5	0-0 0-0 0-0 1-2 0-0	1-1-2 0-1-1 0-0-0 0-0-0 0-1-1	1 0 2 2	0 11 8 0 12 9	0 4 1 2 0 3	1 0 0 0 2	0 0 0 0	1 3 2 0	17 21 14 20 22
Cleveland State UCSB Illinois at Kentucky Saint Louis Santa Clara	4-10 3-4 0-0 4-6 3-5 1-6	3-8 2-3 0-0 3-5 3-5 1-6	0-0 0-0 0-0 1-2 0-0 2-2	1-1-2 0-1-1 0-0-0 0-0-0 0-1-1 0-1-1	1 1 0 2 2 2	0 11 8 0 12 9	0 4 1 2 0 3 2	1 0 0 0 2 0	0 0 0 0 0 0	1 3 2 0 0 1	17 21 14 20 22 13
Cleveland State UCSB Illinois at Kentucky Saint Louis Santa Clara at USC	4-10 3-4 0-0 4-6 3-5 1-6	3-8 2-3 0-0 3-5 3-5 1-6 1-6	0-0 0-0 0-0 1-2 0-0 2-2 2-2	1-1-2 0-1-1 0-0-0 0-0-0 0-1-1 0-1-1 1-0-1	1 0 2 2 2 3	0 11 8 0 12 9 5	0 4 1 2 0 3 2 2	1 0 0 0 2 0 0	0 0 0 0 0 0	1 3 2 0 0 1 0	17 21 14 20 22 13 18
Cleveland State UCSB Illinois at Kentucky Saint Louis Santa Clara at USC UNC Asheville	4-10 3-4 0-0 4-6 3-5 1-6 1-6 2-3	3-8 2-3 0-0 3-5 3-5 1-6 1-6 2-3	0-0 0-0 1-2 0-0 2-2 2-2 0-0	1-1-2 0-1-1 0-0-0 0-0-0 0-1-1 0-1-1 1-0-1 0-0-0	1 0 2 2 2 2 3 0	0 11 8 0 12 9	0 4 1 2 0 3 2	1 0 0 0 2 0 0 1 2	0 0 0 0 0 0	1 3 2 0 0 1 0 1	17 21 14 20 22 13 18
Cleveland State UCSB Illinois at Kentucky Saint Louis Santa Clara at USC UNC Asheville Davidson	4-10 3-4 0-0 4-6 3-5 1-6	3-8 2-3 0-0 3-5 3-5 1-6 1-6	0-0 0-0 0-0 1-2 0-0 2-2 2-2	1-1-2 0-1-1 0-0-0 0-0-0 0-1-1 0-1-1 1-0-1	1 0 2 2 2 3	0 11 8 0 12 9 5 5	0 4 1 2 0 3 2 2 0	1 0 0 0 2 0 0	0 0 0 0 0 0 0	1 3 2 0 0 1 0	17 21 14 20 22 13 18
Cleveland State UCSB Illinois at Kentucky Saint Louis Santa Clara at USC UNC Asheville Davidson NC State	4-10 3-4 0-0 4-6 3-5 1-6 1-6 2-3 2-4 1-4	3-8 2-3 0-0 3-5 3-5 1-6 1-6 2-3 2-3 1-4	0-0 0-0 1-2 0-0 2-2 2-2 0-0 1-2 0-0	1-1-2 0-1-1 0-0-0 0-0-0 0-1-1 0-1-1 1-0-1 0-0-0 0-5-5 0-0-0	1 0 2 2 2 2 3 0 3	0 11 8 0 12 9 5 5 6 7	0 4 1 2 0 3 2 2 0 1	1 0 0 0 2 0 0 1 2 1 2	0 0 0 0 0 0 0 0 0	1 3 2 0 0 1 0 1 1 1 2	17 21 14 20 22 13 18 16 22 20
Cleveland State UCSB Illinois at Kentucky Saint Louis Santa Clara at USC UNC Asheville Davidson NC State at Virginia Tech	4-10 3-4 0-0 4-6 3-5 1-6 1-6 2-3 2-4 1-4 2-3	3-8 2-3 0-0 3-5 3-5 1-6 1-6 2-3 2-3 1-4 2-3	0-0 0-0 1-2 0-0 2-2 2-2 0-0 1-2 0-0 0-1	1-1-2 0-1-1 0-0-0 0-0-0 0-1-1 0-1-1 1-0-1 0-0-0 0-5-5 0-0-0 0-1-1	1 0 2 2 2 2 3 0 3 1	0 11 8 0 12 9 5 5 6 7 3 6	0 4 1 2 0 3 2 2 0 1 0 2	1 0 0 0 2 0 0 1 2 1 2	0 0 0 0 0 0 0 0 0	1 3 2 0 0 1 1 0 1 1 2 1	17 21 14 20 22 13 18 16 22 20 24
Cleveland State UCSB Illinois at Kentucky Saint Louis Santa Clara at USC UNC Asheville Davidson NC State at Virginia Tech Miami	4-10 3-4 0-0 4-6 3-5 1-6 1-6 2-3 2-4 1-4 2-3 2-6	3-8 2-3 0-0 3-5 3-5 1-6 1-6 2-3 2-3 1-4 2-3 2-5	0-0 0-0 1-2 0-0 2-2 2-2 0-0 1-2 0-0 0-1 0-0	1-1-2 0-1-1 0-0-0 0-0-0 0-1-1 1-0-1 0-0-0 0-5-5 0-0-0 0-1-1 1-0-1	1 0 2 2 2 2 3 0 3 1 1	0 11 8 0 12 9 5 5 6 7 3 6	0 4 1 2 0 3 2 2 0 1 0 2 5	1 0 0 0 2 0 0 1 2 1 2 1	0 0 0 0 0 0 0 0 0 0	1 3 2 0 0 1 0 1 1 2 1 0	17 21 14 20 22 13 18 16 22 20 24
Cleveland State UCSB Illinois at Kentucky Saint Louis Santa Clara at USC UNC Asheville Davidson NC State at Virginia Tech Miami at Virginia	4-10 3-4 0-0 4-6 3-5 1-6 1-6 2-3 2-4 1-4 2-3 2-6 2-9	3-8 2-3 0-0 3-5 3-5 1-6 1-6 2-3 2-3 1-4 2-3 2-5 2-7	0-0 0-0 1-2 0-0 2-2 2-2 0-0 1-2 0-0 1-2 0-0 0-1 0-0	1-1-2 0-1-1 0-0-0 0-0-0 0-1-1 1-0-1 1-0-1 0-5-5 0-0-0 0-1-1 1-0-1 1-1-2	1 0 2 2 2 2 3 0 3 1 1 4 3	0 11 8 0 12 9 5 5 6 7 3 6 6	0 4 1 2 0 3 2 2 2 0 1 0 2 5 4	1 0 0 0 2 0 0 1 2 1 2 1 1	0 0 0 0 0 0 0 0 0 0 0	1 3 2 0 0 1 0 1 1 1 2 1 0 1 3	17 21 14 20 22 13 18 16 22 20 24 28 23
Cleveland State UCSB Illinois at Kentucky Saint Louis Santa Clara at USC UNC Asheville Davidson NC State at Virginia Tech Miami at Virginia at Florida State*	4-10 3-4 0-0 4-6 3-5 1-6 1-6 2-3 2-4 1-4 2-3 2-6 2-9 6-10	3-8 2-3 0-0 3-5 3-5 1-6 1-6 2-3 2-3 1-4 2-3 2-5 2-7 6-10	0-0 0-0 0-0 1-2 0-0 2-2 2-2 0-0 1-2 0-0 0-1 0-0 0-0 0-0	1-1-2 0-1-1 0-0-0 0-0-0 0-1-1 1-0-1 1-0-1 0-5-5 0-0-0 0-1-1 1-0-1 1-1-2 0-2-2	1 0 2 2 2 2 3 0 3 1 1 4 3	0 11 8 0 12 9 5 5 6 7 3 6 6 6	0 4 1 2 0 3 2 2 2 0 1 0 2 5 4 3	1 0 0 0 2 0 0 1 2 1 2 1 1 1 1	0 0 0 0 0 0 0 0 0 0 0 0	1 3 2 0 0 1 0 1 1 1 2 1 0 1 3 1	17 21 14 20 22 13 18 16 22 20 24 28 23 31
Cleveland State UCSB Illinois at Kentucky Saint Louis Santa Clara at USC UNC Asheville Davidson NC State at Virginia Tech Miami at Virginia at Florida State* Boston College*	4-10 3-4 0-0 4-6 3-5 1-6 1-6 2-3 2-4 1-4 2-3 2-6 2-9 6-10 2-6	3-8 2-3 0-0 3-5 3-5 1-6 1-6 2-3 2-3 1-4 2-3 2-5 2-7 6-10 2-6	0-0 0-0 0-0 1-2 0-0 2-2 2-2 0-0 1-2 0-0 0-1 0-0 0-0 0-1	1-1-2 0-1-1 0-0-0 0-0-0 0-1-1 1-0-1 0-0-0 0-5-5 0-0-0 0-1-1 1-0-1 1-1-2 0-2-2 1-2-3	1 0 2 2 2 2 3 0 3 1 1 4 3 1 3	0 11 8 0 12 9 5 6 6 7 3 6 6 6 6 6	0 4 1 2 0 3 2 2 2 0 1 0 2 5 4 3 2	1 0 0 0 2 0 0 1 2 1 2 1 1 2 1 1 1 2	0 0 0 0 0 0 0 0 0 0 0 0 0 0 0 0 0 0 0	1 3 2 0 0 1 0 1 1 2 1 0 1 3 1	17 21 14 20 22 13 18 16 22 20 24 28 23 31 26
Cleveland State UCSB Illinois at Kentucky Saint Louis Santa Clara at USC UNC Asheville Davidson NC State at Virginia Tech Miami at Virginia at Florida State* Boston College* Arizona*	4-10 3-4 0-0 4-6 3-5 1-6 1-6 2-3 2-4 1-4 2-3 2-6 6-10 2-6 5-7	3-8 2-3 0-0 3-5 3-5 1-6 1-6 2-3 2-3 1-4 2-3 2-5 2-7 6-10 2-6 4-5	0-0 0-0 0-0 1-2 0-0 2-2 2-2 2-2 0-0 1-2 0-0 0-1 0-0 0-0 0-1	1-1-2 0-1-1 0-0-0 0-0-0 0-1-1 0-1-1 1-0-1 0-0-0 0-5-5 0-0-0 0-1-1 1-0-1 1-0-2 1-2-3 0-0-0	1 0 2 2 2 2 3 0 3 1 1 4 3 1 3 3	0 11 8 0 12 9 5 6 6 7 3 6 6 6 6 6 18 6	0 4 1 2 0 3 2 2 0 1 0 2 5 4 3 2	1 0 0 0 2 0 0 1 2 1 2 1 1 1 1 1 2 0 0	0 0 0 0 0 0 0 0 0 0 0 0 0 0 0 0 0 0 0	1 3 2 0 0 1 0 1 1 2 1 0 1 3 1 1	17 21 14 20 22 13 18 16 22 20 24 28 23 31 26 29
Cleveland State UCSB Illinois at Kentucky Saint Louis Santa Clara at USC UNC Asheville Davidson NC State at Virginia Tech Miami at Virginia Tech Mismi at Florida State* Boston College* Arizona* at Maryland*	4-10 3-4 0-0 4-6 3-5 1-6 1-6 2-3 2-4 1-4 2-3 2-6 2-9 6-10 2-6 5-7 2-4	3-8 2-3 0-0 3-5 3-5 1-6 1-6 2-3 2-3 1-4 2-3 2-5 2-7 6-10 2-6 4-5 2-4	0-0 0-0 0-0 1-2 0-0 2-2 2-2 0-0 1-2 0-0 0-1 0-0 0-0 0-0 0-0 0-0	1-1-2 0-1-1 0-0-0 0-0-0 0-1-1 0-1-1 1-0-1 0-0-0 0-5-5 0-0-0 0-1-1 1-0-1 1-1-2 0-2-2 1-2-3 0-0-0 0-3-3	1 1 0 2 2 2 2 3 0 3 1 1 4 3 1 3 3 3 3 3 3 3 3 3 3 3 3 3 3	0 11 8 0 12 9 5 5 6 7 3 6 6 6 6 18 6	0 4 1 2 0 3 2 2 2 0 1 0 0 2 5 4 3 2 1 3 2 1 3 2 1 3 2 1 3 2 1 3 2 1 3 1 3	1 0 0 0 2 0 0 1 2 1 2 1 1 1 1 2 0 0	0 0 0 0 0 0 0 0 0 0 0 0 0 0 0 0 0 0 0	1 3 2 0 0 1 1 0 1 1 2 1 0 1 3 1 1 1 1 1 1 1 1 1 1 1 1 1 1 1 1	17 21 14 20 22 23 18 16 22 20 24 28 23 31 26 29 26
Cleveland State UCSB Illinois at Kentucky Saint Louis Santa Clara at USC UNC Asheville Davidson NC State at Virginia Tech Miami at Virginia at Florida State* Boston College* Arizona* at Maryland* Clemson*	4-10 3-4 0-0 4-6 1-6 2-3 2-4 1-4 2-3 2-6 2-9 6-10 2-6 5-7 2-4 2-7	3-8 2-3 0-0 3-5 3-5 1-6 1-6 2-3 2-3 1-4 2-3 2-5 2-7 6-10 2-6 4-5 2-4 1-5	0-0 0-0 0-0 1-2 0-0 2-2 2-2 0-0 0-1 1-2 0-0 0-1 0-0 0-1 0-0 0-0 0-0 0-0	1-1-2 0-1-1 0-0-0 0-0-0 0-1-1 1-0-1 1-0-1 0-0-0 0-5-5 0-0-0 0-1-1 1-0-1 1-1-2 0-2-2 1-2-3 0-0-0 0-3-3 0-1-1	1 1 0 2 2 2 2 3 0 3 1 1 4 3 1 3 3 3 1	0 11 8 0 12 9 5 5 6 7 3 6 6 6 6 18 6 14 6 5	0 4 1 2 0 3 2 2 0 1 0 2 5 4 3 2 1 3 2 2 3 2 2 3 2 3 2 3 2 3 2 3 2 3	1 0 0 0 2 0 0 1 2 1 2 1 1 1 2 0 0 0 0 1 2 0 0 0 1 1 1 0 0 0 0	0 0 0 0 0 0 0 0 0 0 0 0 0 0 0 0 0 0 0	1 3 2 0 0 1 1 1 2 1 0 1 3 1 1 1 3	17 21 14 20 22 13 18 16 22 20 24 28 23 31 26 29 26 29
Cleveland State UCSB Illinois at Kentucky Saint Louis Santa Clara at USC UNC Asheville Davidson NC State at Virginia Tech Miami at Virginia at Florida State* Boston College* Arizona* at Maryland* Clemson* Duke*	4-10 3-4 0-0 4-6 3-5 1-6 1-6 2-3 2-4 1-4 2-3 2-6 2-9 6-10 2-6 5-7 2-4 2-7 2-3	3-8 2-3 0-0 3-5 3-5 1-6 1-6 2-3 2-3 1-4 2-3 2-5 2-7 6-10 2-6 4-5 2-4 1-5 2-3	0-0 0-0 0-0 1-2 0-0 2-2 2-2 0-0 0-1 0-0 0-1 0-0 0-0 0-1 0-0 0-0	1-1-2 0-1-1 0-0-0 0-0-0 0-1-1 1-0-1 1-0-1 0-0-0 0-5-5 0-0-0 0-1-1 1-0-1 1-1-2 0-2-2 1-2-3 0-0-0 0-3-3 0-1-1 0-1-1	1 1 0 2 2 2 2 3 0 3 1 1 4 3 3 3 3 3 3 3 3 3 3 3 3 3 3 3 3	0 11 8 0 12 9 5 5 6 7 3 6 6 6 6 18 6 14 6 5 10	0 4 1 2 0 3 2 2 0 1 0 2 5 4 3 2 1 3 2 1 1 3 2 1 1 1 3 2 1 1 1 1 1 1	1 0 0 0 2 0 0 1 2 1 2 1 1 1 2 0 0 0 0 1 2 0 0 0 1 1 1 0 0 0 0	0 0 0 0 0 0 0 0 0 0 0 0 0 0 0 0 0 0 0	1 3 2 0 0 1 0 1 1 1 2 1 0 1 3 1 1 1 1 1 1 1 1 1 1 1 1 1 1 1 1	17 21 14 20 22 13 18 16 22 20 24 28 23 31 26 29 26
Cleveland State UCSB Illinois at Kentucky Saint Louis Santa Clara at USC UNC Asheville Davidson NC State at Virginia Tech Miami at Virginia at Florida State* Boston College* Arizona* at Maryland* Clemson* Duke* at Miami*	4-10 3-4 0-0 4-6 1-6 1-6 2-3 2-4 1-4 2-3 2-6 6-10 2-6 5-7 2-4 2-7 2-3 2-4	3-8 2-3 0-0 3-5 3-5 1-6 1-6 2-3 2-3 1-4 2-3 2-5 2-7 6-10 2-6 4-5 2-4	0-0 0-0 0-0 1-2 0-0 2-2 2-2 0-0 1-2 0-0 0-1 0-0 0-0 0-0 0-0 0-0 0-0	1-1-2 0-1-1 0-0-0 0-0-0 0-1-1 1-0-1 1-0-1 1-0-1 1-0-1 1-1-2 0-2-2 1-2-3 0-0-0 0-3-3 0-1-1 1-1-1-2	1 1 0 2 2 2 3 0 3 1 1 1 4 3 3 3 1 3 3 3 3 3 3 3 3 3 3 3	0 11 8 0 12 9 5 5 6 7 3 6 6 6 6 18 6 14 6 5 10 10 10 10 10 10 10 10 10 10 10 10 10	0 4 1 2 0 3 2 2 2 0 1 0 2 5 4 3 2 1 3 2 1 1 3 2 1 1 1 3 2 1 1 1 2 1 1 1 2 1 1 2 1 1 2 1 1 2 1 2 1 1 2 2 1 2 1 2 2 1 2 1 2 1 2 1 2 2 1 2	1 0 0 0 0 0 0 1 1 2 1 1 2 1 1 1 2 0 0 0 0	0 0 0 0 0 0 0 0 0 0 0 0 0 0 0 0 0 0 0	1 3 2 0 0 1 0 1 1 1 2 1 0 1 3 1 1 1 1 1 1 1 1 1 1 1 1 1 1 1 1	17 21 14 20 22 13 18 16 22 20 24 28 23 31 26 29 26 29
Cleveland State UCSB Illinois at Kentucky Saint Louis Santa Clara at USC UNC Asheville Davidson NC State at Virginia Tech Miami at Virginia at Florida State* Boston College* Arizona* at Maryland* Clemson* Duke* at Miami* Georgia Tech*	4-10 3-4 0-0 4-6 3-5 1-6 1-6 1-6 2-3 2-4 1-4 2-3 2-6 2-9 6-10 2-6 5-7 2-4 2-7 2-3 2-4 2-9	3-8 2-3 0-0 3-5 1-6 1-6 2-3 2-3 1-4 2-3 2-5 2-7 6-10 2-6 4-5 2-4 1-5 2-3 2-4 2-6	0-0 0-0 0-0 1-2 0-0 2-2 2-2 0-0 0-1 0-0 0-1 0-0 0-0 0-0 0-0	1-1-2 0-1-1 0-0-0 0-0-0 0-1-1 0-1-1 1-0-1 1-0-1 1-0-1 1-0-1 1-0-1 1-0-1 1-0-1 1-1-2 0-2-2 1-2-3 0-1-1 0-1-1 0-1-1	1 0 2 2 2 2 3 0 3 1 1 4 4 3 3 3 3 1 1 3 3 3 0 0	0 11 8 0 12 9 5 5 6 6 7 3 6 6 6 6 14 6 5 10 6 7	0 4 1 2 0 3 2 2 0 1 0 2 5 4 3 2 1 3 2 1 1 1 1 2 1 1 1 1 1 2 1 1 1 1	1 0 0 0 2 0 0 0 1 2 1 1 2 1 1 1 2 0 0 0 0	0 0 0 0 0 0 0 0 0 0 0 0 0 0 0 0 0 0 0	1 3 2 0 0 1 0 1 1 2 1 0 1 3 1 1 1 1 1 1 1 1 1 1 1 1 1 1 1 1	17 21 14 20 22 13 18 16 22 20 24 28 23 31 26 29 26 29 26 29 28
Cleveland State UCSB Illinois at Kentucky Saint Louis Santa Clara at USC UNC Asheville Davidson NC State at Virginia Tech Miami at Virginia at Florida State* Boston College* Arizona* at Maryland* Clemson* Duke* at Miami* Georgia Tech* at Wake Forest*	4-10 3-4 0-0 4-6 3-5 1-6 1-6 2-3 2-4 1-4 2-3 2-6 2-9 6-10 2-6 5-7 2-4 2-7 2-3 2-4 2-4	3-8 2-3 0-0 3-5 3-5 1-6 1-6 2-3 2-3 1-4 2-3 2-5 2-7 6-10 2-6 4-5 2-4 1-5 2-3 2-4 1-5 2-3	0-0 0-0 0-0 1-2 0-0 1-2 2-2 2-2 0-0 1-2 0-0 0-1 0-0 0-0 0-1 0-0 0-0 0-0	1-1-2 0-1-1 0-0-0 0-0-0 0-1-1 1-0-1 1-0-1 1-0-1 1-0-1 1-1-2 0-2-2 1-2-3 0-0-0 0-3-3 0-1-1 1-1-1 0-1-1 1-1-2	1 0 2 2 2 2 3 0 3 1 1 4 3 3 3 1 1 3 3 3 1 3 3 1 3 3 3 1 3	0 11 8 0 12 9 5 5 6 7 3 6 6 6 6 18 6 14 6 5 10 6	0 4 1 2 0 3 2 2 0 1 0 2 5 4 3 2 1 3 2 2 1 1 1 2 1 1 1 2 1 1 2 1 1 2 1 1 2 1 1 2 1 1 2 1 1 2 1 2 1 1 2 2 1 2 2 2 2 1 2	1 0 0 0 2 0 0 1 1 2 1 1 2 1 1 2 0 0 0 0	0 0 0 0 0 0 0 0 0 0 0 0 0 0 0 0 0 0 0	1 3 2 0 0 1 1 1 2 1 1 2 1 1 3 1 1 1 1 1 1 1 1 1 1	17 21 14 20 22 13 18 16 22 20 24 28 23 31 26 29 26 29 26 29 28 23
Cleveland State UCSB Illinois at Kentucky Saint Louis Santa Clara at USC UNC Asheville Davidson NC State at Virginia Tech Miami at Florida State* Boston College* Arizona* at Maryland* Clemson* Duke* at Miami* Georgia Tech* at Wake Forest* at WAC State*	4-10 3-4 0-0 4-6 3-5 1-6 1-6 2-3 2-4 1-4 2-3 2-6 2-9 6-10 2-6 5-7 2-4 2-7 2-3 2-4 2-9 1-4 2-9 1-10 1-1	3-8 2-3 0-0 3-5 3-5 1-6 1-6 2-3 1-4 2-3 2-5 2-7 6-10 2-6 4-5 2-4 1-5 2-3 2-4 1-5 2-3	0-0 0-0 0-0 1-2 0-0 2-2 2-2 2-2 0-0 0-1 0-0 0-0 0-0 0-0 0-0 0-0	1-1-2 0-1-1 0-0-0 0-1-1 0-1-1 1-0-1 1-0-1 1-0-1 1-1-2 0-2-2 1-2-3 0-1-1 1-1-2 0-1-1 1-1-2 0-1-1 1-1-2 0-1-1 1-1-2 0-1-1 1-1-2 0-1-1 1-1-2 0-1-1	1 1 0 2 2 2 3 0 3 1 1 4 3 3 3 3 3 3 3 1 3 3 3 0 2 4 4 1 1 3 3 3 3 3 3 3 3 3 3 3 3 3 3 3 3	0 11 8 0 12 9 5 5 6 6 7 3 6 6 6 6 6 14 6 5 10 6 7 7 10 6 6 7 10 6 7 10 6 7 10 6 7 10 6 7 10 6 7 10 6 7 10 6 7 10 6 7 10 6 7 10 6 7 10 6 7 10 6 7 10 10 10 10 10 10 10 10 10 10 10 10 10	0 4 1 2 0 3 2 2 0 1 0 2 5 4 3 2 1 3 2 2 1 1 2 1 1 2 1 1 2 1 1 2 1 1 2 1 1 2 1 1 2 1 1 2 1 2 1 1 2 1 2 1 1 2 2 1 2 1 2 1 2 1 2 1 2 1 2 1 2 1 2 2 1 2 2 1 2 1 2 2 1 2 1 2 1 2 2 1 2 2 1 2 2 1 2 1 2 2 2 2 2 2 2 2 3 2 3	1 0 0 0 2 0 0 1 1 2 1 1 1 2 1 1 1 2 0 0 0 0	0 0 0 0 0 0 0 0 0 0 0 0 0 0 0 0 0 0 0	1 3 2 0 0 0 1 1 1 1 2 1 1 0 1 1 1 1 1 1 1 1	17 21 14 20 22 13 18 16 22 20 24 28 23 31 26 29 26 29 28 29 28 23 29
Cleveland State UCSB Illinois at Kentucky Saint Louis Santa Clara at USC UNC Asheville Davidson NC State at Virginia Tech Miami at Florida State* Boston College* Arizona* at Maryland* Clemson* Duke* at Miami* Georgia Tech* at Wake Forest* at NC State* Maryland*	4-10 3-4 0-0 4-6 3-5 1-6 2-3 2-4 1-4 2-3 2-6 5-7 2-4 2-7 2-3 2-6 5-7 2-4 2-7 2-3 2-4 2-9 6-10 2-6 5-7 2-4 2-7 2-3 2-4 2-7 2-3 2-4 2-7 2-3 2-4 2-7 2-7 2-3 2-4 2-7 2-7 2-7 2-7 2-7 2-7 2-7 2-7	3-8 2-3 0-0 3-5 3-5 1-6 1-6 2-3 2-3 1-4 2-3 2-5 2-7 6-10 2-6 4-5 2-4 1-5 2-3 2-4 1-5 2-3 2-4 2-3 2-4 2-3 2-4 2-3 2-4 2-3 2-4 2-3 2-4 2-4 2-4 2-4 2-5 2-4 2-4 2-5 2-6 2-7 2-7 2-7 2-7 2-7 2-7 2-7 2-7 2-7 2-7	0-0 0-0 0-0 1-2 0-0 2-2 2-2 2-2 0-0 1-2 0-0 0-1 0-0 0-0 0-1 0-0 0-0 0-1 0-0 0-0	1-1-2 0-1-1 0-0-0 0-0-0 0-1-1 1-0-1 1-0-1 1-0-0 0-1-1 1-0-1 1-1-2 1-2-3 0-1-1 0-1-1 0-1-1 1-1-1 0-0-0 0-1-1 1-1-2 1-2-3	1 1 0 2 2 2 3 0 3 1 1 1 4 3 3 3 3 3 3 3 3 3 3 3 3 3 3 3	0 11 8 0 12 9 5 5 6 6 7 3 6 6 6 6 6 14 6 7 10 6 7 6 7 7 6 7 6 7 7 6 7 7 6 7 7 6 7 7 7 8 7 8	0 4 1 2 0 3 2 2 0 1 0 2 5 4 3 2 1 3 2 1 1 2 1 1 2 1 1 2 1 1 2 1 2 1	1 0 0 0 2 0 0 1 2 1 1 2 1 1 2 1 1 2 0 0 0 0	0 0 0 0 0 0 0 0 0 0 0 0 0 0 0 0 0 0 0	1 3 2 0 0 0 1 1 1 1 2 1 0 1 1 3 1 1 1 1 1 1 1 1 1 1 1 1 1 1 1	17 21 14 20 22 13 18 16 22 20 24 28 23 31 26 29 26 29 28 23 22 29 28 22 29 29 20 20 20 20 20 20 20 20 20 20 20 20 20
Cleveland State UCSB Illinois at Kentucky Saint Louis Santa Clara at USC UNC Asheville Davidson NC State at Virginia Tech Miami at Virginia at Florida State* Boston College* Arizona* at Maryland* Clemson* Duke* at Miami* Georgia Tech* at Wake Forest* at NC State* Maryland* Virginia	4-10 3-4 0-0 4-6 3-5 1-6 2-3 2-4 1-4 2-3 2-6 6-10 2-6 5-7 2-4 2-7 2-3 2-4 2-7 2-3 2-4 1-4 5-7 2-4 2-7 2-3 2-4 1-4 2-9 3-10 3-1	3-8 2-3 0-0 3-5 3-5 1-6 2-3 2-3 1-4 2-3 2-5 2-7 6-10 2-6 4-5 2-4 1-5 2-3 2-3 2-4 1-5 2-3 2-8 1-4 5-8 2-8 1-4	0-0 0-0 1-2 0-0 1-2 2-2 2-2 2-2 0-0 1-2 0-0 0-1 0-0 0-0 0-1 0-0 0-0 0-1 0-0 0-1 0-0 0-1 0-0 0-0	1-1-2 0-1-1 0-0-0 0-0-0 0-1-1 1-0-1 1-0-1 1-0-1 1-0-1 1-1-2 0-2-2 1-2-3 0-0-0 0-3-3 0-1-1 1-1-1 0-1-1 1-1-2 1-1-1 1-1-2 1-1-1 1-1-1 1-1-2 1-1-1	1 1 0 2 2 2 2 3 0 3 1 1 1 4 3 3 3 3 3 1 1 3 3 0 0 0 1 0 0 0 0 0 1 0 0 0 0	0 11 8 0 12 9 5 5 6 6 7 3 6 6 6 6 14 6 5 5 10 10 10 10 10 10 10 10 10 10 10 10 10	0 4 1 2 0 3 2 2 0 1 1 0 2 5 4 3 2 1 3 2 1 1 2 1 1 2 1 1 2 1 1 1 2 1 1 1 2 1 1 1 2 1 1 2 1 1 2 1 2 1 1 2 1 2 1 2 1 2 1 2 1 2 1 2 1 2 1 2 2 4 4 1 2 2 2 4 4 1 2 2 4 4 1 2 2 4 4 4 2 2 4 4 4 2 2 4 4 4 4	1 0 0 0 2 0 0 1 2 1 1 2 1 1 2 0 0 0 0 0	0 0 0 0 0 0 0 0 0 0 0 0 0 0 0 0 0 0 0	1 3 2 0 0 0 1 1 1 1 2 1 0 0 1 1 1 1 2 1 1 3 1 1 1 1 1 1 1 1 1 1 1 1	17 21 14 20 22 13 18 16 22 20 24 28 23 31 26 29 26 29 26 29 28 23 29 22 22 20 21 21 22 21 21 21 22 21 21 21 21 21 21
Cleveland State UCSB Illinois at Kentucky Saint Louis Santa Clara at USC UNC Asheville Davidson NC State at Virginia Tech Miami at Florida State* Boston College* Arizona* at Maryland* Clemson* Duke* at Miami* Georgia Tech* at Wake Forest* at NC State* Maryland* Virginia at Totale* Virginia at NC State*	4-10 3-4 0-0 4-6 3-5 1-6 1-6 2-3 2-4 1-4 2-3 2-9 6-10 2-6 5-7 2-4 2-7 2-3 2-4 2-7 2-3 1-4 1-5 1-6 1-6 1-6 1-6 1-6 1-6 1-6 1-6	3-8 2-3 3-5 3-5 1-6 2-3 2-3 2-5 2-7 2-6 4-5 2-4 2-3 2-6 4-5 2-3 2-4 4-5 2-3 2-4 4-5 2-3 2-3 2-3 2-3 2-1 2-1 2-3 2-3 2-3 2-3 2-3 2-3 2-3 2-3 2-3 2-3	0-0 0-0 0-0 1-2 0-0 2-2 2-2 2-2 0-0 0-1 0-0 0-0 0-0 0-0 0-0 0-0	1-1-2 0-1-1 0-0-0 0-0-0 0-1-1 0-1-1 1-0-1 0-0-0 0-1-1 1-1-2 0-2-2 1-2-3 0-0-0 0-3-3 0-1-1 1-1-2 0-1-1 1-1-2 0-1-1 1-1-2 0-1-1 1-1-2 0-1-1 1-1-2 0-1-1 1-1-2 0-1-1 0-1-1 1-1-2 0-1-1 0-1-1 0-1-1	1 1 0 2 2 2 2 3 0 3 1 1 1 4 3 3 3 3 3 0 2 2 4 0 0 1 0 0 0 0 0 0 0 0 0 0 0 0 0 0 0 0	0 11 8 0 12 9 5 5 6 6 6 6 6 6 14 6 5 5 10 6 7 7 7 7 6 6 7 7 7 6 6 6 7 7 7 6 6 7 7 7 7 7 8 7 8	0 4 1 2 0 3 2 2 0 1 0 2 5 4 4 3 2 1 2 1 2 1 2 1 2 1 2 1 2 1 2 1 2 1 2	1 0 0 0 0 2 0 0 1 1 2 1 1 1 2 0 0 0 1 1 2 0 0 0 0	0 0 0 0 0 0 0 0 0 0 0 0 0 0 0 0 0 0 0	1 3 2 0 0 0 1 1 1 1 2 1 1 0 1 1 1 1 1 1 1 1	17 21 14 20 22 13 18 16 22 20 24 28 23 31 26 29 26 29 26 29 28 23 23 26 29 26 29 29 20 21 21 21 21 21 21 21 21 21 21 21 21 21
Cleveland State UCSB Illinois at Kentucky Saint Louis Santa Clara at USC UNC Asheville Davidson NC State at Virginia Tech Miami at Florida State* Boston College* Arizona* at Maryland* Clemson* Duke* at Wies Forest* at WC State* Maryland* Virginia at Duke* Virginia at Duke* Virginia at Duke* Virginia at Duke*	4-10 3-4 0-0 4-6 3-5 1-6 2-3 2-4 1-4 2-9 6-10 2-6 5-7 2-4 2-7 2-3 2-4 2-9 6-10 2-6 5-7 2-4 2-7 2-3 2-4 2-7 2-3 2-4 2-9 6-10 2-6 5-7 2-4 2-7 2-3 2-4 2-7 2-3 2-4 2-7 2-7 2-3 2-4 2-7 2-7 2-7 2-7 2-3 2-4 2-7 2-7 2-7 2-7 2-7 2-7 2-7 2-7	3-8 2-3 3-5 3-5 1-6 1-6 2-3 2-3 2-3 2-5 2-7 6-10 2-6 4-5 2-4 1-5 2-3 2-4 1-5 2-8 1-4 2-8 1-6 1-6 1-6 1-6 1-6 1-6 1-6 1-6 1-6 1-6	0-0 0-0 0-0 1-2 0-0 2-2 2-2 2-2 0-0 0-1 0-0 0-1 0-0 0-0 0-0 0-0	1-1-2 0-1-1 0-0-0 0-0-0 0-1-1 0-1-1 1-0-1 1-0-1 1-0-1 1-0-2 1-2-3 0-1-1 0-1-1 1-1-2 0-1-1 1-1-2 0-1-1 1-1-2 0-1-1 1-2-3 1-1-2 0-1-1 0-1-1 1-2-3 1-1-2 0-0-0 0-3-3	1 1 0 2 2 2 3 0 3 1 1 4 4 3 3 3 3 3 0 2 2 4 0 0 0 0 0 0 0 0 0 0 0 0 0 0 0 0	0 11 8 0 12 9 5 5 6 6 6 6 6 6 18 6 7 7 3 6 6 7 7 6 7 7 6 7 7 7 6 6 7 7 7 7	0 4 1 2 0 3 2 2 0 1 0 2 5 4 3 2 1 3 2 1 1 2 1 2 1 1 2 1 2 1 2 1 2 1	1 0 0 0 0 2 0 0 1 2 1 1 2 1 1 1 2 0 0 0 0	0 0 0 0 0 0 0 0 0 0 0 0 0 0 0 0 0 0 0	1 3 2 0 0 0 1 1 0 1 1 1 2 1 1 0 1 1 1 1 1 1	17 21 14 20 22 13 18 16 22 20 24 28 23 31 26 29 26 29 28 23 29 26 29 28 29 22 21 21 21 21 21 21 21 21 21 21 21 21
Cleveland State UCSB Illinois at Kentucky Saint Louis Santa Clara at USC UNC Asheville Davidson NC State at Virginia Tech Miami at Virginia at Florida State* Boston College* Arizona* at Maryland* Clemson* Duke* at Miami* Georgia Tech* at Wake Forest* at NC State* Maryland* Virginia at Duke* Virginia Tech* at Wake Forest* at NC State* Virginia at Duke* Virginia At Duke* Virginia	4-10 3-4 0-0 4-6 3-5 1-6 2-3 2-4 1-4 2-3 2-6 6-10 2-6 5-7 2-4 2-7 2-3 2-4 2-7 2-3 2-4 2-1 2-3 2-4 2-1 2-1 2-1 2-1 2-1 2-2 2-3 2-4 2-1 2-1 2-1 2-2 2-3 2-4 2-7 2-7 2-7 2-7 2-7 2-7 2-7 2-7	3-8 2-3 3-5 3-5 1-6 2-3 2-3 2-5 2-7 6-10 2-6 4-5 2-3 2-4 1-5 2-3 2-4 1-5 2-3 2-4 1-5 2-3 2-1 2-1 3-1 3-1 3-1 3-1 3-1 3-1 3-1 3-1 3-1 3	0-0 0-0 1-2 0-0 1-2 2-2 2-2 2-2 0-0 1-2 0-0 0-1 0-0 0-1 0-0 0-1 0-0 0-1 0-0 0-1 0-0 0-1 0-0 0-0	1-1-2 0-1-1 0-0-0 0-0-0 0-1-1 1-0-1 1-0-1 1-0-1 1-0-1 1-0-2 1-2-3 0-0-0 0-3-3 0-1-1 1-1-2 0-1-1 1-1-2 0-1-1 1-1-2 0-0-0 0-1-1 1-1-2 0-0-0 0-1-1 1-1-2 0-0-0 0-1-1 1-1-2 0-0-0 0-1-1 1-1-2 0-0-0 0-1-1 1-1-2 0-0-0 0-1-1 1-1-2 0-0-0 0-1-1 1-1-2 0-0-0 0-1-1 1-1-2 0-0-0 0-1-1 1-1-2 0-0-0	1 1 0 2 2 2 2 3 0 3 1 1 4 3 3 1 3 3 3 3 0 0 2 4 0 0 1 0 0 0 1 0 0 0 1 0 0 0 0 0 1 0	0 11 8 0 12 9 5 5 6 6 6 6 6 6 6 14 6 5 10 6 7 6 7 6 7 6 7 6 7 6 7 6 7 6 7 6 7 6	0 4 1 2 0 3 2 2 0 1 0 2 5 4 3 2 1 2 1 2 6 2 1 2 6 6 7 8 9 1 1 1 2 6 8 8 8 8 8 8 8 8 8 8 8 8 8	1 0 0 0 0 2 0 0 1 1 2 1 1 1 1 2 0 0 0 0	0 0 0 0 0 0 0 0 0 0 0 0 0 0 0 0 0 0 0	1 3 2 0 0 0 1 1 0 1 1 2 1 1 0 1 1 1 1 1 1 1	17 21 14 20 22 13 18 16 22 20 24 28 23 31 26 29 26 29 26 29 28 23 27 27 27 28 29 29 20 21 21 21 21 21 21 21 21 21 21 21 21 21
Cleveland State UCSB Illinois at Kentucky Saint Louis Santa Clara at USC UNC Asheville Davidson NC State at Virginia Tech Miami at Florida State* Boston College* Arizona* at Maryland* Clemson* Duke* at Wies Forest* at WC State* Maryland* Virginia at Duke* Virginia at Duke* Virginia at Duke* Virginia at Duke*	4-10 3-4 0-0 4-6 3-5 1-6 2-3 2-4 1-4 2-3 2-6 6-10 2-6 5-7 2-4 2-7 2-3 2-4 2-7 2-3 2-4 2-1 2-3 2-4 2-1 2-1 2-1 2-1 2-1 2-2 2-3 2-4 2-1 2-1 2-1 2-2 2-3 2-4 2-7 2-7 2-7 2-7 2-7 2-7 2-7 2-7	3-8 2-3 3-5 3-5 1-6 1-6 2-3 2-3 2-3 2-5 2-7 6-10 2-6 4-5 2-4 1-5 2-3 2-4 1-5 2-8 1-4 2-8 1-6 1-6 1-6 1-6 1-6 1-6 1-6 1-6 1-6 1-6	0-0 0-0 0-0 1-2 0-0 2-2 2-2 2-2 0-0 0-1 0-0 0-1 0-0 0-0 0-0 0-0	1-1-2 0-1-1 0-0-0 0-0-0 0-1-1 0-1-1 1-0-1 1-0-1 1-0-1 1-0-2 1-2-3 0-1-1 0-1-1 1-1-2 0-1-1 1-1-2 0-1-1 1-1-2 0-1-1 1-2-3 1-1-2 0-1-1 0-1-1 1-2-3 1-1-2 0-0-0 0-3-3	1 1 0 2 2 2 3 0 3 1 1 4 4 3 3 3 3 3 0 2 2 4 0 0 0 0 0 0 0 0 0 0 0 0 0 0 0 0	0 11 8 0 12 9 5 5 6 6 6 6 6 6 18 6 7 7 3 6 6 7 7 6 7 7 6 7 7 7 6 6 7 7 7 7	0 4 1 2 0 3 2 2 0 1 0 2 5 4 3 2 1 3 2 1 1 2 1 2 1 1 2 1 2 1 2 1 2 1	1 0 0 0 0 2 0 0 1 2 1 1 2 1 1 1 2 0 0 0 0	0 0 0 0 0 0 0 0 0 0 0 0 0 0 0 0 0 0 0	1 3 2 0 0 0 1 1 0 1 1 1 2 1 1 0 1 1 1 1 1 1	17 21 14 20 22 13 18 16 22 20 24 28 23 31 26 29 26 29 28 23 29 26 29 28 29 22 21 21 21 21 21 21 21 21 21 21 21 21

11:54 left in the first half gave Carolina its first lead against NC State after falling behind 11-0 to start the game • Carolina's defensive player of the game against the Wolfpack • Hit two key three-pointers in the second half of Carolina's 64-61 win at Virginia Tech • The first cut Tech's largest second-half lead down from five to two points and the second gave the Tar Heels a 51-48 lead, an advantage they would not relinquish the rest of the game • Had a career-best five assists (with just one turnover) and scored six points in the loss to Miami • Hit two three-pointers, had four assists and three steals at Virginia • First three gave Carolina its first lead of the

GMason (NCAA)\* 3-9

first half after trailing by as many as 10 points • Made his first career start at Florida State and had a career-high 18 points on 6 of 10 from three-point range • Added three assists and just two turnovers in a career-high 31 minutes • Most three-pointers by a Tar Heel since Rashad McCants had eight vs. Clemson on March 2, 2004 • Hit three three-pointers in both halves • His fifth three-pointer broke a 6:18 scoring drought by the Tar Heels and gave UNC a 76-75 lead with 2:28 to play • Trailing 78-76, he hit his sixth three-pointer with 54 seconds remaining to give UNC the lead • Led Carolina in scoring for the first time in his career • Scored

#### **MILLER'S UNC HIGHS**

Points: 18 at Florida State (Jan. 22. 2006)

Three-Point Field Goals: 6 at Florida State (Jan. 22, 2006)

Three-Point Field Goal Attempts: 10 at Florida State (Jan. 22, 2006)

Free Throws Made: 4 vs. Duke (Feb. 7. 2006) and vs. Virginia (March 10.

Rebounds: 5 vs. Davidson (Jan. 3,

Assists: 6 at NC State (Feb. 22, 2006) Steals: 3 on three occasions most recently vs. Clemson (Feb. 4, 2006)

six points, had two assists and no turnovers and was UNC's defensive player of the game against Boston College • Hit four three-pointers en route to 14 points in win over Arizona • Was 4 for 5 from three-point range and added a breakaway layup, his first two-point basket since the Kentucky game on Dec. 3 • Snapped a string of 28 straight made baskets from three-point range • Had no turnovers in 29 min-

February: Scored six points and was Carolina's defensive player of the game in 77-62 win at Maryland as the Tar Heels held the Terps to 20 points below their ACC-leading average • Hit back-to-back threepointers in the first half • Added three assists and no turnovers in 26 minutes • Scored five points and had a game-high three steals in win over Clemson • Hit his only three of the game with 1:49 to play after Clemson cut a 17-point lead to nine • Hit a pair of threes and finished with 10 points against Duke • Made a career-best 4 for 4 from the free throw line • Hit two threes, including one that gave UNC a 62-56 lead in the win at Miami • Three-pointer with 2:39 to play gave Carolina an eight-point lead against Georgia Tech, the Tar Heels' largest lead of the game • Had no turnovers in 28 minutes • Had six points, two assists, a steal and no turnovers (for the second game in a row) in win at Wake Forest • Hit five three-pointers (15 points), had a career-high six assists and was UNC's defensive player of the game in 95-71 win at NC State . Made five of eight from three-point range.

March: Scored three points, his lowest scoring output in 12 starts, but had four first-half assists and finished with no turnovers in 21

minutes in the 99-54 win over Virginia • Scored in double figures in back-to-back games for the first time as a Tar Heel with 15 points against Virginia and 12 vs. Boston College in the ACC Tournament • Went 8 for 11 from the floor in the two games, including 7 for 10 from three-point range • Was 4 for 4 from the floor (three 3FGs), 4 for 4 from the line and was Carolina's defensive player of the game against the Cavaliers • Made four first-half three-pointers against BC • Committed one turnover in 57 minutes of action • Made three three-pointers and had two assists in NCAA Tournament second round loss to George Mason.

#### **SOPHOMORE SEASON** (2004-05)

Played in 24 games for the NCAA champions, including three games in the NCAA Tournament (Oakland, Iowa State and the Final Four against Michigan State) • Scored 26 points, had 12 assists and four rebounds • Five of his six made field goals were three-pointers • Was 9 for 13 from the free throw line • Had a 2 to 1 assist-error ratio • Scored in eight different games with a high of six points against Cleveland State • Added five points against Loyola • Had a season-high three assists and no turnovers in the season-opening game against Santa Clara.

#### AT JAMES MADISON (2002-03)

Played in all 30 games at JMU for an average of 17.2 minutes per game • Averaged 4.1 points and 1.3 assists per game • Was third on the team in three-point field goals (33) and three-point attempts (103) • Had season highs of 15 points and five three-pointers (on 10 attempts) at home against William & Mary.

#### PREP/PERSONAL


One of eight New Hampton players to move on to Division I basketball • Averaged 14 points and six assists per game at New Hampton as a senior • Won the New England Prep League Class A championship and compiled a 27-3 record • Played three seasons at New Hampton, including 2001-02 as a post-



graduate • Three-year starter and three-time captain . Coached by Jamie Arsenault • Attended Charlotte Country Day School as a freshman and Mercersburg Academy as a sophomore • His brother, Neil Pollock, attended Carolina • Born Warren Weston Miller on Jan. 28, 1983 • Is the son of Susan and Ken Miller.

#### Jeffrey Camarati





Background photo: Robert Crawford

## **Player Profiles WES MILLER**

#### PERSONALITY PROFILE

Hobbies: Fly fishing, movies, poker, the

Favorite video games: I don't play video

Favorite food: Japanese
The best-tasting food I make is: Scrambled

eggs
Favorite TV shows: 24, The Sopranos, Entourage

Nobody can believe I watch: Laguna Beach The reality TV show I could win is: Survivor Favorite movies: The Godfather, Goodfellas, Wedding Crashers, Scarface, Batman Begins Favorite vacation spot: Wilmington, N.C.

Favorite musical performers: Jay-Z, Lil Wayne, Miles Davis

The CD likely to be in my CD player today:
Jay-Z - "Reasonable Doubt"

Nobody can believe I listen to: Miles Davis If I could spend three hours doing any-thing, it would be: Playing basketball

My best friend on another college team: John Plefka-Texas Tech

If I could play another sport at Carolina, it would be: Football

chose my jersey number because?: I've worn it my whole life

The best players I've ever guarded: Raymond Felton and Rashad McCants

My greatest sports moment: My first start at

Carolina against FSU Favorite shot I've hit in a game: Any lay-up because there haven't been many

pretended to be (this player) as a kid:

Michael Jordan

I got started playing basketball: My parents tell me I was shooting and dribbling a basketball at two years old. The first league I played in was a YMCA league at six years old. I can't explain why, but I've always loved playing and watching the game.

Favorite NBA players: Sean May, Rashad McCants, Raymond Felton and Marvin

Favorite NBA teams: Charlotte Bobcats, Minnesota Timberwolves and Atlanta Hawks Favorite former Carolina basketball player:

King Rice
Favorite non-basketball athlete to watch:

Tiger Woods
This summer I worked on this part of my game: Shooting off the dribble

To get ready for games, I like to: Listen to Miles Davis and relax

I did this for fun this summer: Vacationed in the Bahamas

My favorite class in high school: U.S. His-Talent I have outside of basketball: Ping-

pong
Non-basketball skill I wish I could do bet-

ter: Singing Person or people I admire the most and why: My parents because they have put up

with me for so long The best advice I ever received (and who told me that): "Relax!"-CB McGrath

My most prized possession is: My shoes Post-school ambitions: Play and coach bas

My SportsCenter dream highlight would be: A dunk

Most notable thing someone in my family other than me has accomplished: My brother won a state championship in high school football

The best thing about going to school at Carolina is: Carolina basketball

The best part about being a Tar Heel basketball player is: Being a part of the Carolina basketball family and the tradition


The best thing about Coach Williams is: His competitiveness

The funniest thing Coach Williams says all the time is: "It's a wonderful day in the neighborhood.



## Player Profiles **REYSHAWN TERRY**





6-8 • 232 Senior **Forward** Winston-Salem, N.C. R.J. Reynolds HS

> **2006 HONORS** 2006 Third-Team All-ACC

#### AT CAROLINA


One of four returning starters • Was a third-team All-ACC selection in his first season of extensive playing time • Preseason All-ACC and All-America candidate • Had the highest scoring increase from the previous season of any player in the ACC • One of the most athletic players in all of college basketball • Has long-range shooting ability and defends and rebounds well • Still learning to make the best decisions on the floor and play with more confidence.


#### **JUNIOR SEASON** (2005-06)

Season Notes: Earned thirdteam All-ACC honors • First Tar Heel to earn All-ACC honors after not starting a game in his first two years since Shammond Williams was a third-team pick as a junior in 1997 • Increased his scoring by 12.0 points per game from his sophomore to junior seasons, the second-highest increase by any Tar Heel (record is 12.1 by Donald Williams, who went from 2.2 points per game in 1991-92 to 14.3 in 1992-93) • Had the highest scoring increase from 2004-05 to 2005-06 among ACC players • One of only two players in the ACC to increase his scoring by 10 or more points (Georgia Tech's Anthony Morrow, +10.3).

Scored in double figures 24 times

(was in double figures twice as a freshman and one time as a sophomore) • Scored 20plus points back-to-back games for the first time in his career with 24 at Wake Forest on Feb. 19 and 20 at NC State on Feb. 22 • Averaged 16.0 points in ACC road games • Scored in double figures in 15 of the last 19





games (17 or more in 11 of those 19 games) • Shot 50 percent or better from the floor in 11 of the last 17 games • Started 30 of 31 games at small forward • Shot 51.8 percent from the floor and averaged 15.4 points in Carolina's 23 wins and 35.0 percent and 11.0 points in eight defeats • Averaged 15.1 points in ACC games • Second on the team in scoring at 14.3 points per game, 45 three-point field goals and 27 blocked shots • Led UNC and was seventh in the ACC in free throw percentage at .800 • Converted 99 of his last 118 free throws (83.9 percent).

						TERRY	"S CAR	EER STATI	STICS										
YEAR	GP-GS	MIN	AVG	FGM-A	PCT	3FGM-A	PCT	FTM-A	PCT	OFF	DEF	REB	AVG	Α	то	В	S	PTS	AVG
2003-04	25-0	106	4.2	13-30	43.3	1-5	20.0	13-24	54.2	10	11	21	8.0	4	16	3	10	40	1.6
2004-05	32-0	143	4.5	26-48	54.2	12-20	60.0	9-13	69.2	8	14	22	0.7	7	15	7	9	73	2.3
2005-06	31-30	750	24.2	145-306	47.4	45-118	38.1	108-135	80.0	60	132	192	6.2	42	82	27	30	443	14.3
TOTAL	88-30	999	11.4	184-384	47.9	58-143	40.6	130-172	75.6	78	157	235	2.7	53	113	37	49	556	6.3
						TERRY'S	CAREE	R ACC STA	ATISTICS	S									
YEAR	GP-GS	MIN	AVG	FGM-A	PCT	3FGM-A	PCT	FTM-A	PCT	OFF	DEF	REB	AVG	Α	TO	В	S	PTS	AVG
2003-04	12-0	34	2.8	0-2	0.0	0-1	0.0	0-0	_	2	2	4	0.3	1	6	1	1	0	0.0
2004-05	15-0	76	5.1	15-27	55.6	7-12	58.3	6-8	75.0	6	9	15	1.0	3	8	4	3	43	2.9
2005-06	16-15	408	25.5	76-162	46.9	29-68	42.6	61-75	81.3	29	75	104	6.5	20	46	14	15	242	15.1
TOTAL	43-15	518	12.0	91-191	47.6	36-81	44.4	67-83	80.7	37	86	123	2.9	24	60	19	19	285	6.6




# REYSHAWN TERRY

#### **Game Highlights**

**December:** Scored a career-high 25 points in the 83-79 win at Kentucky • Matched his previous career high with 16 points in the first half at UK • Finished the game 7 for 15 from the floor (2 of 6 from 3FG) and 9 of 10 from the free throw line • Had a career-high six assists in the win over Saint Louis • Blocked a career-high four shots and added 16 points and two steals in the win over Davidson.

January: Had 13 points, six rebounds, two assists and two steals vs. NC State • Made 8 of 8 from the free throw line against the Wolfpack, including 4 for 4 in the final 1:20 • Scored 18 points (three 3FG) and had seven rebounds in the loss vs. Miami • Sank both ends of a 1and-1 with 23 seconds to play to give Carolina an 81-80 win at Florida State • Had 17 points and eight rebounds (and six turnovers), including 13 points in the first half as he helped the Tar Heels stay within eight points of the hotshooting Seminoles • With UNC trailing 80-79, he grabbed an offensive rebound off a Wes Miller missed three and was fouled . Carolina's defensive player of the game at FSU, the first time in his career he has won that award . Had 10 points, six rebounds, four turnovers and three blocked shots against Boston College • Scored 13 points and grabbed five rebounds in win over Arizona • Scored nine of his 13 in the second half, including an impressive dunk that gave UNC a 20-point lead.

February: Led all scorers with 20 points and pulled down a careerhigh nine rebounds in win at Maryland • Scored 14 of his 20 in the second half • With the game tied at 46-all, he scored seven of Carolina's next nine points over the next six and a half minutes as UNC built a 55-48 lead • Led all scorers and rebounders with 19 points and a career-high 11 boards in the 76-61 win over Clemson • Was his first career double-double . Posted a career high in rebounds for the second game in a row • Was 6 for 8 from the floor and from the free throw line • First time in his career he was the leading scorer and rebounder in the same game • Hit



three three-pointers, including back-to-back ones that capped a 17-point, second-half comeback, and finished with a team-high 17 points against Duke • Carolina's defensive player of the game for the second time in his career • Scored 18 points and had a gamehigh eight rebounds in win at Miami • Had 13 points on 5 of 9 shooting from the floor in the win over Georgia Tech • Three-pointer capped 20-point comeback to tie the game at 61-all • Led all scorers with 24 points playing before his hometown fans in win at Wake Forest • Was the fourth time in the last six games he led UNC in scoring • Scored 12 in each half • Ignited UNC comeback from 50-41 deficit with a pair of steals, assist and layup • Then knocked down backto-back three-pointers, the second coming with 7:48 to play and with

just one second left on the shot clock, that gave Carolina a 64-59 lead • Was 7 for 14 from the floor and 8 of 9 from the free throw line • Scored 20 points and had two assists and a block in 95-71 win at NC State • Scored 12 points in the first half as UNC built a 12-point lead • Made a season-high nine field goals in 14 attempts.

March: Had 17 points and seven boards and was named defensive player of the game in home win over Virginia • Went 9 for 10 from the free throw line and had three offensive rebounds • Had nine points, eight rebounds and three blocks in win at Duke • Tough spinning bank shot gave Carolina a 61-59 lead to start 11-0 Tar Heel run.

**ACC Tournament:** Named second-team all-tournament • Led Carolina with 24 points in quarter-final win over Virginia and had 17

points and four offensive rebounds in semifinal loss to Boston College • Played just 24 minutes against BC due to foul trouble • Was 14 for 24 from the floor (.583) and 9 of 10 from the free throw line (.900) in the two games • Had a spectacular, two-hand, behind the basket bank shot in win over Virginia.

NCAA Tournament: Held to nine points in both games against Murray State and George Mason, the only time all year he was held below double figures in consecutive games • Grabbed 19 rebounds (10 vs. George Mason) in the two games • Shot 5 for 20 from the floor, 2 for 10 from three-point range and 6 for 6 from the line • Carolina's defensive player of the game vs. Murray State.

#### SOPHOMORE SEASON (2004-05)

Played in 32 of the 37 games, including 13 of the last 15 games • Shot 54.2 percent from the floor (26 of 48) • Was a solid contributor off the bench in the last four games of the regular season, when Rashad McCants was out due to illness . Played 30 minutes in those four games • Scored 73 points, had 22 rebounds, seven assists, seven blocked shots and nine steals for the season • Made 12 of 20 shots from three-point range (60 percent) and converted key three-pointers in wins over Maryland, NC State and Duke • Scored five or more points in eight games • Scored a seasonhigh 11 points in the home win over the Terrapins • Came off the bench with the Tar Heels trailing, 29-24 • Scored five of UNC's next eight points, including a three from the corner in front of the Maryland bench to give Carolina a 32-30 lead (UNC never trailed again) • Hit an early three-pointer in the road win at Connecticut • Played 15 minutes in the win at NC State and had two blocks and a three-pointer • Gave the Tar Heels a 45-41 lead over Duke (March 6) with 55 seconds to play in the first half with a threepointer from the right wing • Played in four NCAA Tournament games, including both games in the Final Four • Scored two points on a first-half dunk in the national semifinal vs. Michigan State.



# REYSHAWN TERRY



RE	YSH	AW	N TE	RRY,	GA	ME-	BY-	GAI	ИE		
				2003-04	4		-				
Game	FG	3FG	FT	REB	PF	PTS	Α	TO	BLK	STL	MP
Old Dominion	1-3	0-0	0-0	0-0-0	0	2	0	0	0	0	5_
at Davidson	0-3	0-0	1-2	0-0-0	0	1	0	0	0	0	5
at Cleveland State	2-5	0-1	2-2	2-1-3	2	6	1	0	1	1	11
George Mason	3-4	0-0	4-5	3-1-4	2	10	0	1	0	0	8
Akron	0-1	0-0	2-2	0-0-0	1	2	0	1	0	0	5
Wake Forest	0-0	0-0	0-0	0-0-0	0	0	0	0	0	0	1
UNC Wilmington	0-0	0-0	0-0	0-0-0	1	0	0	0	0	0	3
Coastal Carolina	6-8	0-0	2-7	2-5-7	2	14	1	2	1	4	16
at Kentucky	1-1	1-1	0-2	1-1-2	1	3	0	3	0	0	5 4
Miami	0-0	0-0	0-2	0-0-0	2	0	1	1	0	1	4
at Maryland	0-0	0-0	0-0	0-0-0	0	0	0	1	0	1	2 2 2 2 5
Connecticut	0-0	0-0	0-0	0-0-0	1	0	0	1	0	2	2
at Florida State	0-0	0-0	0-0	0-0-0	1	0	0	0	0	0	2
Virginia	0-0	0-0	0-0	0-0-0	1	0	0	0	0	0	2
NC State	0-0	0-0	0-0	0-1-1	0	0	0	1	0	0	5
Duke	0-0	0-0	0-0	0-0-0	0	0	0	1	0	0	
at Wake Forest	0-1	0-0	0-0	0-0-0	1	0	0	1	1	0	1

0-0-0

0-0-0

0-0

Maryland

Clemson

at Duke

at NC State

Texas (NCAA)

at Georgia Tech

Georgia Tech (ACC) 0-2 Air Force (NCAA) 0-1

				2004-0	5						
Game	FG	3FG	FT	REB	PF	PTS	Α	TO	BLK	STL	MP
Santa Clara	0-1	0-0	0-0	0-0-0	1	0	0	0	0	0	1
Brigham Young	2-3	1-2	0-0	1-0-1	1	5	0	3	0	0	6
Tennessee	0-0	0-0	0-0	0-0-0	0	0	0	0	0	0	2
lowa	0-0	0-0	0-0	0-0-0	0	0	0	0	0	0	1
USC	0-0	0-0	0-0	0-0-0	0	0	1	1	0	1	5
Loyola	1-3	0-0	3-4	0-1-1	1	5	0	0	0	2	10
at Virginia Tech	2-2	1-1	0-0	0-2-2	0	5	0	1	0	1	3
Vermont	1-1	1-1	0-0	0-1-1	1	3	1	1	0	0	6
UNC Wilmington	0-1	0-0	0-0	0-1-1	0	0	0	0	0	0	5
Cleveland State	1-3	0-1	0-0	1-0-1	0	2	1	0	0	1	7
William & Mary	2-3	1-1	0-0	0-1-1	1	5	0	0	2	0	5
Maryland	4-5	1-1	2-2	2-2-4	1	11	1	0	1	0	11
Georgia Tech	0-0	0-0	1-2	0-1-1	0	1	0	0	0	0	2
at Wake Forest	1-2	1-2	0-0	0-0-0	0	3	0	0	0	0	2 3 2 3
at Clemson	0-0	0-0	0-0	0-0-0	0	0	0	1	0	0	2
Miami	0-1	0-1	0-0	0-1-1	0	0	0	0	0	1	3
at Virginia	3-5	2-3	0-0	0-1-1	1	8	0	1	0	0	9
NC State	1-1	0-0	0-0	0-0-0	0	2	0	0	0	0	1
at Florida State	0-1	0-1	0-0	0-0-0	0	0	0	0	0	0	2
Connecticut	1-1	1-1	0-0	0-0-0	1	3	1	1	1	0	6
Virginia	0-0	0-0	0-0	1-0-1	0	0	0	0	0	0	3
Clemson	2-3	0-1	0-0	0-0-0	2	4	0	2	1	0	7
at NC State	1-3	1-1	0-0	1-1-2	1	3	0	2	2	0	15
at Maryland	0-0	0-0	1-2	0-1-1	2	1	2	1	0	0	5
Florida State	0-0	0-0	0-0	0-0-0	0	0	0	0	0	1	5
Duke	1-4	1-1	2-2	2-0-2	2	5	0	0	0	0	5
Clemson (ACC)	0-0	0-0	0-0	0-0-0	1	0	0	0	0	0	2 2 3
Georgia Tech (ACC)	0-1	0-0	0-0	0-0-0	0	0	0	0	0	0	2
Oakland (NCAA)	2-2	1-1	0-1	0-0-0	1	5	0	1	0	2	
Iowa State (NCAA)	0-0	0-0	0-0	0-1-1	0	0	0	0	0	0	1
Mich. St. (NCAA)	1-2	0-1	0-0	0-0-0	0	2	0	0	0	0	3
Illinois (NCAA)	0-0	0-0	0-0	0-0-0	0	0	0	0	0	0	2

				2005-0	6						
Game	FG	3FG	FT	REB	PF	PTS	Α	TO	BLK	STL	MP
Gardner-Webb*	5-8	0-2	3-6	3-2-5	2	13	5	2	0	3	27
Cleveland State*	7-10	0-2	2-5	5-3-8	1	16	2	2	1	2	19
UCSB*	4-7	0-0	4-6	1-5-6	3	12	2	5	0	2	20
Illinois*	3-11	0-4	0-0	3-0-3	3	6	0	1	1	0	23
at Kentucky*	7-15	2-6	9-10	2-5-7	3	25	0	2	1	0	28
Saint Louis*	6-9	2-3	0-0	1-4-5	4	14	6	5	0	1	22
Santa Clara*	3-9	3-5	4-4	1-4-5	3	13	0	3	0	2	18
at USC*	0-4	0-2	0-1	0-5-5	4	0	0	0	0	0	17
UNC Asheville*	5-12	1-2	3-4	1-4-5	2	14	1	1	2	1	19
Davidson*	5-7	1-1	5-6	3-1-4	3	16	1	3	4	2	20
NC State*	2-3	1-1	8-8	0-6-6	3	13	2	3	1	2	23
at Virginia Tech*	3-9	1-2	2-3	3-4-7	1	9	1	4	2	0	27
Miami*	6-13	3-7	3-4	2-5-7	5	18	1	3	0	0	24
at Virginia*	3-9	1-5	4-4	2-4-6	2	11	2	0	0	0	24
at Florida State*	6-11	3-6	2-3	3-5-8	4	17	1	6	0	2	26
Boston College*	3-6	2-4	2-2	1-5-6	4	10	1	4	3	1	25
Arizona*	5-8	1-2	2-2	1-4-5	2	13	1	3	0	0	32
at Maryland*	7-14	2-6	4-6	1-8-9	3	20	2	4	1	0	26
Clemson*	6-8	1-2	6-8	3-8-11	3	19	1	2	0	1	30
Duke*	5-14	3-5	4-4	3-2-5	5	17	0	6	2	1	24
at Miami*	6-9	2-4	4-6	5-3-8	4	18	1	2	1	2	22
Georgia Tech*	5-9	1-3	2-2	0-4-4	3	13	0	2	0	1	28
at Wake Forest*	7-14	2-5	8-9	2-1-3	3	24	2	2	0	3	31
at NC State*	9-14	1-5	1-2	0-2-2	3	20	2	1	1	0	25
Maryland*	2-9	2-3	1-2	1-6-7	4	7	2	3	0	1	20
Virginia	3-7	2-3	9-10	3-4-7	1	17	1	2	0	0	21
at Duke*	3-13	2-7	1-2	0-8-8	4	9	1	2	3	1	32
Virginia (ACC)*	8-13	1-5	7-7	2-5-7	3	24	1	1	0	1	28
BC (ACC)*	6-11	3-6	2-3	4-0-4	5	17	0	2	0	0	24
Murray St. (NCAA)*	3-8	1-5	2-2	2-7-9	1	9	2	5	2	1	28
GMason (NCAA)*	2-12	1-5	4-4	2-8-10	2	9	1	1	2	0	27

2005-06

#### TERRY'S CAREER HIGHS

Points: 25 at Kentucky (Dec. 3, 2005) Three-Point Field Goals: 3 on five occasions, most recently vs. Boston College (March 11, 2006)

Free Throws Made: 9 at Kentucky (Dec. 3, 2005) & vs. Virginia (Mar. 1, 2006)

Offensive Rebounds: 5 vs. Cleveland State (Nov. 22, 2005) & at Miami (Feb. 12, 2006)

Rebounds: 11 vs. Clemson (Feb. 4, 2006)

Assists: 6 vs. Saint Louis (Dec. 7,

Blocked Shots: 4 vs. Davidson (Jan. 3. 2006)

Steals: 4 vs. Coastal Carolina (Dec. 30, 2003)


#### FRESHMAN SEASON (2003-04)

Played in 25 games, including 12 in ACC regular-season play and three postseason games • Scored 40 points, had 21 rebounds, four assists, three blocks and 10 steals • Shot 43.3 percent from the floor • Scored in double figures on two occasions • Had 14 points in a seasonhigh 16 minutes against Coastal Carolina when he made 6 of 8 shots from the floor • Had a season-high seven rebounds against the Chanticleers • Also had 10 points and three offensive rebounds against George Mason • Scored six points and had three rebounds in the close win at Cleveland State • Went 2 for 2 from the line in the NCAA Tournament loss to Texas • Committed a turnover every 6.6 minutes of action • Ten of his 21 rebounds were off the offensive glass.

#### PREP/PERSONAL

Averaged 16.8 points, 4.1 rebounds and 3.1 assists per game • Shot 84.5 percent from the free throw line • Two-time All-Northwest selection • Scored a seasonhigh 27 points on two occasions as a senior • Most Valuable Player of the 2002 4-A state championship game, which was played at the Smith Center • Led Reynolds to three straight conference championships • Participated in the Kentucky Derby All-Star Festival and Pittsburgh Hoops Classic • Coached by Howard West • Honor roll student • Born Reyshawn Antonio Terry on April 7, 1984 • Son of Barbara Terry and James A. Johnson • Has six brothers and sis-









## **Player Profiles**

## REYSHAWN TERRY





Player, School	'05	'06	Imp.
Reyshawn Terry, UNC	2.3	14.3	+12.0
Anthony Morrow, GT	5.7	16.0	+10.3
Zam Fredrick, GT	1.6	10.6	+9.0
David Noel, UNC	3.9	12.9	+9.0
Cedric Simmons, NCS	3.5	11.8	+8.3

Background photo: J.D. Lyon Jr.

#### TERRY PERSONALITY PROFILE

Hobby: Playing ping-pong

Favorite video game: NBA Live '06 Favorite foods: Chicken and Lasagna The best-tasting food I make is: Rice

Krispie treats

Favorite TV show: Jamie Foxx

Nobody can believe I watch: Girlfriends The reality TV show I could win is: Ameri-

Favorite movie: Descent

Favorite vacation spot: Maui, Hawaii

Favorite musical performer: T.I.

The CD likely to be in my CD player: T.I. Nobody can believe I listen to: Gospel

If I could spend three hours doing anything, it would be: Getting a massage

My best friend on another college team:

Eddie Green

If I could play another sport at Carolina, it

would be: Football

I chose my jersey number because: Shammond Williams

The best player I've ever guarded: LeBron My greatest sports moment: Winning the

Favorite shot I've hit in a game: Hitting two free throws to seal the game against Florida State

pretended to be (this player) as a kid:

Scottie Pippen

I got started playing basketball: Because I loved to play it. I started at age nine in the Boys and Girls Club. I like hoping that I could

one day go to the NBA.

Favorite NBA player: Kobe Bryant Favorite NBA team: L.A. Lakers

Favorite former Carolina basketball players: Jerry Stackhouse and Shammond Williams

Favorite non-basketball athlete to watch: Reggie Bush

This summer I worked on this part of my game: Jump shot

To get ready for games, I like to: Pray I did this for fun this summer: Play basket-

ball and lift weights

My favorite class in high school (and why): Home economics because we had the opportunity to cook things.

Talents I have outside of basketball: Singing and playing the drums

Non-basketball skill (or activity) I wish I

could do better: Play ping-pong People in history I'd most like to meet:

Malcolm X and Martin Luther King Jr.

Person or people I admire the most and

why: My mother because she took care of me and my sisters and brothers.

The best advice I ever received (and who told me that): You can do whatever you put your mind to as long as you keep God first-My mother

My most prized possession is: My family My SportsCenter dream highlight would be: Hitting the game-winning shot in the national championship game

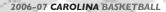
Most notable thing someone in my family other than me has accomplished: My mother raised five girls and three boys.

The best thing about going to school at Carolina is: It's a free education

The best part about being a Tar Heel basketball player is: The family atmosphere The best thing about Coach Williams is: He's fair


The funniest thing Coach Williams says all the time is: "It's a wonderful day in the neighborhood.'





# Player Profiles QUENTIN THOMAS





6-3 • 185 **Junior** Guard Oakland, Calif.

Oakland Technical **Senior HS** 

#### AT CAROLINA

One of the more experienced players on the team • One of two remaining players (Reyshawn Terry) who saw action in the 2005 national championship game against Illinois • Has 125 assists and 85 turnovers in 65 games • Assist-turnover ratio went from 1:1 as a freshman to better than 2:1 as a sophomore • Played his best basketball as a Tar Heel in a stretch of games from late January to early March 2006 • Made clutch plays in a number of UNC wins, including the one at Duke when his driving layup over Shelden Williams gave Carolina its first lead of the game late in the first half • Became a better basketball player when he re-


#### SOPHOMORE SEASON (2005-06)


Season Notes: Had more assists than turnovers in 14 of last 16 games • Had 44 assists and 14 turnovers in those 14 games (since a two-turnover in two-minute outing at Florida State on Jan. 22) • Finished the year with 78 assists and 37 turnovers (2.1 to 1 ratio) and had more assists than turnovers in 21 of 28 games played • Made 9 of 12 from the floor and scored 20 points in last three regular-season ACC contests against Maryland,

Virginia and Duke • Averaged 12 minutes per game • Scored 26 field goals in 28 games (no threes) • Missed three early games (Illinois, Kentucky and Saint Louis) due to a stress fracture in the third metatarsal of his left foot.

#### **Game Highlights**


November: Had five assists and no turnovers against Cleveland State and four assists and one turnover against UC Santa Barbara.





						THOMA	S' CARI	EER STATI	STICS										
YEAR	GP-GS	MIN	AVG	FGM-A	PCT	3FGM-A	PCT	FTM-A	PCT	OFF	DEF	REB	AVG	Α	то	В	S	PTS	AVG
2004-05	37-1	234	6.3	10-22	45.5	1-3	33.3	7-10	70.0	1	27	28	0.8	47	48	0	12	28	0.8
2005-06	28-0	337	12.0	26-61	42.6	0-5	0.0	13-24	54.2	3	47	50	1.8	78	37	2	19	65	2.3
TOTAL	65-1	571	8.8	36-83	43.4	1-8	12.5	20-34	58.8	4	74	78	1.2	125	85	2	31	93	1.4
						THOMAS	CAREE	R ACC STA	ATISTIC	S									
YEAR	GP-GS	MIN	AVG	FGM-A	PCT	3FGM-A	PCT	FTM-A	PCT	OFF	DEF	REB	AVG	Α	TO	В	S	PTS	AVG
2004-05	16-0	85	5.3	5-10	50.0	1-1	1.000	5-6	83.3	0	10	10	0.6	12	18	0	7	16	1.0
2005-06	16-0	167	10.4	17-35	48.6	0-3	0.0	4-8	50.0	1	22	23	1.4	39	21	2	5	38	2.4
												33							

John & Loretta Thomas Prep Coach: Hodari McGavock Major: Sociology



# QUENTIN THOMAS

**December:** Had five assists and two turnovers against UNC Asheville.

January: Three points, a career-high six assists and no turnovers vs. Davidson • Committed a career-high seven turnovers at Virginia Tech • Set a career high with six points and had one assist, two steals and zero turnovers in 14 solid minutes in the win over Arizona • Gave UNC an early shot of momentum with a steal and dunk.

February: Played perhaps his finest game to date as a Tar Heel as he scored five points, had four assists and no turnovers in 15 minutes Feb. 7 against Duke • Ignited second-half comeback from 17 points down to help UNC take a five-point lead • Scored four points and assisted on two others in an 8-2 run that pulled UNC within 11 • Then assisted on back-to-back threes by Reyshawn Terry that tied the game at 61 • Took a career-high six shots from the floor • Was a spark in Carolina's comeback win over Georgia Tech, as he scored three points and had three assists and two steals in 12 minutes • Assisted on consecutive baskets by David Noel late in the game that gave UNC a fivepoint lead • Was co-winner of the defensive player of the game, the first time in his career he had won that award • Another solid performance in the win at Wake Forest • Had three assists and one turnover and played well defensively in 11 minutes • Five assists and no turnovers in 13 superb minutes at NC State • One of his finest ACC games as a Tar Heel • Best assist-turnover ratio in an ACC game • Third time he had five or more assists without a turnover • All five assists came in the first half as Carolina built a 46-34 lead • Scored a career-high seven points and added three assists in home win over Maryland.

March: Continued his solid play with seven points, three rebounds, four assists and no turnovers in 16 minutes in the 99-54 win over Virginia • Equaled his career scoring high, which he set in the previous game vs. Maryland • Key performer in UNC's win at No. 1 Duke as he scored six points (on 3 of 3 shooting) and had assists on three consecutive baskets as Carolina built an 11-point lead • Came into the game with UNC leading 61-59 and was on the floor as the Tar Heels built the lead to 70-59 • Hit Byron Sanders for back-to-back baskets on the break, then fed David Noel for a short jumper • Gave Carolina its first lead of the game with 5:52 left in first half on a driving layup over Shelden Williams • Played a career-high 24 minutes and matched his career high with six assists in ACC quarterfinal win over Virginia.



QL	JEN'	TIN	тно	MAS,	GA	ME	-B\	(-G	4 <i>ME</i>	7	
				2004-0	5						
Game	FG	3FG	FT	REB	PF	PTS	Α	то		STL	MP
Santa Clara*	1-3	0-1	0-0	0-1-1	1	2	3	3	0	1	14
Brigham Young	0-1	0-0	0-0	0-0-0	0	0	0	1 2	0	0	8 7
Tennessee Iowa	0-0 1-1	0-0	0-0	0-1-1 0-1-1	2	2	2	1	0	0	8
USC	1-2	0-0	0-0	0-1-1	1	2	4	5	0	1	10
at Indiana	0-0	0-0	0-0	0-0-0	0	0	0	0	0	0	2
Kentucky	0-0	0-0	0-0	1-1-2	2	0	1	2	0	1	9
Loyola	0-0	0-0	0-0	0-0-0	0	0	4	1	0	0	13
at Virginia Tech	1-2	0-0	0-0	0-0-0	0	2	2	1	0	1	6
Vermont UNC Wilmington	2-2 0-0	0-0	1-2 1-2	0-1-1 0-2-2	2	5 1	4	2	0	0	13 12
Cleveland State	0-0	0-0	0-0	0-3-3	0	0	3	3	0	1	13
William & Mary	0-0	0-0	0-0	0-2-2	2	0	3	1	0	0	8
Maryland	0-1	0-0	0-0	0-3-3	1	0	3	2	0	1	10
Georgia Tech	0-1	0-0	0-0	0-1-1	1	0	3	1	0	0	5
at Wake Forest	0-0	0-0	0-0	0-0-0	1	0	0	1	0	1	5
at Clemson	0-0	0-0	0-0 2-2	0-0-0 0-1-1	1	2	1	1 2	0	2	10
Miami at Virginia	0-0	0-0	1-2	0-1-1	3	1	2	3	0	0	9
NC State	0-0	0-0	0-0	0-0-0	1	0	0	0	0	0	5
at Florida State	0-0	0-0	0-0	0-0-0	0	0	1	0	0	0	5
at Duke	0-0	0-0	0-0	0-0-0	1	0	0	1	0	0	2
at Connecticut	0-0	0-0	0-0	0-0-0	0	0	2	0	0	0	6
Virginia	1-1	1-1	0-0	0-0-0	2	3	0	1	0	0	6
Clemson at NC State	1-2 0-0	0-0	2-2 0-0	0-2-2 0-0-0	0	0	0	0	0	0	<u>9</u> 2
at Maryland	1-1	0-0	0-0	0-0-0	0	2	0	0	0	0	4
Florida State	1-1	0-0	0-0	0-1-1	1	2	0	3	0	1	3
Duke	0-0	0-0	0-0	0-0-0	0	0	0	0	0	0	2
Clemson (ACC)	0-1	0-0	0-0	0-0-0	1	0	0	1	0	0	4
Ga. Tech (ACC)	0-0	0-0	0-0	0-0-0	0	0	0	0	0	0	2
Oakland (NCAA)	0-0	0-0	0-0	0-2-2	1	0	1	0	0	0	9
Iowa State (NCAA) Villanova (NCAA)	0-0	0-0	0-0	0-0-0	1	0	0	1	0	0	1
Wisconsin (NCAA)		0-0	0-0	0-0-0	0	0	1	0	0	0	2
Mich. St. (NCAA)	0-0	0-0	0-0	0-1-1	0	0	1	0	0	0	5
Illinois (NCAA)	0-0	0-0	0-0	0-1-1	1	0	0	1	0	0	1
				2005-0	6						
Game	FG	3FG	FT	REB	PF	PTS	Α	то	BLK	STL	MP
Gardner-Webb	0-3	0-0	0-0	0-2-2	1	0	4	3	0	1	19
Cleveland State	2-2	0-0	0-2	0-4-4	1	4	5	0	0	1	17
UCSB	1-2	0-0	2-4	0-1-1	1	4	4	1	0	1	14
Santa Clara	0-2	0-0	0-0	0-3-3	2	0	1	2	0	1	13
at USC UNC Asheville	0-0 1-3	0-0	0-0 3-4	1-1-2 0-1-1	0	5	2	2	0	2	12 14
Davidson	1-3	0-0	1-2	0-1-1	1	3	<u>5</u>	0	0	1	16
NC State	1-2	0-0	0-0	0-2-2	3	2	2	3	0	1	13
at Virginia Tech	0-0	0-0	0-0	0-4-4	1	0	0	7	1	2	9
Miami	2-4	0-1	0-0	0-2-2	0	2	4	1	0	0	10
at Virginia	0-2	0-0	0-0	0-1-1	4	0	1	0	0	0	10
at Florida State	0-0	0-0	0-0	0-0-0	0	0	0	2	0	0	2
Boston College Arizona	0-1 3-5	0-0	0-0	0-0-0 0-2-2	0	6	1	0	0	0	7 12
at Maryland	1-2	0-0	0-0	0-0-0	1	2	2	1	0	0	8
Clemson	1-2	0-0	0-0	1-0-1	2	2	1	1	0	0	10
Duke	2-6	0-0	1-2	0-2-2	1	5	4	0	0	0	15
at Miami	0-0	0-0	0-0	0-0-0	2	0	1	0	0	0	7
Georgia Tech	1-1	0-0	1-2	0-2-2	0	3	3	1	0	2	12
at Wake Forest	0-1	0-1	0-0	0-0-0	0	0	3	1	0	0	11
at NC State Maryland	0-2 3-5	0-0	0-0 1-2	0-2-2 0-2-2	0	7	5 3	2	0	0	13 13
Virginia	3-4	0-0	1-2	0-3-3	0	7	4	0	1	0	16
at Duke	3-3	0-0	0-0	0-2-2	2	6	3	1	0	0	11
Virginia (ACC)	0-3	0-0	3-4	0-4-4	3	3	6	2	0	2	24
BC (ACC)	1-2	0-1	0-0	0-2-2	1	2	1	3	0	0	9
Murray St. (NCAA)		0-1	0-0	0-1-1	1	0	2	1	0	0	11
GMason (NCAA)	0-1	0-0	0-0	1-0-1	0	0	2	0	0	0	10

#### FRESHMAN SEASON (2004-05)

Was the top backup at point guard to Raymond Felton, who won the Cousy Award as the best point guard in the nation • One of seven players (along with Jackie Manuel, Sean May, David Noel, Melvin Scott, Jawad Williams and Marvin Williams) to play in all 37 games • Averaged 6.3 minutes per game • Was a pass-first point guard who had 47 assists with a season-high of

four on four different contests • Had four assists against Southern California, Loyola, UNC Wilmington and Oakland (in the NCAA first round) • Had seven assists and five turnovers in the six NCAA Tournament games • Only attempted 22 shots from the floor and made 10 field goals • Scored 28 points and had 28 rebounds • Scored in 12 consecutive games, but did not score in the last nine contests • Scored a season-high five points

# Player Profiles QUENTIN THOMAS

THOMAS' CAREER HIGHS

Points: 7 vs. Maryland (Feb. 26, 2006)

Three-Point Field Goals: 1 vs. Virginia

Free Throws Made: 3 vs. UNC

Asheville (Dec. 28, 2005) and Virginia

Rebounds: 4 vs. Davidson (Jan. 3,

Assists: 6 vs. Davidson (Jan. 3, 2006)

Turnovers: 7 at Virginia Tech (Jan. 10,

Steals: 3 at Southern California (Dec.

2006) and Virginia (Mar. 1, 2006)

and Virginia (Mar. 1, 2006)

and Virginia (Mar. 1, 2006)

(Feb. 16, 2005)

(March 10, 2006)

21, 2005)

against Vermont, the only game in which he scored more than one field goal in a game • Started the opening game of the season in his hometown of Oakland against Santa Clara • Started in place of Felton due to a one-game suspension by the NCAA • Felton was serving for playing in an unsanctioned summer league game • Played a season-high 14 minutes in the opener and had three assists and three turnovers • Played 10 or more minutes in eight different games • Connected on his first career threepointer in the home win over Virginia.

season-high 30 points • Had 44 assists in one three-game span as a senior, including a season-high 17 • Had 29 points, including 4 for 5 from three-point range, in an Oakland area playoff game . Coached by Hodari McGavock • Born Ouentin Isaiah Thomas on Feb. 28. 1986 • Son of John and Loretta Thomas

#### PREP/PERSONAL

Averaged 18 points, eight rebounds and eight assists per game for Oakland Senior Technical High School in Oakland, Calif. • Twotime team captain and earned Team MVP honors as a senior • Helped lead Oakland Tech to four league championships • Averaged 15 points and 10 assists as a junior • Oakland Tech reached the Northern California Division I quarterfinals his senior year and the state finals in each of the previous two seasons Two-time NorCal champions Teammate of San Francisco guard Armondo Surratt and former California forward Leon Powe • Had a

#### Background photo: Robert Crawford



#### THOMAS PERSONALITY PROFILE

Hobbies: Listening to music and rapping Favorite video games: And 1 Streetball NCAA Football and NBA Live

Favorite food: Anything my mom cooks Favorite TV shows: Jamie Foxx, Martin and Family Guy

Favorite movies: Above the Rim and Juice Favorite musical performer: Lil Wayne

The CDs likely to be in my CD player today: Lil Wayne (any and everyone) Nobody can believe I listen to: Some alter-

native music (thanks to Marvin Williams) If I could spend three hours doing anything,

it would be: Sleeping My best friend on another college team: De-

Marcus Nelson (Duke) If I could play another sport at Carolina, it would be: Football or track

chose my jersey number because: When I first came to Carolina I was 18 years old and my little sister was seven, so I just subtracted

The best player I've ever guarded: Chris Paul (Wake Forest)

My greatest sports moment: Being a part of

he 2005 national championship team Favorite shot I've hit in a game: Half court at

the buzzer I pretended to be (this player) as a kid: Everybody that I looked up to and admired (too

many to name) Favorite NBA player: Dwyane Wade
Favorite former Carolina basketball player: Marvin Williams

Favorite non-basketball athlete to watch: Marshawn Lynch, California

This summer I worked on this part of my

game: Shooting and decision-making
To get ready for games, I like to: Listen to music and read a few scriptures in the Bible I did this for fun this summer: Hung out with mv family

My favorite class in high school (and why): English because I like to write and all my friends were in there (class clowns)

Talents I have outside of basketball: Writing poetry and rapping

Non-basketball skill (or activity) I wish I could do better: Play the piano People in history I'd most like to meet:

Jesus, Martin Luther King Jr. and Tupac Person or people I admire the most and

why: My parents and friend Kaylea Jones
The best advice I ever received (and who told me that): "I can do anything if I just keep God first"-my parents (family)

My most prized possession is: My family

Post-school ambitions: Supply my family with everything they want and need

My SportsCenter dream highlight would be:


Windmill dunk on a 7-footer

The best thing about going to school at Carolina is: My teammates

The best part about being a Tar Heel basketball player is: Sharing this experience with my teammates (past and present)

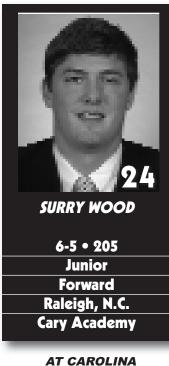
The best thing about Coach Williams is: He

wants the best out of his players and won't accept anything less





## **Player Profiles SURRY WOOD**



In his second year with the varsity

after a season with the junior var-

sity • Practiced with the JV squad under coach C.B. McGrath in

2004-05 • Sat out that season due

to NCAA rules after transferring

**SOPHOMORE SEASON** (2005-06)

Played in 10 games • Scored four

points and grabbed 13 rebounds •

Scored two points against both

Cleveland State and Arizona • Had

a season-high three rebounds

against UNC Asheville and two in

PREP/PERSONAL

Played for Coach Jon Powell at

Cary Academy • Played basketball and lacrosse at Cary Academy •

Won the school's career athletic

achievement award • Earned all-

conference honors and was team

wins over Arizona and Maryland.

from Hampden-Sydney.

bounds • Born Surry Cowper Wood

on Nov. 2, 1984 • Son of Fred and Elaine Wood • His father competed

in track and field at Carolina.

Points: 2 vs. Cleveland State (Nov. 22,

#### THE WOOD FILE

Full Name: Surry Cowper Wood

Born:

Nov. 2, 1984, in Raleigh, N.C.

Parents:

Fred & Elaine Wood

Prep Coach:

Jon Powell

Major:

**Economics and Management &** Society (double-major)



#### PERSONALITY PROFILE

Hobbies: Hanging out with friends and playing golf

Favorite video games: Bond on N64 and

Tiger Woods Golf

Favorite food: Steak

The best-tasting food I make is: Filet

Favorite TV shows: 24. Entourage and Laguna Beach

Nobody can believe I watch: The Hills, The History Channel and Next

Favorite movie: Tombstone

Favorite vacation spot: LaGrange, N.C. and Nags Head, N.C.

Favorite musical performers: Kenny Ches-

ney and Pat Green
The CDs likely to be in my CD player

today: George Strait, Kenny Chesney, Pat

Green, Bob Seger and Jay-Z
Nobody can believe I listen to: Avril Lavigne If I could spend three hours doing any-

thing, it would be: Sitting on the front porch at Nags Head with my dad or duck hunting My best friends on another college team: Davis Bowne (Appalachian State) and Mike Edwards (Hampden-Sydney)

If I could play another sport at Carolina, it would be: Lacrosse

chose my jersey number because?: It was my number since I was little, but they also gave it to me
The best player I've ever guarded:

Reyshawn Terry

My greatest sports moment: Running out of the tunnel at the Dean Dome

Favorite shot I've hit in a game: Put back against Arizona

pretended to be (this player) as a kid: Edward Wood and John Fleming

I got started playing basketball: I started playing when I was four to beat my brother Edward at something in the driveway.

Favorite former Carolina basketball players: Shammond Williams and Donald Williams

Favorite non-basketball athlete to watch: Wallace Palmer (UNC Golf)

This summer I worked on this part of my

game: Ball handling
To get ready for games, I like to: Get helpful game tips from Wilson Jones

I did this for fun this summer: Played golf with my friends, skeet shooting and went to he beach

Talents I have outside of basketball:

Lacrosse and ping-pong
Non-basketball skill I wish I could do bet-

ter: Softball Person in history I'd most like to meet: Zeb

Vance Person I admire the most and why: J.P.

Walters because of his outstanding enthusiasm for life The best advice I ever received (and who

told me that): "Be somebody"-HBW; "Be led by your dreams, not pushed by your probems."-Roy Williams

My most prized possession is: 2005-06 team autographed basketball

Post-school ambitions: Finance or coaching My SportsCenter dream highlight would be: A 180° breakaway dunk

Most notable thing someone in my family other than me has accomplished: My dad ran track at UNC

The best thing about going to school at Carolina is: The well, the bell and the crisp

October nights The best thing about Coach Williams is:

The funniest thing Coach Williams says al the time is: "Run!!," or "Gosh Darn It"

#### **WOOD'S CAREER HIGHS**

2005) and Arizona (Jan. 28, 2006) Rebounds: 3 vs. UNC Asheville (Dec. 28, 2005)

Assists: 1 vs. Davidson (Jan. 3, 2006)




MVP in b state sele lacrosse of scored as eraged 1	ction and Led the a senior i	team M state in n lacrosse	VP in goals
YEAR 2005-06	GP-GS	MIN	AVG
2005-06	10-0	16	16

						WOOD	'S CARE	ER STATIS	STICS										
YEAR	GP-GS	MIN	AVG	FGM-A	PCT	3FGM-A	PCT	FTM-A	PCT	OFF	DEF	REB	AVG	Α	TO	В	S	PTS	AVG
2005-06	10-0	16	1.6	2-7	28.6	0-1	0.0	0-2	0.0	2	11	13	1.3	1	2	0	1	4	0.4
						WOOD'S	CAREE	R ACC STA	TISTICS	;									
YEAR	GP-GS	MIN	AVG	FGM-A	PCT	3FGM-A	PCT	FTM-A	PCT	OFF	DEF	REB	AVG	Α	TO	В	S	PTS	AVG
2005-06	4-0	5	1.3	0-1	0.0	0-0	_	0-0	_	0	4	4	1.0	0	1	0	0	0	0.0

# MARC CAMPBELL





#### AT CAROLINA


Walk-on who joined the team in the summer of 2006 • Will redshirt the 2006-07 season after transferring from UNC Greensboro • His father, lettered at Carolina in men's basketball in 1966.

#### AT UNC GREENSBORO (2005-06)

Played in nine games for the Spartans, averaging 1.9 points and 0.4 rebounds per contest • Made 5 of 8 field goal attempts and 3 of 6 three-pointers.

#### PREP/PERSONAL

Graduated from Ravenscroft High School as its all-time assists and steals leader and finished second all-time in scoring • Two-year starter at point guard • TISAC Conference Player of the Year as a senior • Twice earned all-conference and all-state honors • Averaged 21.7 ppg as a junior and 17.8 ppg as a senior • Compiled 1,628 points and 628 assists in his career • Team won three conference titles during his Ravenscroft career and was the NC-SIAA state runner-up in 2003 and 2005 • Born Marc G. Campbell on July 16, 1986, in Raleigh, N.C. • Son of Greg and Anne Marie Campbell • His father lettered at Carolina during the 1965-66 season, appearing in 15 games and scoring 12 points.



UNC Greensboro Sports Information





Full Name:

Marc G. Campbell

Born:

July 16, 1986, in Raleigh, N.C.

Parents:

Greg & Anne Marie Campbell

Prep Coach:

Kevin Billerman

Maior:

Undeclared

#### PERSONALITY PROFILE

**Hobbies:** Golf, going to the beach and relaxing with friends

Favorite video game: FIFA World Cup '06

Favorite food: Anything from PF Chang's The best-tasting food I make is: BBQ

Chicken

Favorite TV shows: Entourage and 24

Nobody can believe I watch: Laguna Beach
The reality TV show I could win is: Deal or
No Deal

Favorite movie: Wedding Crashers

Favorite vacation spot: Wrightsville Beach
Favorite musical performer: Usher

The CDs likely to be in my CD player today

Jay-Z, Juelz Santana, Big L

Nobody can believe I listen to: Avril Lavigne If I could spend three hours doing anything, it would be: Hanging out with friends

My best friend on another college team:
David McClenny (UNC G) and Monty Sanders

If I could play another sport at Carolina, it would be: Baseball

The best player I've ever guarded: Flip Mur-

My greatest sports moment: Transferring to

Favorite shot I've hit in a game: The first col-

lege 3 I hit

I pretended to be (this player) as a kid?: Hubert Davis and Donald Williams

I got started playing basketball: When I was five, my dad got me started and I loved playing with him

Favorite NBA player: Steve Nash

Favorite NBA team: Phoenix Suns

Favorite non-basketball athlete to watch: Zinedine Zidane

This summer I worked on this part of my

game: Strength

To get ready for games, I like to: Relax by

To get ready for watching a movie

Jesus

I did this for fun this summer: Went to the

each

My favorite class in high school (and why):

English-my teachers
Talent I have outside of basketball: I'm a

good listener

Non-basketball skill I wish I could do better: Golf

Person in history I'd most like to meet:

Person I admire the most: My dad

My most prized possession is: My life

Post-school ambitions: Coaching

My SportsCenter dream highlight would be Game-winning shot against Duke

Most notable thing someone in my family other than me has accomplished: My dad

other than me has accomplished: My dad played basketball at UNC

The best thing about going to school at Carolina is: The beautiful campus

The best part about being a Tar Heel bas-

ketball player is: The family atmosphere
The best thing about Coach Williams is:


Everything, he is Coach Williams

The funniest thing Coach Williams says all the time is: "It's a beautiful day in the neighborhood."





## **Player Profiles** MIKE COPELAND



bounds and 4.1 blocks per game • Attended same high school as current Carolina teammate Reyshawn Terry • Both Copeland and Terry played for head coach Howard West at R.J. Reynolds • Honor roll student in high school • Born Michael Edward Copeland on March 25, 1985, in Richmond, Va. · Son of Michael and Carolyn Copeland.



#### THE COPELAND FILE

Full Name:

Michael Edward Copeland Born:

March 25, 1985, in Richmond, Va. Parents:

Michael & Carolyn Copeland

Prep Coach: **Howard West** 

Major: Undeclared

6-7 • 225 Sophomore **Forward** Winston-Salem, N.C. R.J. Reynolds HS

#### AT CAROLINA

Talented young offensive player who is working hard on becoming a better defender • Has the ability to rebound well and score around the basket • Gained confidence as last season progressed.


#### FRESHMAN SEASON (2005-06)

Played in 16 games, scoring 24 points and pulling down 17 rebounds • Made 8 of 14 shots from the floor (57.1 percent) and 8 of 12 from the free throw line (66.7 percent) • Scored a season-high eight points, including 6 of 6 from the line, and had five rebounds against Cleveland State • Scored six points in home win over Virginia and five in home victory over Maryland.

#### PREP/PERSONAL

Named second-team all-state at R.J. Reynolds High School in Winston-Salem by the Associated Press in 2005 • A two-time All-Central Piedmont Conference pick • The 2005 CPC Player of the Year • As a senior, averaged 17.8 points, 9.1 re-






						COPELAI	ND'S CA	REER STA	TISTICS	3									
YEAR	GP-GS	MIN	AVG	FGM-A	PCT	3FGM-A	PCT	FTM-A	PCT	OFF	DEF	REB	AVG	Α	TO	В	S	PTS	AVG
2005-06	16-0	46	2.9	8-14	57.1	0-0	_	8-12	66.7	3	14	17	1.1	0	3	1	0	24	1.5
						COPELAND	'S CARE	ER ACC S	TATIST	cs									
YEAR	GP-GS	MIN	AVG	FGM-A	PCT	3FGM-A	PCT	FTM-A	PCT	OFF	DEF	REB	AVG	Α	TO	В	S	PTS	AVG
2005-06	8-0	21	2.6	5-6	83.3	0-0	_	1-4	25.0	2	7	9	1.1	0	1	0	0	11	1.

## MIKE COPELAND



Grant Halverson



#### COPELAND PERSONALITY PROFILE

Hobbies: Sleeping, hanging out with my

Favorite video games: NBA Live and March Madness

Favorite food: Pasta

The best-tasting food I make is: Cereal Favorite TV shows: ESPN Classic and America's Funniest Home Videos

Nobody can believe I watch: Family Guy The reality TV show I could win is: Survivor Favorite movies: State Property, Paid in Full Favorite vacation spot: The Bahamas

Favorite musical performer: Jay-Z
The CD likely to be in my CD player today:
Lil Wayne

Nobody can believe I listen to: Beyonce If I could spend three hours doing anything, it would be: With my family

My best friend on another college team:
Jahron Giddings (Richmond)

If I could play another sport at Carolina, it would be: Baseball I chose my jersey number because: Joseph

Forte
The best player I've ever quarded: Marvin

Williams

My greatest sports moment: When I became

My greatest sports moment: When I became a Tar Heel

Favorite shot I've hit in a game: My first bucket as a Tar Heel

I pretended to be (this player) as a kid:
Michael Jordan

I got started playing basketball: Because of my dad, at the age of eight and I played in basketball camps.

Favorite NBA player: LeBron James
Favorite NBA team: Miami Heat

Favorite former Carolina basketball player: Michael Jordan Favorite non-basketball athlete to watch:
Tiger Woods
This summer I worked on this part of my

This summer I worked on this part of my game: My stamina, weight room, defensive, boxing out and hitting the offensive boards. To get ready for games, I like to: Listen to my iPod

I did this for fun this summer: Hung out with my sister

My favorite class in high school: Senior English

Talent(s) I have outside of basketball:

Swimming and cracking jokes

Non-basketball skills I wish I could do better: Ping pong and pool

People in history I'd most like to meet: Dr.

Martin Luther King Jr. and Malcolm X

Person or people I admire the most and

why: My mom and dad because of what they have done for me

My most prized possession is: My family Post-school ambitions: Play basketball and becoming successful in life

My SportsCenter dream highlight would be: Dunking on LeBron James


be: Dunking on LeBron James

Most notable thing someone in my family
other than me has accomplished: My
cousin, Andre Royal, played in the NFL

The best thing about going to school at Carolina is: The people here are so nice and kind

The best part about being a Tar Heel basketball player is: Playing for Coach Williams The best thing about Coach Williams is: His passion for the game

The funniest thing Coach Williams says all the time is: "It's a wonderful day in the neighborhood."



ı	ИІКЕ	COP	ELA	ND, (	GAI	ΛE-B	Y-(	GAN	1E		
				2005-0	6						
Game	FG	3FG	FT	REB	PF	PTS	Α	TO	BL	K STL	MP
Gardner-Webb	0-0	0-0	0-0	0-0-0	0	0	0	0	0	0	2
Cleveland State	1-1	0-0	6-6	1-4-5	1	8	0	0	1	0	9
UCSB	0-1	0-0	1-2	0-0-0	1	1	0	1	0	0	3
Santa Clara	1-1	0-0	0-0	0-0-0	0	2	0	0	0	0	1
at USC	0-0	0-0	0-0	0-0-0	0	0	0	0	0	0	1
UNC Asheville	1-5	0-0	0-0	0-3-3	2	2	0	1	0	0	7
Davidson	0-0	0-0	0-0	0-0-0	0	0	0	0	0	0	1
at Virginia Tech	0-0	0-0	0-0	0-0-0	0	0	0	1	0	0	2
Miami	0-0	0-0	0-0	0-0-0	0	0	0	0	0	0	1
Clemson	0-0	0-0	0-0	0-0-0	0	0	0	0	0	0	1
Duke	0-0	0-0	0-2	0-1-1	1	0	0	0	0	0	3
at Wake Forest	0-1	0-0	0-0	0-1-1	2	0	0	0	0	0	3
at NC State	0-0	0-0	0-0	0-0-0	0	0	0	0	0	0	1
Maryland	2-2	0-0	1-2	2-2-4	1	5	0	0	0	0	4
Virginia	3-3	0-0	0-0	0-3-3	0	6	0	0	0	0	6
BC (ACC)	0-0	0-0	0-0	0-0-0	0	0	0	0	0	0	1

#### **COPELAND'S CAREER HIGHS**


**Points:** 8 vs. Cleveland State (Nov. 22, 2005)

Free Throws Made: 6 vs. Cleveland State (Nov. 22, 2005)

Rebounds: 5 vs. Cleveland State (Nov. 22, 2005)



## **Player Profiles BOBBY FRASOR**



**2006 HONORS** 2006 ACC All-Freshman Team

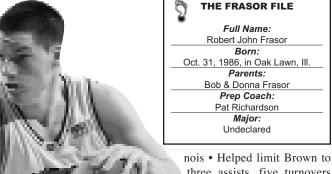
#### AT CAROLINA

Joined Phil Ford and Raymond Felton as the only Tar Heel point guards to start their entire freshman seasons • Earned All-ACC Freshman Team honors after placing fourth in the conference in assists per game • Displayed great work habits in the off-season to get physically faster and stronger • Good shooter who understands where and when to get the ball to other scorers • Defended both point and 2-guards last year • Displayed uncanny poise as a freshman, making key last-minute free throws in close wins at both Kentucky and Duke • Coaches need him to be more consistent and attack the defense more with the ball.

#### FRESHMAN SEASON (2005-06)

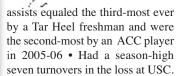
Season Notes: One of two Tar Heels (with Tyler Hansbrough) on the 2006 ACC All-Freshman Team • Third Tar Heel point guard to make the ACC Freshman Team (Ed Cota in 1997 and Raymond Felton in 2003) • Fourth in the ACC in assists with 4.4 per game and fourth in assist-error ratio • Started all 31 contests at the point • Averaged one turnover every 11.4 minutes of action • Had more assists than turnovers in 24 games (and in nine of the last 11 contests) • Made 34 for 44 from the free throw line (77.3 percent) • Scored in double figures seven times with a high of 17 vs. NC State • Had a season-high 12 assists vs. Saint Louis. Game Highlights

November: Had seven points and only two turnovers in 33 minutes against All-America Dee Brown in the 68-64 loss to Illi-



three assists, five turnovers and 0 for 6 from three-pointrange.

December: Had nine points, two assists and two turnovers in the win at Kentucky • Scored seven of his nine points in the second half (hit a long three-pointer, a flying drive across the lane and two key free throws with 28 seconds to play) • Handed out 12 assists against just two turnovers and was UNC's defensive player of the game in win over Saint Louis • The 12



January: Scored a season-high 17 points, 15 of which came in the second half, and had four assists in the win over No. 12 NC State • Made 6 of 9 from the floor and 4 of 6 from the free throw line • Came into the game with only seven free throw attempts in the first 10 games · Scored nine consecutive UNC points over a span of four-plus minutes that left the Tar Heels with a



						FRASOI	R'S CAR	EER STAT	ISTICS										
YEAR	GP-GS	MIN	AVG	FGM-A	PCT	3FGM-A	PCT	FTM-A	PCT	OFF	DEF	REB	AVG	Α	то	В	S	PTS	AVG
2005-06	31-31	853	27.5	68-182	37.4	27-87	31.0	34-44	77.3	12	57	69	2.2	136	75	7	29	197	6.4
						FRASOR'S	CAREE	R ACC ST	ATISTIC	cs									
YEAR	GP-GS	MIN	AVG	FGM-A	PCT	3FGM-A	PCT	FTM-A	PCT	OFF	DEF	REB	AVG	Α	TO	В	S	PTS	AVG
2005-06	16-16	449	28.1	35-93	37.6	14-42	33.3	26-33	78.8	7	32	39	2.4	69	42	5	11	110	6.9

# BOBBY FRASOR



69-65 lead with 3:41 to play • Hit a three from the corner with 5:36 left after NC State cut a seven-point UNC lead to two • Had a key offensive rebound with less than a minute to play in win at Virginia Tech • Scored five points and had nine assists without any turnovers in win over Arizona • Hit 25-foot three-pointer just before the half to give UNC an eight-point lead • Was his second turnover-free game of the year • Singled out by Roy Williams for his outstanding defense, especially in helping to hold Hassan Adams to 12 points, 7.9 below his average.

February: Hit a three-pointer from the corner with 1:54 to play to help clinch the win at Maryland • Had 16 points (second-highest total of year) and had three steals, but had four turnovers and no assists (first time in 2005-06) in win over Clemson • Season-high 7 for 8 from the free throw line • Had 13 points, two assists and no turnovers in the win at Miami • Was third straight game scoring in double figures • Scored 10 points in the final 10:29, including seven points in the final 5:13 • Three-pointer broke 56all tie and sparked 13-2 Tar Heel run • Hit driving layup after Miami pulled within five and back-to-back short jumpers around the 2:00 mark to seal the win • Had eight assists (ACC season high) and two steals in win over Georgia Tech • Matched his season-high with five rebounds and added five points, two assists and five turnovers in win at Wake Forest • Steal and dunk (first of season) was part of comeback from nine points down in second half • Was Carolina's defensive player of the game, his second of the year (first since Saint Louis) • Did not score, but had six assists and only two turnovers in win at NC State • Carolina had 24 assists and six turnovers, its fewest in 300 games dating back to 1997 • Carolina's defensive player of the game in the 81-57 win over Maryland on Feb. 26 as the Tar Heels held the Terps to less than 30 percent shooting in both halves • Had six points on two three-pointers with four assists, one turnover and three steals.

March: Had 10 points, five as-

sists and two steals in win at No. 1 Duke • Hit a pair of second-half three-pointers, then converted both ends of a 1-and-1 with 24 seconds to play after Duke cut an 11-point lead down to just three • Scored nine points, all in the second half, in Carolina's 69-65 win over Murray State in the first round of the NCAA Tournament • Hit a three-pointer from the right corner with 2:43 to play to give UNC a 65-61 lead.

#### PREP/PERSONAL

Chicago Catholic League Player of the Year • Played at Brother Rice High School in Chicago and was coached by Pat Richardson • Earned McDonald's All-America and EA Sports All-America honors · Three-time all-conference and two-time all-state • Led Brother Rice to Elite Eight (Class AA quarterfinals) and scored 16 in quarterfinal loss to eventual state champion Glenbrook North • Averaged 21 points, five rebounds and seven assists as a senior • Missed eight games as a senior due to injury • Averaged 12.9 points and five assists as a junior on a team that went 26-2 • National Honor Society member • Four-year member of "High Honors," students with 3.9 or higher grade point averages • His dad won 398 games in 27 years as coach at Eisenhower High School • Has three older sisters (Alison played volleyball at Northern Illinois, Lindsay played at Western Michigan, Jenna attends Illinois State) • Born Robert John Frasor on October 31, 1986 • Son of Bob and Donna Frasor • Pronounced FRAYzer (rhymes with razor).

#### FRASOR'S CAREER HIGHS

Points: 17 vs. NC State (Jan. 7, 2006) Three-Point Field Goals: 2 on seven occasions

Free Throws Made: 7 vs. Clemson (Feb. 4, 2006)

Rebounds: 5 vs. Santa Clara (Dec. 17, 2005) and at Wake Forest (Feb. 19, 2006)

Assists: 12 vs. Saint Louis (Dec. 7, 2005)

Turnovers: 7 at Southern California (Dec. 21, 2005)

Steals: 5 vs. Saint Louis (Dec. 7, 2005)






В	OBB	Y FF	RAS	OR, G	AM	IE-B	Y-G	AM	E		
				2005-0	ŝ						
Game	FG	3FG	FT	REB	PF	PTS	Α	TO	BLK	STL	MP
Gardner-Webb*	1-6	0-4	0-1	0-2-2	1	2	7	5	0	1	21
Cleveland State*	3-4	2-2	0-0	0-0-0	1	8	2	1	1	0	19
UCSB*	4-8	2-4	2-2	0-2-2	1	12	6	4	0	2	25
Illinois*	3-6	1-3	0-1	1-0-1	1	7	2	2	0	3	34
at Kentucky*	3-7	1-4	2-2	0-1-1	2	9	2	2	0	1	33
Saint Louis*	2-6	0-1	0-0	0-3-3	1	4	12	2	0	5	33
Santa Clara*	5-6	2-3	1-1	1-4-5	1	13	4	2	0	1	29
at USC*	2-10	1-5	0-0	0-1-1	1	5	5	7	0	2	29
UNC Asheville*	2-6	0-3	0-0	0-1-1	2	4	2	0	1	1	24
Davidson*	0-4	0-3	0-0	1-3-4	1	0	5	2	0	0	23
NC State*	6-9	1-2	4-6	1-2-3	2	17	4	3	0	1	27
at Virginia Tech*	2-5	1-3	1-1	1-3-4	3	6	6	4	0	0	31
Miami*	2-6	2-6	0-0	0-0-0	4	6	6	1	0	0	31
at Virginia*	1-6	1-4	2-2	0-2-2	2	5	6	1	1	0	28
at Florida State*	0-2	0-1	0-0	0-0-0	2	0	6	4	0	0	29
Boston College*	0-3	0-0	2-2	1-1-2	2	2	4	2	0	0	26
Arizona*	2-7	1-3	0-0	0-1-1	0	5	9	0	0	0	28
at Maryland*	2-6	1-5	0-0	0-3-3	2	5	5	4	0	0	32
Clemson*	4-8	1-2	7-8	0-3-3	0	16	0	4	1	3	29
Duke*	4-9	0-2	2-2	0-2-2	2	10	2	3	1	0	25
at Miami*	5-8	2-4	1-2	0-1-1	0	13	2	0	0	0	33
Georgia Tech*	0-4	0-2	1-2	0-2-2	0	1	8	3	0	2	28
at Wake Forest*	1-3	0-1	3-4	1-4-5	1	5	2	5	0	0	30
at NC State*	0-4	0-2	0-0	0-4-4	2	0	6	2	1	0	26
Maryland*	2-8	2-4	0-0	2-1-3	2	6	4	1	1	3	25
Virginia*	3-3	1-1	1-2	0-2-2	0	8	3	1	0	0	20
at Duke*	3-9	2-3	2-2	1-2-3	0	10	5	4	0	2	29
Virginia (ACC)*	0-2	0-2	0-0	1-0-1	5	0	2	0	0	0	16
BC (ACC)*	2-7	1-3	1-2	0-3-3	2	6	4	3	0	2	31
Murray St. (NCAA)*	3-5	1-2	2-2	0-3-3	1	9	2	2	0	0	29
GMason (NCAA)*	1-5	1-3	0-0	1-1-2	1	3	3	1	0	0	30





## **Player Profiles BOBBY FRASOR**



#### Carolina's ACC **All-Freshman Team Selections** (1993-2006)

Jerry Stackhouse, 1994 Rasheed Wallace, 1994 Antawn Jamison, 1996 Ed Cota, 1997 Kris Lang, 1999 Joseph Forte, 2000 Jawad Williams, 2002 Raymond Felton, 2003 Rashad McCants, 2003 Marvin Williams, 2005 Bobby Frasor, 2006 Tyler Hansbrough, 2006

#### FRASOR PERSONALITY PROFILE

Hobbies: Golf, movies, hanging out and watching unny videos online

Favorite video games: Waiting for Playstation 3
Favorite food: Chicken Marsala from 411

The best-tasting food I make is: Scrambled eggs.

I can't make them over easy yet Favorite TV show: Family Guy

Nobody can believe I watch: The Golf Channel The reality TV show I could win is: Deal or No

Favorite movies: The Shawshank Redemption, 40 Year Old Virgin, Tommy Boy

avorite vacation spot: Hawaii

Favorite musical performer: Kanye West The CDs likely to be in my CD player today: Usu-

ally a mix or on iPod shuffle

Nobody can believe I listen to: Frank Sinatra
If I could spend three hours doing anything, it would be: 18 holes of golf with my friends

My best friend on another college team: Dave Telander (Loyola Chicago) If I could play another sport at Carolina, it would

oe: Baseball

I chose my jersey number because?: I like single digit numbers and a lot of great athletes have worn number 4

The best player I've ever guarded: J.J. Redick My greatest sports moment: Surpassing all expectations people had for our team last season.

avorite shot I've hit in a game: 3 pointer late in the game against Murray State pretended to be (this player) as a kid?: Chicago Bulls players

got started playing basketball: While I was a ball boy for my dad's high school team, I loved going to their practices and games. Then I learned the game and have loved it ever since.

Favorite NBA player: Kirk Hinrich

Favorite NBA team: Chicago Bulls
Favorite former Carolina basketball player: Ed

Favorite non-basketball athlete to watch: Tiger

This summer I worked on this part of my game: Ball handling and quickness

To get ready for games, I like to: Close my eyes

and see plays and the game in my head I did this for fun this summer: Golf and went to

White Sox games

My favorite class in high school (and why): Math cause I was good with numbers

Talents I have outside of basketball: Telling great

Non-basketball skill (or activity) I wish I could do better: I wish I could play piano or drums.

Person or people in history I'd most like to
meet: My parents as college students

Person or people I admire the most and why: My

parents because they have taught me everything and I wouldn't be where I am today without them The best advice I ever received (and who told

me that): Always have fun-My grandpa My most prized possession is: My brain

Post-school ambitions: Play professionally and then stay around the game as a coach or executive My SportsCenter dream highlight would be:

Game-winning shot to win NCAA Championship

Most notable thing someone in my family other than me has accomplished: My cousin, Jason Frasor, pitches for the Toronto Blue Jays


The best thing about going to school at Carolina is: The great academics combined with great athletics and fan support.

The best part about being a Tar Heel basketball player is: Knowing that no matter how good you are or your team is, you're always a part of some-


The best things about Coach Williams are: His passion, intensity and competitiveness

The funniest thing Coach Williams says all the

time is: Telling our team how competitive he is. He says he can beat any of us in a putting contest. "I can putt my buns off."







#### AT CAROLINA

Alexandria, Va.

**Bishop O'Connell HS** 

All-around solid, young player • Has tremendous athleticism • One of the best young defenders in the game • Anticipates well defensively, is strong and has quick feet • Coach Williams thinks he can be one of the best defenders to play at Carolina • Worked very hard in the off-season to improve his outside shot • Teammates love his enthusiasm and sense of humor.

#### FRESHMAN SEASON (2005-06)

Season Notes: Scored in double figures six times, including each of the last three regular-season ACC games • Shot 22 for 44 (.500) from the floor in the last nine games • Started the first 14 games at the two-guard slot • Had a season-high 14 points against Illinois and UNC Asheville • Had a season-high four steals against Gardner-Webb, Illinois and Davidson • Averaged 9.8 points in a five-game stretch in February that included wins over Wake Forest, NC State, Maryland, Virginia and Duke • Had surgery in September to repair a torn ligament

THE GINYARD FILE Full Name: Marcus Darrel Ginyard Born: May 8, 1987, in Rochester, N.Y. Parents: Annise & Ronald Ginyard Prep Coach: Joseph Wootten Maior: Business Administration

in his left wrist, then battled a series of illnesses in January.


#### **Game Highlights**

December: Scored eight points, all in the second half in the win at No. 10 Kentucky, and sank a pair of free throws with 19 seconds left • Had 14 points, five rebounds, three assists and three steals vs. UNC Asheville and went 6 for 6 from the line.

January: Made two three-pointers at Virginia, the first time he hit multiple three-pointers in a game • Came off the bench for the first time and hit a key three-pointer in the second-half comeback win at Florida State • Had five points, four rebounds and two assists in 18 minutes • Three-pointer from the corner gave the Tar Heels a 64-59 lead.

February: Had six points, two offensive rebounds and a key steal on Feb. 7 vs. Duke • Had six points and five rebounds (his ACC high) in win at Wake Forest • Had a key steal and layup in the decisive 8-0 run • Scored nine points in the win at NC State • Was 4 for 7 from the field and hit a three-pointer that cut into State's 18-14 lead (the Pack's largest lead of the night) • Scored three times in a span of 1:30 midway through the second half to increase UNC's lead to 18 • Scored in double figures for the first time in ACC play in the Feb. 26 win over Maryland • Had 12 points, two offensive rebounds, two assists and two steals.

March: Had 10 points, five rebounds and two assists in win over Virginia • Marked the first time as a Tar Heel he scored in double fig-





						GINYAR	D'S CAR	REER STAT	ISTICS										
YEAR	GP-GS	MIN	AVG	FGM-A	PCT	3FGM-A	PCT	FTM-A	PCT	OFF	DEF	REB	AVG	Α	то	В	S	PTS	AVG
2005-06	31-14	591	19.1	70-172	40.7	10-41	24.4	44-61	72.1	30	52	82	2.6	38	43	1	29	194	6.3
						GINYARD'S	CARE	ER ACC ST	ATISTIC	cs									
YEAR	GP-GS	MIN	AVG	FGM-A	PCT	3FGM-A	PCT	FTM-A	PCT	OFF	DEF	REB	AVG	Α	TO	В	S	PTS	AVG
2005-06	16-4	265	16.6	32-76	42.1	7-19	36.8	17-26	65.4	16	25	41	2.6	17	17	1	10	88	5.5



# MARCUS GINYARD

Jeffrey Camarati

M.A	ARC	US G	INY	ARD,	GA	ME-	BY-	GAI	ИE	'	
				2005-0	6						
Game	FG	3FG	FT	REB	PF	PTS	Α	TO	BL	K STL	MP
Gardner-Webb*	4-9	0-1	0-0	1-2-3	1	8	2	3	0	4	26
Cleveland State*	4-9	1-3	3-5	1-3-4	0	12	2	1	0	0	23
UCSB*	3-5	0-1	0-1	2-1-3	0	6	0	1	0	1	19
Illinois*	6-11	1-2	1-2	0-3-3	1	14	1	3	0	4	32
at Kentucky*	3-9	0-4	2-2	0-1-1	2	8	3	1	0	1	27
Saint Louis*	2-7	1-4	2-2	0-2-2	2	7	0	2	0	0	27
Santa Clara*	1-5	0-1	4-5	1-5-6	0	6	2	1	0	1	27
at USC*	2-9	0-1	2-4	3-1-4	0	6	2	3	0	0	27
UNC Asheville*	4-8	0-2	6-6	3-2-5	1	14	3	0	0	3	22
Davidson*	3-9	0-0	2-2	1-0-1	1	8	0	0	0	4	17
NC State*	2-4	1-1	0-0	0-1-1	2	5	1	2	0	1	21
at Virginia Tech*	1-4	0-2	1-2	1-1-2	2	3	2	1	0	0	17
Miami*	0-4	0-1	0-0	1-2-3	2	0	0	2	0	0	16
at Virginia*	2-4	2-3	0-0	0-0-0	2	6	0	0	0	0	19
at Florida State	2-4	1-1	0-0	1-3-4	1	5	2	2	0	0	18
Boston College	2-6	0-2	1-2	2-0-2	3	5	1	1	0	0	21
Arizona	1-1	0-0	1-2	0-3-3	0	3	0	4	0	0	11
at Maryland	0-4	0-0	0-0	1-3-4	0	0	2	0	0	0	16
Clemson	1-3	0-1	1-2	0-1-1	0	3	0	0	0	1	10
Duke	3-5	0-1	0-0	2-0-2	2	6	0	1	0	1	14
at Miami	2-5	0-1	2-4	2-1-3	2	6	1	1	0	2	17
Georgia Tech	0-3	0-0	0-1	1-1-2	1	0	1	0	0	0	13
at Wake Forest	2-3	0-0	2-2	0-5-5	0	6	0	1	0	1	18
at NC State	4-7	1-3	0-0	0-1-1	0	9	1	1	0	1	9
Maryland	4-8	1-1	3-4	2-0-2	2	12	2	1	0	2	18
Virginia	3-4	1-2	3-3	1-4-5	2	10	2	2	0	0	15
at Duke	4-8	0-0	4-6	2-2-4	1	12	2	2	1	1	23
Virginia (ACC)	3-4	0-0	0-0	0-2-2	0	6	1	2	0	0	17
BC (ACC)	1-2	0-1	0-0	0-1-1	0	2	1	1	0	0	17
Murray St. (NCAA)	0-3	0-1	4-4	1-0-1	0	4	3	2	0	1	21
GMason (NCAA)	1-5	0-1	0-0	1-1-2	0	2	1	2	0	0	13

ures in consecutive games • Carolina's defensive player of the game after limiting J.J. Redick to one field goal in his last 16 attempts from the floor in UNC's 83-76 win at No. 1 Duke • Matched his ACC scoring high with 12 points • Added four rebounds, two assists and a steal in 23 minutes, his most extensive playing time in 19 games (since Southern California) • Matched his season-high with three assists in NCAA first round win over Murray State • Clinched that 69-65 NCAA Tournament win by making both ends of a 1-and-1 with 16.5 seconds to play.

#### PREP/PERSONAL

Virginia Independent Schools Player of the Year, Gatorade Player of the Year and Mr. Basketball in Virginia • Attended Bishop O'Connell High School in Arlington, Va., and was coached by Joseph Wootten • First-team all-metro by the Washington Post and first-team All-Northern Virginia • Four-year starter, team went 116-19 • Career statistics include 1,615 points (14.2 per game), 520 rebounds (4.6 per game), 298 steals and 289 assists • Finished 31-3 as a senior winning the Virginia Independent Schools Division I state championship and the Catholic Invitational • As a senior he averaged 20.4 points, 4.9 re-

bounds, 3.0 steals and 2.7 assists • Shot 56 percent from the floor (34 percent from three-point range) • Scored a season-high 31 points on two occasions • MVP of Alhambra Invitational • Virginia Independent Schools Division I state champions in 2002, 2003 and 2005 • As a junior he averaged 13.2 points, 5.5 rebounds, 2.5 steals and 2.6 assists • Named MVP of the 2004 Glaxo-SmithKline Holiday Invitational in Raleigh • Had 27 points and nine rebounds in leading Bishop O'Connell to win in finals • National Honor Society member and National Merit Scholar • Born Marcus Darrel Ginyard on May 8, 1987 • Son of Ronald Sr. and Annise Ginyard.




Points: 14 vs. Illinois (Nov. 29, 2005) and UNC Asheville (Dec. 28, 2005) Three-Point Field Goals: 2 at Virginia (Jan. 19, 2006)

Free Throws Made: 6 vs. UNC Asheville (Dec. 28, 2005)

Rebounds: 6 vs. Santa Clara (Dec. 17, 2005)

Assists: 3 on three occasions, most recently vs. Murray State (Mar. 17, 2006)
Steals: 4 on three occasions, most recently vs. Davidson (Jan. 3, 2006)







# Player Profiles MARCUS GINYARD



#### PERSONALITY PROFILE

Hobby: Hanging out with my teammates Favorite video game: Virtua Tennis Favorite food: My sister-in-law's baked ziti The best-tasting food I make is: Cereal Favorite TV show: Entourage Nobody can believe I watch: The Discovery Health Channel

Favorite movie: Scarface

Favorite vacation spot: Lake Norman

Favorite musical performer: Citizen Cope

The CDs likely to be in my CD player today: None, I listen to my iPod in the car Nobody can believe I listen to: Kenny

Chesney and Brad Paisley If I could spend three hours doing anything, it would be: At a car show

My best friend on another college team: David Neal (Maryland)

If I could play another sport at Carolina, it would be: Any other indoor sport

I chose my jersey number because: 10 was

The best player I've ever guarded: Kyle Lowry (Villanova)

My greatest sports moment: Glaxo MVP in Raleigh my senior year in front of future fans and averaged 29 during the tournament Favorite shot I've hit in a game: Put back

pretended to be (this player) as a kid:

Every NBA All-Star; it changed daily I got started playing basketball: My brother played baseball and basketball, but was terrible at baseball, so my mom and brother taught me basketball.

Favorite NBA player: Dwyane Wade Favorite NBA team: Washington Wizards Favorite former Carolina basketball players: Vince Carter and Joseph Forte Favorite non-basketball sport to watch:

This summer I worked on this part of my game: Shooting

To get ready for games, I like to: Listen to my iPod

I did this for fun this summer: Spent time with the VA boys I went to high school with My favorite class in high school (and why): Senior English because I had a good teacher and was in class with all my boys

Talents I have outside of basketball: Gen-

eral sports knowledge
Non-basketball skill (or activity) I wish I could do better: I wish I were more artistic. I have a lot of respect for artists.

Person in history I'd most like to meet:

Martin Luther King Jr.

People I admire the most and why: My family. I have always found strength in my family because of the struggles that I have witnessed them overcome.

The best advice I ever received (and who told me that): "Anyone can do what another man has already done."-Shammond Williams My most prized possession is: My car (1995 Chevy Caprice)

Post-school ambition: Business owner My SportsCenter dream highlight would be: National Champions


Most notable thing someone in my family other than me has accomplished: My brother graduated from Georgetown University and my father served 23 years in the Marine Corps


The best thing about going to school at Carolina is: The people


The best part about being a Tar Heel basketball player is: Playing basketball for the greatest basketball school (tradition, coach, fans, colors!)

The best thing about Coach Williams is: He does what he has to do to get what he wants and is very determined and focused The funniest thing Coach Williams says all the time is: "That a boy Q!"

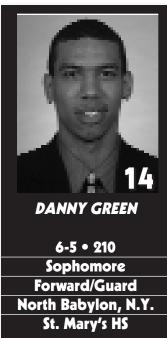








# Player Profiles DANNY GREEN



#### AT CAROLINA

Effective player who can do a lot of things well • Was Carolina's leading shot blocker as a freshman, an unprecedented feat for a perimeter player • Coaches like his shotmaking ability from three-point range and the free throw line • Can rebound on both ends of the floor • Had eight or more rebounds five times as a freshman, including nine at home against Duke • Coaches want him to be more explosive with the ball, both in driving to the basket and getting off his outside shot • Still learning the game defensively • Showed tremendous work ethic in the off-season.

#### FRESHMAN SEASON (2005-06)


Season Notes: Leading scorer off the Tar Heel bench (and fourth overall) with 7.5 points per game • Shot 35.5 percent from three-point range and 79.2 percent from the free throw line, the second-best free throw percentage on the team • Scored in double figures nine times • Led UNC with 32 blocked shots • Had multiple blocked shots in 12


games with a high of three on four occasions (twice vs. Maryland) • The first Tar Heel freshman and first non-starter to lead the team in blocks since Rasheed Wallace had 63 in 1993-94 • Also became the first perimeter player ever to lead Carolina in blocks • Made 20 of his


last 45 (44 percent) from threepoint range • Hit at least one three in 14 different games • Had one double-double • Averaged 3.7 rebounds per game, but had at least six in eight different games.

#### **Game Highlights**

**November:** Scored 17 in the season-opener against Gardner-Webb, connecting on 3 of 5 from three-point range and 6 of 6 from the free throw line • Grabbed nine rebounds







						GREEN	'S CARI	EER STATI	STICS										
YEAR	GP-GS	MIN	AVG	FGM-A	PCT	3FGM-A	PCT	FTM-A	PCT	OFF	DEF	REB	AVG	Α	то	В	S	PTS	AVG
2005-06	31-0	475	15.3	81-187	43.3	27-76	35.5	42-53	79.2	36	80	116	3.7	33	41	32	21	231	7.5
						GREEN'S	CAREE	R ACC STA	TISTIC	S									
YEAR	GP-GS	MIN	AVG	FGM-A	PCT	3FGM-A	PCT	FTM-A	PCT	OFF	DEF	REB	AVG	Α	TO	В	S	PTS	AVG
2005-06	16-0	233	14.6	36-89	40.4	15-38	39.5	16-18	88.9	21	43	64	4.0	15	18	17	10	103	6.4

## Player Profiles DANNY GREEN



in win over Cleveland State • Blocked three shots against Illinois.

**December:** Posted his first double-double with 15 points and 11 rebounds against UNC Asheville.

**January:** Led all players on both teams with seven rebounds in win over NC State • Added two assists and two steals and did not have a turnover in 17 minutes • Scored seven points at Virginia Tech, including a buzzer-beating threepointer at the end of the first half • Key in Carolina's 81-80 win at Florida State • Scored 11 points with two assists and no turnovers in 14 minutes • Went 4 for 7 from the floor, including 3 for 3 from threepoint range, the best single-game three-point performance by a Tar Heel this year • Scored the last five points of the first half after FSU had a 50-37 lead • Then hit back-toback three-pointers to give Carolina a 61-59 lead, its first of the second half • First double-figure scoring game since UNC Asheville on Dec. 28 • Had 16 points, two rebounds, two assists and two steals against Boston College • Made 5 of 9 from the floor, including 3 for 5 from three-point range • Scored in double figures in consecutive games for first time • Hit back-to-back threes in the first half that helped UNC build a 24-15 advantage • Had 13 points (eight in the second half) and blocked two shots in 86-69 win over Arizona.

February: Made 5 of 6 field goals, including 3 of 4 three-pointers • Scored in double figures for the fourth straight game with 10 points in the win at Maryland • Added three blocks and four rebounds • Tied for rebounding honors on both teams with nine boards against Duke • Had four offensive rebounds, which matched his season high • Scored six points and had four rebounds in 12 minutes against Georgia Tech • Started the Tar Heel comeback with back-toback hoops after Tech built its largest lead of the night (20 points) · Led all scorers on both teams off the bench with 10 points on 4 of 5 shooting from the floor in win at Wake Forest • Scored six points and had eight rebounds in win at NC State • Scored all six points and had seven rebounds in the second half •

Had four offensive rebounds, all leading to second-chance points for the Tar Heels • Scored a season-low one point, but helped limit Nik Caner-Medley to 3 of 16 shooting in the home win over Maryland • Blocked three shots and added four rebounds and two assists.

March: Had seven points, three boards, three blocked shots and two assists in 99-54 win over Virginia • Was the second straight game in which he blocked three shots • Made the defensive play of the game in 83-76 win at No. 1 Duke as he got his hand on the ball as Sean Dockery drove to the basket with 46 seconds to play and Carolina leading by three • Forced a miss by Dockery that Carolina rebounded • Had six points and six rebounds • Scored 15 points (one of two Tar Heels in double figures) in 69-65 win over Murray State in NCAA Tournament first round win • Scored nine second-half points, including a three-pointer with 7:48 to play that broke a 52-all tie.

#### PREP/PERSONAL

Named Nassau County Player of the Year by Newsday • Attended St. Mary's High School in Manhassett. N.Y., and was coached by Tim Cluess • Played in the McDonald's All-America Roundball Classic • Beach Ball Classic MVP • Averaged 20 points, 10 rebounds, four assists and four blocks as a senior • Scored 1,535 career points in three seasons at St. Mary's • St. Mary's went 74-5 and won three league titles in Long Island • Went 25-1 as a senior, lost by two points in the Class AA state CHSAA final • Scored 16 points in championship game • St. Mary's went 23-2 as a junior and he averaged 16 points, nine rebounds, five blocks and four assists • All-Long Island selection in each of his last two seasons • Played at North Babylon High School as a freshman • Was co-MVP of the 2004 ABCD Camp in Hackensack, N.J. • Played quarterback on the freshman football team · Born Daniel Richard Green on June 22, 1987 • Son of Danny Green Sr. and Rene' Darrell.

	DANI	VY G	REE	EN, G	AMI	E-BY	r-GA	ME	Ī		
				2005-06							
Game	FG	3FG	FT	REB	PF	PTS	Α	TO		STL	MP
Gardner-Webb	4-6	3-5	6-6	1-0-1	1	17	1	0	0	1	13
Cleveland State	3-8	0-1	1-2	4-5-9	3	7	3	2	2	1	17
UCSB	3-8	0-3	2-2	3-3-6	1	8	1	1	0	2	20
Illinois	2-5	0-2	1-2	1-2-3	1	5	2	2	3	1	20
at Kentucky	1-5	1-3	2-2	1-0-1	1	5	0	2	0	0	12
Saint Louis	2-8	0-2	0-1	0-0-0	1	4	0	0	0	1	16
Santa Clara	4-6	0-1	4-7	1-1-2	1	12	3	2	2	1	21
at USC	3-6	2-4	0-0	0-4-4	2	8	1	2	0	0	16
UNC Asheville	5-10	0-2	5-5	3-8-11	1	15	4	2	2	0	19
Davidson	4-11	0-3	0-2	1-7-8	2	8	0	1	1	2	19
NC State	1-4	0-1	0-0	2-5-7	1	2	2	0	1	2	17
at Virginia Tech	3-8	1-2	0-0	1-1-2	2	7	0	0	0	0	15
Miami	0-2	0-2	2-2	0-1-1	2	2	0	3	2	0	10
at Virginia	3-7	2-5	0-0	2-2-4	2	8	0	1	2	1	16
at Florida State	4-7	3-3	0-0	0-2-2	2	11	2	0	0	1	14
Boston College	5-9	3-5	3-4	1-1-2	2	16	2	2	0	2	20
Arizona	5-6	3-4	0-0	0-1-1	0	13	1	2	2	0	19
at Maryland	3-8	2-3	2-2	1-3-4	2	10	1	0	3	1	16
Clemson	1-3	0-1	0-0	2-1-3	2	2	1	3	1	0	9
Duke	2-8	0-2	2-2	4-5-9	1	6	0	1	0	2	16
at Miami	1-4	1-2	0-0	0-2-2	0	3	1	2	0	0	12
Georgia Tech	2-5	0-1	2-2	2-2-4	2	6	0	1	0	0	12
at Wake Forest	4-5	2-3	0-0	0-3-3	0	10	0	1	2	0	14
at NC State	2-4	0-2	2-2	4-4-8	2	6	1	0	0	0	14
Maryland	0-5	0-1	1-2	1-3-4	4	1	2	2	3	0	16
Virginia	3-6	1-4	0-0	0-3-3	2	7	2	1	3	0	16
at Duke	2-4	0-1	2-2	1-5-6	1	6	1	1	0	1	16
Virginia (ACC)	1-4	0-2	2-2	0-3-3	3	4	0	4	0	0	13
BC (ACC)	1-4	0-0	0-0	0-0-0	2	2	0	0	1	0	8
Murray St. (NCAA)	5-8	2-4	3-4	0-1-1	3	15	1	3	0	1	14
GMason (NCAA)	2-3	1-2	0-0	0-2-2	1	5	1	0	2	1	15





## **Player Profiles** DANNY GREEN

#### GREEN PERSONALITY PROFILE

Hobbies: Fishing, camping and mountain climbing

Favorite video game: Madden

Favorite food: Gyro
The best-tasting food I make is: Grilled

Favorite TV shows: Comic View, Fresh Prince and Law & Order

Nobody can believe I watch: The Discovery

Channel
The reality TV show I could win is: Deal or No Deal

Favorite movie: Teenage Mutant Ninja Turtles Favorite vacation spot: The Bahamas

Favorite musical performers: Usher, Michael Jackson and Beyonce

The CD likely to be in my CD player today:

Citizen Cope

Nobody can believe I listen to: Country

If I could spend three hours doing anything,

it would be: Reading
If I could play another sport at Carolina, it

would be: Hockey I chose my jersey number because: I wore it

in high school
The best player I've ever guarded: J.J.

My greatest sports moment: Duke game last year at Cameron Indoor Stadium

pretended to be (this player) as a kid: Michael Jordan

I got started playing basketball: Because I liked the sport. I started organized ball at five, but started playing at two (Little League). It

was fun to me, I loved it and my family grew up around it.

Favorite NBA player: Marvin Williams

Favorite NBA team: Cleveland Cavaliers Favorite former Carolina basketball player: Michael Jordan

Favorite non-basketball athlete to watch: Tiger Woods

This summer I worked on this part of my game: Every part of my game
To get ready for games, I like to: Listen to

music and stretch

My favorite class in high school (and why):

Math because it was easy to me
Non-basketball skill (or activity) I wish I
could do better: I wish I could play golf

Person or people I admire the most and why: My father

My most prized possession is: My family My SportsCenter dream highlight would be: To make the top 10 plays


Most notable thing someone in my family other than me has accomplished: Graduate college with a degree


The best thing about going to school at Carolina is: The town life and college life, plus all the great fans

The best part about being a Tar Heel basketball player is: The fans and playing on TV
The best thing about Coach Williams is: Everything about him is great

The funniest thing Coach Williams says all the time is: "If you can't dunk, don't try.







GREEN'S CAREER HIGHS

Points: 17 vs. Gardner-Webb (Nov. 19,

Three-Point Field Goals: 3 on four occasions, most recently vs. Arizona (Jan. 28, 2006)

Free Throws Made: 6 vs. Gardner-Webb (Nov. 19, 2005)

Rebounds: 11 vs. UNC Asheville (Dec.

Assists: 4 vs. UNC Asheville (Dec. 28, 2005)

Blocked Shots: 3 on four occasions, most recently vs. Virginia (March 1,

Steals: 2 on five occasions, most recently vs. Duke (Feb. 7, 2006)

# TYLER HANSBROUGH





6-9 • 245 Sophomore **Forward** 

Poplar Bluff, Mo. **Poplar Bluff HS** 

#### **2006 HONORS**

First-Team All-America (The Sporting News & Rupp)

Third-Team All-America (Associated Press, NABC & Basketball Times)

2006 First-Team All-ACC (unanimous)

ACC Rookie of the Year (unanimous)

2006 ACC All-Freshman Team

National Freshman of the Year (USBWA, ESPN.com, The Sporting News & Basketball Times)

National Player of the Year Finalist

Wooden Award, Rupp Award

#### AT CAROLINA

One of the top returning players in college basketball and a candidate for National Player-of-the-Year honors • The most decorated freshman in Carolina Basketball history - the only UNC frosh to ever earn first-team All-America honors • Teammates and coaches love his work ethic, intensity, drive, competitive spirit and sense of ca-

maraderie • Showed remarkable consistency throughout the season • A lot was expected of him and he delivered • With added depth, he should be a more aggressive shotblocking threat • Also should be better rested late in games • Good footwork, strength and relentless play helped him get to the free throw line for more than eight attempts per game • Coaches look for him to better pass the ball out of double- and triple-teams.

#### FRESHMAN SEASON (2005-06)

Season Notes: First-team All-America by The Sporting News and

All-America honors • Only the third ACC freshman to earn AP All-America honors, joining Kenny Anderson and Stephon Marbury of Georgia Tech • Was the USBWA, ESPN.com, The Sporting News and Basketball Times National Freshman of the Year • ACC Rookie of the Year (unanimous) • The first freshman to earn unanimous firstteam All-ACC honors in league history • Joined Duke's J.J. Redick and Shelden Williams as unani-

## THE HANSBROUGH FILE

Full Name:

Andrew Tyler Hansbrough Born:

Nov. 3, 1985, in Columbia, Mo.


Parents: Gene Hansbrough & Tami Hansbrough

Prep Coach:

John David Patillo

Major:

Undeclared



			_			HANSBROU	JGH'S (	CAREER ST	TATISTI	cs									
YEAR	GP-GS	MIN	AVG	FGM-A	PCT	3FGM-A	PCT	FTM-A	PCT	OFF	DEF	REB	AVG	Α	TO	В	S	PTS	AVG
2005-06	31-30	943	30.4	199-349	57.0	2-4	50.0	187-253	73.9	111	132	243	7.8	40	77	23	38	587	18.9
					HA	ANSBROUG	H'S CA	REER ACC	STATIS	STICS									
YEAR	GP-GS	MIN	AVG	FGM-A	PCT	3FGM-A	PCT	FTM-A	PCT	OFF	DEF	REB	AVG	Α	TO	В	S	PTS	AVG
2005-06	16-15	496	31.0	109-194	56.2	2-3	66.7	107-136	78.7	63	59	122	7.6	19	42	12	16	327	20.4



# TYLER HANSBROUGH

Bob Donnai

mous All-ACC picks • Is the sixth player to earn first-team All-ACC honors as a freshman (Clemson's Skip Wise in 1975, Georgia Tech's Kenny Anderson in 1990, Maryland's Joe Smith in 1995, Georgia Tech's Stephon Marbury in 1996 and Carolina's Antawn Jamison in 1996) • One of 22 players on the national ballot for the John R. Wooden Award, given to the national player of the year • Had the fourth-highest scoring average by a freshman in ACC history (and highest by a Tar Heel) at 18.9 per game • Was second in the ACC in scoring behind Redick • Only one freshman ever finished as high in ACC scoring (Georgia Tech's Mark Price led the league in 1982-83) • Carolina's seventh ACC Rookie of the Year (Sam Perkins in 1981, Michael Jordan in 1982, J.R. Reid in 1987, Ed Cota in 1997, Joseph Forte in 2000 and Marvin Williams in 2005) • NABC and USBWA All-District selection.

Led the ACC in offensive rebounds (3.58 per game), was second in scoring (18.9), fifth in field goal percentage (.570) and sixth in rebounding (7.8) • Led Carolina in scoring, field goal percentage, rebounding, steals (38) and trips to the free throw line (187 of 253, 73.9 percent) • First UNC post player to lead in steals since Scott Williams in 1987-88 (Hansbrough and Williams are only post players to lead the team since steals were officially recorded in 1975-76).

First Tar Heel freshman to lead the team in scoring and rebounding • Only two freshmen had led UNC in scoring (Forte in 1999-2000 and Rashad McCants in 2002-03) • Only two freshmen had led UNC in rebounding (Reid in 1986-87 and Jamison in 1995-96) • Broke McCants' freshman scoring average record (17.0 in 2002-03).

First Tar Heel and seventh ACC player to lead his team in scoring, rebounding, field goal percentage and steals in the same season • Was the 12th time a player led Carolina in scoring, rebounding and field goal percentage (others to achieve that feat are Lennie Rosenbluth, Pete Brennan, Billy Cunningham, Bobby Jones, Mitch Kupchak, Brad Daugherty, Reid, Jamison and Sean

May).

Averaged an ACC-best 8.2 free throw attempts • Attempted 118 more free throws than any other Tar Heel • Made 21 straight free throws in one stretch . Shot Smith Center record 14 for 14 from the line against NC State and 13 for 14 vs. Miami • Hansbrough's 187 free throws made and 253 attempts are UNC freshman records • The previous marks were 152 made by Sam Perkins in 1980-81 and 205 attempts by Perkins and Jerry Stackhouse • The 187 made were the sixth-most in a season by any Tar Heel and the 253 attempts were the eighth-most in a season • Had 42 three-point play opportunities and converted the free throw 29 times.

Scored in double figures 30 times and scored 20 or more in 14 games (and 25 or more five times) • Averaged 20.4 points and 7.6 rebounds (3.9 offensive boards) and shot 56.2 percent from the floor and 78.7 percent from the line in ACC games.

Won ACC Freshman-of-the-Week honors 10 times, tying Georgia Tech guard Kenny Anderson's all-time ACC record set in 1989-90
• Previous UNC record was six by Sam Perkins in 1980-81.

Carolina's defensive player of the game five times (Gardner-Webb, UC Santa Barbara, Virginia Tech, at Miami and Georgia Tech) • Named Co-ACC Player of the Week after Virginia and Duke wins, the first freshman to win ACC Player of the Week honors in the regular season since Jamison in 1996 (Duke's Jason Williams won the award as the ACC Tournament MVP in 2000).

**November:** Posted his first double-double with 15 points and 11 rebounds versus UC Santa Barbara • Had nine offensive rebounds against UCSB.

December: Grabbed 10 boards in the win at Kentucky • Made 9 of 12 shots from the floor en route to 21 points against Saint Louis • Had eight steals against UNC Asheville • That tied the Smith Center record and equaled the second-most in any game ever by a Tar Heel • Only the

#### Carolina's ACC Rookies of the Year

Sam Perkins, 1981 Michael Jordan, 1982 JR Reid, 1987 Ed Cota, 1997 Joseph Forte, 2000 Marvin Williams, 2005 Tyler Hansbrough, 2006

third Tar Heel (since steals were kept officially beginning in 1975-76) to have at least eight steals in a game (Derrick Phelps and Dudley Bradley) • The eight steals were the most of any ACC player all year.

January: Scored a game-high 20 points and had four rebounds, two assists and two steals in 82-69 win over NC State • Went 14 for 14 from the free throw line, the best performance by a Tar Heel in a game since Phil Ford went 16 for 16 at NC State on Feb. 24, 1976 • Dunk with 2:32 to play broke a 69all tie and began a 13-0 UNC run to end the game • Led all scorers on both teams with 20 points and grabbed nine rebounds in win at Virginia Tech • Scored a key basket with 1:08 to play, then made two free throws with nine seconds to play to seal the win • Was Carolina's defensive player of the game, helping to limit Coleman Collins to just seven points on five shot attempts • Scored 25 points and had seven rebounds and two blocks in 80-69 loss to Miami • Posted his second double-double with 18 points and 10 rebounds at Virginia • Final play deflection of a Florida State pass helped secure 81-80 win in Tallahassee • Scored 26 points and had a game-high eight boards in loss to Boston College • Led all players on both teams with 21 points and 11 rebounds in win over Arizona.

February: Had 15 points, eight rebounds in win at Maryland • Scored 11 of his 15 points in the second half • Had 14 points, nine rebounds (six offensive) and three steals against Duke • Led all scorers with 25 points on 11 of 17 shooting from the floor and added seven rebounds and two blocks in the 80-70 win at Miami • Was Carolina's defensive player of the game • Was named ACC Rookie of the Week for his play against Duke and Miami • Set ACC single-game freshman record, UNC freshman



# Player Profiles TYLER HANSBROUGH



record and Smith Center record with 40 points in win over Georgia Tech • Made 13 of 17 from the floor, 14 of 19 from the line and added 10 rebounds • Scored 23 in the first half and 17 in the second as UNC rallied from 50-30 deficit to win, 82-75 • Also was Carolina's co-defensive player of the game • Broke ACC freshman record of 38 points by Skip Wise of Clemson in 1974, UNC freshman record of 31 and Smith Center record of 38 . First 40-point game by a Tar Heel since Shammond Williams had 42 at Georgia Tech in 1998 • Most points by a Tar Heel at home since Charles Scott had 43 against Wake Forest in 1970 • Tied his own Smith Center record for free throws made (14) and set arena record for attempts (19) in a game • Scored 15 of Carolina's 20 points in an 11minute span midway through the second half in which the Tar Heels went from eight points behind to one point ahead • Was first Carolina player to score 60 points in consecutive games since Forte had 36 vs. Florida State and 28 at Virginia in 2000-01 • Most points by a Tar Heel in consecutive games since Jamison had 66 (35 vs. Duke and 31 at Georgia Tech) on Feb. 5-8, 1998 • Had 17 points and six rebounds in win at Wake Forest • Helped limit Wake Forest center Eric Williams to four second-half points on 2 of 7 shooting from the floor • Had 17 points and five rebounds (four offensive) in win at NC State • Led all scorers with 21 points and had seven rebounds in home win vs. Maryland • Was named ACC Rookie of the Week for his play at NC State and vs. the Terps.

March: Led all scorers with 27 points, 19 of which came in the second half, in 83-76 win at top-ranked Duke • Three-pointer (his second in three attempts in 2005-06) with two seconds left on the shot clock gave UNC a 75-64 lead with 3:18 to play • Added 10 boards for his fifth double-double • Made four free throws in last 11 seconds • Played a season-high 37 minutes • Won ACC Co-Player-of-the-Week (first time) and Freshman-of-the-Week (10th time) honors for his play vs. Virginia and at Duke • First-team All-

#### HANSBROUGH'S CAREER HIGHS

Points: 40 vs. Georgia Tech (Feb. 15, 2006)

Free Throws Made: 14 vs. NC State (Jan. 7, 2006) and vs. Georgia Tech (Feb. 15, 2006)

Free Throws Attempted: 19 vs. Georgia Tech (Feb. 15, 2006)

**Rebounds:** 11 on three occasions, most recently vs. Boston College (March 11, 2006)

Offensive Rebounds: 9 vs. UC Santa Barbara (Nov. 25, 2005)

Assists: 3 on three occasions, most recently vs. Boston College (Mar. 11, 2006)


Blocked Shots: 2 on seven occasions, most recently vs. Virginia (Mar. 10, 2006)

Steals: 8 vs. UNC Asheville (Dec. 28, 2005)

ACC Tournament selection (only player selected from a team not in the finals) • Averaged 20.0 points and 9.5 rebounds in two games • Scored 23 in semifinals vs. Boston College • Was his 13th 20-point game, a UNC freshman record • Led all scorers with 24 points and shared game rebounding honors with nine in 69-65 NCAA first round win over Murray State • Had three second-half steals • Broke a

TYLER HANSBROUGH, GAME-BY-GAME											
				2005-06							
Game	FG	3FG	FT	REB	PF	PTS	Α	TO	BLK	STL	MP
Gardner-Webb*	9-12	0-0	3-4	1-3-4	2	21	1	2	0	0	28
Cleveland State*	4-5	0-0	10-15	2-6-8	1	18	0	2	1	3	18
UCSB*	5-10	0-0	5-8	9-2-11	2	15	3	3	1	1	15
Illinois*	4-8	0-0	9-11	1-5-6	4	17	2	3	0	2	31
at Kentucky*	1-5	0-0	4-7	2-8-10	3	6	2	1	1	0	33
Saint Louis*	9-12	0-0	3-5	3-3-6	1	21	0	1	0	0	33
Santa Clara*	5-5	0-0	4-8	4-2-6	1	14	1	0	2	0	29
at USC*	6-7	0-0	4-6	0-8-8	4	16	0	3	0	0	32
UNC Asheville*	5-10	0-0	4-5	1-5-6	1	14	1	5	2	8	24
Davidson*	7-13	0-0	9-11	5-3-8	4	23	2	4	1	0	24
NC State*	3-6	0-0	14-14	1-3-4	3	20	2	2	0	2	25
at Virginia Tech*	6-8	0-0	8-9	5-4-9	3	20	2	4	0	1	34
Miami*	6-10	0-0	13-14	3-4-7	4	25	0	0	2	0	32
at Virginia*	7-14	0-0	4-8	6-4-10	2	18	1	4	0	0	34
at Florida State*	6-11	0-0	3-4	5-2-7	4	15	1	3	1	0	29
Boston College*	9-13	1-1	7-9	3-5-8	5	26	2	2	0	1	27
Arizona*	9-16	0-0	3-4	4-7-11	2	21	1	1	1	1	30
at Maryland*	7-11	0-0	1-1	5-3-8	4	15	3	8	1	2	30
Clemson*	3-7	0-0	8-9	5-2-7	3	14	1	4	1	1	31
Duke*	4-11	0-0	6-9	6-3-9	2	14	0	4	1	3	33
at Miami*	11-17	0-1	3-5	5-2-7	2	25	0	3	2	0	35
Georgia Tech*	13-17	0-0		6-4-10	4	40	1	1	0	1	32
at Wake Forest*	6-11	0-0	5-7	2-4-6	3	17	1	0	0	1	32
at NC State*	6-13	0-0	5-7	4-1-5	3	17	2	1	0	0	31
Maryland*	8-18	0-0	5-8	1-6-7	3	21	1	2	0	2	27
Virginia	5-10	0-0	3-4	3-5-8	1	13	2	2	2	1	27
at Duke*	9-17	1-1	8-9	3-7-10	4	27	0	2	2	1	37
Virginia (ACC)*	5-10	0-0	7-12	0-8-8	2	17	1	2	2	2	35
BC (ACC)*	8-15	0-0	7-11	8-3-11	4	23	3	1	0	2	35
Murray St. (NCAA)*		0-0	8-10	4-5-9	3	24	2	4	0	3	31
GMason (NCAA)*	5-13	0-1	0-0	4-5-9	4	10	2	3	0	0	33

65-all tie with a baseline jump hook with 42 seconds to play • Held to 10 points in the season-ending loss to George Mason, his second-lowest scoring output of the year.



#### PREP/PERSONAL

Led Poplar Bluff High School to back-to-back state championships his last two years • Coached by John David Patillo • Scored more than 2,500 career points • Had 29 points, 16 rebounds and two blocks in 72-56 win over Vashon High in state Class 5 championship game (ended Vashon's 60-game win streak) • Averaged 28.2 points and 13.4 rebounds as a senior • Season high of 44 points (scored 40 or more three times) • Averaged 26 points in six playoff games, including 30.0 in state semifinals and finals • Gatorade Player of the Year in Missouri • McDonald's and Parade All-America • Had 15 points and eight rebounds in the McDonald's All-America game • Had 24 points and nine rebounds and was named co-MVP of the Jordan Classic • High school retired his number 50 • Scored 31 points in 106-98 USA win over the World Select Team in the Nike Hoop Summit in Memphis, tying the USA record for points in the game • Averaged 27 points and 12 rebounds as a junior • Born Andrew Tyler Hansbrough on November 3, 1985 • Son of Gene Hansbrough and Tami Hansbrough • Pronounced HANDS-bro.



## **Player Profiles** TYLER HANSBROUGH







#### **First-Team All-ACC** as Freshmen

Skip Wise, Clemson, 1975 Kenny Anderson, Ga. Tech, 1990 Joe Smith, Maryland, 1994 Antawn Jamison, UNC, 1996 Stephon Marbury, Ga. Tech, 1996 Tyler Hansbrough, UNC, 2006

	Scoring		
Player	School	Season	PPG
Kenny Anderson	GT	1989-90	20.6
Mark Price	GT	1982-83	20.3
Joe Smith	Md.	1993-94	19.4
Tyler Hansbrough	UNC	2005-06	18.94
Stephon Marbury	GT	1995-96	18.86
Dion Glover	GT	1997-98	18.4
Johnny Dawkins	Duke	1982-83	18.1
Jeff Lamp	UVa	1977-78	17.3
Cons Donks	Dulce	1077 70	17 1

**ACC FRESHMAN LEADERS** 

Field Goal Percentage							
Player	School	Season	PPG				
Sam Perkins	UNC	1980-81	62.6				
Antawn Jamison	UNC	1995-96	62.4				
J.R. Reid	UNC	1986-87	58.4				
Mike O'Koren	UNC	1976-77	57.7				
Tyler Hansbrough	UNC	2005-06	57.0				

UNC

UVa

2002-03

1998-99

16.8

Rashad McCants

Chris Williams



#### **PERSONALITY PROFILE** Hobbies: Fishing, ping-pong and pool

Favorite food: Sushi

The best-tasting food I make is: Pasta Favorite TV shows: Entourage and Wild 'N

Nobody can believe I watch: Bill Dance The reality TV show I could win is: Fear

Favorite movies: Scarface and Big Daddy

Favorite vacation spot: Cancun
Favorite musical performers: Nelly, Tim Mc-Graw and Akon

The CDs likely to be in my CD player

today: Tim McGraw and Akon If I could spend three hours doing any-

thing, it would be: Fishing

My best friend on another college team: Ben Hansbrough (Mississippi State) - my

brother

If I could play another sport at Carolina, it would be: Track

I chose my jersey number because?: It's my older brother's old number

My greatest sports moment: Winning the

state championship with my high school basketball team

Favorite shot I've hit in a game: All of them pretended to be (this player) as a kid?: Michael Jordan

got started playing basketball: In my backyard with my brothers at age six

Favorite NBA player: Marvin Williams Favorite NBA team: Miami Heat

Favorite former Carolina basketball player:

Marvin Williams Favorite non-basketball athlete to watch:

Michael Vick This summer I worked on this part of my

game: Jump shot To get ready for games, I like to: Listen to

did this for fun this summer: Go fishing

My favorite class in high school (and why)

Talent(s) I have outside of basketball: Freestyling

Non-basketball skill (or activity) I wish I could do better: Dancing

Person or people in history I'd most like to

meet: Muhammad Ali Person or people I admire the most and why: My grandpa because of how successful he is and all the helpful advice he gives me

The best advice I ever received (and who told me that): "Hard work pays off."-My dad Post-school ambitions: Being a successful businessman

My SportsCenter dream highlight would be: Winning the national championship

Most notable thing someone in my family other than me has accomplished: My Uncle Sean Fister is a three time world long drive champion

The best thing about going to school at Carolina is: The campus
The best part about being a Tar Heel bas-


ketball player is: Tradition

The best thing about Coach Williams is: Work ethic The funniest thing Coach Williams says all


the time is: "It's a wonderful day in the neighborhood."


# Player Profiles WAYNE ELLINGTON





Second-team USA Today All-America selection • Played in Mc-Donald's All-Star Game, Jordan Classic and Nike Hoop Summit • McDonald's and Parade All-America selection • Won three-point contest at McDonald's Game • Tied event record with 31 points to lead United States to a win in 2006 Nike Hoop Summit (Tyler Hansbrough scored 31 in 2005 game) • Named Co-Most Valuable Player in Philadelphia by the Markward Basketball Club • Shared MVP honors with teammate and Duke freshman Gerald Henderson • Coached at Episcopal by Dan Dougherty • Led Episcopal to 27-4 record as a senior and 25-3 mark as a junior • Ranked No. 1 in Philadelphia in 2005 and 2006 • Episcopal went 20-0 in the league and won the conference title in his last two seasons (school does not play in state tournament) • Averaged 21.9 points, 8.3 rebounds, 3.2 assists and shot 39 percent from three-point range as a senior • Averaged 21 points, five boards, three assists and shot 43 percent from beyond the arc in 2005 • Two-year letterman on the track team (high, triple and long jumps) • Originally attended Daniel Boone High School in Reading, Pa . Scored 2,211 career points, including 455 at Daniel Boone and 1,756 at Episcopal Academy.





#### PERSONALITY PROFILE

Hobbies: Watching and playing basketball, being with family and friends Favorite video game: NBA Live Favorite food: Fried chicken The best-tasting foods I make are: Bagels, waffles, peanut butter sandwiches Favorite TV show: Fresh Prince Nobody can believe I watch: Laguna Beach Favorite movie: He Got Game Favorite vacation spot: Home

Favorite musical performers: Jay-Z and Lil The CD likely to be in my CD player today:

Lil Wayne-"Dedication Z' Nobody can believe I listen to: James Blunt If I could spend three hours doing any-thing, it would be: Spend it with my entire

My best friend on another college team:

Gerald Henderson (Duke)

If I could play another sport at Carolina, it

chose my jersey number because: I like it My greatest sports moment: Game-winning shot on ESPN

Favorite shot I've hit in a game: Gamewinning shot on ESPN

pretended to be (this player) as a kid?: Michael Jordan and Kobe Bryant

got started playing basketball: I started playing basketball at the age of five. It was a YMCA league. I loved basketball from the gate. I was good as a kid and I loved to win. I was very competitive, even back then. I cried when I lost my first game.

Favorite NBA player: Kobe Bryant

Favorite former Carolina basketball player Favorite non-basketball athlete to watch:

Terrell Owens This summer I worked on this part of my

game: My entire game
To get ready for games, I like to: Focus in

silence and pray My favorite class in high school (and

why): Math, I was good at it
Talents I have outside of basketball: My social skills - I am easy to get along with and am easy-going

Person or people in history I'd most like to meet: Martin Luther King Jr. and Malcolm > Person or people I admire the most and why: My mother - she is a strong individual who will never give up

The best advice I ever received: Live everyday as if it was my last

My most prized possessions are: My All-American rings

Post-school ambitions: Become a successful man in today's world

My SportsCenter dream highlight would be: Dunking on Dikembe Mutombo

Most notable thing someone in my family other than me has accomplished: My sister, Alexi-rae, has achieved numerous academic accomplishments and currently attends the University of Pennsylvania

The best thing about going to school at Carolina is: Great academic institution


The best part about being a Tar Heel basketball player is: Being a part of the Carolina

The best thing about Coach Williams is: He is a sincere, competitive man who loves to

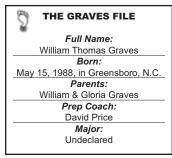


# Player Profiles WILLIAM GRAVES


Jeffrey Camara



Led Greensboro Dudley to backto-back state 3-A championships (both won at the Smith Center) • Had 28 points and eight rebounds and was named Most Outstanding Player of the 2006 state title game • 2006 North Carolina High School Player of the Year and leading votegetter on the all-state team by The AP • Was a second-team all-state pick in 2004 and 2005 • Had 24 points and nine rebounds and was named MVP of the 2006 N.C. East-West All-Star Game • Coached by David Price • Scored a record 30 points vs. South Carolina in the Carolina All-Stars Classic • Led Dudley to a 25-4 record as a senior • Averaged 25.1 points, 10.6 rebounds and 3.7 assists in 2006 and 20.8 points, 8.8 rebounds and 3.4 assists in 2005 • Shot 44 percent from three-point range as a senior • Had a season-high 48 points in conference tournament win over Western Guilford • Hit six three-pointers en route to 42 points against Northwest Guilford.







#### PERSONALITY PROFILE

Hobbies: Movies and basketball
Favorite video games: NBA Live and Mad

Favorite food: Lasagna

The best-tasting food I make is: Lasagna Favorite TV shows: Fresh Prince, Jamie Foxx and In Living Color

Nobody can believe I watch: Golf

Favorite movie: He Got Game
Favorite vacation spot: Hawaii

Favorite musical performers: T.I. and Lil

Wayne
The CDs likely to be in my CD player

today: Lil Wayne and Lupe Fiasco Nobody can believe I listen to: Ashanti

If I could spend three hours doing anything, it would be: Jet skiing

If I could play another sport at Carolina, it would be: Football

I chose my jersey number because?: It's my mother's favorite number

My greatest sports moment: Winning two state championships Favorite shot I've hit in a game: Half court

Favorite shot I've hit in a game: Half cour I pretended to be (this player) as a kid?: Michael Jordan

I got started playing basketball: In the YMCA at four years old

Favorite NBA player: Tracy McGrady

Favorite NBA team: Houston Rockets
Favorite former Carolina basketball player:
Joseph Forte

Favorite non-basketball athlete to watch: Tiger Woods

This summer I worked on this part of my game: All aspects

To get ready for games, I like to: Listen to

I did this for fun this summer: Jet ski
My favorite class in high school (and why):

English because of my teacher

Talents I have outside of basketball:

Singing in the shower

Non-basketball skill (or activity) I wish I could do better: Procrastination

Person or people in history I'd most like to

Post-school ambitions: NBA and become a lawyer

My SportsCenter dream highlight would be: National championship highlights

The best part about being a Tar Heel basketball player is: It's my grandfather's favorite team


The best thing about Coach Williams is: He is like a father The funniest thing Coach Williams says all

the fundest thing Coach Williams says all the time is: His jokes


## Player Profiles Y LAWSON





Jeffrey Camarati



Led Oak Hill Academy to a 42-1 record as a senior (won their first 42 games) • First-team USA Today All-America selection • Averaged 23.8 points, 9.1 assists and five steals in 2006 • Shot 63 percent from the floor, including 42 percent from three-point range • Had a season-high 37 points, one of nine games in which he scored 30 or more • Had a season-high 18 assists and had double-digit assists 18 times • Played for coach Steve Smith • Participated in McDonald's All-Star Game, Jordan Classic and Nike Hoop Summit • McDonald's and Parade All-America selection • Had 17 points and six assists in Nike Hoop Summit • Also played soccer last year at Oak Hill • Most Valuable Player at Oak Hill in 2005 • Most Valuable Player at World Juniors Tournament in France in June 2005 • Attended Bishop Mc-Namara High School in Forestville, Md., for two years.







#### PERSONALITY PROFILE

Hobbies: Basketball and chillin'

Favorite video games: NBA Live 2006 and

Favorite food: Chicken Alfredo

The best-tasting food I make is: Hot Pock-

Favorite TV shows: Family Guy, ESPN and SpongeBob

Nobody can believe I watch: SpongeBob The reality TV show I could win is: All of

Favorite movie: Love Don't Cost A Thing and

Favorite vacation spot: Florida

Favorite musical performer: Lil Wayne The CDs likely to be in my CD player today: Lil Wayne-Dedication and Carter 2

Nobody can believe I listen to: Gos-Gos If I could spend three hours doing anything, it would be: Sleeping

My best friend on another college team:

Kevin Durant (Texas) If I could play another sport at Carolina, it

would be: Soccer chose my jersey number because?: Numper 1 was taken

The best player I've ever guarded: T.J. Ford
My greatest sports moment: Scored 51

points in a game Favorite shot I've hit in a game: Dunk

pretended to be (this player) as a kid?: Michael Jordan and Allen Iversor

got started playing basketball: At age five Favorite NBA player: Tracy McGrady Favorite NBA team: Phoenix Suns

Favorite former Carolina basketball player: Vince Carter

Favorite non-basketball athlete to watch: Michael Vick

This summer I worked on this part of my game: Shooting
To get ready for games, I like to: Listen to

my iPod and joke around, dance

did this for fun this summer: Traveled around the U.S.

My favorite class in high school: PE

Talent(s) I have outside of basketball: Soc-

Non-basketball skill (or activity) I wish I could do better: Get better

Person or people in history I'd most like to meet: Napoleon Person or people I admire the most and

why: Parents because they've been there for

The best advice I ever received (and who told me that): Boys do what they can, men do what they want.-Dante

My most prized possessions are: Pictures of people close to me

Post-school ambitions: Be successful, own a business

My SportsCenter dream highlight would be: Dunking on somebody

Most notable thing someone in my family

other than me has accomplished: My dad The best thing about going to school at Carolina is: People are friendly

The best part about being a Tar Heel basketball player is: Playing basketball

The best thing about Coach Williams is:

He is really energetic The funniest thing Coach Williams says all

the time is: That he sleeps on the floor in his office for 20 minutes a day and if I ever see him sleep on the floor, then he's going to be mad at me.







# Player Profiles ALEX STEPHESON


Jeffrey Camara



Grabbed 20 or more rebounds in 16 games as a senior at Harvard-Westlake High School in North Hollywood • Fourth-team Parade All-America selection • Averaged 20.4 points and 17.8 rebounds as a senior • Played for coach Greg Hilliard • Broke the school record for career rebounds in just three seasons (previous record was held by former Stanford center and New Jersey Net Jason Collins) • Set single-game school mark with 32 rebounds • Had a five-game streak with 32, 31, 23, 28 and 21 rebounds • Named Co-MVP of the Roundball Classic in Chicago after he had 15 points and six rebounds • Averaged 17.0 points, 14.4 rebounds and 3.9 blocks as a junior • Led Harvard-Westlake to 26-4 mark and California Southern Sectional title in 2005 • Lost in 2005 state title game by a single point • Pronounced STEE-VIS-son.







#### PERSONALITY PROFILE

Hobbies: Ping-pong and foosball Favorite video games: Madden Favorite food: Pork chops

The best-tasting food I make is: Hot Pock-

Favorite TV show: The Simpsons Nobody can believe I watch: Seinfeld Favorite movie: Above the Rim

Favorite musical performers: Jay-Z and Mariah Carey

The CDs likely to be in my CD player today: 2Pac's Greatest Hits

My best friend on another college team:

Bruce Taylor
If I could play another sport at Carolina, it

would be: Football chose my jersey number because?: 33

was retired
The best player I've ever guarded: Dwight

Howard
My greatest sports moment: Winning a

game

Favorite shot I've hit in a game: First dunk
I pretended to be (this player) as a kid?:

I got started playing basketball: My dad got me started playing

Favorite NBA player: Ben Wallace

Favorite NBA team: Clippers

Favorite former Carolina basketball player: Rasheed Wallace

Favorite non-basketball athlete to watch:
Tiger Woods
This summer I worked on this part of my

game: Defense
To get ready for games, I like to: Listen to

music .....

I did this for fun this summer: Play video games

My favorite class in high school (and why): Science because it is interesting

Science because it is interesting

Talent(s) I have outside of basketball: Pingpong

Non-basketball skill (or activity) I wish I could do better: Ping-pong

could do better: Ping-pong

Person or people in history I'd most like to meet: Wilt Chamberlain

Person or people I admire the most and why: My parents for their hardwork and dedi-

The best advice I ever received (and who told me that): Work hard and things will work

told me that): Work hard and things will work out-my parents

My most prized possession is: Basketball

Post-school ambitions: Graduate and get a good job

My SportsCenter dream highlight would


be: Top dunk
The best thing about Coach Williams is:
He is a good guy

ay Stepher

# Player Profiles DEON THOMPSON


4-Time NCAA Champs


Jeffrey Camarati



Scored 30 or more points five times and had 20 or more rebounds on six occasions as a senior at Torrance High School • Had a foot injury early in his senior season • Played for coach George Tachibana • Torrance Daily Breeze 2006 Player of the Year • Averaged 21.5 points, 13.8 rebounds and 4.6 blocked shots as a senior and 19.4 points, 11.3 boards and 4.6 blocks in 2005 • Senior scoring high of 36 points against Reno • Had 22 points and 22 rebounds in playoff win over South Torrance and 27 points, 16 rebounds and six blocks in regional loss to Hoover • Led Torrance to California Division II-A finals in 2006 and quarterfinals in 2005 • Had 28 points and 10 rebounds in upset win over No. 2 seed Paso Robles in 2006 Division II-A semifinals • Pioneer League co-MVP in 2005.







# Full Name: Deon Marshall Thompson Born: Sept. 16, 1988, in Torrance, Calif. Mother: Pat Thompson Prep Coach: George Tachibana

Major:
Undeclared

#### PERSONALITY PROFILE

Hobbies: Basketball and listening to music Favorite video games: NBA Live 2006 Favorite food: Mac and cheese The best-tasting food I make is: Hot Pock-

Favorite TV shows: Rap City
Favorite movie(s): Love and Basketball,

Training Day

Favorite musical performers: Pharrell, Lil

Wayne and Jay-Z
The CDs likely to be in my CD player today: Pharrel's "In My Mind"

If I could spend three hours doing anything, it would be: Sleeping

If I could play another sport at Carolina, it would be: Baseball

I chose my jersey number because?: KG (Kevin Garnett) and that was my number when I started playing basketball

when I started playing basketball

The best player I've ever guarded: Sean
May

My greatest sports moment: Getting to C.I.F championship

Favorite shot I've hit in a game: Game-winner against North Torrance

I pretended to be (this player) as a kid?:
Michael Jordan

I got started playing basketball: I started in the 10th grade when I was 14 or 15. That's when I took basketball for real. I wanted to be good at something.

Favorite NBA players: LeBron James and Amare Stoudemire

avorite NBA team: Phoenix Suns

Favorite former Carolina basketball player: Rasheed Wallace

Favorite non-basketball athlete to watch: Michael Vick

This summer I worked on this part of my game: My jumpshot

To get ready for games, I like to: Listen to music

did this for fun this summer: Sleep

My favorite class in high school (and why): History, because it was interesting Non-basketball skill (or activity) I wish I could do better: Singing

Person or people in history I'd most like to meet: Martin Luther King Jr.

Person or people I admire the most and why: My mom because she is a strong woman

Post-school ambitions: Make a good living My SportsCenter dream highlight would be: Make the game-winning shot in national

championship game
The best thing about going to school at
Carolina is: Playing basketball

The best part about being a Tar Heel basketball player is: Wearing that jersey The best thing about Coach Williams is:

His honesty




#### **Player Profiles BRANDÁN WRIGHT**


BRANDAN WRIGHT 6-9 • 205 **Freshman Forward** Nashville, Tenn. **Brentwood Academy** 

Two-time Parade All-America selection • Second-team USA Today All-America selection • Played in McDonald's All-Star Game, Jordan Classic and Nike Hoop Summit • Orlando Sentinel's Southern Player of the Year • Named Tennessee's Division II Mr. Basketball in 2004, 2005 and 2006 • First three-time recipient at any level of Tennessee high school basketball • Four-time Most Valuable Player of the Tennessee Division II private school state championship tournament • Led Brentwood Academy to four consecutive state titles, the first

time in Tennessee high school basketball history that has been accomplished • Coached by George Pitts • Scored 2,662 career points, grabbed 1,200-plus rebounds and blocked nearly 600 shots • As a senior, averaged 22.4 points, 9.4 rebounds and 5.1 blocks per game • Had four triple doubles (points, rebounds and blocks) • Scored 30 or more points four times with a high of 35 in the season opener vs. Shelbyville • Blocked 10 or more shots four times with a high of 16 • Had 23 points, 11 boards, 16 blocks and three assists vs. Lexington Catholic • Led Brentwood to a 34-2 record in 2006 • Had 24 points, 12 rebounds and 11 blocks in 2006 state championship game win over Evangelical Christian Academy • Averaged 20.3 points, 9.1 rebounds and 4.4 blocks as a junior and 22.2 points, 11.4 rebounds and 5.1 blocks in 2004.







#### THE WRIGHT FILE

Full Name: Brandan Keith Wright

Born:

Oct. 5, 1987, in Nashville, Tenn. Parents:

Tamiko Wright & Terry Peoples

Prep Coach:

George Pitts

Major: Undeclared PERSONALITY PROFILE

Hobbies: Relaxing, sleeping, playing video games and watching sports

avorite video games: None (used to be Madden '07 and NCAA '07 but games are not realistic)

Favorite food: Steak

The best-tasting food I make is: Pancakes Favorite TV shows: CSI Miami, College Football, Basketball Game Day and Two a

Nobody can believe I watch: An entire

baseball game
Favorite movie: Bad Boys II and Step Up

Favorite vacation spot: I don't have time fo vacations (haha)

Favorite musical performers: Young Jeezy. Lil Wayne, T.I., Rich Ross, Jay-Z, G-Unit, Eminem, Ne-Yo, Beyonce, Slim Thug, Lil Flip,

Tupac, Biggie
The CDs likely to be in my CD player today: Young Jeezy's "Thug Motivation 101" If I could spend three hours doing anything, it would be: Laying down while I text

My best friend on another college team: sh Bome-Southern Illinois If I could play another sport at Carolina, it would be: Baseball

chose my jersey number because?: My high school coach just gave it to me, so I've just stuck with it.

The best player I've ever guarded: Marvin Williams

My greatest sports moment: Winning the

state championship my senior year

Favorite shot I've hit in a game: Fade away jumper from the baseline

pretended to be (this player) as a kid?: No one

I got started playing basketball: I was tall, like four or five, because I was gifted as a

Favorite NBA player: Kevin Garnett

Favorite NBA team: None

Favorite former Carolina basketball player: Ed Cota

Favorite non-basketball athlete to watch: Tiger Woods

This summer I worked on this part of my game: Everything
To get ready for games, I like to: Relax and

I did this for fun this summer: Chill with my

My favorite class in high school (and why): Modern history because it was interesting

Non-basketball skill (or activity) I wish I could do better: Tennis

Person or people in history I'd most like to meet: Jesus Person or people I admire the most and

why: Alysha Clark, because she's a great

My most prized possessions are: My cell, TV and state rings

Post-school ambitions: Own a business

My SportsCenter dream highlight would be: UNC winning the 2007 national championship

The best thing about going to school at Carolina is: Basketball tradition


The best part about being a Tar Heel basketball player is: We'll see

The best thing about Coach Williams is: His honesty



#### **Coaching Staff** ROY WILLIAMS





**2006 HONORS** ACC Coach of the Year

National Coach of the Year (AP, USBWA, Rupp, SI.com, Dick Vitale)

When Sports Illustrated published its 2005-06 preseason issue, it was only somewhat surprising that the reigning national champion Tar Heels were not among the 65 schools SI predicted to qualify for the NCAA Tournament. It had been well documented that Carolina was defending its crown after losing its top seven scorers, unprecedented in ACC history, and would likely start two and possibly three freshmen.

The Atlantic Coast Sports Media Association voted UNC sixth in the ACC in its preseason poll, a ranking some observers thought might even be too lofty for a team whose leading returning scorer averaged just 3.9 points per game.

And when Gardner-Webb shot 59 percent from the floor in the first half of the opening game, one in which Carolina relinquished a 10point second-half lead and David Noel hit a last-second three-pointer to give the Tar Heels an 83-80 win, it confirmed that the season ahead would be wild and unpredictable.

That proved to be the case, but not in the way some predicted and Carolina fans feared. Instead, the

Tar Heels were one of the country's best stories, winning 23 games, finishing second in the ACC and earning a No. 3 seed in the NCAA Tournament. In a career marked by brilliance, it may have been head coach Roy Williams's finest coaching effort, earning him National and ACC Coach-of-the-Year honors.

The inexperienced Tar Heels turned heads with an early December win at 10th-ranked Kentucky, went 7-1 on the road in conference play, finished the year 12-4 in the ACC and were No. 10 in the final Associated Press ranking.

The Tar Heels knocked off No. 1 ranked Duke on Senior Night in Cameron Indoor Stadium, overcame a 13-point deficit to win at Florida State, a 20-point deficit to beat Georgia Tech and beat 15thranked NC State twice, including a 24-point rout in Raleigh.

Despite a lineup that scored exactly one point in the 2005 NCAA title game against Illinois, Carolina led the ACC in field goal percentage defense, assists and rebounding, and was second-best in the league in field goal shooting and scoring.

Williams was a runaway winner as ACC Coach of the Year - the eighth time in his 18 years as a head coach that he has won conference coaching honors - and by consensus was the top coach in the nation. The Associated Press, the United States Basketball Writers Association of America, ESPN.com, SI.com and the Commonwealth Club of Kentucky named Williams the National Coach of the Year.

In three seasons, Carolina is 34-14 in ACC regular-season action. The 34 wins and .708 winning percentage are the best marks ever for any ACC coach after three seasons.

When Carolina beat Murray State, it marked the 17th straight year a Williams-coached team has won a game in the NCAA Tournament. That ties an NCAA record, set previously by former UNC head coach Dean Smith.

Carolina's performance, set against the backdrop of losing juniors Raymond Felton, Sean May and Rashad McCants and freshman Marvin Williams to the 2005 NBA Draft, did not go unappreciated:

"You know the storylines by now," wrote Dave Glenn at ACC-Sports.com. "UNC's starting lineup consists of two true freshmen, two former walk-ons and a guy who wasn't even first-team all-state in high school. But the Tar Heels play extremely hard. As a group they have very high basketball IQs, and they're mentally tough. For the most part, they defend well. They even win on the road. They're basically shattering every preconceived

on Williams

THE WILLIAMS FILE

Career: 493-124 (18 seasons) UNC: 75-23 (three seasons)

· Has the highest winning percentage (79.9) of any active head coach in the nation with 10 years experience, ranking fourth all-time

· Has led his teams to five Final Fours in 18 seasons, including the 2005 NCAA

· Was an assistant to head coach Dean Smith at Carolina for 10 seasons from 1978-88

Born: August 1, 1950, in Marion, N.C.

• Education: North Carolina, 1972; 1973 (Master's)

• Playing experience: UNC freshman team. 1968-69

· Previous head coaching experience:

. Kansas (1988-2003) Owen High School (1973-78)


Previous assistant coaching experience: North Carolina (1978-88)

· Family: Wife - Wanda; Has a son, Scott, (29), and a daughter, Kimberly (26)

notion about what a woefully inexperienced college basketball team should look like. All of this is a tribute to the players, of course, but it's an

> their leader. Williams wasn't the only coach in America who lost all five starters from last season. He's the only one who's winning big anyway."

"Many Tar Heel observers I know figured he'd be doing a whale of a coaching job if this team finished 8-8 in the league," wrote longtime Durham Herald-Sun columnist Frank Dascenzo. "Without Williams, would





		AMS BY THE NUMBI	=149
	HIGHEST WINNING	PERCENTAGE, ACTIVE (	COACHES
minim	um 10 years as a Division		JOHOTTEO
799	Roy Williams	North Carolina	493-124
787	Bruce Pearl	Tennessee	339-92
765	Bo Ryan	Wisconsin	495-152
751	Mike Krzyzewski	Duke	753-250
742	Jim Boeheim	Syracuse	726-253
,		NING PERCENTAGE, ALL-	TIME
mınım 826	um 10 years as a head co Clair Bee	oacn) Rider, Long Island	412-87
822	Adolph Rupp	Kentucky	876-190
804	John Wooden		664-162
799	Roy Williams	Indiana State, UCLA Kansas, North Carolina	493-124
79 <del>9</del> 797	John Kresse	College of Charleston	560-143
191	John Klesse	College of Charleston	300-143
	MOST WINS AFTER	R 18 SEASONS AS A HEAD	D COACH
193	Roy Williams	Kansas, North Carolina	
136	Jerry Tarkanian	Long Beach State, UNLV	
136	Denny Crum	Louisville	
134	Jim Boeheim	Syracuse	
133	Nolan Richardson	Tulsa, Arkansas	
	CONSEC	UTIVE 20-WIN SEASONS	
27	Dean Smith	North Carolina	1971-97
<u>27</u> 19	Lute Olson	Arizona	1988-
14	Roy Williams	Kansas	1990-2003
14 14	Jim Boeheim	Syracuse	1983-96
13	Denny Crum	Louisville	1972-84
13	John Thompson	Georgetown	1972-84
13	Tubby Smith	Tulsa, Georgia, Kentucky	1976-90
	rabby Cimar	raida, Goorgia, Romadky	1001
	CONSECUTIVE NC	AA TOURNAMENT APPEA	RANCES
23	Dean Smith	North Carolina	1975-97
22	Lute Olson	Arizona	1985-
17	Roy Williams	Kansas, North Carolina	1990-
15	Bob Knight	Indiana	1986-2000
14	John Thompson	Georgetown	1979-92
4	Bob Huggins	Cincinnati	1992-2005
.0		ICAA TOURNAMENT WIN	S
58 25	Mike Krzyzewski, Duke	Э	S
35	Mike Krzyzewski, Duke Dean Smith, North Car	Э	<i>s</i>
65 17	Mike Krzyzewski, Duke Dean Smith, North Car John Wooden, UCLA	e rolina	<u>s</u>
65 17 15	Mike Krzyzewski, Duke Dean Smith, North Car John Wooden, UCLA Bob Knight, Indiana, Te	e rolina exas Tech	<i>S</i>
65 17 15 15	Mike Krzyzewski, Duke Dean Smith, North Car John Wooden, UCLA Bob Knight, Indiana, To Lute Olson, Iowa, Arizo	e rolina exas Tech ona	<b>S</b>
55 17 15 15	Mike Krzyzewski, Duke Dean Smith, North Car John Wooden, UCLA Bob Knight, Indiana, To Lute Olson, Iowa, Arizu Roy Williams, Kansa	e rolina exas Tech ona s, North Carolina	<b>S</b>
55 47 45 45 45 <b>12</b>	Mike Krzyzewski, Duke Dean Smith, North Cal John Wooden, UCLA Bob Knight, Indiana, T Lute Olson, Iowa, Arizo <b>Roy Williams, Kansa</b> Denny Crum, Louisville	erolina exas Tech ona s, North Carolina	<i>s</i>
65 17 15 15 12 12	Mike Krzyzewski, Duke Dean Smith, North Cal John Wooden, UCLA Bob Knight, Indiana, To Lute Olson, Iowa, Ariz Roy Williams, Kansas Denny Crum, Louisville Jim Boeheim, Syracus	exas Tech s, North Carolina e	<b>s</b>
65 17 15 15 12 10	Mike Krzyzewski, Duke Dean Smith, North Cal John Wooden, UCLA Bob Knight, Indiana, Arize Lute Olson, Iowa, Arize Roy Williams, Kansas Denny Crum, Louisville Jim Boeheim, Syracus Jim Calhoun, Northeas	exas Tech exas Tech s, North Carolina e e stern, Connecticut	<i>s</i>
65 17 15 15 12 12	Mike Krzyzewski, Duke Dean Smith, North Cal John Wooden, UCLA Bob Knight, Indiana, Arize Lute Olson, Iowa, Arize Roy Williams, Kansas Denny Crum, Louisville Jim Boeheim, Syracus Jim Calhoun, Northeas	exas Tech s, North Carolina e	<b>s</b>
65 17 15 15 12 10	Mike Krzyzewski, Duke Dean Smith, North Cal John Wooden, UCLA Bob Knight, Indiana, Te Lute Olson, Iowa, Arizc Roy Williams, Kansas Denny Crum, Louisville Jim Boeheim, Syracus Jim Calhoun, Northeas Eddie Sutton, Arkansa	exas Tech exas Tech s, North Carolina e e stern, Connecticut	
65 47 45 45 42 40 39	Mike Krzyzewski, Duke Dean Smith, North Cal John Wooden, UCLA Bob Knight, Indiana, Te Lute Olson, Iowa, Arize Roy Williams, Kansa: Denny Crum, Louisville Jim Boeheim, Syracus Jim Calhoun, Northeas Eddie Sutton, Arkansa	exas Tech ona s, North Carolina e estern, Connecticut s, Kentucky, Oklahoma State	
65 47 45 45 42 40 39	Mike Krzyzewski, Duke Dean Smith, North Cal John Wooden, UCLA Bob Knight, Indiana, Te Lute Olson, Iowa, Arize Roy Williams, Kansas Denny Crum, Louisville Jim Boeheim, Syracus Jim Calhoun, Northeas Eddie Sutton, Arkansa	exas Tech exas Tech exas Tech s, North Carolina e e stern, Connecticut s, Kentucky, Oklahoma State  RNAMENT WINNING PER e (68-19)	
65 17 15 15 15 12 12 10 39 37	Mike Krzyzewski, Duke Dean Smith, North Cal John Wooden, UCLA Bob Knight, Indiana, Aric Lute Olson, Iowa, Ariz Roy Williams, Kansas Denny Crum, Louisville Jim Boeheim, Syracus Jim Calhoun, Northeas Eddie Sutton, Arkansa  ACTIVE NCAA TOUL Tum 10 games) Mike Krzyzewski, Duke Rick Pitino, Louisville (	exas Tech exas Tech exas Tech exas Tech s, North Carolina e e e stern, Connecticut s, Kentucky, Oklahoma State  RNAMENT WINNING PER e (68-19) (31-10)	
65 17 15 15 145 12 140 39 37 (minima)	Mike Krzyzewski, Duke Dean Smith, North Cal John Wooden, UCLA Bob Knight, Indiana, Te Lute Olson, Iowa, Arize Roy Williams, Kansas Denny Crum, Louisville Jim Boeheim, Syracus Jim Calhoun, Northeas Eddie Sutton, Arkansa	exas Tech exas Tech exas Tech exas Tech s, North Carolina e e e stern, Connecticut s, Kentucky, Oklahoma State  RNAMENT WINNING PER e (68-19) (31-10)	
65 17 15 15 15 12 12 10 39 37 (minima) 782 756	Mike Krzyzewski, Duke Dean Smith, North Cal John Wooden, UCLA Bob Knight, Indiana, Te Lute Olson, Iowa, Arize Roy Williams, Kansa: Denny Crum, Louisville Jim Boeheim, Syracus Jim Calhoun, Northeas Eddie Sutton, Arkansa  ACTIVE NCAA TOUI um 10 games) Mike Krzyzewski, Duke Rick Pitino, Louisville ( Tom Izzo, Michigan Sta Roy Williams, North	exas Tech ona s, North Carolina e estern, Connecticut s, Kentucky, Oklahoma State  RNAMENT WINNING PER e (68-19) (31-10) ate (23-8) Carolina (42-16)	
655 177 15 15 12 142 140 39 37 782 756 742 <b>724</b> 714	Mike Krzyzewski, Duke Dean Smith, North Cal John Wooden, UCLA Bob Knight, Indiana, Te Lute Olson, Iowa, Arize Roy Williams, Kansa: Denny Crum, Louisville Jim Boeheim, Syracus Jim Calhoun, Northeas Eddie Sutton, Arkansa  ACTIVE NCAA TOUI um 10 games) Mike Krzyzewski, Duke Rick Pitino, Louisville ( Tom Izzo, Michigan Sta Roy Williams, North ( Steve Fisher, San Dieg	exas Tech cona s, North Carolina e estern, Connecticut s, Kentucky, Oklahoma State  RNAMENT WINNING PER (e) (68-19) (31-10) ate (23-8) Carolina (42-16) go State (10-4)	
55 17 15 15 12 10 19 19 17 18 19 17 18 18 19 19 19 19 19 19 19 19 19 19	Mike Krzyzewski, Duke Dean Smith, North Cal John Wooden, UCLA Bob Knight, Indiana, Te Lute Olson, Iowa, Arize Roy Williams, Kansa: Denny Crum, Louisville Jim Boeheim, Syracus Jim Calhoun, Northeas Eddie Sutton, Arkansa  ACTIVE NCAA TOU! Tum 10 games) Mike Krzyzewski, Duke Rick Pitino, Louisville ( Tom Izzo, Michigan Sta Roy Williams, North ( Steve Fisher, San Dieg Jim Calhoun, Connecti	exas Tech ona s, North Carolina e estern, Connecticut s, Kentucky, Oklahoma State  RNAMENT WINNING PER e (68-19) 31-10) ate (23-8) Carolina (42-16) go State (10-4) icut (39-16)	
655 177 15 15 12 12 140 39 37 (minimo 782 756 742 <b>724</b>	Mike Krzyzewski, Duke Dean Smith, North Cal John Wooden, UCLA Bob Knight, Indiana, Te Lute Olson, Iowa, Arize Roy Williams, Kansa: Denny Crum, Louisville Jim Boeheim, Syracus Jim Calhoun, Northeas Eddie Sutton, Arkansa  ACTIVE NCAA TOUI um 10 games) Mike Krzyzewski, Duke Rick Pitino, Louisville ( Tom Izzo, Michigan Sta Roy Williams, North ( Steve Fisher, San Dieg	exas Tech ona s, North Carolina e estern, Connecticut s, Kentucky, Oklahoma State  RNAMENT WINNING PER e (68-19) 31-10) ate (23-8) Carolina (42-16) go State (10-4) icut (39-16)	
655 147 145 145 142 142 140 139 137 7782 7782 7786 742 7744 7714 779	Mike Krzyzewski, Duke Dean Smith, North Car John Wooden, UCLA Bob Knight, Indiana, Te Lute Olson, Iowa, Arizu Roy Williams, Kansa: Denny Crum, Louisville Jim Boeheim, Syracus Jim Calhoun, Northeas Eddie Sutton, Arkansa ACTIVE NCAA TOUI Lum 10 games) Mike Krzyzewski, Duke Rick Pitino, Louisville (Tom Izzo, Michigan Sta Roy Williams, North Steve Fisher, San Dieg Jim Calhoun, Connect Tubby Smith, Kentuck, Gary Williams, Marylar	exas Tech cona s, North Carolina e estern, Connecticut s, Kentucky, Oklahoma State  RNAMENT WINNING PER e (68-19) 31-10) ate (23-8) Carolina (42-16) go State (10-4) icut (39-16) y (28-12) nd (26-13)	
655 177 151 151 121 142 140 339 337 7782 756 742 <b>724</b> 714 700 667 667	Mike Krzyzewski, Duke Dean Smith, North Car John Wooden, UCLA Bob Knight, Indiana, Te Lute Olson, Iowa, Arizo Roy Williams, Kansa: Denny Crum, Louisville Jim Boeheim, Syracus Jim Calhoun, Northeas Eddie Sutton, Arkansa ACTIVE NCAA TOUI 10 games) Mike Krzyzewski, Duke Rick Pitino, Louisville (Tom Izzo, Michigan Staroy Williams, North Steve Fisher, San Dieg Jim Calhoun, Connect Tubby Smith, Kentuck Gary Williams, Marylar Bruce Weber, Illinois (**)	exas Tech ona s, North Carolina e estern, Connecticut s, Kentucky, Oklahoma State  RNAMENT WINNING PER e (68-19) 31-10) ate (23-8) Carolina (42-16) go State (10-4) icut (39-16) y (28-12) ind (26-13) 10-5)	
655 477 45 45 42 42 40 39 37 7782 756 742 724 714 709 700	Mike Krzyzewski, Duke Dean Smith, North Car John Wooden, UCLA Bob Knight, Indiana, Te Lute Olson, Iowa, Arizu Roy Williams, Kansa: Denny Crum, Louisville Jim Boeheim, Syracus Jim Calhoun, Northeas Eddie Sutton, Arkansa ACTIVE NCAA TOUI Lum 10 games) Mike Krzyzewski, Duke Rick Pitino, Louisville (Tom Izzo, Michigan Sta Roy Williams, North Steve Fisher, San Dieg Jim Calhoun, Connect Tubby Smith, Kentuck, Gary Williams, Marylar	exas Tech ona s, North Carolina e estern, Connecticut s, Kentucky, Oklahoma State  RNAMENT WINNING PER e (68-19) 31-10) ate (23-8) Carolina (42-16) go State (10-4) icut (39-16) y (28-12) ind (26-13) 10-5)	
655 17 15 15 15 12 12 12 12 10 10 10 10 10 10 10 10 10 10	Mike Krzyzewski, Duke Dean Smith, North Car John Wooden, UCLA Bob Knight, Indiana, Te Lute Olson, Iowa, Arize Roy Williams, Kansa: Denny Crum, Louisville Jim Boeheim, Syracus Jim Calhoun, Northeas Eddie Sutton, Arkansa: ACTIVE NCAA TOUI 10 games) Mike Krzyzewski, Duke Rick Pitino, Louisville (Tom Izzo, Michigan Star Roy Williams, North Steve Fisher, San Dieg Jim Calhoun, Connect Tubby Smith, Kentucky Gary Williams, Maryla Bruce Weber, Illinois (Bob Knight, Texas Tec	exas Tech cona s, North Carolina e estern, Connecticut s, Kentucky, Oklahoma State  RNAMENT WINNING PER e (68-19) (31-10) ate (23-8) Carolina (42-16) go State (10-4) icut (39-16) y (28-12) nd (26-13) 10-5) h (45-24)	
655 147 15 15 15 16 17 18 18 18 18 18 18 18 18 18 18	Mike Krzyzewski, Duke Dean Smith, North Car John Wooden, UCLA Bob Knight, Indiana, Te Lute Olson, Iowa, Arize Roy Williams, Kansa: Denny Crum, Louisville Jim Boeheim, Syracus Jim Calhoun, Northeas Eddie Sutton, Arkansa ACTIVE NCAA TOUI am 10 games) Mike Krzyzewski, Duke Rick Pitino, Louisville (Tom Izzo, Michigan St. Roy Williams, North Steve Fisher, San Dieg Jim Calhoun, Connect Tubby Smith, Kentuck, Gary Williams, Marylar Bruce Weber, Illinois (Bob Knight, Texas Tec	exas Tech ona s, North Carolina e estern, Connecticut s, Kentucky, Oklahoma State  RNAMENT WINNING PER e (68-19) 31-10) ate (23-8) Carolina (42-16) go State (10-4) icut (39-16) y (28-12) ind (26-13) 10-5)	
655 17 15 15 16 17 18 19 19 19 19 19 19 19 19 19 19	Mike Krzyzewski, Duke Dean Smith, North Cal John Wooden, UCLA Bob Knight, Indiana, Tc Lute Olson, Iowa, Arize Roy Williams, Kansa: Denny Crum, Louisville Jim Boeheim, Syracus Jim Calhoun, Northeas Eddie Sutton, Arkansa  ACTIVE NCAA TOUI Tum 10 games) Mike Krzyzewski, Duke Rick Pitino, Louisville ( Tom Izzo, Michigan Ste Roy Williams, Northe Steve Fisher, San Dieg Jim Calhoun, Connect Tubby Smith, Kentucke Gary Williams, Marylar Bruce Weber, Illinois (* Bob Knight, Texas Tec	exas Tech cona s, North Carolina estern, Connecticut s, Kentucky, Oklahoma State  RNAMENT WINNING PER e (68-19) 31-10) ate (23-8) Carolina (42-16) go State (10-4) icut (39-16) y (28-12) and (26-13) 10-5) h (45-24)	
655 147 145 145 142 140 140 140 140 140 140 140 140	Mike Krzyzewski, Duke Dean Smith, North Car John Wooden, UCLA Bob Knight, Indiana, Te Lute Olson, Iowa, Arizu Roy Williams, Kansa: Denny Crum, Louisville Jim Boeheim, Syracus Jim Calhoun, Northeas Eddie Sutton, Arkansa ACTIVE NCAA TOUI 10 games) Mike Krzyzewski, Duke Rick Pitino, Louisville (Tom Izzo, Michigan Strang Williams, North Steve Fisher, San Dieg Jim Calhoun, Connect Tubby Smith, Kentuck Gary Williams, Marylar Bruce Weber, Illinois (Bob Knight, Texas Tec	exas Tech ona s, North Carolina e estern, Connecticut s, Kentucky, Oklahoma State  RNAMENT WINNING PER e (68-19) 31-10) ate (23-8) Carolina (42-16) go State (10-4) icut (39-16) y (28-12) and (26-13) 10-5) h (45-24)  FOUR APPEARANCES	
655 177 158 159 169 178 178 178 178 178 178 178 178	Mike Krzyzewski, Duke Dean Smith, North Car John Wooden, UCLA Bob Knight, Indiana, Te Lute Olson, Iowa, Arize Roy Williams, Kansa: Denny Crum, Louisville Jim Boeheim, Syracus Jim Calhoun, Northeas Eddie Sutton, Arkansa  **Particle Network (Archive)**  **ACTIVE NCAA TOUI Um 10 games)**  Mike Krzyzewski, Duke Rick Pitino, Louisville (Tom Izzo, Michigan Star Roy Williams, North Cal Steve Fisher, San Dieg Jim Calhoun, Connect Tubby Smith, Kentucky Gary Williams, Marylar Bruce Weber, Illinois (Bob Knight, Texas Tector FINAL John Wooden, UCLA Dean Smith, North Cal Mike Krzyzewski, Duke Mooden, UCLA Dean Smith, North Cal Mike Krzyzewski, Duke Roy Williams, Marylar Dean Smith, North Cal Mike Krzyzewski, Duke Roy Williams, Morth Cal Mike Roy Williams, Morth Cal Mike Krzyzewski, Duke Roy Williams, Morth	exas Tech cona s, North Carolina e estern, Connecticut s, Kentucky, Oklahoma State  RNAMENT WINNING PER e (68-19) (31-10) ate (23-8) Carolina (42-16) go State (10-4) icut (39-16) y (28-12) nd (26-13) 10-5) h (45-24)  FOUR APPEARANCES rolina	
655 147 145 145 142 140 140 140 140 140 140 140 140	Mike Krzyzewski, Duke Dean Smith, North Car John Wooden, UCLA Bob Knight, Indiana, Te Lute Olson, Iowa, Arize Roy Williams, Kansa: Denny Crum, Louisville Jim Boeheim, Syracus Jim Calhoun, Northeas Eddie Sutton, Arkansa ACTIVE NCAA TOUI arm 10 games) Mike Krzyzewski, Duke Rick Pitino, Louisville (Tom Izzo, Michigan Staro) Kong Williams, North Steve Fisher, San Dieg Jim Calhoun, Connect Tubby Smith, Kentucky Gary Williams, Marylogary Williams, W	exas Tech cona s, North Carolina e estern, Connecticut s, Kentucky, Oklahoma State  RNAMENT WINNING PER e (68-19) (31-10) ate (23-8) Carolina (42-16) go State (10-4) icut (39-16) y (28-12) h (45-24)  FOUR APPEARANCES rolina	
655 147 15 15 16 16 17 18 18 18 18 18 18 18 18 18 18	Mike Krzyzewski, Duke Dean Smith, North Cal John Wooden, UCLA Bob Knight, Indiana, Te Lute Olson, Iowa, Arize Roy Williams, Kansa: Denny Crum, Louisville Jim Boeheim, Syracus Jim Calhoun, Northeas Eddie Sutton, Arkansa ACTIVE NCAA TOUI Um 10 games) Mike Krzyzewski, Duke Rick Pitino, Louisville (Tom Izzo, Michigan Stander Frank Connect Tubby Smith, Kentuck, Gary Williams, Morth Oston Steve Fisher, San Dieg Jim Calhoun, Connect Tubby Smith, Kentuck, Gary Williams, Marylar Bruce Weber, Illinois (Bob Knight, Texas Tec Mike Krzyzewski, Duke Denny Crum, Louisville Adolph Rupp, Kentuck, John Wooden, UCLA Dean Smith, North Called Denny Crum, Louisville Adolph Rupp, Kentuck, John Wooden, Ucus Denny Crum, Louisville Adolph Rupp, Kentuck	exas Tech cona s, North Carolina e estern, Connecticut s, Kentucky, Oklahoma State  RNAMENT WINNING PER e (68-19) (31-10) ate (23-8) Carolina (42-16) go State (10-4) icut (39-16) y (28-12) nd (26-13) 10-5) h (45-24)  FOUR APPEARANCES  rolina e e	
655 147 15 15 16 16 17 18 18 18 18 18 18 18 18 18 18	Mike Krzyzewski, Duke Dean Smith, North Car John Wooden, UCLA Bob Knight, Indiana, Te Lute Olson, Iowa, Arizz Roy Williams, Kansas Denny Crum, Louisville Jim Boeheim, Syracus Jim Calhoun, Northeas Eddie Sutton, Arkansa McTIVE NCAA TOUI MINISTER STATE OF THE MENT OF THE	exas Tech cona s, North Carolina e es stern, Connecticut s, Kentucky, Oklahoma State  RNAMENT WINNING PER e (68-19) 31-10) ate (23-8) Carolina (42-16) go State (10-4) icut (39-16) y (28-12) nd (26-13) 10-5) h (45-24)  FOUR APPEARANCES  rolina e e e e y s, North Carolina	
655 477 45 45 42 40 40 39 387 <i>(minim.</i> 7782 7782 7742 7744 7744 7709 6667 6667 6652	Mike Krzyzewski, Duke Dean Smith, North Car John Wooden, UCLA Bob Knight, Indiana, Te Lute Olson, Iowa, Arizu Roy Williams, Kansa: Denny Crum, Louisville Jim Boeheim, Syracus Jim Calhoun, Northeas Eddie Sutton, Arkansa Eddie Sutton, Arkansa ACTIVE NCAA TOUI 10 games) Mike Krzyzewski, Duke Rick Pitino, Louisville (Tom Izzo, Michigan Staro Williams, North Steve Fisher, San Dieg Jim Calhoun, Connect Tubby Smith, Kentuck; Gary Williams, Marylar Bruce Weber, Illinois (Bob Knight, Texas Tec FINAL John Wooden, UCLA Dean Smith, North Car Mike Krzyzewski, Duke Denny Crum, Louisville Adolph Rupp, Kentucks Roy Williams, Kansa: Rick Pitino, Providence	exas Tech cona s, North Carolina e es stern, Connecticut s, Kentucky, Oklahoma State  RNAMENT WINNING PER e (68-19) 31-10) ate (23-8) Carolina (42-16) go State (10-4) icut (39-16) y (28-12) nd (26-13) 10-5) h (45-24)  FOUR APPEARANCES  rolina e e e e y s, North Carolina	
655 177 158 159 169 178 178 178 178 178 178 178 178	Mike Krzyzewski, Duke Dean Smith, North Car John Wooden, UCLA Bob Knight, Indiana, Te Lute Olson, Iowa, Arize Roy Williams, Kansa: Denny Crum, Louisville Jim Boeheim, Syracus Jim Calhoun, Northeas Eddie Sutton, Arkansa Eddie Sutton, Arkansa ACTIVE NCAA TOUI 10 games) Mike Krzyzewski, Duke Rick Pitino, Louisville (Tom Izzo, Michigan Strang Williams, North Steve Fisher, San Dieg Jim Calhoun, Connect Tubby Smith, Kentuck Gary Williams, Marylat Bruce Weber, Illinois (Bob Knight, Texas Tec FINAL John Wooden, UCLA Dean Smith, North Car Mike Krzyzewski, Duke Denny Crum, Louisville Adolph Rupp, Kentuck Roy Williams, Kansar Rick Pitino, Providence Bob Knight, Indiana	exas Tech cona s, North Carolina e es stern, Connecticut s, Kentucky, Oklahoma State  RNAMENT WINNING PER e (68-19) 31-10) ate (23-8) Carolina (42-16) go State (10-4) icut (39-16) y (28-12) nd (26-13) 10-5) h (45-24)  FOUR APPEARANCES  rolina e e e e y s, North Carolina	
655 477 45 45 42 40 40 39 387 <i>(minim.</i> 7782 7782 7742 7744 7744 7709 6667 6667 6652	Mike Krzyzewski, Duke Dean Smith, North Car John Wooden, UCLA Bob Knight, Indiana, Te Lute Olson, Iowa, Arizu Roy Williams, Kansa: Denny Crum, Louisville Jim Boeheim, Syracus Jim Calhoun, Northeas Eddie Sutton, Arkansa Eddie Sutton, Arkansa ACTIVE NCAA TOUI 10 games) Mike Krzyzewski, Duke Rick Pitino, Louisville (Tom Izzo, Michigan Staro Williams, North Steve Fisher, San Dieg Jim Calhoun, Connect Tubby Smith, Kentuck; Gary Williams, Marylar Bruce Weber, Illinois (Bob Knight, Texas Tec FINAL John Wooden, UCLA Dean Smith, North Car Mike Krzyzewski, Duke Denny Crum, Louisville Adolph Rupp, Kentucks Roy Williams, Kansa: Rick Pitino, Providence	exas Tech cona s, North Carolina e estern, Connecticut s, Kentucky, Oklahoma State  RNAMENT WINNING PER e (68-19) (31-10) ate (23-8) Carolina (42-16) go State (10-4) icut (39-16) y (28-12) nd (26-13) 10-5) h (45-24)  FOUR APPEARANCES rolina e e e y s, North Carolina e, Kentucky, Louisville	

these Tar Heels be where they are today? ... The more you stare at the ACC standings, you just can't name a more impressive coaching job than the one by Roy Williams."

"In my mind, he's done an amazing job," said ESPN's Dick Vitale. "To think what he's done there after losing so much from last year's team, it just blows my mind."

To Williams, it was one of the most enjoyable years of his career.

"I love this team," he said after the 2006 NCAA Tournament. "They've accomplished things that maybe people didn't think they could. But they were an unbelievable group of kids that took me for a great ride and I feel fortunate to have coached them."

The 1972 Carolina graduate has the highest winning percentage in the nation among active coaches with 10 years experience and the fourth highest in history, having led his teams to a 493-124 record, a victory rate of 79.9 percent. Williams needs seven wins to reach 500, a mark at which he would arrive in his 19th season, sooner than any other coach in history (Jerry Tarkanian got to 500 in his 20th


season).

"He's really a bright man," says Dean Smith. "He has the whole package of what you want as a college head coach. You want somebody who knows basketball, can judge talent, is a competent leader and can teach it in practice, makes good decisions in the game, is highly organized, and also is honest in recruiting.

"He's like Tiger Woods in golf – they have the whole package," Smith adds. "I don't know anyone else who does. I certainly consider him to be the best college coach in the country."

Williams is in his fourth year as Carolina's head coach and 19th as a college head coach. He took over the Tar Heel program on April 14, 2003, after leading the University of Kansas to the NCAA championship game in his 15th year in Lawrence.

"Roy Williams is one of the select few of the greatest coaches in the entire game of basketball," says Bill Walton, NBA Hall of Fame player and TV analyst. "His move to North Carolina ensures for the foreseeable future excellence both



4-Time NCAA Champs

on and off the court. The championships will now fall time after time to Chapel Hill. More importantly Coach Williams' impact on young people's lives throughout this great land will change the course of history. We love Coach Williams and admire and respect everything that he does – except for the fact that he's not coaching at UCLA."

Williams led the Tar Heels to their fourth NCAA championship as UNC defeated the Illini, 75-70, on April 4, 2005. May scored 26 points and had 10 rebounds in the finale, one of 13 double-doubles in his last 16 games.

"Coach Williams allowed me to be successful – he put me in positions to be successful," says May. "He pulled out my strengths, hid my weaknesses and taught me how to run the floor. I never wanted to run until I came here, now I love it."

The 2005 national championship capped a season in which the Tar Heels went 33-4, including a 14-2 mark in the ACC. Carolina finished first in the ACC regular-season standings for the first time since 2001 and won the league outright for the first time in 12 years. It was the 10th time Williams led a team to the top of the conference standings.

Carolina went 15-0 at home – Williams' seventh unbeaten home record. The Tar Heels won the Maui Invitational by an average of 21 points per game; led the nation in scoring average, scoring margin and assists; scored 100 or more points six times and 90 or more points on 16 occasions; went 9-3 against ranked teams; and became the third team in history to lead the nation in scoring and win the NCAA championship.

Carolina's fast-paced attack averaged 88.0 points per game, the 15th time his teams have topped 80 points per game.

"We all wanted to win for the seniors, but I especially wanted a national championship for Coach Williams," May said. "He's a great person and a great coach and I wanted to be on his first national championship team. I know he's going to win more, but we can al-

ways say we were on his first."

Assistant coach C.B. McGrath and May were the first to congratulate Williams for a title that was cheered across the basketball world because of the respect he has earned across the game.

"C.B. grabbed me, and it was a great hug," recalls Williams. "Then here comes Sean. A hundred million dollars I would give up before I would forget that memory, that big, smelly, sweaty rascal coming and hugging my neck, and saying how happy he was. Money can't buy that kind of feeling."

Williams takes great pride in his teams playing unselfish basketball, taking the best shots available, hitting the boards and playing tenacious, man-to-man defense. The 2005 Tar Heels exhibited all of those traits.

To wit: five different players averaged double-figure scoring, despite just one player averaging more than 30 minutes played per game; the Tar Heels averaged 19.1 assists per game; UNC shot 50 percent or better from the floor 20 times (and won all 20 games) and held the opposition to less than 40 percent shooting 20 times; the Tar Heels went 28-1 in games in which they out-rebounded the opponents; and Carolina held Michigan State and Illinois under 40 percent shooting from the floor in three of four halves played at the Final Four.

"Winning the national championship means all the preparation we had done to get to that point paid off," said McCants. "You sit back and think, all the things we did in practice every day were perfect for us. You have to commend a coach

to understand that – he just designed something perfect for a bunch of players who had never won anything and for us to do everything that we've done in this short period of time is amazing."

Williams, whose teams are 241-23 at home (.913), has established himself as one of the top coaches and premier program builders in America. He is one of the most respected men in college basketball among coaches, players, parents, administrators and media. It was evident by the number of well-wishes, congratulatory calls and letters Williams received before and after winning the national championship, including countless numbers from former Kansas players and parents.

"He just wants what is best for his players and he does whatever he

ROY WILLIAMS YEAR-BY-YEAR											
AS A HEAD COACH											
		Ove	rall		Big	8/12		Big 8/12	NCAA	AP	Coaches
Year	School	W	L	Pct.	w	L	Finish	Tournament	Tournament	Poll	Poll
1988-89	Kansas	19	12	.613	6	8	6th	1st Round		NR	NR
1989-90	Kansas	30	5	.857	11	3	T-2nd	Semifinals	2nd Round	5	5
1990-91	Kansas	27	8	.771	10	4	T-1st	Semifinals	Final Four, 2nd	12	12
1991-92	Kansas	27	5	.844	11	3	1st	Champions	2nd Round	2	2
1992-93	Kansas	29	7	.806	11	3	1st	Semifinals	Final Four, T-3rd	9	8
1993-94	Kansas	27	8	.771	9	5	3rd	Semifinals	Sweet 16	13	12
1994-95	Kansas	25	6	.808	11	3	1st	Semifinals	Sweet 16	5	10
1995-96	Kansas	29	5	.853	12	2	1st	Finals	Final Eight	4	5
1996-97	Kansas	34	2	.944	15	1	1st	Champions	Sweet 16	1	5
1997-98	Kansas	35	4	.897	15	1	1st	Champions	2nd Round	2	8
1998-99	Kansas	23	10	.697	11	5	T-2nd	Champions	2nd Round	22	23
1999-00	Kansas	24	10	.706	11	5	5th	Semifinals	2nd Round	NR	NR
2000-01	Kansas	26	7	.788	12	4	T-2nd	Semifinals	Sweet 16	12	7
2001-02	Kansas	33	4	.892	16	0	1st	Finals	Final Four, T-3rd	2	2
2002-03	Kansas	30	8	.789	14	2	1st	Semifinals	Final Four, 2nd	6	2
202 CO . Telescope CO C . TOO . T. E . TOO . CO. CO. CO. CO. C.											
		Ove	rall		ACC	3		ACC	NCAA	AP	Coaches
Year	School	W	L	Pct.	W	L	Finish	Tournament	Tournament	Poll	Poll
2003-04	UNC	19	11	.633	8	8	5th	Quarterfinals	2nd Round	18	22
2004-05	UNC	33	4	.892	14	2	1st	Semifinals	Champions	2	1
2005-06	UNC	23	8	.742	12	4	2nd	Semifinals	2nd Round	10	14
	0.1.2		-	•		•					* *
Career	18 seasons	493	124	4 .799							
at Kansas	15 seasons	418		1 .805	175	49					
at UNC	three seasons	75		.765	34	14					
"	11100 00000				٠.	• •					
					AS A	NA	SSISTA	NT COACH			
		Ove	rall		ACC		••••	ACC	NCAA	AP	Coaches
Year	School	W	L	Pct.	W	L	Finish	Tournament	Tournament	Poll	Poll
1978-79	UNC	23	6	.793	9	3	T-1st	Champions	1st Round	9	3
1979-80	UNC	21	8	.724	9	5	T-2nd	Semifinals	1st Round	15	15
1980-81	UNC	29	8	.784	10	4	2nd	Champions	Final Four, 2nd	6	6
1981-82	UNC	32	2	.941	12	2	T-1st	Champions	Champions	1	1
1982-83	UNC	28	8	.778	12	2	T-1st	Semifinals	Final Eight	8	8
1983-84	UNC	28	3	.903	14	0	1st	Semifinals	2nd Round	1	1
1984-85	UNC	27	9	.750	9	5	T-1st	Finals	Final Eight	<del></del>	7
1985-86	UNC	28	6	.824	10	4	3rd	Quarterfinals	Sweet 16	8	8
1986-87	UNC	32	4	.889	14	0	1st	Finals	Final Eight	2	3
1987-88	UNC	27	7	.794	11	3	1st	Finals	Final Eight	7	8
Totals	10 seasons	275		.818	110		151	FIIIaio	Fillal Light		
Totals	10 56450115	215	01	.010	110	20					



can to help them," point guard Quentin Thomas told the Associated Press last year. "He's been patient with me and supportive of me, and that's helped me in the long run."

He has led Kansas and Carolina to 17 consecutive NCAA Tournament appearances, the second-longest active streak in the country and the third longest in NCAA Tournament history. Only Smith (23 years in a row) and Lute Olson (22) have longer NCAA Tournament streaks.

"I know so much more about basketball now than I did a year ago," said Marvin Williams, who was the 2005 ACC Rookie of the Year and the second pick in the 2005 NBA Draft. "Coach Williams has so much knowledge about the game it is unbelievable. He is a great coach and he loves to teach. He's taught me so much about basketball since last year, especially the little things. I didn't know little things made that big of a difference in a basketball game."

Williams has taken five teams to the Final Four, including 1991, 1993, 2002 and 2003 at Kansas and

ROY WILLIAMS' MILESTONE WINS										
Win	Date	Score, Opponent	Note							
1	11/25/88	94-81, Alaska-Anchorage	First win as college head coach							
75	3/23/91	93-81, Arkansas	Advances to first Final Four							
76	3/30/91	79-73, North Carolina	Advances to national championship game							
100	3/13/92	84-66, Colorado	100th win in 129 games							
102	3/15/92	66-57, Oklahoma State	First Big 8 Tournament championship							
132	3/27/93	83-77, Indiana	Beats No. 1 ranked Hoosiers to reach 2nd Final Four							
200	1/28/96	88-73, Nebraska	8th-fastest ever to 200 wins							
285	11/21/98	91-67, Fort Hays State	Last of school-record 62 straight home wins							
300	2/20/99	60-50, Oklahoma	Tied for 3rd-fastest to 300 behind Bee, Rupp							
304	3/7/99	53-47, Oklahoma State	Third straight Big 12 Tournament title							
388	3/24/02	104-86, Oregon	Returns Kansas to Final Four							
400	1/15/03	98-70, Wyoming	4th fastest to 400 wins							
417	3/29/03	78-75, Arizona	Earns second straight trip to Final Four							
418	4/5/03	94-61, Marquette	Last win at Kansas, advances to national title game							
419	11/22/03	90-64, Old Dominion	First win as head coach at North Carolina							
463	3/6/05	75-73, Duke	Clinches outright ACC regular-season title							
468	3/27/05	88-82, Wisconsin	Wins NCAA Syracuse Regional, 5th Final Four							
470	4/4/05	75-70, Illinois	Beats No. 1-ranked Illinois for NCAA championship							

Overall Record: 493-124 Conference Record: 209-63 Home Record: 241-23 Against Ranked Teams: 89-65 Against No. 1-Ranked Teams: 6-4 In Conference Tournament: 26-14 In NCAA Tournament: 42-16 In Overtime: 11-11

2005 at Carolina. He is the 12th coach to lead two schools to the Final Four and the third (with Larry Brown and Frank McGuire) to direct two schools to the championship game.

"I have so much respect for him and I am so glad that he's our coach," says former Tar Heel All-America and NBA All-Star Jerry Stackhouse. "I really feel with him the tradition that we all felt when I played here. He has a discipline he learned from Coach Smith and that discipline is back here now. That's why we were able to have success [in 2005] and win the national championship."

The 56-year-old Williams is tied

for sixth all-time in NCAA Tournament wins with 42 and has an NCAA postseason win percentage of .724, fourth-best among active coaches. Six of his teams have been seeded No. 1 in a region in NCAA play.

"I always thought if Coach Williams came back to Carolina he was going to get us a national championship," says George Lynch, captain of the 1993 NCAA champions and a 13-year NBA veteran. "He has a great personality and he's fair to his players. He tells them like it is. He came back and got guys to play the right way and come together as a team."

Williams has coached a team to

30 or more wins six times, which equals the second-most in NCAA history. He has won 20 or more games 16 times in 18 years (winning 19 in his first seasons at Kansas and Carolina), including 14 straight seasons at Kansas, a streak that equaled the third longest in NCAA history.

"Coach Williams is a great coach," says Jackie Manuel, who twice earned ACC All-Defensive Team honors. "He's going to teach you the fundamentals of the game

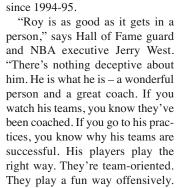
and off the court he cares about his kids. He wants the best for his kids. He's going to push you; he's trying to bring the best out of you. If I have a son, I would definitely let him play for Coach Williams."

In 2003-04, Williams led the Tar Heels to a 19-11 record, with a win over No. 1-ranked and eventual national champion Connecticut. Carolina returned to the NCAA Tournament for the first time in three years and beat Air Force in the opening round before falling to Texas, 78-75. Carolina averaged 80.2 points per game, an increase of 10.0 points from the previous year and UNC's highest scoring average



2006-07 CAROLINA BASKETBALL

J.D. Lyon J



They're aggressive. He changes de-

fenses. He does it all. He's just a


wonderful coach."

"What separates the good coaches from the great coaches is consistency," says Carolina's all-time leading scorer Phil Ford, an assistant coach with the New York Knicks. "If you are consistently going deep in the NCAA Tournament and having successful seasons year after year with different talent and abilities, that's what separates the good from the great. His track record is one of being consistently good for a long time."

Williams secured his 400th win on Jan. 15, 2003, when Kansas defeated Wyoming, 98-70. He was the third-fastest coach in history to reach 300 wins and fourth fastest to 400. He has won more games than any coach after eight, nine, 10, 11, 12, 13, 14, 15, 16, 17 and 18 seasons as a head coach. He is the second-winningest Jayhawk coach in history behind Smith's college coach, Phog Allen.

"We used to have Dean Smith, who was the best coach in the country," says former Tar Heel head coach Bill Guthridge, who was an assistant at UNC with Williams. "Now we have Roy Williams, who I think is the best coach in the country. He's people-oriented. When he was an assistant here, I know the players really respected and liked him. That was obviously the case at Kansas as well. Those guys played their hearts out for him."

Williams spent 10 seasons as an assistant coach under Smith at Carolina. From 1978-88, he helped coach such Tar Heel standouts as Mike O'Koren, Al Wood, James Worthy, Sam Perkins, Matt Doherty, Michael Jordan, Brad Daugherty, Kenny Smith, Joe Wolf, Steve



Hale, Jeff Lebo, J.R. Reid and Scott Williams.

"I truly learned a lot from Coach Williams when I was at North Carolina," says Michael Jordan. "I consider Roy not only to be a great coach, but a good friend. I know that the Tar Heels are in good hands with Coach Williams."

The Tar Heels played in the NCAA Tournament in each of Williams' 10 seasons. Carolina won the NCAA title in 1982, finished second in 1981 and won or shared six Atlantic Coast Conference regular-season titles and three ACC Tournament championships (1979, 1981, 1982).

"When I think of him, I think of his honesty, integrity and tremendous work ethic," says Daugherty, a five-time NBA All-Star with the Cleveland Cavaliers. "He is a classy, classy individual. But he is also one of the toughest people I have ever met in my life. No one is tougher than Roy Williams, but he is fair. That's why the kids love him so much. When you have played four years for him he will be a friend for life and you will be a better man, and appreciate every ounce

of the experience when you are gone.


"If I had to go to war, I'd grab him for my foxhole without question."

Combining his 10 seasons as an assistant at Carolina and 18 years as head coach, Williams has been part of 768 wins and just 185 defeats.

Williams was named head coach at Kansas on July 8, 1988, replacing another former Tar Heel, Larry Brown. The pair teamed together to coach Team USA to a bronze medal at the 2004 Summer Olympics in Athens, Greece.

"He's as good a coach as our sport has," says Brown. "If you ask people around the country, they'll say there's no better college coach than Roy Williams."

In addition to his 2006 national coaching honors, he earned National Coach of the Year honors at Kansas in 1990, 1991, 1992 and 1997 and was Big Eight/Big 12 Coach of the Year seven times (1990, 1992, 1995, 1996, 1997, 2002 and 2003). The New York Athletic Club presented him with its National Coach of the Year award in 2005. He received the



Rick Calloway, 1990 Kevin Pritchard, 1990 Mark Randall, 1991 Adonis Jordan, 1993 Rex Walters, 1993 Darrin Hancock, 1994 Greg Ostertag, 1995 \*Scot Pollard 1997 \*Jacque Vaughn, 1997 \*Raef LaFrentz, 1998 \*Paul Pierce, 1998 Ryan Robertson, 1999 Eric Chenowith, 2001 \*Drew Gooden, 2002 \*Nick Collison, 2003 \*Kirk Hinrich, 2003 \*Marvin Williams, 2005 \*Raymond Felton, 2005 \*Sean May, 2005 \*Rashad McCants, 2005 \*David Noel, 2006 \*indicates active NBA player

#### 1st-Round NBA Draft Picks under Roy Williams

Mark Randall, 1991
Rex Walters, 1993
Greg Ostertag, 1995
Scot Pollard, 1997
Jacque Vaughn, 1997
Raef LaFrentz, 1998
Paul Pierce, 1998
Drew Gooden, 2002
Kirk Hinrich, 2003
Nick Collison, 2003
Marvin Williams, 2005
Raymond Felton, 2005
Sean May, 2005
Rashad McCants, 2005

John R. Wooden Legends of Coaching Award in 2003 from the Los Angeles Athletic Club. Other recipients of the Wooden Coaching Award include Smith, Mike Krzyzewski, Olson, Denny Crum, Mike Montgomery, Jim Calhoun and Jim Boeheim.

Williams coached a number of the finest Kansas players in history, including Mark Randall, Adonis Jordan, Rex Walters, Greg Ostertag, Scot Pollard, Jacque Vaughn, Raef LaFrentz, Paul Pierce, Drew Gooden, Nick Collison and Kirk Hinrich.

The Jayhawks went 94-18 in conference play over his last seven years and averaged 27.9 wins per season with a high of 35 in 1997-98. He also won 30 in 1989-90, 34 in 1996-97, 33 in 2001-02 and 30 in 2002-03.

He led Kansas to the Final Four in 1991, 1993, 2002 and 2003. The Jayhawks reached the Sweet 16 nine times and the Final Eight on five occasions.

"He's the best coach in college



basketball," says 1998 National Player of the Year Antawn Jamison. "He reminds me a lot of Coach Smith. Not just in terms of basketball, but as far as knowing the importance of having good people, caring about making sure they are successful after basketball. He'll have a big influence over every player that comes through the program, preparing them for life. That's what it's all about. It's not just about being a coach, but being like a father figure."

Kansas went 30-8 in 2002-03, his final year in Lawrence. Led by Collison, the NABC National Player of the Year, and Hinrich, another All-America, the Jayhawks beat Duke, Arizona and Marquette en route to the national championship game. It was KU's first back-to-back appearance in the Final Four since 1952-53.

"Roy is as good as there is," says Connecticut head coach Jim Calhoun. "He's a terrific coach and a terrific person. He has taken Dean's system, which was the best, and incorporated it into his own...He gets a lot from his kids. Roy is a first ballot, Hall of Fame coach, and a first-ballot nice guy."

Kansas won nine regular-season conference championships over his last 13 years. In seven years of Big 12 Conference play, his teams went 94-18, capturing the regular-season title in 1997, 1998, 2002 and 2003 and the postseason tournament crown in 1997, 1998 and 1999. In 2001-02, KU became the first Big 12 team to go 16-0 in league play. From 1995-98, Kansas was a combined 123-17 - an average of 30.8 wins per season.

He was hired just months after the Danny Manning-led Jayhawks won the 1988 NCAA championship. Weeks after taking the position, KU was placed on probation for violations that took place prior to his arrival.

Williams' teams went 201-17 (.922) in Allen Fieldhouse, and won 62 consecutive games in Allen from February 1994 to December 1998.

Kansas was a regular in the Associated Press Top 25 from 1991 to 1999, placing in the AP poll for 145 consecutive weeks. Williams' teams were ranked in the Top 10 in 194 AP polls since 1990.

Coaching Staff

Williams had Kansas in the AP Top 25 in 242 of 268 weekly polls. Kansas reached the No. 1 ranking in the country in six different seasons and was ranked at least No. 2 in the nation in 11 of the 15 seasons. The Tar Heels finished the 2004-05 season ranked No. 1 in the coaches' poll and No. 2 in the Associated Press poll. Last year, the Tar Heels began the year out of the Top 25, but finished the year ranked No. 10. That was the 11th time in 18 years his teams finished in the Top 10 in the AP poll.

Williams has coached 21 players to first-team all-conference honors. including four Tar Heels in the past three years. McCants was the ACC's leading vote getter in 2003-04, May and Felton were selected in 2004-05 and freshman Tyler Hansbrough was a unanimous selection in 2005-06. Hansbrough became the first freshman in league history to be unanimously selected to the All-ACC team. He also won ACC Rookie of the Year honors. the sixth time one of Williams's players has won conference rookieof-the-year honors.

Five Jayhawks won conference player of the year honors and May was named the 2005 ACC Male Athlete of the Year.

Hansbrough became the first UNC freshman to ever earn firstteam All-America honors after leading the Tar Heels in scoring, rebounding, field goal percentage and steals. It was the ninth first-team selection by one of Williams's players and it marked the second straight year that Carolina's top inside threat earned first-team All-America honors (May in 2005).

Two players - Gooden and Collison – were voted the best player in the country by the NABC. He coached four KU players to consensus first-team All-America honors LaFrentz in 1997 and 1998. Pierce in 1998, Gooden in 2002 and Collison in 2003.

"I was just coming (to Kansas) to play basketball for a man I knew I could trust and a man I hoped would make my dreams a reality," said LaFrentz, a two-time Big 12 Player of the Year. "Thanks to Coach Williams for doing that.

**ROY WILLIAMS** Pevton Williams Thanks him for always being there, for always being an example for every player who has come into his program and, most importantly, thanks for being a friend." Fourteen of his players have been selected in the first round of the NBA Draft, including the four Tar Heels who were selected in the first 14 picks in the 2005 draft: Randall (1991), Walters (1993), Ostertag (1995), Pollard (1997), Vaughn (1997), LaFrentz (1998), Pierce (1998), Gooden (2002), Hinrich (2003), Collison (2003), Marvin Williams (2005), Felton (2005), May (2005) and McCants (2005). Kansas led the nation in field

goal percentage and scoring in 2002 and in scoring margin in 2003; held opponents to the lowest field goal percentage in the country in 2001 (37.8 percent); led the nation in winning percentage in 1997 and 2002; shot better than 50 percent from the floor seven times and led the country in field goal percentage in 1990 at 53.3 percent and in 2002 at 50.6 percent; shot a combined 49.4 percent from the floor in 15 seasons; led the nation in assists in 2001 and 2002 and was seventh in the nation in 2003; scored 100 or more points 71 times (once every 13 games); averaged 82.7 points per game in 15 years; averaged 90 or more points in two seasons (92.1 in 1990 and 90.9 in 2002).

Last year, the Tar Heels were fifth in the nation in rebounding and sixth in assists per game.

Academic priority is an important characteristic of Williams' program. Each Carolina senior in his tenure has either received his degree or is on track to do so. Two players - Byron Sanders and Melvin Scott - have earned Academic All-ACC honors.

Three Kansas players were named first-team Academic All-America-Ryan Robertson in 1999, Jacque

Vaughn and Jerod Haase in 1997 and Vaughn in 1996 - and 31 Jayhawks earned first-team academic all-conference honors.

"He will win with class and dignity because that's what the man is about," says Joe Posnanski, who covered the Jayhawks for the Kansas City Star. "He will have the Tar Heels running fast and scoring in bunches, and he will build on the legacy of the man he admires most."

Williams grew up outside of Asheville, N.C., in the small community of Biltmore. He attended T. C. Roberson High School, where he earned letters in basketball and baseball for four seasons. In basketball, playing for Coach Buddy Baldwin, he was named all-county and all-conference for two years (1967 and 1968), all-western North Carolina in 1968 and served as cap-



Grant Halverson







tain in the North Carolina Blue-White All-Star Game.

Much of Williams' coaching style comes from spending so many years observing and then coaching with Smith. Williams played on Carolina's freshman team in 1968-69 under Guthridge.

Williams often sat in on Smith's varsity practice sessions taking notes and furthering his knowledge of the game, notes Williams maintains even today. Williams' practices are intense, instructive and precise.

"Practices are very intense, you get a lot done in a small amount of time," says 2005 Tar Heel tri-captain Jawad Williams. "When you put fun and hard work together, that's very nice. We get a lot more accomplished."

Roy Williams earned two degrees from Carolina — a bachelor's degree in education in 1972 and an M.A.T. in 1973.

In 1973, Williams began his coaching career at Charles D. Owen High School in Swannanoa, N.C. He coached basketball and boys' golf for five years, ninth-grade football for four years and served as athletic director for two years.

He joined Smith's staff as an assistant coach in 1978, adding to his income by traveling all over the state selling basketball team calendars and delivering Smith's weekly TV show to affiliates. While a member of Smith's staff, the Tar Heels went 275-61.

Williams has been active in international circles, as well. The 2004 U.S. Olympic Team assignment was his fourth with USA Basketball. In 1991, Williams worked under P.J. Carlesimo at the World

University Games in Sheffield, England, where the USA won the gold medal. In 1992, he helped coach the United States Olympic Development Team, a squad of eight college all-stars who scrimmaged the first U.S. Olympic Dream Team. In 1993, Williams served as head coach of the USA Under-22 Team in a qualifying tournament in Argentina. He also served as a lecturer and camp director for the West German National Junior Team.

He served on the board of directors of the National Association of Basketball Coaches, and was president in 2001-02. In addition, Williams served on the NCAA basketball rules committee for six years, chairing the committee in 2000-01.

Several of Williams' former staff members have gone on to head coaching positions, including Neil Dougherty (in his fifth year at TCU), Kevin Stallings (in his eighth season at Vanderbilt), Mark Turgeon (in his seventh year at Wichita State), Matt Doherty (formerly at Notre Dame, Carolina and Florida Atlantic, now at SMU), Steve Robinson (formerly at Tulsa and Florida State) and Jerry Green (formerly at Oregon and Tennessee). Jay Price, a manager at Kansas, has been an assistant at Purdue and Illinois.

Williams (born August 1, 1950) and his wife, Wanda, a 1972 Carolina graduate, have a son, Scott, and a daughter, Kimberly, both of

#### **ROY WILLIAMS FAST FACTS**

- ✓ No.1 in the country in win percentage among active coaches with 10 years experience (.799)
- ✓ Fourth all-time in win percentage behind Clair Bee, Adolph Rupp and John Wooden
- ✓ Tied for sixth all-time in Final Four appearances with five
- ✓ Tied for sixth all-time in NCAA Tournament wins with 42
- ✓ Third all-time in consecutive NCAA

  Tournament appearances (17) behind only Dean

  Smith (23) and Lute Olson (22)
- ✓ Only coach to win an NCAA Tournament game in each of the last 17 seasons (ties the all-time NCAA record)
- ✓ Fourth among active coaches in NCAA Tournament win percentage (.724)
- ✓ Third coach in history to lead two schools to the NCAA championship game
- ✓ His teams have been a No. 1 seed in the NCAA Tournament six times
- ✓ Won regular-season conference title 10 times
- ✓ 33 wins in 2005 marked his sixth 30-win season, second most all-time
- ✓ Won 20 or more games 16 times (and 19 or more in all 18 years)
- ✓ Averaged 80 points or more 15 times in 18 years



- ✓ Unbeaten home record seven times
- ✓ Second-winningest coach in Kansas history
- ✓ Has won more games than any coach after eight, nine, 10, 11, 12, 13, 14, 15, 16, 17 and 18 seasons as a head coach
- ✓ One of three UNC coaches (with Frank McGuire and Dean Smith) to win an NCAA title
- ✓ 28-year record as assistant and head coach 768 wins, 185 losses
- ✓ Served as a 2004 United States Olympic Team assistant coach
- ✓ National Coach of the Year in 1990, 1991, 1992, 1997, 2005 and 2006
- ✓ Conference Coach of the Year eight times
- ✓ Received the John Wooden Legends of Coaching Award from the Los Angeles Athletic Club in 2003
- ✓ Home record (at Allen Fieldhouse and Dean E. Smith Center) of 241-23, a win rate of 91.3 percent
- ✓ Teams have been ranked No. 1 in the nation in seven seasons and at least No. 2 in the country in 12 of 18 seasons
- ✓ Has coached two National Players of the Year, nine first-team All-Americas, six conference player or athletes of the year, 21 first-team all-conference players and 33 academic all-conference selections
  - ✓ Has coached 14 first-round NBA Draft picks

# 4-Time NCAA Champs

# ROY WILLIAMS

Jeffrey Camarati

whom reside in Charlotte. The Williams family has contributed \$200,000 to the Carolina Covenant, an initiative at UNC that allows low-income students to attend the University debt free. Roy and Wanda serve as honorary co-chairs of a \$10 million campaign to endow the program.

Scott earned a business degree from UNC and played point guard under Bill Guthridge on the basketball team in 1997-98 and 1998-99. He and his wife, Katie (Wolford), were married in August 2005. Katie is a 2001 Carolina graduate and former cheerleader. She earned a doctorate in physical therapy from Boston University. Kimberly is a 2002 Carolina graduate with a degree in English and a former member of the UNC dance team.

### Year-by-Year as a Head Coach

1988-89: Williams turned down several head coaching opportunities while at UNC until the Kansas job opened up in 1988. His first team had only eight scholarship players and was ineligible for postseason play. But the Jayhawks won 13 of their first 14 games, including 11 straight, and finished with a 19-12 record.

1989-90: Kansas won its first 19 games, including all four in the Preseason NIT. The Jayhawks went from being unranked in the preseason poll to No. 1 or No. 2 for 13 consecutive weeks. A 30-5 season and an NCAA Tournament appearance helped earn Williams Big Eight and National Coach of the Year honors.

1990-91: Kansas went 10-4 in conference play and earned a share of the Big Eight title. In the NCAA Tournament, Kansas posted victories over New Orleans, Pittsburgh, Indiana and Arkansas to capture the NCAA Southeast Regional and earned a Final Four berth. Playing in front of 47,100 fans at the Indianapolis Hoosier Dome, Williams guided KU to a 79-73 victory over Smith and North Carolina, putting the Jayhawks in the NCAA title game against Duke.

**1991-92:** Kansas went 27-5 and was ranked as high as No. 2 in the national polls. The Jayhawks won



the conference by three full games and beat Oklahoma State in the Big Eight Tournament title game.

1992-93: Kansas won its third straight Big Eight crown – again by three full games – was ranked No. 1 for two weeks and posted a 29-7 record. In the NCAA Tournament, KU defeated Ball State, Brigham Young, California and No. 1-ranked Indiana to win the Midwest Regional en route to the Final Four for the second time in three years. Eventual champion North Carolina beat the Jayhawks in the semifinals. It was the second and final time Williams' and Smith's teams faced each other.

**1993-94:** Kansas won the Preseason NIT for the second time and advanced to the NCAA Sweet 16.

1994-95: Kansas finished 11-3 in the Big Eight to win its fourth league title in five seasons. Impressive non-league wins over No. 1 Massachusetts, No. 2 Connecticut and No. 6 Florida followed to help Kansas earn a No. 1 seed in the Midwest Regional, where KU advanced to the Sweet 16.

1995-96: The Jayhawks closed out the Big Eight by winning their fifth title in six years. Kansas, which also had non-league wins over UCLA, Utah and Indiana, earned a No. 2 seed in the NCAA West Regional, where it advanced to the Elite Eight before losing to

Syracuse.

1996-97: Despite injuries to senior starters Jacque Vaughn, Scot Pollard and Jerod Haase, the Jayhawks established KU records with a 22-0 start and 29 regular-season victories. Kansas won the league by four games with a 15-1 record, then won the first Big 12 postseason tournament title. Kansas concluded the season at 34-2 after losing to eventual NCAA champion Arizona in the Sweet 16.

1997-98: First-team All-Americas Raef LaFrentz and Paul Pierce led Kansas to a school record-tying 35 wins, its second-straight Big 12 crown and Big 12 Tournament title. The Jayhawks, who won the Preseason NIT in November, went 35-4 overall and 15-1 in the Big 12.

1998-99: Led by seniors Ryan Robertson and T.J. Pugh, KU went 23-10 and won its third-straight Big 12 Tournament title. The Jayhawks lost a hard-fought overtime game to Kentucky in the second round of the NCAA Tournament.

1999-00: One of the youngest teams in KU history fought through numerous injuries to compile a 24-10 record. When Nick Collison, Drew Gooden and Kirk Hinrich all appeared in the starting lineup, it marked the first time since the 1982-83 campaign that three freshmen started a game at KU.

2000-01: KU led the nation in

field goal percentage defense and went 26-7, finished second in the Big 12 regular-season race and advanced to the Sweet 16 for the first time since 1997 before bowing to No. 1 seed Illinois.

2001-02: The Jayhawks went 33-4, won the Big 12 with an unprecedented 16-0 record and advanced to the Final Four for the first time since 1993. KU tied a school record by beating nine ranked opponents and set a school record by scoring 100 or more points 12 times. Williams was named Big 12 Coach of the Year and Gooden was named Big 12 Player of the Year and first-team All-America.

2002-03: Kansas went 30-8, including a 14-2 record in the Big 12 that produced Williams' ninth regular-season conference title. Led by Collison, the NABC National Player of the Year, and Hinrich, another All-America, the Jayhawks beat Duke, Arizona and Marquette en route to the national championship game. It was KU's first back-to-back appearance in the Final Four since 1952-53.

2003-04: Carolina went 19-11 and earned a spot in the NCAA Tournament for the first time in three years. The Tar Heels beat No.-1 ranked Connecticut as well as NCAA finalist Georgia Tech and ACC Tournament champion Maryland. Carolina beat Air Force in Denver in the NCAA first round.


2004-05: Carolina went 33-4 and won the ACC regular-season title with a 14-2 record. The Tar Heels beat Oakland, Iowa State, Villanova and Wisconsin to advance to the Final Four. In St. Louis, UNC beat Michigan State and No. 1 Illinois to win the national championship.

2005-06: Carolina went 23-8 and finished second in the ACC with a 12-4 record. UNC went 7-1 in ACC road games, including wins at NC State, Maryland and No. 1 ranked Duke. Tyler Hansbrough became the first freshman to earn first-team All-America honors in UNC history and unanimous All-ACC selection. The Tar Heels were a No. 3 seed in the NCAA Tournament.



# JOE HOLLADAY





Joe Holladay is in his fourth year as an assistant coach with the Tar Heels and his 14th as a member of Roy Williams' coaching staff. He has a combined record of 387-94 (.805) on the bench with Williams.

The Tar Heels won the 2004-05 Atlantic Coast Conference regular-season title and the NCAA championship. It was the seventh time his teams have finished first in the conference race and the third time in four years he was a member of a Final Four squad. The Tar Heels were No. 1 in the nation in scoring, assists and scoring margin, fifth in field goal percentage and eighth in rebounding.

Last year, the Tar Heels posted a pair of Top-10 road wins at Duke and Kentucky and finished second in the ACC, despite having the most inexperienced team in school history. The surprise success earned Williams ACC and national coaching honors.

Holladay came to Carolina prior to the 2003-04 season and helped the Tar Heels return to the NCAA Tournament. UNC improved its scoring production by 10 points from the previous season and knocked off No. 1 ranked and eventual national champion Connecticut

Holladay's responsibilities include recruiting, scouting and day-to-day basketball operations. He

oversees the academic progress of the student-athletes. Byron Sanders and Melvin Scott have earned ACC All-Academic honors.

Including Tar Heels Marvin Williams, Raymond Felton, Sean May and Rashad McCants, 12 of Holladay's players have been selected in the first round of the NBA Draft. Four of his student-athletes earned first-team academic All-America honors and he has coached 26 first-team academic all-conference honorees in the last 11 years.

Holladay joined Williams at the University of Kansas prior to the 1993-94 season after 23 highly successful years as a high school coach, teacher and administrator. The Jayhawks posted a cumulative record of 312-71 (.815), and won six conference regular-season championships and three Big 12 Tournament titles during his tenure. Kansas played in the 2002 and 2003 NCAA Final Fours, including the 2003 national championship game.

At Kansas, Holladay coached National Players of the Year Drew Gooden and Nick Collison and first-team All-Americas Jacque Vaughn, Raef LaFrentz, Paul Pierce and Kirk Hinrich.

Kansas finished the year ranked in the Top 10 in the Associated Press poll six times, including No. 1 in 1997 and No. 2 in 1998 and 2002.

A 1969 University of Oklahoma graduate with a degree in history, Holladay was a standout guard for the Sooners from 1966-69. As a senior, he served as team captain.

Holladay earned a master's degree in

counseling in 1975 from East Central State University in Oklahoma.

He went to Kansas after working 13 years as head coach and eight years as athletics director at Jenks (Okla.) High School. Holladay previously served as a prep coach in the Oklahoma towns of Norman, Bartlesville, Tulsa, and Lindsay.

In 1998, Holladay was inducted into the Oklahoma High School Coaches Association Hall of Fame, and in 2002, he was inducted into the inaugural 20-member group of the Oklahoma Basketball Coaches Association Hall of Fame.

One of his top players at Jenks High School, Steve Hale, played at North Carolina from 1982-86 under then-assistant coach Roy Williams.

Holladay was an outstanding prep baseball player. He was selected by the Chicago White Sox in the Major League Baseball Draft.

Holladay and his wife, Roi, a former schoolteacher, have a daughter,

Heather, who is in television commercial production, and a son, Captain Mathew Holladay, a graduate of the U.S. Military Academy, who served

in Iraq.



- One of the top recruiters and bench coaches in the nation
- Is in his 14th year as a member of Roy Williams' staff
- Born: September 14, 1947
- Education: Oklahoma, 1969; East Central State, 1975 (Master's)
- Playing experience: Oklahoma (1966-69)
- Previous head coaching experience: Jenks (Okla.) HS, 13 seasons; also served as a prep head coach in the Oklahoma towns of Bartlesville, Tulsa and Lindsay
- Previous assistant coaching experience: Kansas (1993-2003)
- Family: Wife Roi; Has a daughter, Heather (34), and a son, Mathew (31)






Jeffrey Camarat



# STEVE ROBINSON



Steve Robinson is in his fourth year as an assistant coach at the University of North Carolina and his 12th as a member of Roy Williams' coaching staff.

Last year, Carolina played three freshmen in the starting lineup for much of the season, but won 23 games and earned a No. 3 seed in the NCAA Tournament. Forward Tyler Hansbrough received unprecedented honors at the national and ACC level for a freshman and Williams was the conference and NCAA Coach of the Year.

In 2004-05, the Tar Heels went 33-4, won the ACC regular-season title and beat the No. 1 ranked team in the nation to win the NCAA championship. Robinson helped coach four players who were selected in the first round of the 2005 NBA Draft, including Final Four MVP Sean May and ACC Rookie of the Year Marvin Williams. Raymond Felton won the Bob Cousy Award as the top point guard in the country.

It was only the second time in NBA history one school had four players chosen in the top 14 selections of one draft.

The Tar Heels averaged 88.0 points per game, the 10th time in as many years that Robinson has teamed with Williams to coach a squad averaging 80 or more points. The Tar Heels were No. 1

in the nation in scoring and assists, fifth in field goal accuracy and seventh in three-point shooting.

In 2003-04, Robinson coached three different Tar Heels who led the ACC in scoring, rebounding and assists. His primary responsibilities include scouting, recruiting and bench coaching. He was recently named one of the top 25 recruiters in college basketball.

Robinson was head coach at the University of Tulsa for two years (1995-97) and at Florida State University for five years (1997-2002).

As head coach at Florida State, he led the Seminoles to the second round of the 1998 NCAA Tournament, becoming the first coach in school history to qualify for the NCAA Tournament in his first season. The Seminoles went 18-14, beat No. 5 -anked Arizona, the defending champions, and upset fifthseeded TCU in the first round of the NCAA Tournament.

Robinson was head coach at Tulsa in 1995-96 and 1996-97. He led the Golden Hurricane to a 46-18 record and back-to-back appearances in the NCAA Tournament. In his first year, Tulsa won 22 games and won the Missouri Valley Tournament for the first time in 10 years. In 1996-97, Tulsa went 24-10 and advanced to the second round of the NCAA Tournament. For his efforts, Robinson was named the Coach of the Year in the WAC Mountain Division. The 24 wins were the second-most in Tulsa history. Robinson coached future NBA players Michael Ruffin and

Shea Seals while at Tulsa.

Robinson has a record of 266-74 (.782) on the bench with Williams.

He was an assistant at Kansas from 1988-95 and in 2002-03, during which the Jayhawks posted a combined record of 214-59. The Jayhawks won five Big Eight Conference regular-season titles and made Final Four appearances in 1991 and 1993. He was the team's academic coordinator; nine players made the Big Eight All-Academic Team and 37 had grade point averages of 3.0 or better.

He coached a number of Kansas standouts, including first-team All-Americas Jacque Vaughn and Raef LaFrentz, All-Big Eight selections Kevin Pritchard, Mark Randall, Adonis Jordan and Rex Walters and Big Eight Newcomer of the Year Jerod Haase.

Before joining Williams in 1988, Robinson spent two years as an assistant coach at Cornell and three seasons at his alma mater, Radford. In 1988, Cornell won the Ivy League title and advanced to the NCAA Tournament for the first time in 35 years.

A native of Roanoke, Va., Robinson graduated from William Fleming High School, and attended Ferrum Junior College, where he played basketball for two seasons. He was one of three student-athletes to receive Radford's first athletic scholarships, and was team captain in 1980 and 1981. He earned his bachelor's degree in health and physical education in 1981 and his master's degree in



#### THE ROBINSON FILE

- Twice has been named one of the top 25 recruiters in the nation
- Duties at UNC include recruiting, scouting and bench coaching
- Has seven years of head coaching experience, including two at Tulsa (1995-97) and five at Florida State (1997-2002)
- Born: October 29, 1957
- Education: Radford, 1981; Radford, 1985 (Master's)
- Playing experience: Ferrum JC (1976-78); Radford (1978-80)
- Previous head coaching experience: Tulsa (1995-97), Florida State (1997-2002)
- Previous assistant coaching experience: Kansas (1988-95; 2002-2003), Cornell (1986-88), Radford (1983-86)
- Family: Wife Lisa; Has two sons, Tarron (18) and Denzel (15), and two daughters, Shauna (27) and Kiaya (14)

counseling in 1985, both from Radford.

He is a member of both the Ferrum Junior College and Radford University Halls of Fame.

Robinson was born Oct. 29, 1957. He and his wife, Lisa, have four children – daughters, Shauna and Kiaya, and sons, Tarron and Denzel.





## **Coaching Staff**

## C.B. McGRATH





C.B. McGrath is in his fourth year at the University of North Carolina and his eighth season as a member of Roy Williams' basketball staff. McGrath played point guard for Williams at Kansas. He was a team captain in 1997-98 and lettered in four seasons.

In addition to his bench duties, McGrath coaches UNC's junior varsity program and oversees the Roy Williams Carolina Basketball Camp, coordinates team video and the high school coaches clinic.

Last year, McGrath helped Williams win ACC and National Coach-of-the-Year honors as the Tar Heels went from unranked in the preseason polls to No. 10 in the nation in the final rankings.

McGrath was an assistant coach for the first time in 2004-05 as the Tar Heels went 33-4, won the ACC regular-season title with a 14-2 record and claimed the 2005 NCAA championship with a 75-70 win over Illinois. Point guard Raymond Felton earned first-team All-ACC and All-NCAA Final Four honors and was the winner of the Bob Cousy Award as the top point guard in the nation.

In his seven years on Williams' staff at Kansas and Carolina, those teams have a combined record of 188-52 and played in three Final Fours.

McGrath earned a scholarship

#### THE McGRATH FILE

- Also served as an assistant coach in 2004-05, an administrative assistant in 2003-04 and Director of Basketball Operations in 2005-06
- · Is the head coach of the Carolina junior varsity team
- Supervises the administrative aspects of the Roy Williams Carolina Basketball Camp
- · Was a member of two NCAA Final Four teams at Kansas
- · Began his career as a walk-on but earned a scholarship prior to his freshman season
- Born: November 21, 1975
- Education: Kansas, 1998; Kansas, 2000 (Master's)
- Playing experience: Kansas, 1994-98
- · Previous coaching experience: Kansas (Administrative Assistant. 1999-2003); North Carolina (Administrative Assistant, 2003-04; Assistant Coach 2004-05)
- Family: Wife Kris: Has twin daughters, Kate and Addison, born in August 2006

prior to the start of his freshman season at Kansas. He was the top reserve behind first-team All-America Jacque Vaughn in 1994-95 and Ryan Robertson as a senior.

During his playing career, the Jayhawks won four Big Eight or Big 12 regular-season championships and the Big 12 Tournament championship in 1997 and 1998. Kansas went 123-17 and was ranked No. 5, 4, 1 and 2 in the nation, respectively, in the final Associated Press polls.

The Jayhawks were a perfect 58-0 at Allen Fieldhouse in McGrath's career.

In 1997-98, McGrath was a tricaptain, along with Raef LaFrentz and Billy Thomas. McGrath also teamed with Greg Ostertag, Scot Pollard and Paul Pierce and roomed with current Tar Heel assistant coach Jerod Haase.

McGrath played in 112 career games, scored 82 points, had 113 assists and 35 steals. He had a better than 2:1 assist to turnover ratio, including 61 assists and just 24 turnovers as a senior. He scored his first basket as a freshman - a three-pointer - at NC State's Reynolds Coliseum.


He was a two-time Academic All-Big 12 selection.

Colin Bryan (C.B.) McGrath was


born Nov. 21, 1975, in Indianapolis, Ind. He is one of 20 members of his family who have attended the University of Kansas.

McGrath attended Topeka West High School, where he earned 13 varsity letters in basketball, cross country, track and golf. He was the Kansas High School Player of the Year in basketball as a senior and placed in the top 10 in the state in cross country and golf.

He earned a B.A. in human biology and a master's degree in education. McGrath's wife, Kris played tennis at KU, where she was the Big 12 Player of the Year. The couple had twin daughters, Kate and Addison, in August 2006.




Jeffrev Camarati





# JEROD HAASE

Robert Crawford



Jerod Haase, a Naismith and Wooden Award candidate while playing shooting guard at the University of Kansas, is in his fourth year at North Carolina and his eighth season as a member of Roy Williams' staff.

Last year, Haase's second as a bench assistant, the Tar Heels 23-8, won at Kentucky and Duke and won seven of eight ACC road games, went 12-4 in the ACC and were a No. 3 seed in the NCAA Tournament. He helped Williams win ACC and National Coach-of-the-Year honors.

Two years ago, Haase helped lead the Tar Heels to a 33-4 record and 2005 NCAA championship.

That was the third Final Four Haase has been part of as a member of Williams' staff. While at Kansas, the Jayhawks played in the 2002 Final Four and the 2003 national championship game.

Kansas and Carolina have combined to win 188 of 217 games (75 percent) in his seven years on Williams' staff.

Haase attended the University of California in 1992-93, and then transferred to Kansas. He helped lead the Jayhawks to three consecutive conference titles and finished his career ranked in the Top 10 among school leaders in assists,



three-point field goals and steals.

He started 99 of 101 games at Kansas and scored 1,264 points, an average of 12.5 per game. Haase scored in double figures 74 times, including 20 or more points 13 times.

In his three years, the Jayhawks went 89-13 and were ranked No. 5, 4 and 1 in the nation in the final media poll, respectively. As a senior, Haase started with Jacque Vaughn, Scot Pollard, Paul Pierce and Raef LaFrentz as Kansas went 34-2. He averaged 12.0 points despite playing with a broken wrist.

He scored a career-high 30 points against Temple as a junior. That year he was named to the Big Eight All-Defensive Team. He scored 16 points, including the game-winning three-point field goal, to beat Arizona, 83-80, in the 1996 NCAA regional semifinal.

As a sophomore in 1994-95, the South Lake Tahoe, Calif., native was named the Big Eight Conference Newcomer of the Year and was a second-team all-conference selection. He led Kansas with 15.0 points a game, including a seasonhigh 26 against Missouri and 20 against No. 2-ranked Connecticut.

He started 23 games in 1992-93 as a freshman at Cal, where he

teamed in the backcourt with Jason Kidd. Haase scored 13 points in the Bears' NCAA second round win over Duke.

In 1995, Haase teamed with Tim Duncan, Allen Iverson and Kerry Kittles to win the gold medal at the World University Games.

A 1997 Kansas graduate in business administration, Haase was a first-team GTE Academic All-America as a senior. He was also a second-team Academic All-America in 1996 and was academic all-conference for three years. He earned a Master's of Science degree in business at KU in 2000.

Haase, who roomed with C.B. McGrath in college, co-wrote 'Floor Burns,' detailing the 1996-97 season, which sold more than 30,000 copies. Floor burns are a statistic the Kansas stat crew created in honor of Haase, who had 165 of them as a junior. He also produced a basketball instructional video.

Born April 1, 1974, he is one of five brothers and sisters to play intercollegiate sports. He was married to the former Mindy Meidinger of Lenexa, Kan., in 1999. The couple had a son, Gavin, born in September 2006.





#### THE HAASE FILE

- Also served as an assistant coach in 2003-04 and 2005-06, an administrative assistant and assistant strength and conditioning coordinator in 2004-05
- Has served as the head coach of the UNC junior varsity team
- Was a Naismith and Wooden Award candidate as a player at Kansas
- Was a first-team Academic All-America as a senior in 1997 at Kansas with a degree in business administration
- Born: April 1, 1974
- Education: Kansas, 1997; Kansas, 2000 (Master's)
- Playing experience: California, 1992-93; Kansas, 1994-97
- Previous coaching experience: Kansas (Administrative Assistant, 1999-2003); North Carolina (Assistant Coach, 2003-04 and 2005-06; Administrative Assistant, 2004-05)
- Family: Wife Mindy; Has a son, Gavin, born in September 2006.



#### **Basketball Staff**

## **BASKETBALL STAFF**

# 4-Time NCAA Chumps

# MARC DAVIS Head Athletic Trainer/ Physical Therapist



Marc Davis is the head athletic trainer for the University of North Carolina men's basketball team, a position he has held since the 1977-78 season. He has been a part of Tar Heel national championship teams in

each of the last three decades.

Davis received his Bachelor of Science degree in physical therapy from the University of North Carolina in 1974. After graduating from Carolina, he worked as a physical therapist at Danville Memorial Hospital in Danville, Va., from October 1974 to May 1975. He began his current tenure on the sports medicine staff at Carolina in July of 1975.

The 55-year-old Davis, a native of Wilmington, N.C., and alumnus of New Hanover High School, is a member of the American Physical Therapy Association and the National Athletic Trainers Association.

He was the recipient of the award for the outstanding physical therapist of the year for 1998 by the North Carolina Physical Therapy Association.

Davis' duties at Carolina consist of providing physical therapy and athletic training services to Carolina athletic teams. In addition to the men's basketball team, he also serves as head trainer for the men's and women's swimming and diving teams.

He also provides similar services to members of the general student body who are recommended to him by Student Health Service physicians

Davis is married to the former Paula Gee. They have a 17-year-old daughter, Irma Consuelo.



# JONAS SAHRATIAN Strength & Conditioning Coordinator



Jonas Sahratian (pronounced suh-RAY-shun) is entering his third season as the strength and conditioning coordinator for the Tar Heel men's basketball program after serving in the same capacity at the University

of Kansas for five seasons.

Sahratian coordinates strength and conditioning for men's basketball and also works with the diving team.

He worked with Carolina head coach Roy Williams in Lawrence from January 1999 to April 2003. In 2003-04, he worked with KU basketball and also coordinated strength and conditioning for the volleyball, swimming and diving teams.


A native of Detroit, Mich., Sahratian graduated from Western Michigan University in 1997 with a bachelor of science degree in exercise science. In 2000, he received his master's in exercise physiology from Kansas.

In addition to working with Kansas athletics, Sahratian interned for two years at the Chicago Bulls/Vermeil's Sports and Fitness in Deerfield, Ill. He worked there during the Bulls' NBA championship seasons in 1996-97 and 1997-98.

Sahratian is a certified strength and conditioning specialist through the National Strength and Conditioning Association and a certified club coach through USA Weightlifting.

He and his wife, Grechen, were married in August of 2005.

Jim Hawkins/IC



# WAYNE WALDEN Associate Director of the Academic Support Center



Wayne Walden joined the University of North Carolina academic advisory staff in the summer of 2003 after spending 16 years in the student support services office at the University of Kansas.

At Carolina, Walden co-

ordinates academic support for men's basketball, volleyball and men's and women's swimming and diving. He oversees scheduling, registration, structured study halls, tutorial services and progress toward degrees for the student-athletes in those programs.

Walden was the Director of Degree and Career Counseling at Kansas and worked with the men's basketball, baseball, tennis and volleyball programs. He was also an instructor in KU's School of Education, where he taught a course designed to help seniors make the transition to post-college experiences.

Walden is a native of Topeka, Kan. He graduated from KU in 1984 with a degree in business administration and earned his master's in counseling psychology from Kansas in 1990.

## ERIC HOOTS Video Assistant



Eric Hoots is in his third season as video assistant in the North Carolina Basketball office. His primary duties include taping Tar Heel games, coordinating scouting tape exchange and supervising day-to-day video needs.

Hoots, a 2004 UNC

graduate with a degree in African-American Studies and Interpersonal Communications, was a three-year Tar Heel letterman as a varsity manager from 2001-2004. He served as head manager as a senior.

Hoots also was a junior varsity manager for one season.

A native of Newton, N.C., Hoots attended Bandys High School in Catawba, where he played two years of varsity basketball. He says his favorite part of Carolina Basketball is every day at practice.



# BASKETBALL STAFF



**Preston Puckett** Head Manager



Bobby Cooper Manager



**Matthew Fletcher** Manager



Brandon Rhodes Manager



**Sean Stout** Manager



Lauren Ripley Manager



Jennifer Holbrook Office Staff



Kaye Chase Office Staff



Tutor



Janet Huffstetler Tutor



**Angie Bitting** Smith Center Managing Director



**Clara Andrews** Assistant to Smith Center Managing Director



**Ronnie Sykes** Smith Center Security



Smith Center Maintenance Staff (left to right): Chad Wade, Randy Morris, Mitchell Kivett, Clayton Womble, Jonathan Guthrie, Randy Young, Danny Maddox, Ron Pendleton, Chris Sparrow

# 5-TIME NATIONAL CHAMPION 1924 - 1957 - 1982 - 1993 - 2005



The Dream Season






University of



**University of** 



33-4








Left: Dean Smith won his second NCAA

Below Left: The undefeated 1924 team





**Left: All-Americas Sam Perkins and James Worthy led Carolina to the 1982 NCAA** 

Above: 2005 Final Four MVP Sean May

# 2005 NCAA CHAMPIONS

Tar Hecis Cut Down The Nets in St. Louis

MEAN SPIRITE COM





jawad WILLIAMS rashad McCants melvin Scott


Hillsen.


"I got the team together and I pointed at Michael Jordan and Coach Smith, and said 'This is North Carolina Basketball. These guys and Phil Ford. They are what made North Carolina Basketball. But now you are a part of North Carolina Basketball forever."

- Roy William














# 2005 NCAA CHAMPIONS


Fans Celebrate On Franklin St











# 16 FINAL FOUR APPEARANCES

Tops In The Nation

1946 • 1957 • 1967 • 1968 1969 • 1972 • 1977 • 1981 1982 • 1991 • 1993 • 1995

1997 • 1998 • 2000 • 2005

1982



#### FINAL FOUR APPEARANCES

	Team	Appearances
ē	North Carolina	16
r	UCLA	15
ı	Duke	14
r	Kentucky	13
	Kansas	12



# THE UNIVERSITY OF NORTH CAROLINA The First State University

TAR HEELS EXCEL IN NCAA APR NUMBERS
The NCAA released its academic progress rate (APR) scores in March 2006. In the two-year APR figures released by the NCAA, Carolina was in the 90-100th percentile and third among ranked teams at that point with an APR of 989.

"That was one of the main reasons I went to Carolina. A lot of the other programs were telling me how I could be this and that, but Carolina always talked about getting an education first. I know how important it is to Coach Smith that the players get their degrees. In some ways it is a show of respect for Coach and the Carolina family to go ahead and work and get your degree."

- National Player of the Year and NBA All-Star Antawn Jamison

Above: 2006 graduates Will Robinson, Byron Sanders and David Noel.

Left: Sanders was named to the All-ACC Academic Team for a second time in 2006.

Right: Jerry Stackhouse (left) and Antawn Jamisor returned to earn their UNC degrees in 1999.







Carolina was named one of the "New Ivies" in 2006 by Newsweek, citing UNC's top quality education in a non-Ivy League setting.

Kiplinger's Personal Finance magazine has ranked Carolina as the nation's best value for five years in a row because of its top-shelf education at an affordable cost.

The University of North Carolina was ranked the fifth-best public university in U.S. News & World Report's 2007 "Best Colleges" guidebook. UNC's Kenan-Flagler Business School tied for fifth among undergraduate programs and tied for second among public universities.

Carolina had the highest ranking of any major public research university in the 2004 Black Enterprise-DayStar rankings, the most recent ratings of the best academic and social fits for African-American students.





# FACILITIES The Dean E. Smith Center

New ribbon boards and topof-the-line video boards were added to the Smith Center in the last two seasons.


Above: The Carolina players' lounge


Below Left: Practice Gym

Below Right: The Tar Heel lockerroom



The Tar Heels receive top-notch training and instruction from strength and conditioning coordinator Jonas Sahratian (above at left).






"I know so much more about basketball now than I did a year ago. Coach Williams has so much knowledge about the game it is unbelievable. He is a great coach who loves to teach. He's taught me so much about basketball, especially the little things. Like positioning on defense, you have to box out, you have to be tough, you have to play defense for 35 seconds. I've never done that."
- Marvin Williams

"Winning the national championship means all the preparation we had done to get to that point has paid off. And you sit back and think, all the things we did were perfect for us. You have to commend a coach to understand that — he just designed something perfect for a bunch of players who had never won anything and for us to do everything that we've done in this short period of time is amazing."


- Rashad McCants

College Baskethall's Best




"Roy Williams is one of the select few of the greatest coaches in the entire game of basket ball. His move to North Carolina ensures for the foreseeable future excellence both on and off the court. The championships will now fall time after time to Chapel Hill."


- Hall-of-Famer Bill Walton





Right: 2005 NBA All-Stars Antawn Jamison and Vince Carter TAR HEELS
N THE PROS












and the




Left: 2005 NBA Draft Lottery picks Rashad McCants, Sean May, Marvin Williams and Raymond Felton



**JAMISON** 

"Both May and Felton have a very exceptional basketball IQ. They are coachable and they are in a situation where they can grow. Coming from one of the best college basketball pro-grams definitely helps. They've played the best competition, and they've won a championship. So they know how to win."
- Charlotte Bobcats
coach Bernie Bickerstaff

# TAR HEELS Carolina On The Next Level



Former Tar Heel basketball players Julius Peppers and Ronald Curry now play in the NFL. Both were members of Carolina's 2000 Final Four team.



# rasheed WALLACE


antawn


Carolina's 10 NBA players combined to earn almost \$63 million in salaries during the 2005-06 season.

**UNC has had more players** drafted by the NBA and more first-round picks than any other ACC school. Four Tar Heels went in the first 14 picks in 2005, making Carolina the only school in the nation to have four NBA Draft Lottery picks in the same year.




carolina On The Next Level









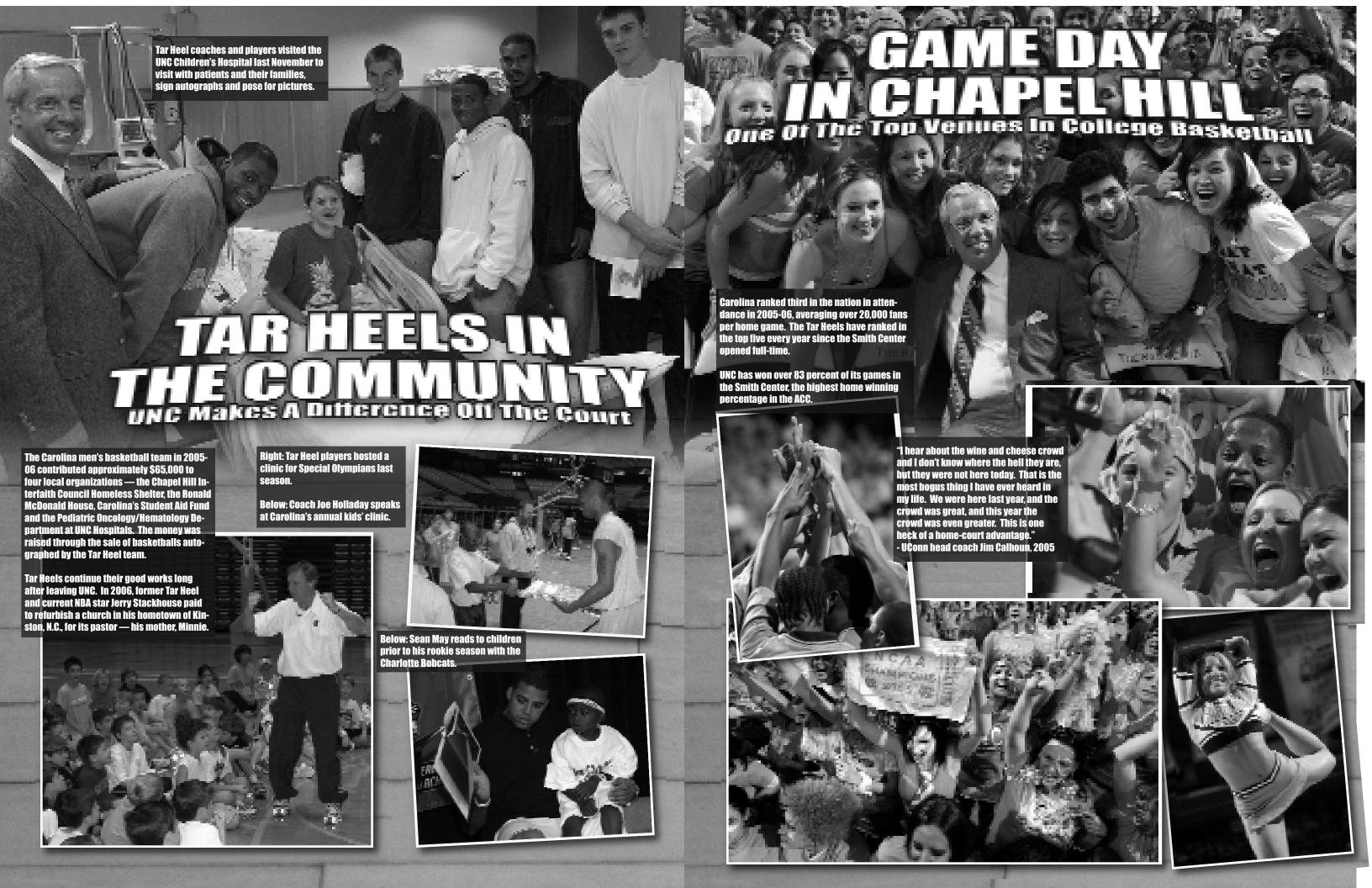


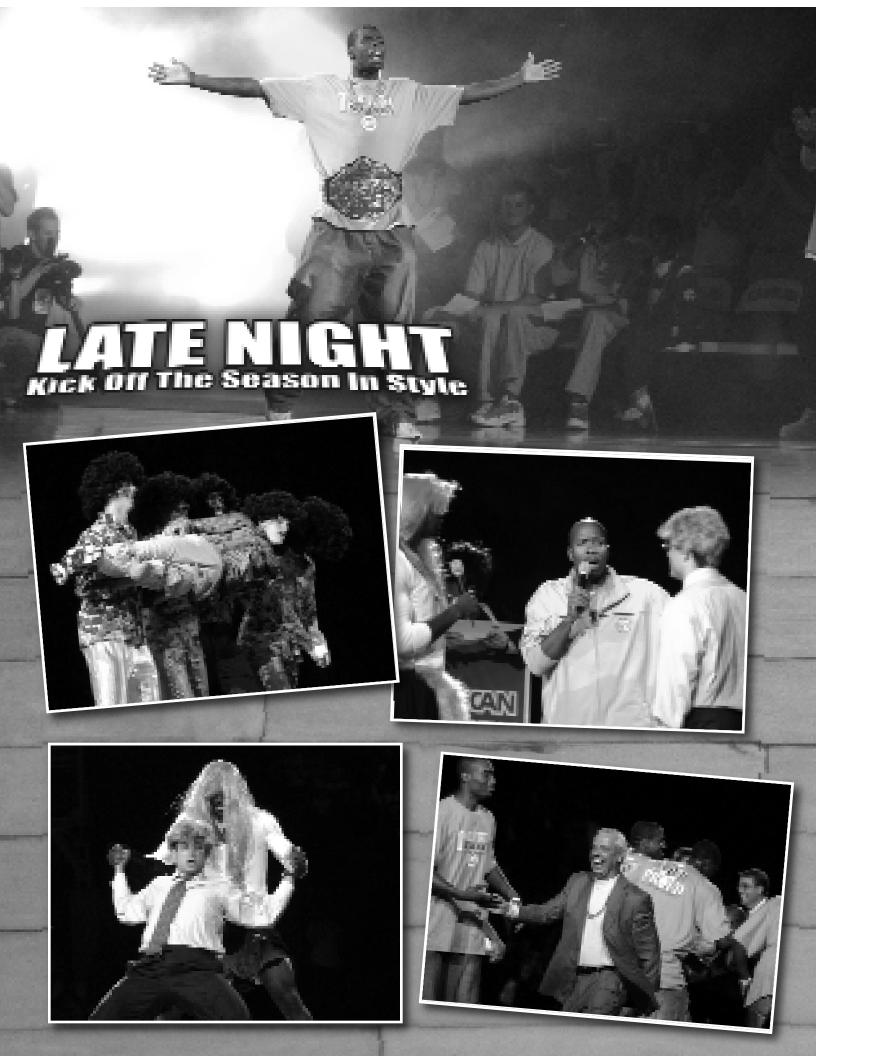





david NOEL









#### 2005-06 Season Review 2005-06 SEASON REVIEW NOTES



#### TAR HEELS REACH NCAA SECOND ROUND

The University of North Carolina men's basketball team went 23-8 overall in 2005-06 and 12-4 in the Atlantic Coast Conference, finishing in second place in the ACC standings. The Tar Heels were the No. 3 seed in the NCAA Washington, D.C., regional and advanced to the second round before losing to eventual Final Four participant George Mason in the University of Dayton Arena in Dayton, Ohio. Carolina was ranked No. 10 in the final Associated Press poll and No. 14 in the final ESPN/USA Today coaches poll.

#### TAR HEELS HAND OUT END-OF-THE-YEAR HONORS

Senior forward David Noel was selected the Most Valuable Player and junior guard Wes Miller was named the Most Improved Player and Most Outstanding Defensive Player as Carolina celebrated its season at the end-of-year awards ceremony on April 11 at the Smith Center. The awards were selected by vote of the Tar Heel players and coaches.

Noel was also named co-captain with Byron Sanders. Noel averaged 12.9 points and 6.8 rebounds, had 107 assists, 23 blocks and 34 steals in leading the Tar Heels to a 23-8 record.

Miller was UNC's defensive player of the game nine times and led the Tar Heels with 64 threepoint field goals. He shot 44.1 percent from three-point range, the seventh-highest three-point percentage in Carolina single-season history.

Other awards winners included: Sanders (Burgess McSwain Athletic Director's Scholar-Athlete Award); Tyler Hansbrough (Butch Bennett Award as the freshman who exemplifies determination, sportsmanship and sacrifice); and Dewey Burke (Foy Roberson Award for inspiration and behindthe-scenes contributions).

Statistical award winners included: Hansbrough for highest field goal percentage and rebounding average; Reyshawn Terry for highest free throw percentage; and Bobby Frasor for most assists.

#### **WILLIAMS MAKES 17TH STRAIGHT NCAA TOURNAMENT APPEARANCE**

- ◆ Tar Heel head coach Roy Williams took his 17th consecutive team to the NCAA Tournament in 2005-06. The first 14 of those squads were at Kansas and the last three have been at Carolina. He is 42-16 as a head coach in NCAA Tournament play.
- ◆ Williams' 17 straight NCAA appearances mark the second-longest active streak in the nation and the third-longest all-time.
- ◆ Williams has 42 all-time NCAA Tournament wins, fourth among all active coaches and tied for sixth all-time. His Tournament winning percentage of .724 ranks fourth among active coaches.
- ◆ Williams is the only coach in the nation to win at least one NCAA Tournament game in each of the last 17 seasons. That ties the NCAA record of 17 by former Carolina coach Dean Smith.

#### HANSBROUGH SETS UNC FRESHMAN SCORING AVERAGE MARK

Freshman Tyler Hansbrough scored 587 points in 2005-06 and nearly broke the school record for points by a freshman in a season. Joseph Forte holds the record with 600 points in 1999-2000. Rashad McCants scored 594 as a freshman in 2002-03.

Hansbrough's scoring average of 18.9 points per game was the highest by a freshman in Carolina history. McCants' 17.0 ppg in 2002-03 was the previous record, followed by Forte's 16.7 ppg in 1999-2000.

#### 2005-06 Individual Honors

1	Во	bby	Frasor
---	----	-----	--------

ACC All-Freshman Team

✓ Tyler Hansbrough

First-team All-America (Sporting News)

First-team All-America (Rupp)

Third-team All-America (AP)

Third-team All-America (NABC)

Third-team All-America (Basketball Times) National Freshman of the Year (ESPN.com)

National Freshman of the Year (Sl.com) National Freshman of the Year (Sporting News)

National Freshman of the Year (USBWA)

National Freshman of the Year (Basketball Times)

First-team All-ACC (unanimous)

ACC Rookie of the Year (unanimous)

ACC All-Freshman Team (unanimous)

All-ACC Tournament first-team

Wooden Award Finalist (one of 22)

Rupp Award Finalist

USBWA All-District Team

NABC All-District Team

10-time ACC Freshman of the Week

ACC Player of the Week (March 6)

✓ David Noel

Second-team All-ACC

ACC All-Defensive Team (Coaches)

USBWA All-District Team

✓ Byron Sanders All-ACC Academic Team

✓ Reyshawn Terry

All-ACC Tournament second-team ✓ Roy Williams

ACC Coach of the Year

National Coach of the Year (AP)

National Coach of the Year (USBWA

National Coach of the Year (Rupp)

National Coach of the Year (Sl.com) National Coach of the Year (Dick Vitale)

USBWA District Coach of the Year

#### **Carolina in the National Polls**

Date	AP	ESPN/USA Today
Preseason	_	_
Nov. 14	_	no poll
Nov. 21	_	_
Nov. 28	_	_
Dec. 5	23	24
Dec. 12	19	20
Dec. 19	17	19
Dec. 26	23	25
Jan. 2	25	25
Jan. 9	20	20
Jan. 16	24	23
Jan. 23	_	25
Jan. 30	_	_
Feb. 6	23	24
Feb. 13	23	23
Feb. 20	21	21
Feb. 27	13	15
Mar. 6	10	10
Mar. 13	10 (fi	nal) 12
Postseason	no po	oll 14

Current consecutive weeks in AP poll: 6 Most consecutive weeks in AP poll: 172 All-time weeks ranked in AP poll: 703 All-time weeks in AP Top 10: 534 All-time weeks in AP Top 5: 343 All-time weeks at AP No. 1: 81

#### 2006 NBA Draft Selection

✓ David Noel: 2nd round (39th overall)



#### 2005-06 Season Review

## 2005-06 SEASON REVIEW NOTES



#### Carolina Freshmen Most Minutes Played (Since 1980)

Min.	Player (Season)	Min./Gm	
1240	Raymond Felton (2002-03)*	35.4	35 of 35
1199	Sam Perkins (1980-81)#*	32.4	NA of 37
1195	Joseph Forte (1999-00)#*	33.2	34 of 36
1079	Michael Jordan (1981-82)#*	31.7	NA of 34
1052	Antawn Jamison (1995-96)*	32.9	29 of 32
1046	Rashad McCants (2002-03)*	29.9	31 of 35
1030	J.R. Reid (1986-87)#*	28.6	31 of 36
962	Ed Cota (1996-97)#	28.3	7 of 34
943	Tyler Hansbrough (05-06)#	30.4	30 of 31
923	Kris Lang (1998-99)	27.1	32 of 34
893	Jeff Lebo (1985-86)	26.3	10 of 34
861	Ademola Okulaja (1995-96)	26.9	15 of 32
853	Bobby Frasor (2005-06)	27.5	31 of 31
815	Brad Daugherty (1982-83)*	23.3	NA of 35
800	Marvin Williams (2004-05)#*	22.2	0 of 36
766	David Noel (2002-03)	21.9	17 of 35
759	Jason Capel (1998-99)	29.2	21 of 26
734	Jerry Stackhouse (1993-94)*	21.0	1 of 35
732	Rasheed Wallace (1993-94)*	20.9	7 of 35
671	Matt Doherty (1980-81)	24.0	NA of 28
667	Kenny Smith (1983-84)*	29.0	NA of 23
663	George Lynch (1989-90)*	19.5	5 of 34
650	Jawad Williams (2001-02)	23.2	9 of 28
642	Melvin Scott (2001-02)	22.9	21 of 28
591	Marcus Ginyard (2005-06)	19.1	14 of 31
475	Danny Green (2005-06)	15.3	0 of 31

\*NBA first-round pick #ACC Rookie of the Year (chart courtesy of Barry Jacobs/Duke Basketball Report)

### ACC Freshman Leaders (All-time)

	(711-611	,	
Player	School	Season	PPG
Kenny Anderson	GT	1989-90	20.6
Mark Price	GT	1982-83	20.3
Joe Smith	Md.	1993-94	19.4
Tyler Hansbrough	UNC	2005-06	18.94
Stephon Marbury	GT	1995-96	18.86
Player	School	Season	FG%
Player Sam Perkins	School UNC	<b>Season</b> 1980-81	<b>FG%</b> 62.6
•			
Sam Perkins	UNC	1980-81	62.6
Sam Perkins Antawn Jamison	UNC UNC	1980-81 1995-96	62.6 62.4
Sam Perkins Antawn Jamison J.R. Reid	UNC UNC UNC UNC	1980-81 1995-96 1986-87	62.6 62.4 58.4

#### Carolina Among the ACC Leaders

Scoring offense: 79.4 ppg (2nd) Scoring margin: +10.7 ppg (2nd)

Scoring margin: +10.7 ppg (2nd)
FG Pct.: 47.7 (4th)
FG Pct. defense: 41.1 (1st)
3-Pt. FG Pct.: 37.5 (4th)
3-Pt. FG Made: 6.94 3pg (4th)
3-Pt. FG Pct. defense: 33.1 (4th)
Rebounding margin: +8.1 (1st)
Assists: 17.81 apg (1st)
Offensive rebounds: 13.94 rpg (3rd)
Defensive rebounds: 25.97 rpg (1st)



The Carolina bench celebrates during the closing moments of the win at No. 1 Duke. The Tar Heels have more wins over No. 1 teams than any school in America.

#### CAROLINA LEADS THE NATION IN WINS OVER NO. 1-RANKED TEAMS

Carolina has 12 wins over No.-1 ranked teams in the Associated Press poll in its history, more than any other school in the nation. In 2005-06, UNC won at No. 1 Duke on March 4. Carolina has seven wins against Duke when the Blue Devils are ranked No. 1 in the AP poll. **Roy Williams** is 3-1 vs. No. 1 teams as head coach at Carolina, with wins over Connecticut (Jan. 17, 2004), Illinois (Apr. 4, 2005) and Duke (March 4, 2006) and a loss to Duke (Feb. 5, 2004).

#### HANSBROUGH NAMED FIRST-TEAM ALL-AMERICA

**Tyler Hansbrough** was named first-team All-America by *The Sporting News* and the Rupp Award foundation, becoming the first Tar Heel men's basketball player to earn first-team All-America honors as a freshman.

Hansbrough was also named a third-team All-America by the Associated Press, the National Association of Basketball Coaches and *Basketball Times*. He was named the National Freshman of the Year by *The Sporting News*, ESPN.com, SI.com, the U.S. Basketball Writers Association and *Basketball Times*.

No other Tar Heel freshman had ever made first-, second- or third-team All-America. Antawn Jamison was an honorable mention pick by *Basketball Weekly* in 1996.

#### HANSBROUGH NAMED ACC FRESHMAN OF THE YEAR

Carolina's **Tyler Hansbrough** was a unanimous choice as the ACC Freshman of the Year. Hansbrough is the first unanimous ACC Rookie of the Year in conference history. Hansbrough is the seventh Tar Heel to be named ACC Rookie of the Year, joining Sam Perkins (1981), Michael Jordan (1982), J.R. Reid (1987), Ed Cota (1997), Joseph Forte (2000) and Marvin Williams (2005).

#### **WILLIAMS RAKES IN THE NATIONAL COACHING HONORS**

**Roy Williams** was named National Coach of the Year by several organizations in 2006, including the Associated Press, the U.S. Basketball Writers Association of America (USBWA), the Rupp Award, SI.com and ESPN.com.

Williams is the fifth Carolina head coach to win national coach-of-the-year honors, joining Frank McGuire (1957), Dean Smith (1977-1979-1982-1993), Bill Guthridge (1998) and Matt Doherty (2001). Williams won national coach-of-the-year honors at Kansas in 1990, 1991, 1992 and 1997.

#### WILLIAMS ACC COACH OF THE YEAR


**Roy Williams** was named the ACC Coach of the Year on March 7, receiving 94 of 108 votes cast by ACSMA. Duke's Mike Krzyzewski was second with six votes.

It was the eighth time in 18 seasons as a head coach that Williams has been named his conference's coach of the year. He won the Big 8/12 Coach of the Year award seven times (in 1990, 1992, 1995, 1996, 1997, 2002 and 2003).

#### HANSBROUGH, NOEL, TERRY EARN ALL-ACC HONORS

Tar Heels **Tyler Hansbrough**, **David Noel** and **Reyshawn Terry** all earned All-Atlantic Coast Conference honors. Hansbough was named to the first team, Noel to the second team and Terry to the third team.

Hansbrough was one of three unanimous selections to the All-ACC first team, joining Duke's J.J. Redick and Shelden Williams. Hansbrough is the



#### 2005-06 Season Review 2005-06 SEASON REVIEW NOTES

first Tar Heel to earn unanimous first-team honors since Joseph Forte in 2000-01. Hansbrough is the sixth freshman in ACC history to be named first-team All-ACC and the first ever to be a unan-

#### HANSBOROUGH, FRASOR ON ACC ALL-FRESHMAN TEAM

Tar Heels Tyler Hansbrough and Bobby Frasor both were named to the ACC's All-Freshman team. Joining the duo on the squad were Greg Paulus and Josh McRoberts of Duke and Tyrese Rice

of Boston College. Hansbrough was the only unanimous selection to the team. Hansbrough and Frasor are the 11th and 12th Tar Heels to make the All-ACC Rookie Team.

#### TAR HEELS POST 29TH TOP-10 FINISH IN **AP POLL**

Carolina was ranked No. 10 in the final Associated Press poll and No. 14 in the final ESPN/USA Today coaches poll. The 2005-06 season was the first time since the 1984-85 campaign that Carolina began the season unranked in the AP poll and climbed into its Top 10. UNC has been ranked in the Top 10 of the AP poll 534 times, most in ACC history. The '05-'06 season marked the 29th time that Carolina has finished in the Top 10 of the AP poll.

#### **BEST ROAD ACC PERFORMANCE**

Carolina went 7-1 on the road in ACC play in 2005-06, its best road record in the ACC since the conference schedule expanded to 16 games in the 1991-92 season. UNC previously had gone 6-2 on the road four times (in 1992-93, 1997-98, 2000-01 and 2004-05).



Tyler Hansbrough

Carolina's best road records all-time in ACC play include five undefeated seasons — 7-0 in 1983-84 and 1986-87, 6-0 in 1956-57 and 1975-76 and 5-0 in 1959-60.

#### **CAROLINA TOPS 20-WIN PLATEAU**

- ♦ North Carolina (23-8) reached the 20-win plateau with its win over Virginia on March 1. Carolina has won at least 20 games 48 times in its history. The Tar Heels have posted 20-win seasons in 33 of the last 36 years.
- ♦ Roy Williams has won 20 or more games 16 times in 18 seasons as a head coach. He has won 19 or more games in all 18 of his seasons.
- ◆ Carolina won at least 20 games for an NCAA-record 31 consecutive seasons from 1970-71 to 2000-01. In that span, the Tar Heels won at least 25 games 21 times and at least 30 games three

#### 2005-06 DEPARTED SENIOR BIOS



#### **David Noel** 6-6 | 232 | Forward

#### 2006 Honors

- All-ACC 2nd-Team
- · ACC Coaches' All-Defense Team
- USBWA All-District III
- UNC's Most Valuable Player

Finished his career with 880 points, 549 rebounds, 247 assists, 60 blocks and 137 steals • Started 51 of 127 games • Scored in double figures 35 times (23 as a senior), grabbed 10 or more rebounds nine times and had seven double-doubles • Carolina's 2006 Most Valuable Player and team captain as selected by his teammates and coaches • Second-team 2006 All-ACC selection • Received the fourth-highest votes on the ACC Coaches' All-Defensive Team • USBWA all-district selection • Had the fourth-highest scoring increase among ACC players at 9.0 points per game (from 3.9 ppg in 2004-05 to 12.9 ppg in 2005-06) • Was Carolina's third-leading scorer and second-leading rebounder • Shot 55.7 percent from the floor.



#### **Byron Sanders** 6-9 | 240 | Forward

#### 2006 Honors

- · ACC All-Academic Team
- · Burgess McSwain A.D.'s Scholar-Athlete Award

Finished his career with 178 points, 212 rebounds, 38 assists, 27 blocks and 22 steals • Started 13 of 120 games • Shot a career-best 50.8 percent from the floor (30 for 59) in 2006 • Averaged 12.2 minutes per game • Had eight points on 4 of 5 shooting against Davidson • Played one of his best games as a Tar Heel as he contributed six points and four rebounds in the win over NC State • Came off the bench to give Carolina a spark early in the game after State raced out to a 9-0 advantage • Scored 10 points and had two rebounds in win at Florida State • Went 4 for 4 from the field and 2 for 2 from the free throw line in the 81-80 win • First time in his career he scored in double figures • Scored five key points in five minutes of action in win at Duke . Scored consecutive baskets with just under eight minutes to play to give Carolina a 67-59 lead.

#### Tar Heel Double-Doubles

✓ Danny Green (1 in 2005-06 / 1 career)

15 pts.-11 reb. vs. UNC Asheville

### ✓ Tyler Hansbrough (6 in 2005-06 / 6 career) 15 pts.-11 reb. vs. UC-Santa Barbara

18 pts.-10 reb. at Virginia

21 pts.-11 reb. vs. Arizona

40 pts.-10 reb. vs. Georgia Tech

27 pts.-10 reb. at Duke

23 pts.-11 reb. vs. Boston College (ACC Tourn.)

#### ✓ David Noel (5 in 2005-06 / 7 career)

16 pts.-11 reb. vs. Saint Louis

14 pts.-10 reb. at Virginia

19 pts.-12 reb. at Maryland

25 pts.-11 reb. at NC State 10 pts.-11 reb. vs. Virginia (ACC Tournament)

#### ✓ Reyshawn Terry (1 in 2005-06 / 1 career)

19 pts.-11 reb. vs. Clemson

#### Season & Career Totals

Season & Caree	riotai	5						
	2005-06	Career						
Double-Figure Scorin	g Games							
Bobby Frasor	7	7						
Marcus Ginyard	6	6						
Danny Green	9	9						
Tyler Hansbrough	30	30						
Wes Miller	8	8						
David Noel	23	35						
Byron Sanders	1	1						
Reyshawn Terry	24	27						
20-Point Game	es							
Tyler Hansbrough	14	14						
David Noel	3	4						
Reyshawn Terry	5	5						
10-Rebound Ga	mes							
Danny Green	1	1						
Tyler Hansbrough	7	7						
David Noel	8	10						
Reyshawn Terry	2	2						
10-Assist Games								
Bobby Frasor	1	1						
5-Steal Games								
Bobby Frasor	1	1						
Tyler Hansbrough	1	1						
· ·								

#### ACC Rookie of the Week

(Most times in ACC history) Kenny Anderson, GT — 10 (1989-90) Tyler Hansbrough, UNC — 10 (2005-06) Sam Perkins, UNC — 6 (1980-81) Bryant Stith, UVa — 6 (1988-89) Joe Smith, MD — 6 (1993-94) Luol Deng, Duke — 6 (2003-04)

#### Carolina's ACC Rookies of the Week

(3 or more times)

Tyler Hansbrough, 10 — 2005-06

Sam Perkins, 6 — 1980-81

Marvin Williams, 5 — 2004-05

James Worthy, 4 — 1979-80 Joseph Forte, 4 — 1999-2000

Jeff Lebo, 3 — 1985-86

J.R. Reid, 3 - 1986-87

Antawn Jamison, 3 — 1995-96 Ed Cota, 3 — 1996-97

Raymond Felton, 3 — 2002-03

# 2005-06 Season Review 2005-06 STATISTICS & RESULTS

#### 23-8, 12-4 ACC **NCAA Second Round, ACC Second Place**

Date	Opponent	Result	Site	Attendance	Record		
Nov. 19	Gardner-Webb	W, 83-80	Chapel Hill	19,781	1-0		
Nov. 22	Cleveland State	W, 112-55	Chapel Hill	16,422	2-0		
Nov. 25	UC Santa Barbara	W, 83-66	Chapel Hill	17,305	3-0		
Nov. 29	No. 12/12 Illinois (ACC/Big Ten Challenge)	L, 64-68	Chapel Hill	21,273	3-1		
Dec. 3	at No. 10/10 Kentucky	W, 83-79	Lexington, Ky.	23,860	4-1		
Dec. 7	Saint Louis	W, 75-63	Chapel Hill	18,215	5-1		
Dec. 17	Santa Clara	W, 76-58	Chapel Hill	20,225	6-1		
Dec. 21	at Southern California	L, 59-74	Los Angeles, Calif.	5,921	6-2		
Dec. 28	UNC Asheville	W, 89-47	Chapel Hill	19,681	7-2		
Jan. 3	Davidson	W, 82-58	Chapel Hill	18,334	8-2		
Jan. 7	No. 13/12 NC State*	W, 82-69	Chapel Hill	21,750	9-2, 1-0		
Jan. 10	at Virginia Tech*	W, 64-61	Blacksburg, Va.	9,847	10-2, 2-0		
Jan. 14	Miami*	L, 70-81	Chapel Hill	21,413	10-3, 2-1		
Jan. 19	at Virginia*	L, 68-72	Charlottesville, Va.	8,392	10-4, 2-2		
Jan. 22	at Florida State*	W, 81-80	Tallahassee, Fla.	11,589	11-4, 3-2		
Jan. 25	No. 20/18 Boston College*	L, 74-81	Chapel Hill	21,015	11-5, 3-3		
Jan. 30	Arizona	W, 86-69	Chapel Hill	21,750	12-5		
Feb. 2	at No/23 Maryland*	W, 77-62	College Park, Md.	17,950	13-5, 4-3		
Feb. 4	Clemson*	W, 76-61	Chapel Hill	21,352	14-5, 5-3		
Feb. 7	No. 2/2 Duke*	L, 83-87	Chapel Hill	21,750	14-6, 5-4		
Feb. 12	at Miami*	W, 80-70	Coral Gables, Fla.	7,000	15-6, 6-4		
Feb. 15	Georgia Tech*	W, 82-75	Chapel Hill	20,305	16-6, 7-4		
Feb. 19	at Wake Forest*	W, 83-72	Winston-Salem, N.C.	14,665	17-6, 8-4		
Feb. 22	at No. 15/14 NC State*	W, 95-71	Raleigh, N.C.	19,722	18-6, 9-4		
Feb. 26	Maryland*	W, 81-57	Chapel Hill	21,750	19-6, 10-4		
Mar. 1	Virginia*	W, 99-54	Chapel Hill	21,750	20-6, 11-4		
Mar. 4	at No. 1/1 Duke*	W, 83-76	Durham, N.C.	9,314	21-6, 12-4		
Mar. 10	Virginia (ACC Tournament)	W, 79-67	Greensboro, N.C.	23,745	22-6		
Mar. 11	vs. No. 11/11 Boston College (ACC Tournament)	L, 82-85	Greensboro, N.C.	23,745	22-7		
Mar. 17	vs. Murray State (NCAA Tournament)	W, 69-65	Dayton, Ohio	12,945	23-7		
Mar. 19	vs. George Mason (NCAA Tournament)	L, 60-65	Dayton, Ohio	12,945	23-8		







#### **Individual Statistics**

			— All F	G —	— 3-Pt.	FG —	— FT —	-	—Rebounds—								
	GP-GS	Min-Avg	M-A	Pct.	M-A	Pct.	M-A	Pct.	OffDefTot.	Avg.	PF-D	Α	то	Blk.	Stl.	Pts.	Avg.
Tyler Hansbrough	31-30	943-30.4	199-349	57.0	2-4	50.0	187-253	73.9	111-132-243	7.8	88-1	40	77	23	38	587	18.9
Reyshawn Terry	31-30	750-24.2	145-306	47.4	45-118	38.1	108-135	80.0	60-132-192	6.2	93-3	42	82	27	30	443	14.3
David Noel	31-31	1045-33.7	158-297	53.2	39-92	42.4	45-72	62.5	76-135-211	6.8	84-1	107	95	23	34	400	12.9
Danny Green	31-0	475-15.3	81-187	43.3	27-76	35.5	42-53	79.2	36-80-116	3.7	50-0	33	41	32	21	231	7.5
Wes Miller	31-16	711-22.9	70-160	43.8	64-145	44.1	18-25	72.0	11-32-43	1.4	57-0	60	22	0	33	222	7.2
Bobby Frasor	31-31	853-27.5	68-182	37.4	27-87	31.0	34-44	77.3	12-57-69	2.2	45-1	136	75	7	29	197	6.4
Marcus Ginyard	31-14	591-19.1	70-172	40.7	10-41	24.4	44-61	72.1	30-52-82	2.6	30-0	38	43	1	29	194	6.3
Byron Sanders	31-1	378-12.2	30-59	50.8	0-0	_	16-44	36.4	26-49-75	2.4	40-0	14	24	11	5	76	2.5
Quentin Thomas	28-0	337-12.0	26-61	42.6	0-5	0.0	13-24	54.2	3-47-50	1.8	31-0	78	37	2	19	65	2.3
Mike Copeland	16-0	46-2.9	8-14	57.1	0-0		8-12	66.7	3-14-17	1.1	8-0	0	3	1	0	24	1.5
Will Robinson	10-1	19-1.9	2-5	40.0	0-0	_	3-4	75.0	2-3-5	0.5	2-0	0	2	0	0	7	0.7
Dewey Burke	11-0	17-1.5	2-6	33.3	1-3	33.3	1-2	50.0	2-2-4	0.4	1-0	2	3	0	1	6	0.5
Thomas Wilkins	10-1	19-1.9	2-4	50.0	0-1	0.0	0-2	0.0	1-2-3	0.3	1-0	1	3	0	2	4	0.4
Surry Wood	10-0	16-1.6	2-7	28.6	0-1	0.0	0-2	0.0	2-11-13	1.3	1-0	1	2	0	1	4	0.4
Team									57-57-114	3.8	0		3				
Carolina	31	6200	863-1809	47.7	215-573	37.5	519-733	70.8	432-805-1237	39.9	531-6	552	512	127	242	2460	79.4
Opponents	31	6200	779-1894	4 41.1	200-605	33.1	370-522	70.9	377-609-986	31.8	639	406	465	114	282	2128	68.6

\*ACC Game



# 2005-06 Season Review 2005-06 GAME-BY-GAME STATS

Game				FG%	FG%										
	PTS	FG	FG%	1st	2nd	3FG	3FG%	FT	FT%	O-D-REB	PF	Α	TO	В	ST
Carolina, W	83	31-56	.554	.556	.552	5-15	.333	16-26	.615	11-17-28	12	22	20	0	14
vs. Gardner-Webb	80	29-58	.500	.586	.414	10-27	.370	12-15	.800	10-17-27	21	16	23	0	14
Carolina, W	112	38-70	.543	.514	.571	6-18	.333	30-46	.652	24-36-60	14	22	17	9	12
vs. Cleveland State	55	23-71	.324	.257	.389	4-13	.308	5-9	.556	14-13-27	34	9	23	1	13
Carolina, W	83	31-61	.508	.536	.485	5-12	.417	16-30	.533	20-24-44	12	20	17	2	13
vs. UC Santa Barbara	66	24-58	.414	.400	.429	10-24	.417	8-14	.571	11-16-27	26	13	19	3	11
Carolina, L	64	23-51	.451	.556	.333	2-13	.154	16-23	.696	11-18-29	16	12	16	5	12
vs. Illinois	68	25-54	.463	.467	.458	8-21	.381	10-17	.588	13-20-33	20	14	18	2	12
Carolina, W	83	26-60	.433	.400	.467	10-27	.370	21-28	.750	15-22-37	18	10	11	2	2
at Kentucky	79	28-55	.509	.478	.531	7-21	.333	16-24	.667	8-22-30	21	12	11	1	5
Carolina, W	75	30-59	.508	.448	.567	7-19	.368	8-13	.615	10-24-34	12	23	10	2	8
vs. Saint Louis	63	25-58	.431	.481	.387	9-16	.562	4-6	.667	10-22-32	18	16	13	3	4
Carolina, W	76	25-50	.500	.462	.542	6-17	.353	20-28	.714	11-26-37	16	17	15	5	9
vs. Santa Clara	58	23-68	.338	.345	.333	6-22	.273	6-10	.600	22-18-40	23	15	15	0	5
Carolina, L	59	20-54	.370	.545	.250	7-23	.304	12-23	.522	15-23-38	17	13	25	2	7
at USC	74	28-58	.483	.400	.571	12-21	.571	6-13	.462	11-23-34	22	21	19	7	16
Carolina, W	89	30-67	.448	.528	.355	3-13	.231	26-33	.788	16-35-51	10	21	18	7	20
s. UNC Asheville	47	19-64	.297	.375	.250	2-15	.133	7-11	.636	13-25-38	24	12	29	6	13
Carolina, W	82	30-63	.476	.438	.516	3-10	.300	19-30	.633	17-37-54	20	23	20	9	13
vs. Davidson	58	21-65	.323	.267	.371	7-22	.318	9-13	.692	10-21-31	25	12	20	3	9
	82	25-47	.532			6-13	.462		.929	6-28-34	19	19	18	3	10
Carolina, W vs. NC State	69	25-47		.458	.609 .379	l	.402	26-28			20			2	12
			.410	.438		8-20		11-14	.786	10-16-26		13	15	3	4
Carolina, W	64	22-46	.478	.400	.625	7-15	.467	13-20	.650	12-27-39	19	14	25		
at Virginia Tech	61	24-59	.407	.370	.438	3-13	.231	10-19	.526	11-15-26	19	9	12	3	13
Carolina, L	70	22-55	.400	.333	.452	8-25	.320	18-20	.900	11-23-34	24	17	17	5	1
rs. Miami	81	24-64	.765	.367	.382	7-19	.368	26-34	.765	21-22-43	17	8	10	3	9
Carolina, L	68	25-69	.362	.367	.359	8-26	.308	10-14		19-26-45	21	16	14	3	6
at Virginia	72	22-58	.379	.370	.387	5-19	.263	23-29	.793	10-27-37	17	10	10	12	6
Carolina, W	81	30-54	.556	.593	.519	13-21	.619	8-13	.615	11-19-30	20	19	23	1	6
at Florida State	80	28-56	.500	.594	.375	7-19	.368	17-22	.773	10-16-26	15	13	14	4	8
Carolina, L	74	24-50	.480	.435	.519	9-21	.429	17-22	.773	12-19-31	23	18	19	4	5
/s. Boston College	81	32-59	.542	.581	.500	6-15	.400	11-20	.550	11-16-27	24	23	9	3	9
Carolina, W	86	34-60	.567	.552	.581	9-17	.529	9-14	.643	10-28-38	11	23	13	4	5
vs. Arizona	69	29-68	.426	.395	.467	6-19	.316	5-7	.714	13-17-30	15	12	12	3	9
Carolina, W	77	28-62	.452	.444	.457	9-22	.409	12-17	.706	14-38-52	19	22	24	7	5
at Maryland	62	25-72	.347	.421	.265	3-16	.188	9-17	.529	15-19-34	15	13	12	6	11
Carolina, W	76	25-50	.500	.520	.480	3-12	.250	23-29	.793	14-25-39	15	15	21	4	10
vs. Clemson	61	25-63	.397	.367	.424	4-18	.222	7-9	.778	14-15-29	25	9	19	2	11
Carolina, L	83	27-67	.403	.333	.484	6-15	.400	23-29	.793	22-23-45	21	14	21	4	8
rs. Duke	87	29-59	.492	.484	.500	10-20	.500	19-24	.792	7-19-26	24	14	16	5	13
Carolina, W	80	31-56	.554	.533	.577	8-18	.444	10-17	.588	17-16-33	17	12	13	4	6
at Miami	70	24-50	.480	.500	.458	4-18	.222	18-20	.900	10-12-22	14	8	11	3	7
Carolina, W	82	28-56	.500	.419	.600	3-15	.200	23-35		13-22-35	16	20	13	1	8
/s. Georgia Tech	75	27-53	.509	.613	.364	9-17	.529	12-19		6-22-28	31	13	20	4	8
Carolina, W	83	26-52	.500	.458	.536	7-19	.368	24-30		10-25-35	18	14	14	2	7
at Wake Forest	72	29-67	.433	.459	.400	8-21	.381		.600	15-18-33	22	16	13	6	5
Carolina, W	95	37-69	.536	.472	.606	10-26	.385	11-17		19-24-43	22	24	6	3	3
at NC State	71	23-52	.442	.522	.379	6-25	.240	19-23		8-18-26	16	13	8	1	3
Carolina, W	81	30-73	.411	.378	.444	7-16	.438	14-22		20-34-54	19	21	17	4	12
	57	19-68	.279	.270		2-10	.200	17-24		18-27-45	21	13	17	4 10	8
/s. Maryland					.290										
Carolina, W	99	35-59	.593	.548	.643	11-20	.550	18-25		12-33-45	13	24	10	8	2
rs. Virginia	54	22-68	.324	.312	.333	<b>4-24</b>	.167	6-8	.750	14-14-28	18	12	12	2	4
Carolina, W	83	30-68	.441	.424	.457	5-16	.313	18-23		12-33-45	17	16	16	7	7
at Duke	76	29-70	.414	.412	.417	7-26	.733	11-15		10-28-38	19	17	16	9	10
Carolina, W	79	25-49	.510	.464	.571	5-14	.357	24-33		9-34-43	25	16	15	3	6
vs. Virginia (ACC)	67	17-61	.279	.314	.231	7-25	.280	26-29		13-23-36	27	9	9	2	10
Carolina, L	82	30-64	.469	.500	.438	12-27	.444	10-16		14-14-28	18	14	14	1	8
s. Boston College (ACC)	85	33-54	.611	.667	.567	8-16	.500	11-16	.688	11-25-36	19	22	19	4	8
Carolina, W	69	22-48	.458	.391	.520	5-18	.278	20-25	.800	12-25-37	12	15	17	3	10
vs. Murray State (NCAA)	65	25-65	.385	.324	.464	7-27	.259	8-12	.667	17-16-33	19	5	13	2	9
Carolina, L	60	23-64	.359	.343	.379	10-30	.333	4-4	1.000	13-27-40	15	16	13	10	3
											1	1			

# 2005-06 Season Review 2005-06 HIGHS & LOWS



Carolina	High	Low
Field Goals	38 vs. Cleveland State	20 at USC
Field Goal Attempts	73 vs. Maryland (Feb. 26)	46 at Virginia Tech
FG Percentage	.593 (35x59) vs. Virginia (March 1)	.359 (23x64) vs. George Mason
FG Percentage in a Half	.643, 2nd half vs. Virginia (18x28) (March 1)	.250, 2nd half at USC (8x32)
3-Point Field Goals	13 at Florida State	2 vs. Illinois
3-Point Attempts	30 vs. George Mason	10 vs. Davidson
3-Point Percentage	.619 (13x21) at Florida State	.154 (2x13) vs. Illinois
Free Throws Made	30 vs. Cleveland State	4 vs. George Mason
Free Throw Attempts	46 vs. Cleveland State	4 vs. George Mason
FT Pct. (min. 10 att.)	.929 vs. NC State (26x28)	.522 at USC (12x23)
Offensive Rebounds	24 vs. Cleveland State	6 vs. NC State (Jan. 7)
Defensive Rebounds	36 vs. Cleveland State	14 vs. Boston College (March 11)
Total Rebounds	60 vs. Cleveland State	28 vs. Gardner-Webb
		28 vs. Boston College (March 11)
Rebound Margin	+33 vs. Cleveland State (60-27)	-9 vs. Miami (34-43) (Jan. 14)
Assists	24 at NC State (Feb. 22)	10 at Kentucky
	24 vs. Virginia (March 1)	··· • •
Turnovers	25 at USC	6 at NC State (Feb. 22)
	25 at Virginia Tech	,
Blocked Shots	10 vs. George Mason	0 vs. Gardner-Webb
Steals	20 vs. UNC Asheville	1 vs. Miami (Jan. 14)
Points	112 vs. Cleveland State	59 at USC
Points in a Half	63, 2nd half vs. Cleveland State	24, 2nd half at USC
Scoring Margin	57 vs. Cleveland State (112-55)	-15 at USC (59-74)
	(1.2.5)	
Opponents	High	Low
Field Goals	33 by Boston College (March 11)	17 by Virginia (March 10)
Field Goal Attempts	72 at Maryland (Feb. 2)	50 at Miami (Feb. 12)
FG Percentage	.611 by Boston College (33x54) (March 11)	.279 by Maryland (19x68) (Feb. 26)
FG Percentage in a Half	.667 by Boston College, 1st half (16x24) (March 11)	.231, 2nd half by Virginia (6x26) (March 10)
3-Point Field Goals	12 at USC	2 by UNC Asheville
		2 by Maryland (Feb. 26)
3-Point Attempts	27 by Gardner-Webb	10 by Maryland (Feb. 26)
	27 by Murray State	
3-Point Percentage	.571 at USC (12x21)	.133 by UNC Asheville (2x15)
Free Throws Made	26 by Miami (Jan. 14)	4 by Saint Louis
	26 by Virginia (March 10)	
Free Throw Attempts	34 by Miami (Jan. 14)	6 by Saint Louis
FT Pct (min. 10 att.)	.900 (18x20) at Miami (Feb. 12)	.462 at USC (6x13)
Offensive Rebounds	22 by Santa Clara	6 by Georgia Tech
Defensive Rebounds	28 at Duke (March 6)	12 at Miami (Feb. 12)
Total Rebounds	45 by Maryland (Feb. 26)	22 at Miami (Feb. 12)
Assists	23 by Boston College (Jan. 25)	5 by Murray State
Turnovers	29 by UNC Asheville	8 at NC State (Feb. 22)
		8 by George Mason
Blocked Shots	12 at Virginia (Jan. 19)	0 by Gardner-Webb
		0 by Santa Clara
Steals	16 at USC	3 at NC State (Feb. 22)
Points	87 by Duke (Feb. 7)	47 by UNC Asheville
Points in a Half	55, 1st half by Georgia Tech	20, 1st half by UNC Asheville
		20, 1st half by Davidson
		20, 2nd half by Georgia Tech
		20, 1st half by George Mason

## 2005-06 TOP INDIVIDUAL PERFORMANCES

Points	Free Throws Made
40 by Hansbrough vs. Georgia Tech	14 by Hansbrough vs. Georgia Tech
	14 by Hansbrough vs. NC State (Jan. 7)
Field Goals	, ,
13 by Hansbrough vs. Georgia Tech	Free Throw Attempts
	19 by Hansbrough vs. Georgia Tech
Field Goal Attempts	
18 by Hansbrough vs. Maryland (Feb. 26)	Free Throw Percentage (min. 5 made)
	1.000 on seven occasions, led by Hansbr
Field Goal Percentage (min. 10 attempts)	State (14x14) (Jan. 7)
.765 by Hansbrough vs. Georgia Tech (13x17)	
	Offensive Rebounds
3-Point Field Goals	9 by Hansbrough vs. UC Santa Barbara
6 by Miller at Florida State	
•	Defensive Rebounds
3-Field Goal Attempts	12 by Noel at Maryland (Feb. 2)
10 by Miller at Florida State	
•	Total Rebounds
3-Point Field Goal Percentage	12 by Noel at Maryland
1.000 on four occasions, led by Green at Florida State	12 by Noel at Duke (March 4)
(3x3) and Miller vs. Virginia (March 9) (3x3)	,

Assists
12 by Frasor vs. Saint Louis
Turnovers
8 by Hansbrough at Maryland (Feb. 2)
Blocked Shots
4 by Terry vs. Davidson
4 by Noel vs. George Mason
Steals
8 by Hansbrough vs. UNC Asheville
•
Minutes in Regulation Game
39 by Noel vs. NC State (Jan. 7)

# HISTORY & RECORD BOOK

# **CAROLINA FAST FACTS**

#### ACC Championships

The Tar Heels went 14-2 in ACC play in 2005 and won their 24th regular-season Atlantic Coast Conference championship. UNC has won 15 outright, shared nine others and won 15 ACC Tournament titles. Duke is second with 17 regular-season titles and has also won 16 tournament championships. The Tar Heels last won the ACC Tournament in 1998.

#### **ACC 50**

The Tar Heels placed 12 on the ACC 50th Anniversary Team, more than any other school. Carolina's honorees included Lennie Rosenbluth, Billy Cunningham, Larry Miller, Charles Scott, Bobby Jones, Walter Davis, Phil Ford, James Worthy, Sam Perkins, Michael Jordan, Brad Daugherty and Antawn Jamison.

#### ACC Players of the Year

Ten different Tar Heels have been named ACC Player of the Year, including Larry Miller, who won the award in 1967 and 1968. Other Tar Heel recipients include Lennie Rosenbluth (1957), Pete Brennan (1958), Lee Shaffer (1960), Billy Cunningham (1965), Mitch Kupchak (1976), Phil Ford (1978), Michael Jordan (1984), Antawn Jamison (1998) and Joseph Forte (2001).

#### All-Americas

Forty-seven Tar Heels have earned All-America honors, including 33 first-team honorees. The most recent first-team selection was Tyler Hansbrough in 2005-06.

Phil Ford (1976-78), Mike O'Koren (1978-80) and Sam Perkins (1982-84) earned first-team All-America honors on three occasions. Ford, O'Koren and Perkins and NC State's David Thompson and Virginia's Ralph Sampson are the only three-time, first-team All-Americas in ACC history.


Carolina is third in NCAA history with 13 consensus first-team All-Americas. They include George Glamack (1940 and 1941), Lennie Rosenbluth (1957), Larry Miller (1968), Robert McAdoo (1972), Phil Ford (1977 and 1978), James Worthy (1982), Michael Jordan (1983 and 1984), Sam Perkins (1983 and 1984), Kenny Smith (1987), J.R. Reid (1988), Jerry Stackhouse (1995), Antawn Jamison (1998) and Joseph Forte (2001).

#### AII-ACC

Carolina has placed 65 players on the All-ACC first team, the most in league history. Duke is second with 54. Tyler Hansbrough was a unanimous selection as a freshman in 2005-06.

Seven Tar Heels have earned first-team honors three times – Lennie Rosenbluth (1956-58), York Larese (1959-61), Billy Cunningham

Sally Sather



(1963-65), Charles Scott (1968-70), Phil Ford (1976-78), Sam Perkins (1982-84) and Antawn Jamison (1996-98).

#### Draft Day

Carolina has had 90 players selected in the NBA Draft, including 35 players taken in the first round. The Tar Heels have had 16 players drafted in the first round in the last 18 years. In 2005, Marvin Williams (2nd), Raymond Felton (5th), Sean May (13th) and Rashad McCants (14th) became the first school to have four players taken in the NBA Draft Lottery.

James Worthy and Brad Daugherty were selected No. 1 in the overall draft. Worthy was selected in 1982 by the Lakers; Daugherty was taken No. 1 by Cleveland in 1986.


Michael Jordan was the third player selected in the 1984 Draft behind Hakeem Olajuwon (Houston) and Sam Bowie (Portland).

#### Final Four

Carolina has played in 16 Final Fours, most in the nation. The Tar Heels played in the Final Four in 1946, 1957, 1967, 1968, 1969, 1972, 1977, 1981, 1982, 1991, 1993, 1995, 1997, 1998, 2000 and 2005. The Tar Heels won the NCAA title in 1957, 1982, 1993 and 2005.

Rusty Clark (1967-69), Bill Bunting (1967-69) and Ed Cota (1997-98, 2000) are the only Tar Heels to start in three different Final Fours. Carolina holds the NCAA record for most players who have played in a Final Four with 135.





Final Four MVPs

Sean May had 26 points and 10 rebounds in Carolina's 75-70 win over Illinois in the 2005 NCAA championship game and was named the Most Outstanding Player of the Final Four. May is the third Tar Heel to win that award, along with James Worthy in 1982 and Donald Williams in 1993.

#### 500 ACC Wins

The Tar Heels have won 537 regular-season ACC games, more than any other school in league history. Duke is second with 488 wins. No other ACC school has 400 ACC wins.

#### Freshmen

Carolina has had 11 players named to the ACC All-Freshman Team since its inception in 1992-93. Tyler Hansbrough made the team in 2005-06, joining Marvin Williams, Raymond Felton, Rashad McCants, Jerry Stackhouse, Rasheed Wallace, Antawn Jamison, Ed Cota, Kris Lang, Joseph Forte and Jawad Williams as All-ACC Freshman selections.

Seven Carolina players have been named ACC Rookie of the Year, including Sam Perkins (1981), Michael Jordan (1982), J.R. Reid (1987), Cota (1997), Forte (2000), Marvin Williams (2005) and Hansbrough (2006).

Twenty-three Tar Heels have started their first game, the latest being Bobby Frasor, Marcus Ginyard and Hansbrough in 2005-06.



#### Hall of Famers

Seven former Tar Heel coaches and players are in the Naismith Basketball Hall of Fame, including Larry Brown, coach Ben Carnevale, Billy Cunningham, Robert McAdoo, coach Frank McGuire, coach Dean Smith and James Worthy.

#### National Players of the Year

Nine different Tar Heels have won National Player of the Year honors, including consensus winners Phil Ford (1978), Michael Jordan (1984) and Antawn Jamison (1998). Other winners are Jack Cobb (1926), George Glamack (1940 and 1941), Lennie Rosenbluth (1957), James Worthy (1982), Kenny Smith (1987) and Jerry Stackhouse (1995). Jordan, named by eight organizations as a junior, also was The Sporting News' pick as a sophomore in 1983.

**Associated Press (since 1961) –** Jordan (1984), Jamison (1998)

**Wooden Award (since 1977) –** Ford (1978), Jordan (1984), Jamison (1998)

Naismith Award (since 1969) – Jordan (1984), Jamison (1998)

**NABC** (since 1975) – Ford (1978), Jordan (1984), Jamison (1998)

**USBWA (since 1959) –** Ford (1978), Jordan (1984), Jamison (1998)

# CAROLINA FAST FACTS

#### **NBA Champions**

Michael Jordan won six NBA championship rings. He is one of 13 former Tar Heels who have gone on to win NBA championship rings as players. Those 13 players have accounted for 29 rings. The rest of the ACC has a combined 21 players winning 33 rings.

#### **NBA 50**

In the late 1990s, the NBA selected its All-Time 50 Greatest Players. Former Tar Heels Billy Cunningham, Michael Jordan and James Worthy were named to the team. Carolina, Houston and

LSU were the only schools to have three players on the team.



Carolina is second in NCAA history with 38 appearances, 126 games played and 89 wins in the NCAA Tournament. The Tar Heels established an all-time record with 27 consecutive trips to the Tournament from 1975-2001. UNC has the third-best win percentage (.706) in Tournament history.


#### No. 1

Carolina has been ranked No. 1 in the nation in the Associated Press poll in 15 different seasons since the AP began its rankings in 1948-49. Those seasons include 1957, 1958, 1959, 1978, 1982, 1983, 1984, 1986, 1987, 1988, 1993, 1994, 1995, 1998 and 2001

The Tar Heels have been No. 1 on 84 occasions. Carolina is second in weeks ranked No. 1 in the country behind UCLA (128).

Carolina has been ranked in the Top 10 in 534 polls. That is the second-highest figure in NCAA basketball history. Carolina has appeared in the AP poll 703 times, more than any other school in history. Duke is second in ACC history ranked 564 times.

Carolina is the only school in the country with 12 wins over the No. 1 ranked team in the AP poll, including a victory at Duke in 2006.



#### No. 1 vs. No. 2

Carolina has played in seven games involving the top two ranked teams in the country by the Associated Press poll and the Tar Heels are 7-0 in those games (4-0 as No. 1 and 3-0 as No. 2).

A list of those games:

**March 23, 1957** – No. 1 UNC 54, No. 2 Kansas 53

**Dec. 26, 1981** – No. 1 UNC 82, No. 2 Kentucky 69

**Jan. 9, 1982** – No. 1 UNC 65, No. 2 Virginia 60 **Feb. 4, 1986** – No. 1 UNC 78, No. 2 Ga. Tech

**Feb. 3, 1994** – No. 2 UNC 89, No. 1 Duke 78 **Feb. 5, 1998** – No. 2 UNC 97, No. 1 Duke 73 **Apr. 4, 2005** – No. 2 UNC 75, No. 1 Illinois 70


#### 1,000-Point Scorers

The Tar Heels have had 58 players reach 1,000 points. That figure is the most in the nation. Louisville is second with 57, Duke has 54, Kentucky is fourth with 52 and Kansas is fifth with 48.

Phil Ford (2,290), Sam Perkins (2,145), Lennie Rosenbluth (2,045), Al Wood (2,015) and Charles Scott (2,007) – netted at least 2,000 points.


#### Wins

The Tar Heels have won 1,883 basketball games, the second-most in NCAA history. Carolina, Kentucky (1,926) and Kansas (1,873) are the only programs in the country with at least 1,800 wins.



### CAROLINA BASKETBALL HISTORY





The 1946 Tar Heels, led by (I-r) John Dillon, Bob Paxton, Jim White and Jim Hayworth, made the first Final Four appearance in school history.

**Jan. 27, 1910:** Carolina defeats Virginia Christian, 42-21, in first game.

**Feb. 20, 1915:** Lynchburg YMCA wins 63-20, the most lopsided loss in UNC history (43 points).

**Feb. 28, 1922:** Cartwright Carmichael, Monk McDonald lead UNC to 40-26 win over Mercer for Southern Conference (SoCon) Tournament title.

**March 4, 1924:** 26-16 win over Alabama wins SoCon title and caps 26-0 season. Helms Foundation later selects Carolina as national champions.

**Feb. 18, 1926:** A 17-8 loss to NC State marks the fewest points in UNC history, but two weeks later, Carolina beats Mississippi State to win the SoCon Tournament.

**Feb. 10, 1941:** Two-time All-America George Glamack scores a record 45 points in 76-53 win over Clemson. Later that year, UNC loses to Pittsburgh and Dartmouth in first-ever NCAA Tournament appearance.

**March 21, 1946:** 57-49 win over NYU in Madison Square Garden is Carolina's first in the NCAA Tournament. Five days later, Oklahoma A&M beats UNC, 43-40, in NCAA championship game. Hook Dillon scores 16 for Tar Heels in title game, but Bob Kurland leads A&M with 23.

**Dec. 3, 1951:** 100-57 win over Furman marks the first of 169 games in which Carolina scores 100 or more points. The Tar Heels are 151-18 in those games.

**Feb. 29, 1952:** Duke's Dick Groat scores 48, Bernie Jernicki grabs 31 rebounds in 94-64 Blue Devil win.

**Dec. 1, 1952:** Frank McGuire Era begins with 70-50 win over The Citadel. McGuire would post a 164-58 record in nine seasons.

**Dec. 12, 1953:** 82-56 win over South Carolina is UNC's first ACC game and win.

**Feb. 8, 1954:** Virginia's Buzz Wilkinson scores 48 in 83-69 Wahoo win, most points ever vs. UNC in an ACC game.

**March 4, 1954:** UNC loses first-ever ACC Tournament game, 52-51, to eventual champion NC State.

**Dec. 14, 1955:** Lennie Rosenbluth scores 29 as 16th-ranked Carolina beats fifth-ranked Alabama, 99-77, in UNC's first game as ranked team in AP poll.

**Jan. 14, 1956:** Rosenbluth ties UNC record with 45 points in a 103-99 win at Clemson. The Bronx native goes 15 for 23 from the floor and

15 for 24 from the line.

**Feb. 24, 1956:** Rosenbluth has 31 points and 14 boards in 73-65 win over Duke that clinches UNC's first-ever ACC regular-season title. Tar Heels, 11-3 in ACC, get first ACC Tournament win (over Virginia in quarterfinal), but are upset by #20 Wake Forest in semifinals.

**Dec. 4, 1956:** Rosenbluth sets UNC scoring record with 47 in season-opening win over Furman. Rosenbluth makes 20 of 37 shots from the floor and adds 17 rebounds.

**Dec. 29, 1956:** Carolina beats Wake Forest, 63-55, to win Dixie Classic for first time, one of four UNC wins that year over the Deacons (by a combined 18 points).

**Jan. 30, 1957:** Tar Heels beat Western Carolina, 77-59, in UNC's first-ever game as No. 1 ranked team in the nation (poll released Jan. 22).

**Feb. 5-9, 1957:** Rosenbluth scores eight of UNC's extra-session points in double-overtime win at Maryland followed by a 75-73 win over Duke as Tommy Kearns hits two free throws in the final minute to keep their unbeaten streak alive.

**March 1, 1957:** Rosenbluth scores 40 at Duke to cap perfect 14-0 ACC record. Rosenbluth, the National Player of the Year, sets UNC record averaging 28.0 points for the season.

	NCA	AA DIVISION		DERS IN AL 2006-07 sea		NS	
No.	School	First Year	Yrs.	Wins	Losses	Ties	Pct.
1.	Kentucky	1903	103	1,926	596	1	.764
2.	North Carolina	1911	96	1,883	689	0	.732
3.	Kansas	1899	108	1,873	777	0	.707
4.	Duke	1906	101	1,796	791	0	.694
5.	St. John's (N.Y.)	1908	99	1,689	817	0	.674
6.	Syracuse	1901	105	1,680	771	0	.685
7.	Temple	1895	110	1,656	917	0	.644
8.	Penn	1897	106	1,612	904	2	.641
9.	Indiana	1901	106	1,589	865	0	.648
10.	Utah	1909	98	1,584	814	0	.661

### NCAA DIVISION I LEADERS IN ALL-TIME WINNING PERCENTAGE (entering the 2006-07 season)

No.	School	Season	Yrs.	Won	Lost	Tied	Pct.
1.	Kentucky	1903	103	1,926	596	1	.764
2.	North Carolina	1911	96	1,883	689	0	.732
3.	UNLV	1959	48	980	403	0	.709
4.	Kansas	1899	108	1,873	777	0	.707
5.	Duke	1906	101	1,796	791	0	.694
6.	UCLA	1920	87	1,581	707	0	.691
7.	Syracuse	1901	105	1,680	771	0	.685
8.	St. John's (N.Y.)	1908	99	1,689	817	0	.674
9.	Western Ky.	1915	87	1,526	753	0	.670
10.	Utah	1909	98	1,584	814	0	.661
(sou	rce: NCAA)						



## CAROLINA BASKETBALL HISTORY

CARO	LINA'S	FINAL	
NATIONAL	POLL	<b>RANKINGS</b>	

NATIO	ONAL POLL R	
	Media Poll	Coaches Poll
Year	(Started 1949)	(Started 1951)
1955-56	13th	11th
1956-57	1st	1st
1957-58	13th	12th
1958-59	9th	6th
1959-60	Not Ranked	14th
1960-61	5th	6th
1966-67	4th	3rd
1967-68	4th	4th
1968-69	4th	2nd
1970-71	13th	13th
1971-72	2nd	2nd
1972-73	11th	12th
1973-74	12th	8th
1974-75	9th	10th
1975-76	8th	6th
1976-77	5th	3rd
1977-78	16th	10th
1978-79	9th	3rd
1979-80	15th	15th
1980-81	6th	6th
1981-82	1st	1st
1982-83	8th	8th
1983-84	1st	1st
1984-85	7th	7th
1985-86	8th	8th
1986-87	2nd	3rd
1987-88	7th	8th
1988-89	5th	4th
1990-91	4th	4th
1991-92	18th	12th
1992-93	4th	1st
1993-94	1st	9th
1994-95	4th	3rd
1995-96	25th	24th
1996-97	4th	4th
1997-98	1st	3rd
1998-99	13th	18th
1999-00	Not Ranked	11th
2000-01	6th	10th
2003-04	18th	22nd
2003-04	2nd	1st
2004-05	200 10th	14th
∠005-06	10111	14([]

March 7-9, 1957: Carolina wins first ACC Tournament title with wins over Clemson, Wake Forest and South Carolina. Rosenbluth has 45 in first round over Tigers and hits threepoint play to beat Deacs in semifinals. The 45 points stand today as the ACC Tournament single-game record.

March 22, 1957: Pete Brennan sends national semifinal vs. Michigan State into second overtime with four seconds left and UNC wins, 74-70 in triple overtime. Rosenbluth (31) and Bob Cunningham (19) lead the Tar Heels.

March 23, 1957: No. 1 Carolina beats No. 2 Kansas, 54-53, in another triple overtime classic. Kearns jumps center against 7-0 All-America center Wilt Chamberlain. Rosenbluth scores 20, but fouls out in regulation. UNC center Joe Quigg hits the winning free throws with six seconds left in the third OT and Carolina caps perfect 32-0 season as national champions.

Dec. 21, 1957: Jerry West leads 8th-ranked West Virginia to 75-64 win over No. 1 Carolina in the finals of the Kentucky Invitational, ending UNC's 37-game win streak.

Jan. 14, 1958: Third-ranked UNC beats No. 1 NC State, 72-68, the first of an NCAA record 11 wins over No. 1 ranked teams.

Dec. 29, 1959: York Larese sets ACC record in 75-53 win over Duke by making 21 free throw attempts.

Dec. 2, 1961: Bryan McSweeney and Jim Hudock each score 20 and Larry Brown has 12 points and eight rebounds as Carolina beats Virginia, 80-46, in Dean Smith's first game as head coach.



March 23, 1957: Carolina wins its first NCAA title

Dec. 17, 1962: Yogi Poteet scores 17 and Billy Cunningham grabs 17 rebounds in Dean Smith's first of 13 wins against Kentucky (against only three losses), a 68-66 victory in Lexington.

Jan. 13, 1964: Billy Cunningham scores 40 and has 28 rebounds in 97-88 win over Maryland, one of the Kangaroo Kid's 40 consecutive doubledoubles.

Dec. 7, 1964: Bob Lewis and Billy Cunningham score 23 and 22



Jan. 13, 1964: Billy Cunningham has 40 points and 28 rebounds against Maryland, one of his 40 double-doubles in a row.

points, respectively, and Carolina beats 11thranked Kentucky, 82-67, in Charlotte, Dean Smith's first win over a ranked opponent.


Dec. 4, 1965: UNC beats William and Mary, 82-68, in the first game played at Carmichael Auditorium.

Dec. 16, 1965: Bob Lewis scores a UNCrecord 49 points in 115-80 win over Florida State, a mark that stands today. Lewis goes 18 of 25 from the floor and 13 of 16 from the line and adds seven boards and five assists. He averages 27.4 points that year, second-best ever by a Tar Heel.

March 4, 1966: Mike Lewis hits a free throw to break a 20-all tie and give 2nd-ranked Duke a 21-20 win in the ACC semifinals. John Yokley and Duke's Steve Vacendak share gamescoring honors with six points. Only a combined 36 field goal attempts are taken in a classic delay game. The Blue Devils led 7-5 at half-

March 11, 1967: Carolina had won the ACC regular-season title for the first time under Dean Smith, then beat Duke for the third time, 82-73, to win Smith's first ACC Tournament crown. MVP Larry Miller had 32 points and Lewis added 26.

March 17, 1967: Fourth-ranked Carolina beats No. 5 Princeton for Dean Smith's first NCAA Tournament win. Lewis earns regional MVP honors as UNC beats Boston College the



March 15, 1969: Charles Scott hits a game-winning jump shot to beat Davidson and send Carolina to a second of three straight Final Fours.



Feb. 14, 1976: Walter Davis (left) has 26 points, 11 rebounds and six steals and Mitch Kupchak (right) has 35 points and 21 rebounds in a four-overtime win over Tulane.

next day to advance to the Final Four, where they lose to Dayton in the national semifinal

Feb. 21, 1968: Rusty Clark sets UNC record with 30 rebounds in 83-60 win over Maryland.

March 2, 1968: Thirdranked UNC had already clinched its second straight ACC regular-season title, but lose in triple overtime at 10th-ranked Duke, 87-86. Miller plays all 55 minutes and has 15 points and 15 rebounds.

March 9, 1968: Miller (21 points) earns his second ACC Tournament MVP in a row as Carolina beats NC State, 87-50, still the largest margin in ACC championship game.

#### March 15-16, 1968:

Fourth-ranked Tar Heels beat No. 3 St. Bonaventure and No. 8 Davidson behind regional MVP Rusty Clark to advance to Final Four. Clark has 22 points and 17 rebounds in regional final. Tar Heels beat Ohio State in Final Four, but fall to

Lew Alcindor and UCLA, 78-55, for national title in Los Angeles Sports Arena.

Feb. 26, 1969: Bill Bunting leads balanced effort with 14 points as Tar Heels beat South Carolina in Columbia to wrap up third straight ACC regular-season title.

March 8, 1969: Charles Scott scores 40 points, 29 in the second half, as Carolina beats Duke, 85-74 in ACC title game. Duke leads by nine at the half, but Scott sets ACC championship game scoring record and wins MVP honors.

March 15, 1969: Scott hits the game-winning jumper at the buzzer to beat Lefty Driesell's Davidson Wildcats, 87-85, to win NCAA East Regional and advance to third consecutive Final Four. Carolina loses to Purdue behind Rick Mount's 36 points.

#### **FOUR-YEAR STARTERS** (since 1972-73)

Player	Seasons
Walter Davis	1974-77
Phil Ford	1975-78
Mike O'Koren	1977-80
Sam Perkins	1981-84
Brad Daugherty	1983-86
Kenny Smith	1984-87
Jeff Lebo	1986-89
Ademola Okulaja	1996-99
Jason Capel	1999-2002
Kris Lang	1999-2002

#### **FIRST-GAME STARTERS** (since 1972-73)

The following Carolina players started their first game as freshmen:

their first game as nes	iiiicii.
Name	Season
Phil Ford	.1974-75
Mike O'Koren	.1976-77
James Worthy	.1979-80
Michael Jordan	.1981-82
Kenny Smith	.1983-84
J.R. Reid	
Pete Chilcutt	.1987-88
Rick Fox	.1987-88
Vince Carter	.1995-96
Antawn Jamison	.1995-96
Ed Cota	.1996-97
Brendan Haywood	.1997-98
Jason Capel	
Kris Lang	.1998-99
Joseph Forte	.1999-00
Adam Boone	.2000-01
Jawad Williams	.2001-02
Raymond Felton	.2002-03
Sean May	
Rashad McCants	
Quentin Thomas	.2004-05
Bobby Frasor	.2005-06
Marcus Ginyard	.2005-06
Tyler Hansbrough	.2005-06

Jan. 17, 1970: Scott scores 43 in 91-90 loss to Wake Forest. Later that year, the ACC's leading scorer and co-Male Athlete of the Year scores 41 points in ACC Tournament loss to Virginia. Scott averages 27.1 points, the third-highest mark by a Tar Heel.

March 13, 1971: South Carolina beats UNC, 52-51, on a Tom Owens lay-up at the buzzer in the ACC championship Owens' basket followed a jump ball with just three seconds to play. Lee Dedmon shared MVP honors as a member of the second-place team.

March 27, 1971: Bill Chamberlain scores 34 points and had 10 rebounds as UNC beats Georgia Tech, 84-66, to win the NIT. The Tar Heels also beat Julius Erving and Massachusetts in the first round, Providence and Duke (in the semifinal), all in Madison Square Garden.

**Jan. 29, 1972:** A 92-72 win over Maryland is Carolina's 1,000th victory.

The Terps won the rematch in overtime, but Carolina won the rubber match, 73-59, to win the ACC Tournament. MVP Robert McAdoo averaged 15 points in the Tournament and Dennis Wuycik scored 24 in the championship

March 18, 1972: Second-ranked Carolina beats No. 3 Penn, 73-59, to advance to the Final Four. Wuyick (18), McAdoo (17) and George Karl (16) lead Carolina past the Quakers. McAdoo has 24 points and 15 rebounds in Final Four loss to Florida State, but fouled out with 13 minutes to play. McAdoo declares for the NBA after his junior year, his only year as a Tar Heel, and was selected No. 1 in the NBA Draft.

Jan. 19, 1974: All-America Bobby Jones steals the ball and drives the length of the floor for a game-winning lay-up as time expires in 73-71 win at Duke.

March 2, 1974: Freshman Walter Davis banks in a 35-footer at the buzzer to send the



MILESTONE WIN	S IN CARC	LINA BASKETBALL HISTORY
Victory No.	Score	Opponent
1	42-21	Virginia Christian, Jan. 27, 1911
100	29-23	at Duke, March 7, 1922
200	45-14	Salisbury YMCA, Dec. 10, 1927
300	24-23	at Virginia, Jan. 29, 1934
400	42-38	at Asheboro McCrary Eagles, Dec. 30, 1939
500	55-28	NC State in Southern Conf. Tournament, Feb. 22,1945
600	64-42	South Carolina, Jan. 18, 1950
700	63-55	Wake Forest in Dixie Classic, Dec. 29, 1956
800	100-71	Virginia at Greensboro, N.C., Jan. 13, 1962
900	82-54	Georgia Tech at Charlotte, N.C., Jan. 27, 1968
1,000	92-72	Maryland, Jan. 29, 1972
1,100	79-74	Georgia Tech at Charlotte, N.C., Feb. 6, 1976
1,200	73-70 (OT)	Rutgers at Madison Square Garden, Feb. 14,1980
1,300	64-51	St. John's at Madison Square Garden, Dec. 29, 1983
1,400	96-80	Clemson, Feb. 21, 1987
1.500	92-70	N.C. State, Feb. 7, 1991
1.600	90-67	Pittsburgh, Nov. 29, 1994
1,700	60-45	Virginia, Feb. 11, 1998
1.800	68-65	Connecticut, Jan. 18, 2003
1st ACC Win	82-56	South Carolina, Dec. 12, 1953
1st ACC Tournament Win	81-77	Virginia at Raleigh, N.C., March 1, 1956
1st Win in ACC Final	95-75	South Carolina at Raleigh, N.C., March 9, 1957
1st NCAA Tournament Win	57-49	NYU at Madison Square Garden, March 21, 1946
1st NCAA championship	54-53 (3 OT)	Kansas at Kansas City, Mo., March 23, 1957
1st win under Dean Smith	80-46	Virginia, Dec. 2, 1961
1st NCAA championship		Kansas at Kansas City, Mo., March 23, 1957
1st Final Four under Dean Smith	96-80	Boston College at College Park, Md., March 18, 1967
1st NCAA championship under Dean Smith	63-62	Georgetown at New Orleans, March 29, 1982
Last win in Carmichael Auditorium	90-79	NC State, Jan. 4, 1986
1st win in Smith Center	95-92	Duke, Jan. 18, 1986
2nd NCAA championship under Dean Smith	77-71	Michigan, April 5, 1993
877th win under Dean Smith	73-56	Colorado, March 15, 1997
1st win under Bill Guthridge	84-56	Middle Tennessee State, Nov. 14, 1997
500th ACC win	61-60	Florida State, Feb. 8, 2003
1st win under Roy Williams	90-64	Old Dominion, Nov. 22, 2003
1st Final Four under Roy Williams	88-82	Wisconsin, March 27, 2005
1st NCAA championship under Roy Williams	75-70	Illinois, April 4, 2005

game to overtime, where the Tar Heels beat Duke, 96-92. Carolina trails the Blue Devils by eight points with 17 seconds to play in regulation, but UNC rallies behind Jones, who had four points and a steal.

**March 6-8, 1975:** Phil Ford becomes first freshman to win ACC Tournament MVP honors after leading Carolina to the title with 70-66 victory over defending NCAA champion NC State and David Thompson. Tar Heels beat Wake Forest, 101-100, in overtime in the quarterfinal after trailing by eight points with 50 seconds to play. Brad Hoffman sends the game into overtime with a 12-foot jumper with two seconds to play. Ford scores 29 and UNC needs overtime again to knock out Clemson in semifinals, then scores 24 in championship game win over Norm Sloan's Wolfpack.

**Feb. 14, 1976:** Mitch Kupchak has 35 points and 21 rebounds and Walter Davis has 26 points, 11 boards and six steals as Carolina works four overtimes to beat Tulane, 113-106, in the Louisiana Superdome. It is the longest game in Carolina history.

March 8, 1976: Wally Walker scores 21

points to lead sixth-seeded Virginia to 67-62 win over regular-season champion UNC in ACC championship game. It is the Cavaliers' first and only ACC Tournament title.

**March 5, 1977:** Ford scores 26 and freshman Mike O'Koren adds 21 as Carolina returns the favor from a year before, beating Virginia, 75-69, in the ACC final. Tournament MVP John Kuester handles the ball after Ford fouls out with 5:45 to play and goes 6 for 6 from the line. Ford scores 19 of his 26 in the first half. Bruce Buckley gives UNC the lead for good, breaking a 67-all tie.

**March 17, 1977:** Ford hyper-extends his right elbow, but scores 29 points, including the winning free throw with two seconds left in 79-77 win over Notre Dame (on St. Patrick's Day) in the NCAA East Regional semifinal.

**March 19, 1977:** Walter Davis, playing with a broken finger on his shooting hand, scores 21 points as fifth-ranked UNC beats No. 13 Kentucky, 79-72, to reach the Final Four.

March 26, 1977: O'Koren scores 31 as Tar Heels edge No. 4 UNLV, 84-83, in national semifinal. Carolina loses a second-half lead and the championship two days later to Al McGuire's Marquette Warriors, 67-59.

**Jan. 7, 1978:** The Tar Heels set an NCAA field goal percentage record by making 16 of 17 shots from the floor in the second half. Carolina shoots 94.1 percent in second half of 76-61 victory.

**Feb. 25, 1978:** Ford scores a career-high 34 points on 13 of 19 shooting from the floor in his final game at Carmichael Auditorium, an 87-83 win over Duke. Ford clinches third straight ACC regular-season title with two free throws with six seconds left.

**Dec. 16, 1978:** O'Koren's 18 points and six assists out-duels Magic Johnson's 18 points, six assists and eight turnovers in UNC's 70-69 win over No. 3 Michigan State. The Spartans went on to win the 1979 NCAA title.

**Jan. 17, 1979:** Dudley Bradley steals the ball from Clyde Austin and dunks home the game-winner with seconds to play in a 70-69 win over NC State in a game that stuns the Reynolds Coliseum crowd. Carolina led 40-19, but the Pack came back to take the lead before Bradley's heroics.

**Feb. 24, 1979:** Carolina holds the ball in the first half and fails to score as Duke leads, 7-0, at intermission. The Tar Heels wait 12:25 into the game before attempting a shot. Both teams score 40 in the second half and Duke wins, 47-40, in one of the most famous delay games ever played.

**March 3, 1979:** One week after the 47-40 game in Durham, 7th-ranked Carolina beats No. 5 Duke, 71-63, in ACC Tournament finals. Bradley, the MVP, had 16 points, seven steals and four assists and O'Koren led with 18 points.

**March 11, 1979:** ACC champion Tar Heels, ranked No. 3 in the nation, are upset by Penn, 72-71, in Raleigh in the NCAA Tournament. Quaker forward Tony Price scores 25. Duke loses to St. John's the same day in what was dubbed "Black Sunday."

**Jan. 12, 1980:** Al Wood scores 20 and Dave Colescott adds 18 as 15th-ranked Tar Heels knock off No. 1 Duke at Cameron.

**Feb. 28, 1981:** Gene Banks hit a turnaround baseline jumper to beat Carolina, 66-65, in overtime. Banks scored 25 points. Freshman Sam Perkins led UNC with 24.



March 7, 1981: Carolina overcomes a 36-32 halftime deficit by shooting 63 percent in the second half and beats Maryland, 61-60, in the ACC championship game. James Worthy leads with 19. Jimmy Black's steal and lay-up gives Carolina the lead for good. Perkins scores 22 in quarterfinal vs. NC State and 18 in semifinal vs. Wake Forest and becomes the second freshman to earn ACC Tournament MVP honors.

March 28, 1981: Senior forward Al Wood, who was the West Regional MVP after a 21point, 17-rebound effort in Final 8 win over Kansas State, torches Virginia for 39 points in the Final Four. Wood sets a national semifinal scoring record by making 14 of 19 from the floor and 11 of 13 from the line. Perkins holds National Player of the Year Ralph Sampson to three field goals and 11 points.

March 30, 1981: Isiah Thomas has 23 points, five assists and four steals to lead Indiana past UNC, 63-50, in the NCAA championship game in Philadelphia. Wood leads Carolina with 18 points. The game tips off less than eight hours after an assassination attempt on President Ronald Reagan. The game is almost postponed due to the events in Washington, D.C.

**Nov. 28, 1981:** Michael Jordan scores 12 points in his debut with the top-ranked Tar Heels, a 74-67 win over Kansas.

**Dec. 26, 1981:** Worthy (26), Perkins (21) and Jordan (19) combine for 66 points as No. 1 Carolina beats No. 2 Kentucky, 82-69, in the N.J. Meadowlands. It's the first and only time the two schools that rank 1-2 in all-time victories will play as the top two ranked teams in the AP poll.

**Jan. 9, 1982:** In another 1 vs. 2 match-up, top-rated Carolina edges Virginia, 65-60, despite Sampson's 30 points and 19 rebounds. Worthy and Jordan combine for 33 points.

March 7, 1982: Leading 44-43 with 7:34 to play, Carolina spreads the floor and beats the Cavaliers, 47-45, for the ACC championship. Matt Doherty makes three of four free throws in the final 28 seconds to secure the win and the ACC title. Virginia shoots 67 percent from the floor, but only gets 33 field goal attempts. Worthy leads UNC with 16 points.

March 27, 1982: Perkins scores 25 points and grabs 10 rebounds and Jordan drops in 18 as UNC beats Houston, 68-63, in the Final Four semifinal in New Orleans. The Tar Heels shoot 59 percent from the floor.

NCAA CHAMP	IONSHIPS
School	Titles
UCLA	11
Kentucky	7
Indiana	5
North Carolina	4
Duke	3
Cincinnati	2
Connecticut	2
Kansas	2
Louisville	2
Michigan State	2
NC State	2
Oklahoma State	2
San Francisco	2

TAR HEELS IN THE OLYMPIC Player/Coach	GAMES Team
Larry Brown	1964
Charles Scott	1968
Bobby Jones	1972
Walter Davis	1976
Phil Ford	1976
Bill Guthridge (Assistant Coach)	1976
Mitch Kupchak	1976
Tommy LaGarde	1976
Dean Smith (Head Coach)	1976
Al Wood	1980
Michael Jordan	1984, 1992
Sam Perkins	1984
J.R. Reid	1988
Henrik Rodl (Germany)	1992
Vince Carter	2000
Larry Brown (Assistant Coach)	2000
Larry Brown (Head Coach)	2004
Roy Williams (Assistant Coach)	2004
Note: With the exception of Rodl all of	ther LINC

Note: With the exception of Rodl, all other UNC players and coaches have represented the United States



March 29, 1982: Freshman Michael Jordan hits this game-winning jump shot to lift the Tar Heels to a 63-62 win over Georgetown in the 1982 NCAA championship game in New Orleans.

March 29, 1982: Final Four MVP James Worthy scores a game-high 28 points and Michael Jordan hits the game-winning shot from the left wing with 17 seconds to play as Carolina beats Georgetown, 63-62, in one of the Final Four's greatest championship games ever played. Worthy makes 13 of 17 shots from the floor and has three steals, including one at the end of the game that seals the victory. Jordan scores 16, and Georgetown's freshman center Patrick Ewing has 23 points and 11 rebounds. The win gives Dean Smith his first of two NCAA championships. The Tar Heels trail, 32-31, at halftime, but shoot 61 percent in the second half (11 of 18).

Nov. 30, 1982: Defending NCAA champs drop their first two games against St. John's and Missouri and avoid an 0-3 start when Jordan

comes up with a steal and a spinning, 24-foot jumper at the buzzer to send Tulane game into overtime. Tar Heels prevail, 70-68 in triple OT.

Jan. 15, 1983: Perkins scores 36 in Charlottesville and Tar Heels knock off secondranked Virginia, 101-95.

Feb. 10, 1983: Top-ranked Carolina trails No. 3 Virginia by 16 points in the second half and by 10 with 4:12 to play, but pulls out an improbable 64-63 win, one of the most memorable ever in Carmichael Auditorium. Jordan's offensive rebound basket pulls the Tar Heels to within a point, then Jordan strips Rick Carlisle of the ball and slams home the go-ahead basket.

Dec. 3, 1983: Second-ranked Carolina wins at Stanford, 88-75, to give Dean Smith his

# 4-Time NCAA Champs

# CAROLINA BASKETBALL HISTORY

500th victory.

**Feb. 12, 1984:** Joe Klein scores 20 as Eddie Sutton's Arkansas Razorbacks upset No. 1 Carolina, 66-65, in Pine Bluff, Ark. Jordan scores 21 in defeat.

**March 3, 1984:** Playing his final home game, Matt Doherty hits a runner in the lane that ties the game at the end of regulation and the Tar Heels beat Duke in two overtimes, 96-83, to preserve a perfect 14-0 mark in the ACC. Jordan and Perkins, also playing in their Carmichael finales, score 25 apiece and Steve Hale has 13 assists.

March 22, 1984: Freshman guard Steve Alford scores 27 points to lead unranked Indiana to a 72-68 win over No. 1 Carolina in the NCAA second round in Atlanta. Perkins scores 26 in his final game as a Tar Heel and finishes his career first at UNC in rebounding and second in scoring. Jordan battles foul trouble and an injured finger, scoring 13 points in just 26 minutes before fouling out. The Hoosiers shoot 69 percent (11 for 16) in the second half and 65 percent for the game.

**Dec. 27, 1985:** Ranzino Smith and Kevin Madden both score 17 points to lead nine players in double figures as Carolina scores a school-record 129 points in 129-45 win over Manahattan in Miami.

**Jan. 4, 1986:** Brad Daugherty scores 28 points in 90-79 win over NC State in the final regular-season game played in Carmichael Auditorium. The Tar Heels conclude play there with a 169-20 record.


**Jan. 18, 1986:** Hale scores 28 and Daugherty adds 23 and 11 rebounds as No. 1 Carolina beats No. 3 Duke, 95-92, in first game played in the Smith Center.

**Feb. 4, 1986:** Daugherty's 22 points and Joe Wolf's 14 points, 13 rebounds lead No. 1 UNC past No. 2 Georgia Tech, 78-77, in overtime in Atlanta.

**Feb. 20, 1986:** Len Bias scores 35 points to lead Maryland to 77-72, overtime win, UNC's first defeat in the Smith Center.

**March 7, 1987:** Joe Wolf scores 27 and Jeff Lebo nets 22 in 84-82, double-overtime win over Virginia in the ACC semifinals. The next day, sixth-seeded NC State goes 14 for 14 from the line and beats the top-seeded Tar Heels, 67-66, for the ACC title.

March 21, 1987: No. 2 ranked Carolina is



Kenny Smith was the starting point guard on two Tar Heel teams that went undefeated in ACC play — the 1983-84 and 1986-87 squads.

upset by No. 10 Syracuse, 79-75, in the NCAA East Regional final. Rony Seikaly leads the Orange with 26 points. Kenny Smith has 25 points and seven assists in his final game as a Tar Heel.

**Nov. 21, 1987:** In a rematch of the previous year's regional final, Carolina beats No. 1 ranked Syracuse, 96-93, in overtime in the Hall of Fame Classic. Playing without a suspended J.R. Reid, the Tar Heels rally from an 11-point halftime deficit. Ranzino Smith (21), Lebo (20) and freshmen Rick Fox (15) and Pete Chilcutt (14) lead UNC.

**March 19, 1988:** Carolina shoots a school-record 79.0 percent from the floor (49 of 62) in 123-97 rout over Loyola Marymount in NCAA Tournament second round. Ranzino Smith makes 11 of 14 shots en route to 27 points. UNC has 36 assists on 49 baskets. Carolina has 26 turnovers, 20 more than Loyola, and wins by 26.

**Nov. 18, 1988:** Lebo sets school record with 17 assists in 111-84 win over Chattanooga in Preseason NIT.

**Jan. 18, 1989:** Playing without Lebo, who was injured in 106-83 loss at Virginia the previous game, UNC beats No. 1 and unbeaten Duke, 91-71, in Cameron. Scott Williams scores 22 to lead the Tar Heels.

**March 12, 1989:** Steve Bucknall's three-point play with 1:46 left breaks a 66-all tie and Tournament MVP J.R. Reid leads with 14 points as UNC beats Duke, 77-74, in Atlanta to win Carolina's first ACC championship in seven years. The game is one of the most intense in ACC history. Carolina commits 26 turnovers, but holds Duke to 39 percent shooting, including 3 of 23 from three-point range.

**Nov. 24, 1989:** King Rice's bank shot at the buzzer beats James Madison, 80-79, in the first round of the Maui Classic. Carolina rallies from a 79-70 deficit with less than a minute to play.

**Dec. 27, 1989:** Rice (22) and Fox (20) lead seven Tar Heels in double figures as UNC beats Kentucky, 121-110, in Louisville. It is the highest scoring, non-overtime game in UNC history.

**March 17, 1990:** Fox banks in the gamewinner as time expires and eighth-seeded Carolina beats No. 1 ranked and top-seed Oklahoma, 79-77, in the NCAA second round.

**Jan. 9, 1991:** Hubert Davis scores 25 in a 105-73 win over Maryland, Dean Smith's 700th win. He is the first ACC coach to win 700 games.

**Feb. 7, 1991:** Carolina beats NC State, 92-70, in Chapel Hill. The night before, the same teams play in Raleigh, a 97-91 Wolfpack win. The Feb. 7 game, which is also Carolina's 1500th victory, is re-scheduled from Jan. 15, 1991, because of the outbreak of the Gulf War.


**March 10, 1991:** Tournament MVP Rick Fox scores 25, Hubert Davis adds 17 and Rice has seven assists and no turnovers as Carolina routs Duke, 96-74, in ACC championship game. Duke had won both regular-season games.

**March 24, 1991:** NCAA East Regional MVP Rick Fox and Hubert Davis each score 19 points as Carolina holds off Mark Macon and Temple, 75-72, to advance to the Final Four for the first time since 1982. Macon scores 31 and narrowly misses a long three-pointer at the buzzer that would sent the game to overtime.

**March 30, 1991:** Hubert Davis leads all scorers with 25 points, but Carolina shoots 38 percent for the game (3 of 18 from three-point range) and falls to Kansas, 79-73, in Indianapolis in the Final Four. The Jayhawks are coached by former UNC assistant Roy Williams.

**Feb. 2, 1992:** Derrick Phelps sets UNC record for steals with nine in 86-76 win at Georgia Tech.





April 5, 1993: Eric Montross scores 16 points as Carolina downs Michigan 77-71 for Dean Smith's second national championship.

Feb. 5, 1992: In a game most remembered for blood streaming down the back of Eric Montross' head, UNC beats defending NCAA champion and No. 1 Duke, 75-73, causing the students to rush the floor for the first time ever at the Smith Center.

Feb. 8, 1992: Carolina trails Wake Forest by 22 points, but rallies for an 80-78 win on Brian Reese's buzzer-beating jumper. The Deacons led by 11 with 6:17 to play, before a 10-0 run by UNC. Hubert Davis leads the Tar Heels with 30.

Dec. 29, 1992: Jalen Rose's offensive rebound basket at the buzzer gives No. 6 Michigan a 79-78 win over No. 5 Carolina in the semifinals of the Rainbow Classic in Honolulu. The teams would meet again later that season.

**Jan. 27, 1993:** Florida State leads by 17 at halftime and 73-54 with less than nine minutes to play. Carolina reels off 15 straight points, however, and takes the lead for good on a George Lynch steal and dunk with just under two minutes to play. Donald Williams seals the win at the free throw line as UNC outscores the Seminoles, 28-4, over the last nine minutes.

March 28. 1993: Cincinnati's Nick Van Exel scores 21 first-half points and the Bearcats lead Carolina by as many as 15 in the first half. Then Derrick Phelps clamps down on Van Exel and East Regional MVP George Lynch scores 21 and grabs 14 rebounds in 75-68 overtime win to send Carolina to the Final Four. Lynch

had 22 against Arkansas in the regional semifinal. Donald Williams had 22 and 20 in the two regional games.

April 5, 1993: Final Four MVP Donald Williams score 25 points for the second Final Four game in a row, Montross scores 16 and Lynch posts his fourth straight double-double as Carolina avenges earlier loss to Michigan with 77-71 victory. The win gives Dean Smith his second NCAA championship. Williams hits 5 of 7 three-pointers in both Final Four games, including a 78-68 win over Roy Williams-led Kansas in the semifinal.

**Feb. 3, 1994:** Carolina prevails, 89-78, in the first-ever meeting against Duke in which the schools are ranked 1-2 in the country. Secondranked Tar Heels get 18 points, six assists and no turnovers from Phelps.

March 12, 1994: ACC Tournament classic as UNC erases five-point deficit late in regulation and beats Wake Forest, 86-84 in overtime. Dante Calabria send the game to overtime and Jerry Stackhouse wins it. It is Dean Smith's 800th win.

March 20, 1994: No. 1 Carolina is knocked out of the NCAA Tournament in the second round, 75-72, by Boston College.

Feb. 2, 1995: Stackhouse (25), Rasheed Wallace (25) and Donald Williams (24) combined for 74 points and Carolina beats Duke, 102-100, in double overtime. Blue Devil guard Jeff Capel sends the game into second overtime with long three-pointer, but a Jeff McInnis steal and basket provides the winning margin for

March 11-12, 1995: Wallace scores 33 in overtime win over Marvland in ACC semifinals, then sprains an ankle late in the championship game against Wake Forest. The Deacons, led by 37 points from Randolph Childress, beat Carolina, 82-80, in overtime.

March 25, 1995: No. 4 Carolina beats No. 2 Kentucky, 74-61, in Birmingham to advance to Final Four. Regional MVP Jerry Stackhouse has 18 points, 12 rebounds, six assists, two steals and two blocks. UNC falls to Arkansas in the Final Four, in part due to a leg injury Stackhouse suffers 12 seconds into the national semifinal.

Jan. 8, 1997: Carolina leads Maryland in Chapel Hill by 22, but the Terps outscore UNC, 41-9, to win 85-75. UNC would begin ACC play 0-3 and avoids an 0-4 start by outscoring NC State 12-0 in the final two minutes of a 5956 win on Jan. 15.

Feb. 12, 1997: Ed Cota's baseline floater with 4.5 seconds to play gives Carolina a 45-44 win at NC State. It is the fewest points ever by Carolina in a Dean Smith victory.

March 8-9, 1997: ACC Tournament MVP Shammond Williams scores 24 in semifinals vs. Wake Forest and 23 in championship vs. NC State as Carolina wins ACC Tournament for 13th and final time under Dean Smith.

March 15, 1997: Carolina beats Colorado, 73-56, in NCAA Tournament second round in Winston-Salem. The news of the day is the win is Dean Smith's 877th, breaking Adolph Rupp's all-time record for coaches.

March 23. 1997: Shammond Williams scores 22 and Vince Carter adds 18 as Carolina beats Louisville, 97-74, to send Dean Smith to his 11th Final Four. Smith would coach his final game, a 66-58 loss to Arizona, in Indianapolis on March 29, 1997.

Oct. 9, 1997: Dean Smith retires after 36 years as head coach. Bill Guthridge, Smith's assistant for 30 years, is named head coach. Guthridge leads UNC to a 34-4 record, ACC title and Final Four berth, and is named National Coach of the Year.

Feb. 5, 1998: Antawn Jamison, the 1998 National Player of the Year, scores 35 points as No. 2 Carolina beats No. 1 Duke, 97-73.



March 25, 1995: Dean Smith, Rasheed Wallace and No. 4 Carolina beat No. 2 Kentucky to advance to





**Feb. 8, 1998:** Shammond Williams scores 42 in 107-100 double overtime win at Georgia Tech.

**Feb. 11, 1998:** Carolina wins its 1700th game, a 60-45 victory at Virginia.

**March 8, 1998:** Jamison shakes off a leg injury and earns ACC Tournament MVP honors with 22 points and 18 rebounds. The Tar Heels score last 15 points in 83-68 win over topranked Duke in ACC Tournament championship. Carolina later advances to Final Four as the top-ranked team with a 75-64 win over Connecticut, but is upset by 7th-ranked Utah, 65-59.

**March 19, 2000:** Joseph Forte scores 17 points and Ed Cota has 10 assists to lead No. 8 seed Carolina to a 60-53 win over top seed Stanford in the NCAA second round.

**March 24-26, 2000:** Wins over Tennessee and Tulsa send Bill Guthridge to his second Final Four in three years as head coach. Freshman Joseph Forte scores 28 in 59-55 regional final win over Tulsa. Guthridge retires in June 2000 with a three-year record of 80-28.

**Nov. 10-11, 2000:** Carolina beats Winthrop, 66-61, in Matt Doherty's first game as head coach. The next night, Forte drops 38 on Tulsa to set the Smith Center scoring record.

**Dec. 4-17, 2000:** Brendan Haywood and Jason Capel post triple-doubles in wins over Miami and Buffalo, respectively.

**Feb. 1, 2001:** Haywood hits two free throws with one second to play to give UNC an 85-83 win at Duke. Forte is sensational with 24 points, 16 rebounds, six assists and three steals.

**Jan. 9, 2002:** Juan Dixon scores 29 as Maryland beats UNC, 112-79, the most points ever allowed by Carolina in a regulation game. The Tar Heels would finish the year 8-20, missing the NCAA Tournament for the first time since 1974.

**Nov. 18, 2002:** Rashad McCants scores 28 points in his freshman debut and starts with Raymond Felton and Sean May – the first time in history the Tar Heels start three freshmen – in 85-55 win over Penn State.

**Nov. 27, 2002:** McCants scores 25 as Tar Heels upset Roy Williams and No. 2 Kansas, 67-56, in Preseason NIT semifinals. UNC knocks off Stanford two nights later to win the title.



Apr. 4, 2005: Sean May and Carolina top Illinois 75-70 for Roy Williams' first national championship.

**Jan. 18, 2003:** McCants scores 27 as UNC upsets No. 6 Connecticut, 68-65. The win is Carolina's 1,800th, making UNC only the second school to have 1.800 wins.

**Feb. 8, 2003:** Jawad Williams scores 20 in 61-60 win over Florida State, making UNC the first school with 500 ACC victories.

**March 14, 2003:** Three weeks after losing by 40 points at Maryland, Carolina upsets the Terps, 84-72, in ACC quarterfinals behind 25 points from Jawad Williams and 20 points, 10 assists from Felton.

**Nov. 22, 2003:** Carolina beats Old Dominion, 90-64, in Roy Williams' first game as head coach. Williams took over the program on April 14, 2003, two weeks after Doherty resigned. Doherty went 53-43 in three seasons.

**Dec. 7, 2003:** Felton sets a UNC record with 18 assists against George Mason.

**Dec. 20, 2003:** Wake Forest tops Carolina, 119-114 in triple overtime, in one of the ACC's most memorable regular-season games ever played.

**Jan. 17, 2004:** No. 9 Carolina beats No. 1 Connecticut, 86-83, as McCants scores 27, including UNC's final 10 points. His three-pointer with six seconds to play beats the Huskies, who later that year win the NCAA title.

**March 6, 2005:** Marvin Williams' three-point play with 17 seconds left gives Carolina a 75-73 win over Duke as the Tar Heels clinch first in the ACC regular-season standings outright for the first time since 1993. Sean May has a game-high 26 points and 24 rebounds, the most ever by a player in the Smith Center.

**March 27, 2005:** May earns Syracuse Regional MVP honors with 29 points and 12 rebounds in an 88-82 win over Wisconsin that sends Roy Williams to the Final Four for the first time as UNC's head coach. McCants hits a go-ahead three-pointer late and blocks a Badger three attempt to preserve the win.

**April 2, 2005:** Senior captain Jawad Williams scores 20 points and the Tar Heels hold Michigan State to 29 percent shooting from the floor in the second half in an 87-71 UNC win in the national semifinals.

**April 4, 2005:** Marvin Williams tips in the game-winner with 1:17 to play, Final Four MVP Sean May has a game-high 26 points and Raymond Felton makes key plays down the stretch as No. 2 Carolina beats No. 1 Illinois, 75-70, to win UNC's fourth NCAA title and the first for Coach Roy Williams. Felton hits a three to break a 65-all tie, then adds a steal and three clutch free throws in the final minute. The Illini, who had been ranked No. 1 since early December and had just one loss all year, went 12 for 40 from three-point range.

**June 28, 2005:** Carolina becomes first school to have four lottery selections in one NBA Draft as Marvin Williams (2), Felton (5), May (13) and McCants (14) go in the first 14 picks.

**Feb. 15, 2006:** Tyler Hansbrough scores an ACC-freshman-record 40 points in an 82-75 win over Georgia Tech in the Smith Center.

**March 4, 2006:** Carolina beats No. 1 Duke 83-76 on Senior Night in Durham. The Tar Heels' four freshmen (Bobby Frasor, Marcus Ginyard, Danny Green and Tyler Hansbrough) out-scored Duke's four seniors (including first-team All-Americas J.J. Redick and Shelden Williams), 55-51.

2006-07 CAROLINA BASKETBALL

### **DEAN SMITH**





### 36 Seasons 879-254 (.776)

#### **EDUCATION**


B.A., Communications Kansas '53

- ✓ Smith has more wins (879) than any other coach in NCAA Division I history.
- ✓ In 36 years, Smith coached Carolina to 11 Final Fours, two national titles and 13 ACC Tournament Championships.
- ✓ More than 96 percent of Smith's lettermen graduated.
- ✓ From 1981 to 1989, Carolina was ranked in the final Top 10 of both the Associated Press and coaches' poll each year.
- ✓ The Tar Heels shot 50 percent or better in 23 of Smith's 36 seasons.
- ✓ Smith was named the second-best coach in college basketball history (behind John Wooden) by the NABC in 2000.
- ✓ Smith was inducted into the Naismith Memorial Basketball Hall of Fame in Springfield, Mass., in 1983. He was also inducted into the North Carolina Hall of Fame in 1981. In 2006, he was named to the inaugural class of the National Collegiate Basketball Hall of Fame (along with James Naismith, John Wooden, Oscar Robertson and Bill Russell).
- ✓ Smith was voted ACC Coach of the Year eight times in 1967, 1968, 1971, 1976, 1977, 1979, 1988 and 1993.

When ESPN's award-winning Sports Century program selected the greatest coaches of the 20th Century, it came to no surprise that Carolina basketball coach Dean Smith was among the top seven of all-time. Smith joined other legends Red Auerbach, Bear Bryant, George Halas, Vince Lombardi, John McGraw and John Wooden as the preeminent coaches in sports history.

Smith's tenure as Carolina's basketball coach from 1960-97 is a record of remarkable achievement and consistency. In 36 seasons at UNC, Smith's teams had a record of 879-254. His teams won more games than those of any other Division I men's basketball college coach in history.

- Under Smith, the Tar Heels won at least 20 games for 27 straight years and 30 of his final 31. No coach in history has ever produced that many consecutive 20-win seasons.
- Carolina was ranked in the final Top 10 of both the Associated Press and coaches' polls each year from 1981-89. That nine-year run is the second-longest streak of Top 10 finishes in history, exceeded only by UCLA's 13-year string from 1967 to 1979.
- The Tar Heels were ranked among the nation's final Top 15 teams in 28 of his last 31 seasons, missing only in 1970, 1990 and 1996, and were among the Top 10 on 23 occasions during that period. Smith's teams finished the season ranked No. 1 in at least one of the two major polls four times (1982, 1984, 1993 and 1994).
- Smith's teams were also the dominant force in the ACC. The Tar Heels under Smith had a record of 364-136 in ACC regular-season play, a winning percentage of .728.
- The Tar Heels finished at least third in the ACC regular-season standings for 33 successive seasons. In that span, Carolina finished first 17 times, second 11 times and third five times.
  - Smith's teams finished in the ACC upper division all



Dean Smith was named the 1997 Sports Illustrated Sportsman of the Year.

but one time. That was in 1964, when Caolina was fifth and had its only losing record in ACC regular-season play under Smith at 6-8.

- Carolina won 13 ACC Tournaments under Smith. Mike Krzyzewski of Duke ranks second in ACC Tournament titles with 10.
- His teams played in 11 Final Fours, second in number only to Wooden, who had 12.
- Smith's teams made a record 23 consecutive appearances in the NCAA Tournament. Arizona's Lute Olson has the second-longest streak in history at 22.
- In his last 31 years, Smith led the Tar Heels into the NCAA Tournament 27 times. That is an NCAA record (now shared with Bob Knight).
- Carolina reached the Sweet 16 of NCAA play each season from 1981-93. That 13-year streak is the second-longest in Tournament history to a 14-year stretch by UCLA from 1967 to 1980.

The awards and accolades continue to be given to Smith, even after he stepped down as Carolina's head coach on October 9, 1997. Smith was named Sportsman of the Year by Sports Illustrated, Honorary Coach of the Year by the United States Olympic Committee, received the Arthur Ashe Award for Courage at the annual ESPY Awards, and was honored with special awards for contributions to basketball by the Atlanta Tipoff Club and New York Athletic Club.

In 2006, he was named to the inaugural class of the National Collegiate Basketball Hall of Fame (along with James Naismith, John Wooden, Oscar Robertson and Bill Russell).

Smith also became the first recipient of the Mentor Award for Lifetime Achievement, given by the University of North Carolina Committee on Teaching Awards for "a broader range of teaching beyond the classroom."

He's recognized throughout the sports world for his character, his innovations to the game and his ability to have established Carolina's program as one of the greatest in college basketball. Smith's players consistently produce on the floor, in the classroom and in life.

When Smith broke Rupp's record in 1997, his coaching peers had this to say.

John Wooden: "What's more impressive to me about Dean than the record is how good he is as a teacher of basketball. I've always said he's a better teacher of basketball than anyone else. I couldn't begin to teach players the things Dean has taught them. I've admired him because there's more to him than just wins."

Bob Knight: "Let me say some things that he won't say. He's going to say an awful lot about teams and that's the way it should be. But let me put it in perspective. His being able to do that and do it at a single institution, do it through all the years without ever having a problem with any kind of recruiting violation or probation, is a very singular accomplishment in college basketball. I think it's a great achievement, indicative of a guy who really knows how to coach and has decided from day one that things are going to be done the absolute right way. He's not going to tell you, but just take my word for it. That's a great, great accomplishment for a coach."

*Mike Krzyzewski:* "It's singularly such a tremendous accomplishment. Whatever is written about him in a pos-





# History & Record Book DEAN SMITH

WINNINGEST NCAA MEN'S BASKETBALL C	OACHES
BY VICTORIES ENTERING THE 2006-07 S	EASON
nach (Teams Coached)	Vrs

	DI VIOIOMEO ENTEMNO THE 2000-07 CEAC	914	
	Coach (Teams Coached)	Yrs	Wins
1.	Dean Smith (North Carolina)	36	879
2.	Adolph Rupp (Kentucky)	41	876
3.	Bob Knight* (Army, Indiana, Texas Tech)	40	869
4.	Don Meyer* (Hamline, Lipscomb, Northern St.)	34	841
5.	Jim Phelan (Mt. St. Mary's)	49	830
6.	Clarence Gaines (Winston-Salem State)	47	828
7.	Jerry C. Johnson (LeMoyne-Owen)	47	821
8.	Herb Magee* (Philadelphia Univ.)	39	813
9.	Eddie Sutton (Creighton, Arkansas, Kentucky, Oklahoma St.)	36	798
10.	"Lefty" Driesell (Davidson, Maryland, James Madison, Ga. St.)	41	786
*ind	icates active coach in 2006-07		
(sol	irce: NCAA)		

itive sense he justly deserves. I know he'll give credit, as we all would, to the players who have played for us, but in this situation the praise for him should rise well above that for the players who played for him."

**Roy Williams:** "He has a basketball program, he doesn't have a team. And when you have a program, you're concerned about the kids' entire lives, their entire existence ... and what they're going to do after they leave you and what kind of effect you can have on them as they mature."

Dave Odom: "What boggles the mind about him, at least to me, are the numbers of nights he's gone into the arena and been ready to compete on every single possession. I've not done it anywhere close to half as often and there are nights when it seems the season will never end. And yet, he's there, ready to go, always figuring out a way to beat you. Whenever I think about it, I shake my head in wonder."

Terry Holland: "He has been a target for all of us who coached in the ACC to shoot for. It is not always the most pleasant position to be in. The Carolina program was the measuring stick to everybody who came into the league. He has been willing to be the measuring stick. He helped create national exposure not only for North Carolina, but also for the other ACC teams as well and made us all improve our programs."

Perhaps his greatest form of praise on a worldwide level came when a group of his peers, including Hall of Fame coaches Henry Iba, Pete Newell and Auerbach, chose Smith to coach the U.S. Olympic basketball team in the 1976 Montreal Games. The Americans finished a controver-

sial second to the Soviet Union at Munich in 1972. Smith was given the challenge of trying to develop a team to regain the Gold Medal against a group of improving international teams.

He named his long-time assistant, Bill Guthridge, and Georgetown's John Thompson, to be his assistants on the Olympic Team staff. Smith's teaching skills were put to one of their toughest tests.

Smith molded a group of college all-stars into a cohesive unit during a few short weeks in that summer of 1976 and led them to the gold medal, sweeping through the Games undefeated and beating Yugoslavia in the championship game. Emphasizing a tough pressure defense and a fast-breaking, attacking style on offense, the Americans returned to the top of the international game.

Just as Smith used his talents to develop that 1976 all-star team into an Olympic champion, he has prepared a host of players for successful careers in the NBA.

"UNC is a plus-four school," Orlando Magic Vice President of Basketball Operations-Player Personnel John Gabriel said about Smith's teams, "meaning that if I rate a player as the 10th-best player in the NBA Draft, being a Tar Heel automatically jumps him to number six. The plusfour rating is based upon the success of former Tar Heels in the NBA."

The Miami Heat's Pat Riley, who coached former Tar Heel standout James Worthy to three world titles with the Los Angeles Lakers, is another believer in Smith's program.

"We always look for players from North Carolina," said Riley. "If we could draft players every year from North Carolina, we'd do it. You know they know how to play. The players are so full of character like James and Michael Jordan. I have a lot of respect for Coach Smith. I'm the beneficiary of a man who has taught all these guys how to play the game. When they come to the pros, they're refined. They're ready to step right in."

During his last 31 seasons, since Smith's Tar Heels won their first ACC title in 1967, the Tar Heels had a record of 813-207, winning 79.7 percent of their games.

In 23 of those 31 seasons, Carolina won either the ACC regular-season, tournament or both. Most schools are happy just to win 20 games in a season. At Carolina, it became a habit. No school in the country won more total games in that 31-year period than Carolina. UCLA was second with 751. The Tar Heels also had the most wins over his last 20 seasons with 539, and over his last 10 years with 268.

For Smith and his players, the word "class" applied to the team's exemplary sportsmanship on the court, to its excellent academic performance and to Smith's belief that basketball involves many complexities that must be learned over the course of time — that coaching and playing the game is a classroom situation in its own right.

Smith's teams have won championships at every level. There were NCAA titles in 1982 and 1993 and the NIT in 1971. His gold medal-winning team at the 1976 Summer Olympic Games makes Smith one of only three men in history to coach teams to that troika of an NCAA title, NIT championship and Olympic victory. The others are Pete Newell and Bob Knight.

Smith's coaching skills and dedication to playing with class are the reasons he was inducted into the Naismith Memorial Basketball Hall of Fame in Springfield, Mass., in 1983. He was also inducted into the North Carolina Sports Hall of Fame in 1981.


A key to Smith's success was his ability to change Carolina's style to fit his personnel. He favored an offense which used the fast break when-

ever possible and featured a quick passing attack. But, he was also comfortable in a more disciplined style of play. He liked to play multiple defenses to confuse opponents. However, his preference was a pressure, man-to-man to speed up the action.

The fast-breaking attack, great teamwork in a set offense and steals produced by the defense resulted in a number of easy baskets. Along with good shot selection, those things have helped Carolina annually rank among the best shooting teams in the nation. Carolina failed to hit at least 50 percent from the field just four time in his last 27 years. Even in those four seasons, Carolina topped the ACC in field goal shooting each year.

Among Smith's many innovations were the run-and-jump defense, the scramble defense out of man-to-man pressure defense, the point zone, team huddles at the foul line, double-teaming the screen-and-roll, the free-lance passing game and multiple screens against zone defenses.

Born February 28, 1931, in Emporia, Kan., Dean Edwards Smith grew up as the son of



# History & Record Book DEAN SMITH

**ACC TOURNAMENT TITL** 

Frank McGuire (N. Carolina & S. Carolina)

**ACC REGULAR-SEASON TITLES WON BY COACH** 

Name, School Dean Smith (North Carolina)

Name, School(s) Dean Smith (North Carolina)

Mike Krzyzewski (Duke)

Everett Case (NC State)

Mike Krzvzewski (Duke)

Vic Bubas (Duke)

Vic Bubas (Duke)

ES WON BY COACH

Titles

Titles

17

13

Years in ACC

Years in ACC 36

36

26

10

11

26



public school teachers. He graduated from Topeka High School in 1949 and went to the University of Kansas on an academic scholarship. He played varsity basketball and baseball and freshman football for the Jayhawks. He was a member of Jayhawk basketball teams that won the NCAA title in 1952 and finished second in 1953.

Smith was an assistant coach at Kansas to Phog Allen and Dick Harp, then served in the U.S. Air Force as a lieutenant. While in the service, he played and coached basketball in Germany. Smith served for three years as an assistant basketball coach under Bob Spear, recognized by his peers as one of the outstanding coaches in the history of the game, and one year each as head baseball and head golf coach at the United States Air Force Academy. In 1958, the late Frank McGuire asked him to join his staff at Carolina as an assistant coach. Smith served as an assistant under McGuire for three years before McGuire resigned to become head coach of the NBA's Philadelphia Warriors in the summer of 1961. At that time, Carolina Chancellor William Aycock tapped the 30-year-old Smith to become UNC's head coach.

Smith shared his knowledge of the game with a talented group of assistants. Many of his assistants went on to head coaching jobs, including Larry Brown, Roy Williams, John Lotz, Kenny Rosemond, Eddie Fogler, Randy Wiel and Bill Guthridge.

Smith's talents do not lie solely in tutoring quality college coaches as is evidenced by the number of outstanding players who have gone on to professional careers after their days in Chapel Hill. In Smith's 36-year tenure, more than 50 of his players went on to play pro basketball in the NBA or ABA and more played in other professional leagues both in the United States and overseas.

Six of Smith's players won rookie of the year awards in either the NBA or ABA, including Charlie Scott, Robert McAdoo, Walter Davis, Phil Ford, Michael Jordan and Vince Carter.

"Coach taught me the game, when to apply speed, how to use your quickness, when to use that first step, or how to apply certain skills in certain situations," says Jordan. "Dean Smith gave me the knowledge to score 37 points a game and that's something people don't understand."

Smith coached players who went on to become doctors, lawyers and businessmen. Better than 95 percent of his lettermen earned their degrees.

**NBA head coach George Karl:** "I don't think any of the lettermen can really express the family atmosphere that he's built, the tradition that he's built of loyalty and camaraderie. It's a fraternity that's very much admired by basketball people in the world."

*Michael Jordan:* "The camaraderie that he has with his players goes a long way. He's taught a lot of us similar traits and we've accepted that and we've moved on as players and people. That's something we treasure more so than maybe our basketball experience — the things that we learned away from the game.

"He's like a second father to me. When I first left school I was unsure, nervous, scared, going into a situation I wasn't really comfortable with and I didn't know if I was ready for it. He calmed me down with a fatherly attitude, taking me under his wing and teaching me a lot of things about being an adult."

*Phil Ford:* "My first impression of Coach Smith was honesty. He didn't promise me playing time. In fact, he told me I might have to play on the junior varsity my first year. That kind of set me back. But my mom

YEAR-BY-YEAR WITH DEAN SMITH AT NORTH CAROLINA	YEAR-BY-YEAR	WITH DEAN	SMITH AT	NORTH	<b>CAROLINA</b>
--	--------------	-----------	----------	-------	-----------------

Year	Overall W-L	Pct.	ACC W-L	ACC Regular Season Finish	ACC Tournament Finish		nal Polls a Coaches	Post-Season Finish
1961-62	8-9	.471	7-7	Tied 4th	Quarterfinalist			
1962-63	15-6	.714	10-4	3rd	Semifinalist			
1963-64	12-12	.500	6-8	5th	Semifinalist			
1964-65	15-9	.625	10-4	Tied 2nd	Quarterfinalist			
1965-66	16-11	.593	8-6	Tied 3rd	Semifinalist			
1966-67	26-6	.813	12-2	1st	Champion	4th	3rd	NCAA 4th Place
1967-68	28-4	.875	12-2	1st	Champion	4th	4th	NCAA Finalist
1968-69	27-5	.844	12-2	1st	Champion	4th	2nd	NCAA 4th Place
1969-70	18-9	.667	9-5	Tied 2nd	Quarterfinalist			NIT Final 16
1970-71	26-6	.813	11-3	1st	Finalist	13th	13th	NIT Champion
1971-72	26-5	.839	9-3	1st	Champion	2nd	2nd	NCAA 3rd Place
1972-73	25-8	.758	8-4	2nd	Quarterfinalist	11th	12th	NIT 3rd Place
1973-74	22-6	.786	9-3	Tied 2nd	Semifinalist	12th	8th	NIT Final 16
1974-75	23-8	.742	8-4	Tied 2nd	Champion	9th	10th	NCAA Final 16
1975-76	25-4	.862	11-1	1st	Finalist	8th	6th	NCAA Final 32
1976-77	28-5	.848	9-3	1st	Champion	5th	3rd	NCAA Finalist
1977-78	23-8	.742	9-3	1st	Semifinalist	16th	10th	NCAA Final 32
1978-79	23-6	.793	9-3	Tied 1st	Champion	9th	3rd	NCAA Final 32
1979-80	21-8	.724	9-5	Tied 2nd	Semifinalist	15th	15th	NCAA Final 32
1980-81	29-8	.784	10-4	2nd	Champion	6th	6th	NCAA Finalist
1981-82	32-2	.941	12-2	Tied 1st	Champion	1st	1st	NCAA Champion
1982-83	28-8	.778	12-2	Tied 1st	Semifinalist	8th	8th	NCAA Final 8
1983-84	28-3	.903	14-0	1st	Semifinalist	1st	1st	NCAA Final 16
1984-85	27-9	.750	9-5	Tied 1st	Finalist	7th	7th	NCAA Final 8
1985-86	28-6	.824	10-4	3rd	Quarterfinalist	8th	8th	NCAA Final 16
1986-87	32-4	.889	14-0	1st	Finalist	2nd	3rd	NCAA Final 8
1987-88	27-7	.794	11-3	1st	Finalist	7th	8th	NCAA Final 8
1988-89	29-8	.784	9-5	Tied 2nd	Champion	5th	4th	NCAA Final 16
1989-90	21-13	.618	8-6	Tied 3rd	Quarterfinalist			NCAA Final 16
1990-91	29-6	.829	10-4	2nd	Champion	4th	4th	NCAA Final 4
1991-92	23-10	.697	9-7	3rd	Finalist	18th	12th	NCAA Final 16
1992-93	34-4	.895	14-2	1st	Finalist	4th	1st	NCAA Champion
1993-94	28-7	.800	11-5	2nd	Champion	1st	9th	NCAA Final 32
1994-95	28-6	.823	12-4	Tied 1st	Finalist	4th	3rd	NCAA Final 4
1995-96	21-11	.656	10-6	3rd	Quarterfinalist	25th	24th	NCAA Final 32
1996-97	28-7	.800	11-5	Tied 2nd	Champion	4th	4th	NCAA Final 4
36 Years	879-254	.776	364-1 (.728)	36	13 ACC titles			2 NCAA titles 11 Final Fours

really liked that because she said, 'Phil, if he's not out here promising you that you will start, that means you go there and work hard and do the best that you can do, then he won't be out promising your job to another high school player.' And if you think about it, that made a lot of sense."

Larry Brown: "Nobody's done it better over a longer period of time

than he has. He won in the '60s, '70s, '80s and '90s and if you look at his teams, they've always been innovative, he hasn't been lost or left behind. He's always stayed ahead. He's kept young. He's learned to deal with all kinds of athletes and the changes we've all faced."

Smith was the winningest coach in the history of the NCAA Tournament with 65 victories (currently second). In 36 ACC Tournaments, he had a coaching record of 58-23, a winning percentage of .716.

Smith, who played for the legendary Phog Allen at Kansas in the early 1950s, is one of only two men to both play on and coach an NCAA championship team. Smith was a member of the Jayhawk squad that won college basketball's top prize in 1952. He then coached the Tar Heels to national titles in 1982 and 1993. Knight is the other person to accomplish the feat. Bob Knight played on Ohio State's 1960 championship team and then coached Indiana to three titles.

After taking Carolina to the NCAA championship game in 1977, Smith was named National Coach of the Year by the NABC. He received similar honors from the U.S. Basketball Writers Association and Basketball Weekly in 1979 and from Medalist in 1982. He was named the Naismith National Coach of the Year in 1993 after leading the Tar Heels to the national crown.

In 1993, the Atlantic Coast Sportswriters Association named Smith the ACC Coach of the Year, an honor he received on seven other occasions as well—1967, 1968, 1971, 1976, 1977, 1979 and 1988.



# FRANK McGUIRE & BILL GUTHRIDGE

HEAD COACHING RECORD

#### Frank McGuire



164-58, nine seasons

COACHING HIGHLIGHTS

Is the only coach in history to win ACC titles at two different

✓ Is a member of the Naismith

Hall of Fame

✓ Coached Carolina to the 1957

✓ Was a three-time national

EDUCATION

schools.

/ St. John's ' 36

NCAA championship

coach of the year.

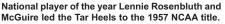
Frank McGuire came to Chapel Hill prior to the 1952-53 season after five seasons at St. John's. His 1952 team had reached the NCAA championship game before losing to Kansas.

His nine-year record was 164-58. Carolina finished first or tied for first place in the Atlantic Coast Conference standings five times in UNC COACHING RECORD this period.

> With his many contacts among New York high school coaches, he developed a pipeline of top talent for Carolina. This "underground railroad" brought players like Lennie Rosenbluth, Tommy Kearns, Pete Brennan, Joe Quigg and Bob Cunningham to Chapel Hill. They were the starters on McGuire's greatest team - the 1957 squad that went

> > to Carolina.

The 1957 Final Four Kansas City is regarded as one of the most exciting ever played. Carolina topped Michigan State, 74-40, in a triple-overtime semifinal game. The



next game the Tar Heels had to go three overtimes again before outlasting Kansas, featuring Wilt Chamberlain, 54-53.

McGuire hired Dean Smith to be his top assistant prior to the 1958-59 season. Smith replaced McGuire when he moved to the NBA in 1961.

As coach of the Philadelphia Warriors, he led his team to a 49-31 record. The Warriors-with Hall of Famers Paul Arizin, Tom Gola and Chamberlain—lost to the Boston Celtics in the Eastern Conference

McGuire returned to the college ranks for the 1964-65 season at South Carolina. He compiled a 283-142 record in 16 seasons with the Gamecocks. That gave him a career record of 549-236 in 30 years. He led South Carolina to its only ACC regular-season title in 1970 and only ACC Tournament championship in 1971.

McGuire, a member of the Naismith Hall of Fame, was the first coach in history to win 100 games at three schools and also to take two schools to the NCAA championship game. He remains the only man in history to win ACC titles at two schools.

He was named national coach of the year three times—in 1952 at St. John's, 1957 at Carolina and 1970 at South Carolina.

80-28, three seasons

✓ B.S., Mathematics Kansas State '60

COACHING HIGHLIGHTS

✓ Won more games (58) in his

first two years than any coach in

NCAA record for most wins by a

✓ Was just the second coach in

Final Fours in his first three sea

history to lead teams to two

coach of the year in 1997-98.

✓ Was a part of 14 Final Fours. including one as a player, 11 as

an assistant coach and two as a

NCAA history and shares the

three-year coach (80).

sons as a head coach. ✓ Was the consensus national

Tom Copeland/News & Record

head coach

✓ M.A., Education

Kansas State '63

**EDUCATION** 

#### Bill Guthridge

Bill Guthridge led the Tar Heels to two Final Fours in three years as head coach and was consensus National Coach of the Year in 1998. He won more games than any college head coach in history after two seasons and tied Everett Case for most coaching vic-

> tories after three years. He played or coached in 14 Final Fours, more than any person in NCAA history. That includes two as a head coach at Carolina, 10 as a Tar Heel assistant coach, and one each as a player and assistant coach at his alma mater, Kansas State.

> Guthridge was Dean Smith's assistant for 30 years. He joined the UNC staff in 1967 after five years as assistant to Tex Winter at Kansas State. In his 33 seasons at Carolina, the Tar Heels won two NCAA championships (1982 and 1993), played in 12 Final Fours, won the ACC Tournament championship 13 times and played in the ACC Tournament championship game a total of 22 times. The Tar Heels finished first or tied for first in the ACC regular season 16 times, finished second or tied for second in the ACC regular season 11 times, and finished

> > third or tied for third in the ACC regular season six times.

> > He was a part of 867 wins in 33 seasons at Carolina and 960 college coaching victories overall, including 93 wins on the staff at Kansas State. He was on the sidelines for a record 73 NCAA Tournament victories. including 71 at Carolina and two at Kansas State.

> > The Parsons, Kan., native posted an 80-28 record in three seasons as Carolina's head coach. Guthridge led the 1998 and 2000 UNC teams to the Final Four. He joined Ohio State's Fred Taylor as just the second man in history to lead

teams to two Final Fours in his first three seasons as a head coach. He was named National Coach of the Year in 1997-98 by the National Association of Basketball Coaches, the Atlanta Tipoff Club (Naismith Award), CBS/Chevrolet, the Columbus (Ohio) Touchdown Club and The Sporting News. That year, UNC went 34-4 and Guthridge set the NCAA record for wins by a first-year head coach with 34. He directed UNC to the 1998 Atlantic Coast Conference Tournament championship and was named the ACC Coach of the Year.

He coached 1997-98 National Player of the Year Antawn Jamison and 1998-99 NBA Rookie of the Year Vince Carter, both of whom entered the NBA Draft after their junior seasons. In his tenure at UNC, he coached five National Players of the Year, six ACC Players of the Year, five ACC Rookies of the Year and 28 first-team All-ACC players. He also coached 66 players who were selected in the NBA and/or ABA Drafts.

Guthridge was an assistant coach along with Hall of Famer John Thompson under Dean Smith in 1976 when the United States won the Olympic gold medal in Montreal.

32-0 and swept the NCAA title. McGuire also brought New York-area stars like York Larese, Doug Moe, Donnie Walsh, Larry Brown and Billy Cunningham

The highlight of McGuire's Tar Heel career was the 1957 season. Rosenbluth was one of the national scoring leaders, averaging 28.0 points a game. Of Carolina's 32 victories, 13 were by 10 points or



2006-07 CAROLINA BASKETBALL

# NCAA TOURNAMENT HISTORY



#### **NCAA TOURNAMENT RECORDS**

Team

Kentucky North Carol **UCLA** Kansas Indiana

ALL-TIME APPEARANCES	8
	No.
	47
lina	38
	38
	35
	33

#### ALL-TIME CONSECUTIVE APPEARANCES

Team	No.
North Carolina, 1975-2001	27
Arizona, 1985-present	22
Indiana, 1986-2003	18
Kansas, 1990-present	17
Kentucky, 1992-present	15
Georgetown, 1979-92	14
UCLA, 1989-2002	14
Cincinnati, 1992-2005	14

#### **ALL-TIME TOURNAMENT GAMES**

Team	No.
Kentucky	139
North Carolina	126
UCLA	115
Duke	112
Kansas	108

#### ALL-TIME TOURNAMENT WINS

Team	No.
Kentucky	97
North Carolina	89
Duke	85
UCLA	84
Kansas	73

#### TOURNAMENT WINNING PERCENTAGE

TOURNAMENT WINNING TEROENTAGE		
Team	Pct. (Record)	
Duke	.759 (85-27)	
UCLA	.730 (84-31)	
North Carolina	.706 (89-37)	
Kentucky	.698 (97-42)	
UNLV	.698 (30-13)	

### Carolina's **NCAA Tournament Success**

#### NCAA Tournament Appearances (38)

1941, 1946, 1957, 1959, 1967, 1968, 1969, 1972, 1975, 1976, 1977, 1978, 1979, 1980, 1981, 1982, 1983, 1984, 1985, 1986, 1987, 1988, 1989, 1990, 1991, 1992, 1993, 1994, 1995, 1996, 1997, 1998, 1999, 2000, 2001, 2004, 2005, 2006

#### NCAA Championships (4)

1957, 1982, 1993, 2005

#### NCAA Championship Game Appearances (8)

1946, 1957, 1968, 1977, 1981, 1982, 1993, 2005

#### NCAA Final Four Appearances (16)

1946, 1957, 1967, 1968, 1969, 1972, 1977, 1981, 1982, 1991, 1993, 1995, 1997, 1998, 2000, 2005

#### NCAA Elite Eight Appearances (21)

1941, 1946, 1957, 1967, 1968, 1969, 1972, 1977, 1981, 1982, 1983, 1985, 1987, 1988, 1991, 1993, 1995, 1997, 1998, 2000, 2005

#### NCAA Sweet 16 Appearances (26)

1946, 1957, 1967, 1968, 1969, 1972, 1975, 1977, 1981, 1982, 1983, 1984, 1985, 1986, 1987, 1988, 1989, 1990, 1991, 1992, 1993, 1995, 1997, 1998, 2000, 2005











# NCAA TOURNAMENT HISTORY

Opponent	Record	Last Played
Air Force	1-0	2004
Alabama-Birmingham	1-0	1986
Alabama	2-1	1992
Arizona	0-2	1997
Arkansas	1-2	1995
Auburn	1-0	1985
Boston College	2-1	1994
California	1-0	1997
Canisius	1-0	1957
Cincinnati	1-0	1993
Colorado	1-0	1997
Connecticut	1-0	1998
Dartmouth	0-1	1941
Davidson	2-0	1969
Dayton	0-1	1967
Drake	0-1	1969
Dusquene	1-0	1969
East Carolina	1-0	1993
Eastern Michigan	1-0	1991
Fairfield	1-0	1997
Florida	0-1	2000
Florida State	0-1	1972
George Mason	0-1	2006
Georgetown	2-0	1995
Georgia	0-1	1983
Houston	1-1	1992
Illinois	1-0	2005
Indiana	0-2	1984
Iowa State	2-0	2005
James Madison	2-0	1983
Kansas	2-1	1993
Kansas State	1-0	1981
Kentucky	2-0	1995

1-0

2-1

1-0

0-1

1-0

3-1

3-0

1-0

1994

1997

1988

1977

1992

1993

2005

1985

CAROLINA VS. OPPONENTS IN THE NCAA TOURNAMENT

Missouri	1-0	2000
Murray State	2-0	2006
Navy	1-1	1998
New Mexico State	1-0	1975
New Orleans	1-0	1996
New York	1-0	1946
North Texas	1-0	1988
Northeastern	1-0	1991
Notre Dame	3-0	1987
Oakland	1-0	2005
Ohio State	3-1	1992
Oklahoma	1-0	1990
Oklahoma A&M	0-1	1946
Pennsylvania	2-1	1987
Penn State	0-1	2001
Pittsburgh	1-1	1981
Princeton	2-0	2001
Purdue	1-1	1977
Rhode Island	1-0	1993
San Francisco	0-1	1978
South Carolina	1-0	1972
Southern	1-0	1989
St. Bonaventure	1-0	1968
Southwest Missouri St.	1-0	1990
Stanford	1-0	2000
Syracuse	1-2	1987
Temple	2-0	1991
Tennessee	1-0	2000
Texas	0-1	2004
Texas A&M	0-1	1980
Texas Tech	0-1	1996
Tulsa	1-0	2000
UCLA	1-1	1989
UNC Charlotte	1-0	1998
UNLV	1-0	1977
Utah	2-1	1998
Villanova	3-1	2005
Virginia	1-0	1981
Weber State	0-1	1999
Wisconsin	1-0	2005
Yale	1-0	1957
Total	89-37	

Tom Copeland/News & Record

Middle Tennessee State

Liberty

Louisville

Marquette

Michigan


Miami (Ohio)

Michigan State

Loyola Marymount



Future NFL star Julius Peppers helped lead the Tar Heels to the 2000 Final Four.



Carolina reached its fourth Final Four in six years in 1972.

HOW UNC PERFORMS (by seed)						
Seed	W-L	Year(s)				
1	34-7	1979, 1982, 1984, 1987, 1991,				
		1993, 1994, 1997, 1998, 2005				
2	19-7	1981, 1983, 1985, 1988, 1989,				
		1995, 2001				
3	3-4	1980, 1986, 1999, 2006				
4	2-1	1992				
6	2-2	1996, 2004				
8	6-2	1990, 2000				

	unc vs	. SEEDS
	IN NCAA TOUR	NAMENT PLAY
Seed	W-L	Last Faced (opponent)
1	7-2	2005 (Illinois)
2	3-4	1998 (Utah)
3	4-5	2004 (Texas)
4	4-4	2000 (Tennessee)
5	5-1	2005 (Michigan State)
6	5-1	2005 (Wisconsin)
7	4-1	2001 (Penn State)
8	4-1	1998 (UNC Charlotte)
9	7-2	2005 (Iowa State)
10	4-0	1991 (Temple)
11	3-1	2006 (George Mason)
12	1-0	1991 (Eastern Michigan)
13	1-0	1992 (Miami of Ohio)
14	2-1	2006 (Murray State)
15	5-0	2001 (Princeton)
16	7-0	2005 (Oakland)

#### UNC'S WON-LOSS RECORD AT NCAA TOURNAMENT SITES

Site	Record	Last
Atlanta, Ga.	3-2	1989
Austin, Texas	4-0	2000
Birmingham, Ala.	5-1	2000
Charlotte, N.C.	7-0	2005
Cincinnati, Ohio	2-0	1992
College Park, Md.	6-0	1977
Dallas, Texas	0-1	1990
Dayton, Ohio	1-2	2006
Denton, Texas	0-1	1980
Denver, Colo.	1-1	2004
East Rutherford, N.J.	5-1	1993
El Paso, Texas	1-0	1981
Greensboro, N.C.	3-0	1998
Hartford, Conn.	2-0	1998
Houston, Texas	0-1	1986
Indianapolis, Ind.	0-3	2000
Kansas City, Mo.	2-0	1957
Landover, Md.	1-1	1994
Lexington, Ky.	0-2	1992
Los Angeles, Calif.	2-2	1972
Louisville, Ky.	0-4	1969
Madison, Wis.	0-2	1941
Morgantown, W.Va.	2-0	1972
New Orleans, La.	5-1	2001
New York, N.Y.	3-2	1959
Ogden, Utah	2-0	1986
Philadelphia, Pa.	3-1	1981
Providence, R.I.	1-1	1975
Raleigh, N.C.	5-1	1982
Richmond, Va.	1-1	1996
St. Louis, Mo.	2-0	2005
Salt Lake City, Utah	4-0	1988
San Antonio, Texas	0-1	1998
Seattle, Wash.	1-3	1999
South Bend, Ind.	2-0	1985
Syracuse, N.Y.	7-1	2005
Tallahassee, Fla.	2-0	1995
Tempe, Ariz.	0-1	1978
Winston Salem, N.C.	4-0	1997
Totals	89-37	



# NCAA TOURNAMENT RESULTS

at Wisconsin Field House, Madison, Wis. Att.: 12.500 Pittsburgh L. 20-26

■ Eastern Regional Third Place, Mar. 22 at Wisconsin Field House, Madison, Wis.

Dartmouth L, 59-60 Att.: 13,000

#### 1946 (2-1)

■ Eastern Regional Semifinal, Mar. 21 at Madison Square Garden, New York, N.Y. W, 57-49 Att.: 18,000 NYU

■ Eastern Regional Final, Mar. 23 at Madison Square Garden, New York, N.Y. W, 60-57\* Att.: 18,400

■ Championship Mar 26 at Madison Square Garden, New York, N.Y. Oklahoma A&M L, 40-43 Att.: 18,479

#### 1957 (5-0)

■ East Regional First Round, Mar. 12 at Madison Square Garden, New York, N.Y. W 90-74 Att: 16 589

■ East Regional Semifinal, Mar. 15 at The Palestra, Philadelphia, Pa. W. 87-75 Att: 9.114 Canisius

■ East Regional Final, Mar. 16 at The Palestra, Philadelphia, Pa. W, 67-58 Att: 6,431 Syracuse All-Regional Team: Pete Brennan, Lennie Rosenbluth, Tommy Kearns

■ Final Four Semifinal, Mar. 22 at Municipal Auditorium. Kansas City, Mo. Michigan State W, 74-70\*\*\* Att: 10,100

■ NCAA Championship, Mar. 23 at Municipal Auditorium, Kansas City, Mo.
Kansas W, 54-53\*\*\*Att.: 10,500 All-Final Four Team: Pete Brennan, Lennie

at Madison Square Garden, New York, N.Y. Navy L. 63-76 Att.: 14.562

#### 1967 (2-2)

■ East Regional Semifinal, Mar. 17 at Cole Field House, College Park, Md.
Princeton W, 78-70\* Att.: 13,043

■ East Regional Final, Mar. 18 at Cole Field House, College Park, Md. Boston College W, 96-80 Att.: 13,043 All-Regional Team: Bob Lewis (MOP), Larry

■ Final Four Semifinal, Mar. 24 at Freedom Hall, Louisville, Ky. L, 62-76 Dayton Att : 18 889

■ National Third Place, Mar. 25 at Freedom Hall, Louisville, Ky. Houston L, 62-84 Att.: 17.755

#### 1968 (3-1)

■ East Regional Semifinal, Mar. 15 at Reynolds Coliseum, Raleigh, N.C. St. Bonaventure W, 91-72 Att.: 12,600

■ East Regional Final, Mar. 16 at Reynolds Coliseum, Raleigh, N.C. W, 70-66 Att.: 12,600 All-Regional Team: Rusty Clark (MOP), Larry Miller Charles Scott

■ Final Four Semifinal, Mar. 22 at Sports Arena, Los Angeles, Calif. W, 80-66 Att.: 14,991 Ohio State

■ NCAA Championship, Mar. 23 at Sports Arena, Los Angeles, Calif. L, 55-78 Att.: 14,438 UCLA All-Final Four Team: Larry Miller



Walter Davis

#### 1969 (2-2)

■ East Regional Semifinal, Mar. 13 at Cole Field House, College Park, Md. Duquesne W, 79-78 Att.: 13,112

■ East Regional Final, Mar. 15 at Cole Field House, College Park, Md. Davidson W, 87-85 Att.: 13,166 All-Regional Team: Charles Scott (MOP), Bill

■ Final Four Semifinal, Mar. 20 at Freedom Hall, Louisville, Ky. Purdue L, 65-92 Att.: 18,889

■ National Third Place, Mar. 22 at Freedom Hall, Louisville, Ky. L, 84-104 All-Final Four Team: Charles Scott

#### 1972 (3-1)

■ East Regional Semifinal, Mar. 16 at W. Virginia Univ. Coliseum, Morgantown, W.Va.

South Carolina W, 92-69 Att.: 10,430

■ East Regional Final, Mar. 18 at W. Virginia Univ. Coliseum, Morgantown, W.Va.

W, 73-59 Att.: 10,078 All-Regional Team: Dennis Wuycik (MOP), George Karl, Robert McAdoo

■ Final Four Semifinal, Mar. 23 at Sports Arena, Los Angeles, Calif. Florida State L, 75-79 Att.: 13,756

■ National Third Place, Mar. 25 at Sports Arena, Los Angeles, Calif. Louisville W, 105-91 Att.: 13,262 All-Final Four Team: Robert McAdoo

#### 1975 (2-1)

■ East Regional First Round, Mar. 15 at Charlotte Coliseum, Charlotte, N.C. W, 93-69 Att.: 11.666 New Mexico State

■ East Regional Semifinal, Mar. 20 at Providence Civic Center, Providence, R.I. I 76-78 Att 10 981 Syracuse

■ East Regional Third Place, Mar. 22 at Providence Civic Center, Providence, R.I. Boston College W, 110-90 Att.: 9,295 All-Regional Team: Brad Hoffman, Mitch

#### 1976 (0-1)

■ Mideast Regional First Round, Mar. 13 at University of Dayton Arena, Dayton, Ohio L, 64-79 Att.: 13,458 Alabama

#### 1977 (4-1)

■ East Regional First Round, Mar. 12 at Reynolds Coliseum, Raleigh, N.C. W, 69-66 Att.: 12,400

■ East Regional Semifinal, Mar. 17 at Cole Field House, College Park, Md. W, 79-77 Att.: 14,500 Notre Dame

■ East Regional Final, Mar. 19 at Cole Field House College Park, Md. Kentucky W, 79-72 Att.: 14,500 All-Regional Team: John Kuester (MOP),

■ Final Four Semifinal, Mar. 26 at The Omni, Atlanta, Ga.

Nevada-Las Vegas W, 84-83 Att.: 16,086 ■ NCAA Championship, Mar. 28

at The Omni, Atlanta, Ga. L, 59-67 Att.: 16,086 Marguette All-Final Four Team: Walter Davis, Mike

#### 1978 (0-1)

■ West Regional Second Round, Mar. 11 at University Activity Center, Tempe, Ariz. San Francisco L. 64-68 Att.: 11.213

#### 1979 (0-1)

No. 1 Seed in the East Regional ■ East Regional Second Round, Mar. 11 at Reynolds Coliseum, Raleigh, N.C. (9) Pennsylvania L, 71-72 Att.: 12,400

#### 1980 (0-1)

No. 3 Seed in the Midwest Regional ■ Midwest Regional Second Round, Mar. 9

at North Texas Coliseum, Denton, Texas (6) Texas A&M L, 61-78\*\* Att.: Att.: 9,885

No. 2 Seed in the West Regional ■ West Regional Second Round, Mar. 15 at Special Events Center, El Paso, Texas W, 74-57 Att.: 8.500 (10) Pittsburgh

■ West Regional Semifinal, Mar. 19 at Special Events Center, Salt Lake City, Utah
(3) Utah
W, 61-56 Att.: 15,429

■ West Regional Final, Mar. 21 at Special Events Center, Salt Lake City, Utah (8) Kansas State W, 82-68 Att.: 15,429 All-Regional Team: Al Wood (MOP), Sam Perkins, James Worthy

■ Final Four Semifinal, Mar. 28 at The Spectrum, Philadelphia, Pa. (1) Virginia W, 78-65 Att.: 18,276

■ NCAA Championship, Mar. 30 at The Spectrum, Philadelphia, Pa.
(3) Indiana L. 50-63 Att.: 18.276 All-Final Four Team: Al Wood

#### 1982 (5-0)

No. 1 Seed in the East Regional ■ East Regional Second Round, Mar. 13 at Charlotte Coliseum, Charlotte, N.C. (9) James Madison W, 52-50 Att.: 11,400

■ East Regional Semifinal, Mar. 19 at Reynolds Coliseum, Raleigh, N.C. W. 74-69 Att.: 12.400 (4) Alabama



■ East Regional Final, Mar. 21 at Reynolds Coliseum, Raleigh, N.C. (3) Villanova W. 70-60 Att.: 12.400 All-Regional Team: James Worthy (MOP), Jimmy Black, Sam Perkins

■ Final Four Semifinal, Mar. 27 at Louisiana Superdome, New Orleans, La. W, 68-63 Att.: 61,612

■ NCAA Championship, Mar. 29 at Louisiana Superdome, New Orleans, La.

Georgetown W, 63-62 Att.: 61,612 All-Final Four Team: James Worthy (MOP), Michael Jordan, Sam Perkins

#### 1983 (2-1)

No. 2 Seed in the East Regional ■ Fast Regional Second Round, Mar. 19 at Greensboro Coliseum, Greensboro, N.C. (10) James Madison W, 68-49 Att.: 14,865

■ East Regional Semifinal, Mar. 25 at The Carrier Dome, Syracuse, N.Y. (3) Ohio State W, 64-51 Att.: 23,286

■ East Regional Final, Mar. 27 at The Carrier Dome, Syracuse, N.Y. (4) Georgia L, 77-82 Att.: 22,984 All-Regional Team: Michael Jordan

#### 1984 (1-1)

No. 1 Seed in the East Regional
■ East Regional Second Round, Mar. 17 at Charlotte Coliseum, Charlotte, N.C. (8) Temple W, 77-66 Att.: 11,666

■ East Regional Semifinal, Mar. 22 at The Omni, Atlanta, Ga. L, 68-72 Att.: 16,723 vs. (4) Indiana All-Regional Team: Sam Perkins

#### 1985 (3-1)

No. 2 Seed in the Southeast Regional
■ Southeast Regional First Round, Mar. 14 at Joyce Athletic and Convocation Center, South Bend, Ind. (15) Middle Tenn. St. W. 76-57 Att.: 10.751

■ Southeast Regional Second Round, Mar. 16 at Joyce Athletic and Convocation Center.

South Bend, Ind. (7) Notre Dame W, 60-58 Att.: 10,751

■ Southeast Regional Semifinal, Mar. 22 at Birmingham-Jefferson Coliseum, Birmingham, Ala. W. 62-56 Att.: 16.843 (11) Auburn

■ Southeast Regional Final, Mar. 24 at Birmingham-Jefferson Coliseum, Birmingham, Ala.

L, 44-56 Att.: 9,407 (8) Villanova All-Regional Team: Brad Daugherty, Kenny Smith

#### 1986 (2-1)

No. 3 Seed in the West Regional ■ West Regional First Round, Mar. 13 at Dee Events Center, Ogden, Utah W, 84-72 Att.: 11,531

■ NCAA West Regional Second Round, Mar.

at Dee Events Center, Ogden, Utah (6) Ala.-Birmingham W, 77-59 Att.: 11,234

■ NCAA West Regional Semifinal, Mar. 20 at The Summit, Houston, Texas
(2) Louisville L. 79-94 Att.: 10.936 All-Regional Team: Brad Daugherty

#### 1987 (3-1)

No. 1 Seed in the East Regional
■ East Regional First Round, Mar. 12 at Charlotte Coliseum, Charlotte, N.C. (16) Pennsylvania W. 113-82 Att : 11 232

■ East Regional Second Round, Mar. 14 at Charlotte Coliseum, Charlotte, N.C. W. 109-97 Att.: 10.936 (9) Michigan





### **History & Record Book** NCAA TOURNAMENT RESULTS

- East Regional Semifinal, Mar. 19 at Brendan Byrne Arena, East Rutherford, N.J. (5) Notre Dame W. 74-68 Att.: 19.532
- East Regional Final, Mar. 21 at Brendan Byrne Arena, East Rutherford, N.J. (2) Syracuse L, 75-79 Att.: 19,552 All-Regional Team: J.R. Reid

#### 1988 (3-1)

No. 2 Seed in the West Regional
■ West Regional First Round, Mar. 17 at Jon M. Huntsman Center, Salt Lake City,

(15) North Texas W, 83-65 Att.: 12,514

■ West Regional Second Round, Mar. 19 at Jon M. Huntsman Center, Salt Lake City, Utah

(10) Loyola Marymount W, 123-97 Att.: 14,062

■ West Regional Semifinal. Mar. 25 at The Kingdome, Seattle, Wash.

(3) Michigan W, 78-69 Att.: 23,229

■ West Regional Final, Mar. 27 at The Kingdome, Seattle, Wash. L, 52-70 Att.: 22,470 All-Regional Team: J.R. Reid

#### 1989 (2-1)

No. 2 Seed in the Southeast Regional ■ Southeast Regional First Round, Mar. 17 at The Omni, Atlanta, Ga. W, 93-79 Att.: 12,297

■ Southeast Regional Second Round, Mar. 19

at The Omni, Atlanta, Ga W. 88-81 Att.: 12.821 (7) UCLA

■ Southeast Regional Semifinal, Mar. 23 at Rupp Arena, Lexington, Ky.
vs. (3) Michigan L, 87-92 Att.: 22,314 All-Regional Team: J.R. Reid

#### 1990 (2-1)

No. 8 Seed in the Midwest Regional ■ Midwest Regional First Round, Mar. 15 at Frank Erwin Special Events Center, Austin,

(9) SW Missouri State W, 83-70 Att.: 10,705

■ Midwest Regional Second Round, Mar. 17 at Frank Erwin Special Events Center, Austin.

(1) Oklahoma W 79-77 Att : 15 844

■ Midwest Regional Semifinal, Mar. 22 L, 73-96 Att.: 16,413 at Reunion Arena, Dallas, Texas

#### 1991 (4-1)

No. 1 Seed in the East Regional ■ East Regional First Round, Mar. 15 at The Carrier Dome, Syracuse, N.Y. (16) Northeastern W, 101-66 Att.: 17,206

■ East Regional Second Round, Mar. 17 at The Carrier Dome, Syracuse, N.Y. W, 84-69 Att.: 17,523 (9) Villanova

■ Fast Regional Semifinal Mar 22 at Brendan Byrne Arena, East Rutherford, N.J. (12) Eastern Michigan W, 93-67 Att.: 19,544

■ East Regional Final, Mar. 24 at Brendan Byrne Arena, East Rutherford, N.J. (10) Temple W, 75-72 Att.: 19,601 All-Regional Team: Hubert Davis, Rick Fox

■ Final Four Semifinal, Mar. 30 at Indiana Hoosier Dome, Indianapolis, Ind. L. 73-79 Att.: 47.100 (3) Kansas

#### 1992 (2-1)

No. 4 Seed in the Southeast Regional

■ Southeast Regional First Round, Mar. 19 at Riverfront Coliseum, Cincinnati, Ohio Att.: 16,000 (13) Miami (Ohio) W, 68-63

■ Southeast Regional Second Round, at Riverfront Coliseum, Cincinnati, Ohio W. 64-55 Att.: 16.000 (5) Alabama

■ Southeast Regional Semifinal, Mar. 27 at Rupp Arena, Lexington, Ky. (1) Ohio State L, 73-80 Att.: 23.124 All-Regional Team: Eric Montross

#### 1993 (6-0)

No. 1 Seed in the East Regional ■ East Regional First Round, Mar. 18 at Joel Veterans Memorial Coliseum, Winston-Salem, N.C. (16) East Carolina W, 85-65 Att.: 14,366

■ East Regional Second Round, Mar. 20 at Joel Veterans Memorial Coliseum, Winston-Salem, N.C.

(8) Rhode Island

W. 112-67 Att.: 14.366

■ East Regional Semifinal, Mar. 26 at Brendan Byrne Arena, East Rutherford, N.J. (4) Arkansas W, 80-74 Att.: 19,761

■ East Regional Final, Mar. 28 at Brendan Byrne Arena, East Rutherford, N.J. (2) Cincinnati W, 75-68\* Att.: 19,761 All-Regional Team: George Lynch (MOP), Eric Montross, Donald Williams

■ Final Four Semifinal, Apr. 3 at Louisiana Superdome, New Orleans,La. W, 78-68 Att.: 64,151

■ NCAA Championship, Apr. 5 at Louisiana Superdome, New Orleans, La. W, 77-71 Att.: 64,151 All-Final Four Team: Donald Williams (MOP), George Lynch, Eric Montross

#### 1994 (1-1)

No. 1 Seed in the East Regional
■ East Regional First Round, Mar. 18 at USAir Arena, Landover, Md. (16) Liberty W, 71-51 Att.: 18,922

■ East Regional Second Round, Mar. 20 at USAir Arena, Landover, Md. (9) Boston College L. 72-75 Att.: 18.922

#### 1995 (4-1)

No. 2 Seed in the Southeast Regional ■ Southeast Regional First Round, Mar. 17 at Tallahassee/Leon County Civic Center, Tallahassee, Fla.

(15) Murray State

(7) Iowa State

W 80-70 Att : 10 981

■ Southeast Regional Second Round, Mar. 19 at Tallahassee/Leon County Civic Center, Tallahassee, Fla. W, 73-51 Att.: 8,740

■ Southeast Regional Semifinal, Mar. 23 at Birmingham-Jefferson Civic Center, Birmingham, Ala.

W, 74-64 Att.: 17,458 (6) Georgetown

■ Southeast Regional Final, Mar. 25 at Birmingham-Jefferson Civic Center, Birmingham, Ala.

(1) Kentucky W. 74-61 Att.: 17.721

■ Final Four Semifinal, Apr. 1 at The Kingdome, Seattle, Wash. Arkansas L, 68-75 Att.: 38,540

#### 1996 (1-1)

No. 6 Seed in the East Regional ■ East Regional First Round, Mar. 15 at Richmond Coliseum, Richmond, Va. (11) New Orleans W, 83-62 Att: 11,859

■ East Regional Second Round, Mar. 17 at Richmond Coliseum, Richmond, Va. (3) Texas Tech L, 73-92 Att: 11,859

#### 1997 (4-1)

No. 1 Seed in the East Regional ■ East Regional First Round, Mar. 13 at Lawrence Joel Coliseum, Winston-Salem, (16) Fairfield W, 82-74 Att.: 14,368 ■ East Regional Second Round, Mar. 15 at Lawrence Joel Coliseum, Winston-Salem,

W. 73-56 Att.: 14.368 (9) Colorado

■ East Regional Semifinal, Mar. 21 at Carrier Dome, Syracuse, N.Y. (5) California W, 63-57 Att.: 30,617

■ East Regional Final, Mar. 23

at Carrier Dome, Syracuse, N.Y. (6) Louisville W, 97-74 Att.: 30,230 All Regional Team: Shammond Williams (MOP), Antawn Jamison, Vince Carter, Ed

■ Final Four Semifinal, Mar. 29 at RCA Dome, Indianapolis, Ind. (4) Arizona L. 66-58 Att.: 47.028

#### 1998 (4-1)

No. 1 Seed in the East Regional
■ East Regional First Round, Mar. 12 at Hartford Civic Center, Hartford, Conn. (16) Navy W, 88-52 Att.: 16,105

■ East Regional Second Round, Mar. 14 at Hartford Civic Center, Hartford, Conn. (8) UNC Charlotte W, 93-83\* Att.: 16,105

■ East Regional Semifinal, Mar. 19 at Greensboro Coliseum, Greensboro, N.C W. 73-58 Att.: 23.235 (4) Michigan State

■ East Regional Final, Mar. 21 at Greensboro Coliseum, Greensboro, N.C. W. 75-64 Att.: 23.235 (2) Connecticut All Regional Team: Antawn Jamison (MOP), Vince Carter, Ed Cota, Shammond Williams

■ Final Four Semifinal, Mar. 28 at Alamodome, San Antonio, Texas L, 59-66 Att.: 40,059 (2) Utah

#### 1999 (0-1) No. 3 Seed in West Regional

■ West Regional First Round, Mar. 11 At KeyArena, Seattle, Wash. L, 74-76 Att: 15,001 (13) Weber State

#### 2000 (4-1)

No. 8 Seed in South Regional ■ South Regional First Round, Mar. 17 At Birmingham-Jefferson Civic Center, Birmingham, Ala. W, 84-70 Att: 14,146 (9) Missouri

■ South Regional Second Round, Mar. 19 At Birmingham-Jefferson Civic Center, Birmingham, Ala.

(1) Stanford

W, 60-53 Att: 14,000

■ South Regional Semifinal, Mar. 24 At Erwin Center, Austin, Texas W, 74-69 (4) Tennessee Att: 16,731

■ South Regional Semifinal, Mar. 26 At Erwin Center, Austin, Texas. (7) Tulsa W, 59-55 Att: 16,731 All Regional Team: Joseph Forte (MOP), Jason Capel, Ed Cota

■ Final Four Semifinal, Apr. 3 At RCA Dome, Indianapolis, Ind. (5) Florida L, 59-71 Att: 43,116

**2001 (1-1)**No. 2 Seed in South Regional ■ South Regional First Round, Mar. 16 At Louisana Superdome, New Orleans, La. W. 70-48 Att: 12.107 (15) Princeton

■ South Regional Second Round, Mar. 18 At Louisana Superdome, New Orleans, La. (7) Penn State L, 74-82 Att: 12.648

#### 2004 (1-1)

No. 6 Seed in Atlanta Regional ■ Atlanta Regional First Round, Mar. 18 At Pepsi Center, Denver, Colo. (11) Air Force W. 63-52 Att: 19.405



Marvin Williams slams home two points in the 2005 NCAA championship game.

■ Atlanta Regional Second Round, Mar. 20 At Pepsi Center, Denver, Colo.

(3) Texas L, 75-78 Att: 19,405

#### 2005 (6-0)

No. 6 Seed in Syracuse Regional ■ Syracuse Regional First Round, Mar. 18 At Charlotte Coliseum, Charlotte, N.C. (16) Oakland W, 96-68 Att: 23,207

■ Syracuse Regional Second Round, Mar. 20 At Charlotte Coliseum, Charlotte, N.C. (8) Iowa State W, 92-65 Att: 23,207

■ Syracuse Regional Semifinal, Mar. 25 At Carrier Dome, Syracuse, N.Y. (5) Villanova W, 67-66 Att: 30,916

■ Syracuse Regional Final, Mar. 27 At Carrier Dome, Syracuse, N.Y. (6) Wisconsin W, 88-82 Att: All Regional Team: Sean May (MOP), Att: 30,132 Rashad McCants

■ Final Four Semifinal, Apr. 2 At Edward Jones Dome, St. Louis, Mo. W, 87-71 Att: 47,754 (5) Michigan State

■ NCAA Championship, Apr. 4 At Edward Jones Dome, St. Louis, Mo. W, 75-70 Att: 47,262 All-Final Four Team: Sean May (MOP), Raymond Felton, Rashad McCants

#### 2006 (1-1)

No. 3 Seed in Washington D.C. Regional ■ Washington D.C. Regional First Round, Mar.

At University of Dayton Arena, Dayton, Ohio (14) Murray State W. 69-65 Att: 12.945

■ Washington D.C. Regional Second Round, Mar. 19

At University of Dayton Arena, Dayton, Ohio (11) George Mason L, 60-65 Att: 12,945

# NCAA TOURNAMENT RECORDS



#### TEAM PERFORMANCES

#### **Points**

123 vs. Loyola Marymount, 1988 (West 2nd Round)

113 vs. Pennsylvania, 1987 (East 1st Round)

112 vs. Rhode Island, 1993 (East 2nd Round)

110 vs. Boston College, 1975 (East 3rd Place)

109 vs. Michigan, 1987 (East 2nd Round)

Most Points by an Opponent

104 by Drake, 1969 (NCAA 3rd Place)

#### **Field Goals**

49 vs. Loyola Marymount, 1988 (West 2nd Round)

44 vs. Boston College, 1975 (East 3rd Place)

42 vs. Rhode Island, 1993 (East 2nd Round) 40 vs. Southern, 1989 (Southeast 1st Round)

39 vs. Northeastern, 1991 (East 1st Round)

Most Field Goals by an Opponent

45 by Drake, 1969 (NCAA 3rd Place)

#### Field Goals Attempted

91 vs. Ohio State, 1946 (East Finals)

88 vs. Michigan State, 1957 (NCAA Semifinals)

85 vs. Houston, 1967 (NCAA 3rd Place)

77 vs. Boston College, 1975 (East 3rd Place)

74 vs. Rhode Island, 1993 (East 2nd Round)

74 vs. Arkansas, 1995 (NCAA Semifinals)

Most Field Goals Attempted by an Opponent 103 by Loyola Marymount, 1988 (West 2nd Round)

#### Field Goal Percentage

79.0 vs. Loyola Marymount (49–62), 1988 (West 2nd Round)

65.8 vs. James Madison (25–38), 1983 (East 2nd Round)

65.4 vs. Notre Dame (34-52), 1987 (East Semifinals)

65.3 vs. Syracuse (32–49), 1975 (East Semifinals)

63.8 vs. Oakland (37-58), 2005 (Syracuse 1st Round)

Top Field Goal Percentage by an Opponent

66.7 by Notre Dame (30–45), 1977 (East Semifinals)

#### Free Throws Made

33 vs. Syracuse, 1957 (East Finals)

33 vs. Louisville, 1972 (NCAA 3rd Place)

33 vs. Kentucky, 1977 (East Finals)

J.D. Lyon, Jr.

Jackie Manuel and the Tar Heels shot 63.8 percent in the 2005 win over Oakland.

33 vs. Pennsylvania, 1987 (East 1st Round)

32 vs. Princeton, 1967 (East Semifinals)

Most Free Throws by an Opponent

30 by Texas A&M, 1980 (Midwest 2nd Round)

#### Free Throws Attempted

45 vs. Syracuse, 1957 (East Finals)

45 vs. Pennsylvania, 1987 (East 1st Round)

44 vs. Louisville, 1972 (NCAA 3rd Place)

43 vs. Princeton, 1967 (East Semifinals)

40 vs. Yale, 1957 (East 1st Round)

40 vs. South Carolina, 1972 (East Semifinals)

Most Free Throws Attempted by an Opponent

48 by Texas A&M, 1980 (Midwest 2nd Round)

#### Free Throw Percentage (At least 10 attempts)

91.7 vs. Kentucky (33–36), 1977 (East Finals) 90.0 vs. Ohio State (18–20), 1992 (Southeast

Semifinals)

89.5 vs. Notre Dame (17-19), 1977 (East Semifinals)

88.2 vs. Georgia (15-17), 1983 (East Finals)

88.0 vs. Ohio State (22–25), 1983 (East Semifinals) Top Free Throw Percentage by an Opponent

100.0 by Villanova (12–12), 1991 (East 2nd Round)

#### Rebounds

64 vs. Princeton, 1967 (East Semifinals)

57 vs. Navy, 1998 (East 1st Round)

56 vs. Loyola Marymount, 1988 (West 2nd Round)

55 vs. Missouri, 2000 (South 1st Round)

53 vs. St. Bonaventure, 1968 (East Semifinals)

53 vs. Ohio State, 1968 (NCAA Semifinals)

53 vs. Alabama-Birmingham, 1986 (West 2nd Round)

Most Rebounds by an Opponent

76 by Houston, 1967 (NCAA 3rd Place)

#### Personal Fouls

36 vs. Texas A&M, 1980 (Midwest 2nd Round)

27 vs. Florida State. 1972 (NCAA Semifinals)

27 vs. Indiana, 1984 (East Semifinals)

27 vs. Kansas, 1991 (NCAA Semifinals)

26 vs. Georgia, 1983 (East Finals)

26 vs. Louisville, 1986 (West Semifinals)

Most Personal Fouls by an Opponent

31 by Louisville, 1972 (NCAA 3rd Place)

#### Steals

16 vs. Alabama, 1976 (Mideast 1st Round)

15 vs. New Mexico State, 1975 (East 1st Round)

14 vs. Iowa State, 2005 (Syracuse 2nd Round)

13 vs. Villanova, 1991 (East 2nd Round)

12 vs. San Francisco, 1978 (West 1st Round)

12 vs. Louisville, 1997 (East Finals)

#### Most Steals by an Opponent

18 by Penn State, 2001 (South 2nd Round)

#### Turnovers

36 vs. Drake, 1969 (NCAA 3rd Place)

30 vs. Louisville, 1972 (NCAA 3rd Place)

27 vs. UNLV, 1977 (NCAA Semifinals)

26 vs. Purdue, 1969 (NCAA Semifinals)

26 vs. Florida State, 1972 (NCAA Semifinals) 26 vs. Loyola Marymount, 1988 (West 2nd Round)

#### Most Turnovers by an Opponent

28 by New Mexico State, 1975 (East 1st Round)

#### Fewest Turnovers

2 vs. Fairfield, 1997 (East 2nd Round)

7 vs. San Francisco, 1978 (West 1st Round)

7 vs. UCLA, 1989 (Southeast 2nd Round)

7 vs. Temple, 1991 (East Finals)

8 on eight occasions; latest: vs. Stanford, 2000 (South 2nd Round)

#### Fewest Turnovers by an Opponent

5 by Auburn, 1985 (Southeast Semifinals)

5 by Michigan State, 1998 (East Semifinals)

#### Winning Margin

45 vs. Rhode Island (112-67), 1993 (East 2nd Round)

36 vs. Navy (88-52), 1998 (East 1st Round)

35 vs. Northeastern (101-66), 1991 (East 1st Round)

31 vs. Pennsylvania (113-82), 1987 (East 1st Round)

28 vs. Oakland (96-68), 2005 (Syracuse 1st Round) Highest Winning Margin by an Opponent

27 by Purdue (92-65), 1969 (NCAA Semifinals)

#### Rebound Margin

25 vs. Missouri (55-30), 2000 (South 1st Round)

24 vs. Navy (57-33), 1998 (East 1st Round)

21 vs. Boston College (52–31), 1975 (East 3rd Place)

21 vs. Colorado (52-31), 1997 (East 2nd Round)

19 vs. Princetown (38-19), 2001 (South 1st Round)

Highest Rebound Margin by an Opponent

24 by Houston (76–52), 1967 (NCAA 3rd Place)

#### Blocked Shots

11 vs. Georgetown, 1995 (Southeast Semifinals)

10 vs. Temple, 1984 (East 2nd Round)

10 vs. Middle Tennessee St., 1985 (Southeast 1st Round)

10 vs. George Mason, 2006 (Washington D.C. 2nd Round)

9 vs. Tennessee, 2000 (South Semifinals)

Most Blocked Shots by an Opponent

7 by Temple, 1991 (East Finals)

#### Three-Point Field Goals Made

12 vs. Oakland, 2005 (Syracuse 1st Round)

10 on five occasions, most recently vs. George

Mason, 2006 (Washington D.C. 2nd Round)

Most 3-Point Field Goals Made by an Opponent

14 by Weber State, 1999 (West 1st Round)

#### Three-Point Field Goal Attempts

30 vs. George Mason, 2006 (Washington D.C. 2nd

Round)

28 vs. Arkansas, 1995 (NCAA Semifinals) 28 vs. Texas, 2004 (Atlanta 2nd round)

26 vs. Texas Tech, 1996 (East 2nd Round)

25 vs. lowa State, 2005 (Syracuse 2nd Round)

Most 3-Point Field Goal Attempts by an Opponent 40 by Illinois, 2005 (NCAA final)

#### Three-Point Field Goal Percentage

#### (At least 7 attempts)

71.4 vs. Kansas (5–7), 1993 (NCAA Semifinals)

70.0 vs. Oklahoma (7–10), 1990 (Midwest 2nd Round)

66.7 vs. Loyola Marymount (6–9), 1988

(West 2nd Round) 66.7 vs. Eastern Michigan (6–9), 1991 (East Semifi-

63.2 vs. Oakland (12-19), 2005 (Syracuse 1st Round)
Highest 3-Point Field Goal Pct. by an Opponent

55.0 by Kansas (11–20), 1993 (NCAA Semifinals)



# NCAA TOURNAMENT RECORDS

#### INDIVIDUAL PERFORMANCES

- 39 by Lennie Rosenbluth vs. Canisius, 1957 (East Semifinals)
- 39 by Al Wood vs. Virginia, 1981 (NCAA Semifinals)
- 36 by Mitch Kupchak vs. Boston College, 1975 (East 3rd Place)
- 35 by Charles Scott vs. Drake, 1969 (NCAA 3rd Place)
- 32 by Charles Scott vs. Davidson, 1969 (East Finals)
- 32 by Shammond Williams vs. UNC Charlotte, 1998 (East 2nd Round)

#### Most Points by an Opponent

- 36 by Rick Mount, Purdue, 1969 (NCAA Semifinals)
- 36 by Harold Arceneaux, Weber State, 1999 (West 1st Round)

#### Rebounds

- 19 by Lennie Rosenbluth vs. Yale, 1957 (East 1st Round)
- 19 by Robert McAdoo vs. Louisville, 1972 (NCAA 3rd Place)
- 18 by Rusty Clark vs. Boston College, 1967 (East Semifinals)
- 18 by Mike O'Koren vs. Texas A&M, 1980 (Midwest 2nd Round)
- 17 on four occasions; latest: Sean May vs. Iowa State, 2005 (Syracuse 2nd Round)

#### Most Rebounds by an Opponent

20 by Jared Homan, Iowa State, 2005 (Syracuse 2nd Round)

#### Field Goals Made

- 16 by Charles Scott vs. Drake, 1969 (NCAA 3rd Place)
- 15 by Lennie Rosenbluth vs. Canisius, 1957 (East 1st Round)
- 15 by J.R. Reid vs. Notre Dame, 1987 (East Semifi
- 14 on four occasions; latest: Al Wood vs. Virginia, 1981 (NCAA Semifinals)

#### Most Field Goals Made by an Opponent

16 by Leon Douglas, Alabama, 1976 (Mideast 1st Round)

#### Field Goal Attempts

- 42 by Lennie Rosenbluth vs. Michigan State, 1957 (NCAA Semifinals)
- 30 by Lennie Rosenbluth vs. Canisius, 1957 (East 1st Round)
- 26 by Charles Scott vs. Drake, 1969 (NCAA 3rd Place) 23 on four occasions; latest: Rashad McCants vs.
- Texas, 2004 (Atlanta 2nd Round)

#### Most Field Goal Attempts by an Opponent

28 by Rick Mount, Purdue, 1969 (NCAA Semifinals)

#### Free Throws Made

- 14 by Tommy Kearns vs. Syracuse, 1957 (East Finals)
- 13 by John Kuester vs. Kentucky, 1977 (East Finals)
- 12 by Dick Grubar vs. Princeton, 1967 (East Semifinals)
- 11 on six occasions, latest: Jerry Stackhouse vs. Kentucky, 1995 (Southeast Finals)

#### Most Free Throws by an Opponent

- 11 by Wilt Chamberlain, Kansas, 1957 (NCAA Finals)
- 11 by Sean Elliott, Arizona, 1988 (West Finals)

#### Free Throw Attempts

- 19 by Tommy Kearns vs. Syracuse, 1957 (East Finals)
- 16 by Dick Grubar vs. Princeton, 1967 (East Semifinals)
- 16 by Dennis Wuycik vs. Louisville, 1972 (NCAA 3rd Place)
- 15 by Bob Cunningham vs. Canisius, 1957 (East Semifinals)
- 14 on five occasions; latest: Brendan Haywood vs.

Florida, 2000 (NCAA Semifinals)

#### Most Free Throw Attempts by an Opponent

16 by Wilt Chamberlain, Kansas, 1957 (NCAA Finals)

#### **Three-Point Field Goals Made**

- 6 by Shammond Williams vs. UNC Charlotte, 1998 (East 2nd Round)
- 5 on nine occasions; latest: Rashad McCants, 2004 (Atlanta 2nd Round)

#### Most 3-Point Field Goals Made by an Opponent

8 by Greg Francis, Fairfield, 1997 (East 1st Round)

#### **Three-Point Field Goal Attempts**

- 12 by Donald Williams vs. Arkansas, 1995 (NCAA Semifinals)
- 12 by Ademola Okulaja vs. Weber State, 1999 (West 1st Round)
- 12 by Rashad McCants vs. Texas, 2004 (Atlanta 2nd Round)
- 11 by Kenny Smith vs. Syracuse, 1987 (East Finals)
- 10 by Ranzino Smith vs. Arizona, 1988 (West Finals) 10 by Joseph Forte vs. Florida, 2000 (NCAA Semifi-
- nals)

Most 3-Point Field Goal Attempts by an Opponent 16 by Luther Head, Illinois, 2005 (NCAA Final)

#### **Assists**

- 12 by Kenny Smith vs. Notre Dame, 1987 (East Semifinals)
- 11 by Kenny Smith vs. Pennsylvania, 1987 (East 1st Round)
- 11 by Steve Bucknall vs. UCLA, 1989 (Southeast 2nd Round)
- 11 by Jeff McInnis vs. New Orleans, 1996 (East 1st Round)
- 10 on seven occasions; latest: Ed Cota vs. Stanford, 2000 (South 2nd Round)

#### Most Assists by an Opponent

11 by Willie McCarter, Drake, 1969 (NCAA 3rd Place)

- 6 by George Lynch vs. Cincinnati, 1993 (East Finals)
- 5 by Dave Hanners vs. Alabama, 1976 (Mideast 1st Round)
- 4 on seven occasions; latest: Makhtar Ndiaye vs. Navy, 1998 (East 1st Round)

#### Most Steals by an Opponent

6 by Vincent Rainey, Murray State, 1995 (Southeast 1st Round)

#### **Blocked Shots**


- 6 by Warren Martin vs. Middle Tennessee State, 1985 (Southeast 1st Round)
- 6 by Rasheed Wallace vs. Georgetown, 1995 (Southeast Semifinals)
- 5 by George Lynch vs. Oklahoma, 1990 (Midwest 1st Round)
- 4 on nine occasions, latest: David Noel, 2006 vs. George Mason (Washington DC 2nd Round)

#### Most Blocked Shots by an Opponent


3 on 12 occasions, latest: Mark Madsen, Stanford, 2000 (South 2nd Round)



Rasheed Wallace blocked five shots against Georgetown in the 1995 NCAA Sweet Sixteen.



**Hubert Davis connected on five three-point**ers in the 1991 NCAA Tournament win over Eastern Michigan.



Ed Cota dished out 10 assists in four different NCAA Tournament games.



## 1957 NCAA CHAMPIONS



North Carolina's march toward the NCAA championship in the 1957 Final Four provided legendary head coach Frank McGuire with the defining moment of his career and the Tar Heel faithful with more than a few tense moments.

Battle-torn and weary, the Tar Heels faced a seemingly insurmountable challenge as they headed into the third overtime period against Kansas in the national championship game.

Having already taken three overtime periods to defeat Michigan State in the semifinals, the Tar Heels found themselves without national player of the year Lennie Rosenbluth, who had fouled out in the waning moments of regulation. They were playing a Kansas team led by Hall of Famer Wilt Chamberlain in the not so friendly confines of Kansas City, Mo.

The Tar Heels fought on without Rosenbluth and found themselves behind by one point in the final seconds of the third overtime. After a missed shot, the ball landed in the hands of junior center Joe Quigg near


the top of the key. All that stood between him and the national title was Chamberlain.

Quigg drove the lane, drawing a foul from Chamberlain with six seconds remaining. After a Carolina time out, Quigg, a 72 percent free throw shooter, calmly stepped to the line and drained both shots, securing a 54-53 victory and Carolina's second national championship. Carolina finished the season a perfect 32-0 en route to the Tar Heels' first NCAA championship.

Rosenbluth had 20 points and five rebounds in the championship game and Quigg scored 10 points and garnered nine rebounds.

Carolina had its fair share of overtime experience entering the Final Four, securing an overtime victory over South Carolina and a double overtime victory over Maryland in the regular season.

That experience may have been the difference as the Tar Heels continually came through with clutch plays throughout the Final Four. In the semifinal, neither team was able to open more than a six-point lead as



#### 1957 NCAA CHAMPIONSHIP GAME NORTH CAROLINA 54, KANSAS 53 (30T)

March 23, 1957 Municipal Auditorium, Kansas City, Mo., (7,778)

			, ,	. , ( ,	- /
Kansas King Elstun Chamberlain Parker Loneski Billings Johnson Totals	FG 3-12 4-12 6-13 2-4 0-5 0-0 0-1 15-47 .319	FT 5-6 3-6 11-16 0-0 2-3 0-0 2-2 23-33 .697	REB 4 4 14 0 3 0 0 28	PF 4 2 3 0 2 2 1 14	TP 11 11 23 4 2 0 2 53
North Carolina Rosenbluth Cunningham Brennan Kearns Quigg Lotz Young <b>Totals</b>	FG 8-15 0-3 4-8 4-8 4-10 0-0 1-1 21-45 .467	FT 4-4 0-1 3-7 3-7 2-3 0-0 0-0 12-22 .545	<b>REB</b> 5 5 11 1 9 2 3 <b>42</b>	PF 5 4 3 4 4 0 1 21	TP 20 0 11 11 10 0 2 54
Kansas North Carolina	22 29	24 17	2 0 2 0	5 6	- 53 - 54

Rebounds: Kansas 28, North Carolina 42 Officials: Conway, Anderson



Joe Quigg is mobbed by fans at Raleigh-Durham Airport as the Tar Heels returned after winning the 1957 championship.

Michigan State tested Carolina's mettle throughout the game.

Junior forward Pete Brennan kept Carolina's championship hopes alive when he nailed a baseline jumper with three seconds remaining in the first overtime to extend the game to another period. Both teams struggled in the second overtime, scoring only one bucket each. Carolina finally pulled away in the third overtime period scoring the first six points and holding on to a 74-70 victory.

Rosenbluth was the star of the 1957 squad. His 27 points and 8.6 rebounds a game in regular season play led the Tar Heels to the ACC championship and the NCAA tournament berth. Three of the victories came over fellow Big Four and ACC team Wake Forest, with whom Carolina had developed an intense rivalry.

At the end of his senior season, Rosenbluth held on to every major Carolina basketball record except for free-throw percentage and total rebounds in a season.

The championship season was Carolina's only trip to the Final Four under the tutelage of Frank McGuire, who left in 1961 to coach in the NBA. He later went on to coach at South Carolina. In nine years, McGuire led the Tar Heels to three Top 10 finishes and six Top 20 finishes.

The next Final Four appearance for the Tar Heels came under McGuire's replacement, Dean Smith, who began his Final Four legacy in 1967.

1956-57 STATISTIC	CAL LEADERS
Player	PPG RPG
Lennie Rosenbluth	8.8
Pete Brennan	
Tommy Kearns	3.1
Joe Quigg	8.6
Bob Cunningham	



# History & Record Book 1982 NCAA CHAMPIONS

Every Carolina Basketball fan remembers The Shot. It is the most famous play in Tar Heel history and one of the most famous in college athletics. It won Dean Smith his first national championship and launched Michael Jordan as the greatest player in the sport's history.

Eric "Sleepy" Floyd had just hit a jumper in the lane to give Georgetown a 62-61 lead as 61,612 fans looked on at the New Orleans Superdome. Carolina called a timeout with 32 seconds remaining. Smith instructed point guard Jimmy Black to draw the Hoya zone defense to one side of the court and look to get the ball inside to James Worthy. But Black couldn't get the ball to Worthy. Smith had designed the play so that if that happened, Black could swing the ball to an open man on the far side of the court. Black found that open man, freshman Michael Jordan.

Jordan stood 16 feet to the left of the basket. Catch-jump-shoot. No hesitation. The ball found the bottom of the net. Carolina 63, Georgetown 62. Fifteen seconds remained on the clock.

Georgetown's Fred Brown got the ball near mid-court and looked for an open teammate. He passed the ball in Floyd's direction, but instead

found Worthy, who raced downcourt with the ball to seal the victory. It was appropriate that Worthy clinched the win, since he had already muscled and finessed his way through the Hoya defense en route to five dunks and 28 points.

Worthy was not intimidated by the tenacious defense of Hoya freshman center Patrick Ewing, who logged two blocked shots and three steals to go with his 23 points and 11 rebounds. Throughout the game, Worthy challenged the Hoyas

#### 1982 NCAA CHAMPIONSHIP GAME NORTH CAROLINA 63, GEORGETOWN 62

March 29, 1982 Superdome, New Orleans, La. (61,612)

Georgetown	FG	FT	REB	Α	PF	BS	ST	TP
Smith, E.	6-8	2-2	3	5	5	0	0	14
Hancock	0-2	0-0	0	0	1	0	0	0
Ewing	10-15	3-3	11	1	4	2	3	23
Brown	1-2	2-2	2	5	4	0	2	4
Floyd	9-17	0-0	3	5	2	0	4	18
Spriggs	0-2	1-2	1	0	2	0	2	1
Jones	1-3	0-0	0	0	0	0	0	2
Martin	0-2	0-0	0	0	1	0	0	0
Smith, G.	0-0	0-0	0	0	i	0	0	0
Totals	27-51	8-9	22	16	20	2	11	62
. otalo	.529	.889				_	• • • • • • • • • • • • • • • • • • • •	-
	.020							
North Carolin	na FG	FT	REB	Α	PF	BS	ST	TP
North Carolin Doherty	1-3	<b>FT</b> 2-3	<b>REB</b> 3	<b>A</b> 1	<b>PF</b> 0	<b>BS</b> 0	<b>ST</b> 0	<b>TP</b> 4
			3		0			
Doherty	1-3	2-3	3	1 0 1	0 3 2	0	0	4
Doherty Worthy	1-3 13-17	2-3 2-7	3	1 0 1 7	0 3 2 2	0	0	4 28
Doherty Worthy Perkins	1-3 13-17 3-7	2-3 2-7 4-6	3 4 7 3 9	1 0 1 7 2	0 3 2	0 0 1	0 3 0	4 28 10
Doherty Worthy Perkins Black	1-3 13-17 3-7 1-4	2-3 2-7 4-6 2-2	3 4 7 3	1 0 1 7	0 3 2 2	0 0 1 0	0 3 0 1	4 28 10 4
Doherty Worthy Perkins Black Jordan	1-3 13-17 3-7 1-4 7-13	2-3 2-7 4-6 2-2 2-2 0-0 0-0	3 4 7 3 9 1	1 0 1 7 2 1	0 3 2 2 2 0 1	0 0 1 0 0	0 3 0 1 2	4 28 10 4 16
Doherty Worthy Perkins Black Jordan Peterson	1-3 13-17 3-7 1-4 7-13 0-3	2-3 2-7 4-6 2-2 2-2 0-0	3 4 7 3 9	1 0 1 7 2	0 3 2 2 2 0 1	0 0 1 0 0	0 3 0 1 2	4 28 10 4 16 0
Doherty Worthy Perkins Black Jordan Peterson Braddock	1-3 13-17 3-7 1-4 7-13 0-3 0-0 0-0 <b>25-47</b>	2-3 2-7 4-6 2-2 2-2 0-0 0-0 1-2 <b>13-22</b>	3 4 7 3 9 1	1 0 1 7 2 1	0 3 2 2 2 0 1	0 0 1 0 0 0	0 3 0 1 2 1 0	4 28 10 4 16 0
Doherty Worthy Perkins Black Jordan Peterson Braddock Brust	1-3 13-17 3-7 1-4 7-13 0-3 0-0 0-0	2-3 2-7 4-6 2-2 2-2 0-0 0-0 1-2	3 4 7 3 9 1 0	1 0 1 7 2 1 1	0 3 2 2 2 0 1	0 0 1 0 0 0 0	0 3 0 1 2 1 0	4 28 10 4 16 0 0
Doherty Worthy Perkins Black Jordan Peterson Braddock Brust <b>Totals</b>	1-3 13-17 3-7 1-4 7-13 0-3 0-0 0-0 25-47	2-3 2-7 4-6 2-2 2-2 0-0 0-0 1-2 13-22 .591	3 4 7 3 9 1 0	1 0 1 7 2 1 1 1 1	0 3 2 2 2 0 1	0 0 1 0 0 0 0	0 3 0 1 2 1 0	4 28 10 4 16 0 0
Doherty Worthy Perkins Black Jordan Peterson Braddock Brust	1-3 13-17 3-7 1-4 7-13 0-3 0-0 0-0 <b>25-47</b> .532	2-3 2-7 4-6 2-2 2-2 0-0 0-0 1-2 <b>13-22</b>	3 4 7 3 9 1 0	1 0 1 7 2 1 1	0 3 2 2 2 0 1	0 0 1 0 0 0 0	0 3 0 1 2 1 0	4 28 10 4 16 0 0

Turnovers: Georgetown 12 (Brown 4); North Carolina 13 (Doherty, Worthy, Jordan 3)

Officials: Dabrow, Dibbler, Nichols




frontline and hit 13 of his 17 field goal attempts.

Carolina advanced to the title game with a 68-63 semifinal victory over Houston. Sam Perkins had 25 points and 10 rebounds.

UNC began and finished the year ranked No. 1 in the country in the Associated Press poll. In fact, Carolina held the No. 1 ranking for all but five weeks in 1981-82.

The Tar Heels posted a 32-2 record, losing only to Wake Forest at home when Perkins was sick and did not play and at Virginia. Carolina did beat the Cavaliers, 47-45, in the ACC Tournament championship game in Greensboro. Worthy had 16 points and Matt



Doherty had 11 points and four assists. Carolina led 34-31 at the half, but the game is most remembered for the Tar Heels using a delay game in the second half. Leading 44-43 with 7:34 to play, Carolina held the ball. Doherty hit three free throws in the last 28 seconds to win the game.

Top-ranked and top-seeded Carolina then survived a scare from James Madison in the first round of the NCAA Tournament, beating the Dukes, 52-50, in Charlotte. A 74-69 win over Alabama and a 70-60 triumph over Villanova in Raleigh's Reynolds Coliseum sent the Tar Heels to New Orleans for the Final Four.

Senior guard Jimmy Black was one of five starters in double figures in the regional final win over Villanova. Black had 11 points and 10 assists.

**Dean Smith on 1982** — "We had three starters back from the year before, plus Matt Doherty, who I counted as a co-starter in 1981. Two of our best games all year were in New Orleans against Houston and Georgetown. Jordan had his best game as a freshman in the final, but Worthy was the obvious MVP. His play gets overshadowed because of Michael's shot. And Perkins was a true hero for his play against Olajuwon in the semifinals. He was sensational.

"The play was No. 1 to post up Worthy, then have Perkins come in behind him. Or you could go crosscourt to the wing for Michael and he was wide open from 17-18 feet. It looked good, I was right in line with him. Then we we put on our scramble defense. Worthy was out of position, but Jordan stopped the pass that made Fred Brown throw it away."

		00 6		11.7	CAL			r-
# 1	7 f o M 🖂	02.	7 7 ' V I		( <b>97</b> ^ 1 <b>9</b>	· ·	"   -  . 1	•

Player	PPG	RPG
James Worthy	15.6	6.3
Sam Perkins	14.3	7.8
Michael Jordan	13.5	4.4
Matt Doherty	9.3	3.0
Jimmy Black	7.6	1.7
Assist leader: Jimmy Black, 213		

2006-07 CAROLINA BASKETBALL

# 1993 NCAA CHAMPIONS



Dean Smith had been there before. The last time his Tar Heels walked on the Superdome floor, they walked off as NCAA champions.

Now, after a grueling ACC season that included five other Top 25 teams; after a tough road through the East Regional bracket that required an overtime victory to escape the final; after defeating a Roy Williams-coached Kansas squad that had beaten the Tar Heels just two years prior in the national semifinal— Carolina was back on the Superdome floor playing for the national championship.

The 1993 Tar Heels were ready. Center Eric Montross and senior forward George Lynch anchored the team and shooting guard Donald Williams provided the spark from the outside. Point guard Derrick Phelps ran the offense and a handful of role players brought everything together in typical Dean Smith fashion.

Michigan was ready too, though. The raucous Wolverines, led by vocal center Chris Webber and the rest of the "Fab Five," had lost the championship game in 1992 and were hungry to redeem themselves. They won a hard-fought overtime battle against Jamal Mashburn and the Kentucky Wildcats in the national semifinal, 81-78, and were confident they would return to Ann Arbor with a championship.

The styles of the two teams couldn't have been any farther apart. The Tar Heels were a traditional Dean Smith team — talented, disciplined and focused. The Wolverines had brought a brash, new feel to the game, famous for their black shoes, baggy shorts and playground style of play.

The teams battled back and forth throughout the game. Michigan led by 10 in the first half, but Carolina rallied for a 42-36 lead at intermission. The Wolverines built a 67-63 lead with 4:30 left to play, but the Tar Heels scored nine unanswered points to take a 72-67 lead with 1:03 to play.

Trailing by four, Williams began the 9-0 run with a three-pointer, then Phelps hit a fastbreak layup to give UNC the lead with 3:07 to play. Baskets by Lynch and Montross upped the lead to five with a minute to go.

Michigan responded with a Ray Jackson jump shot and a Chris Webber put-back to bring the Wolverines back to within 72-71 with 36 seconds to play.

Carolina junior forward Pat Sullivan was fouled with 20 seconds left and went to the line for a one-and-one. Sullivan connected on the first, but missed the second and Webber got the rebound with the Wolverines trailing 73-71.

Webber stumbled and appeared to travel, but the officials made no call. He then dribbled past halfcourt and found himself surrounded by the Tar Heels and called a timeout. However, Michigan did not have any

timeouts remaining and the officials called a technical foul on the Michigan bench.


Williams hit two free throws and Carolina marched on to a 77-71 victory. It was only appropriate that Williams stood at the line at the end of the game, as he dominated the Final Four en route to Most Outstanding Player honors. Williams made five of seven three pointers and scored 25 points in both the national semifinal and championship games.

The Tar Heels finished the season 34-4, winning 18 consecutive games at one point. Carolina had even faced Michigan early on in the season at the Rainbow Classic and lost, 79-78, courtesy a last-second shot from Wolverine point guard Jalen Rose.

The 18-game win streak was snapped by a 77-75 loss to Georgia Tech

in the ACC Tournament championship game. The Tar Heels played that game without Phelps, who injured his back when he was fouled from behind on a layup attempt in the ACC semifinal against Virginia.

Despite the loss to the Yellow Jackets, Carolina was No. 1 in the East Regional. Wins over East Carolina, Rhode Island and Arkansas



setup a regional championship against Cincinnati in the Meadowlands. The Bearcats had played in the Final Four in 1992.

Nick Van Exel hit six three-pointers in the first half and the Bearcats built a 29-14 lead with 7:08 left in the opening half, but the Tar Heels rallied to pull within one at halftime.

In the second half, Phelps clamped down on Van Exel, limiting him to just one field goal.

Carolina led late in regulation, but Tarrance Gibson's driving layup with 35 seconds to play tied the game. The Tar Heels had a a chance to win at the buzzer, but Brian Reese's dunk attempt after an out-of-bounds play with 0.8 seconds left ricocheted off the back iron.

Williams starred in overtime, hitting back-to-back three-pointers and the Tar Heels hung on for a 75-68 win.

Lynch was the heart and soul of the team and recorded double-doubles in each of the last four NCAA Tournament victories.

**Dean Smith on 1993** — "We had a such great leader in George Lynch and our team had a lot of confidence. We were very poised. I know I had a lot of confidence in Derrick Phelps and Lynch. The last four games all were close games. Arkansas went down to the wire, Cincinnati we should have won in regulation, but won in overtime. Michigan was a great game with Donald Williams hitting key shots. So many of those

North Carolina Reese Lynch Montross Phelps Williams Sullivan Salvadori Rodl Calabria Wenstrom Cherry Totals	6 FG 2-7 6-12 5-11 4-6 8-12 1-2 0-0 1-4 0-0 0-1 0-0 27-55	3FG 0-1 0-0 0-0 0-1 5-7 0-0 0-0 0-2 0-0 0-0 0-0 5-11	FT 4-4 0-0 6-9 1-2 4-4 1-2 2-2 0-0 0-0 0-0 0-0 18-23	REB 5 10 5 3 1 1 4 0 0 0 0 29	<b>A</b> 3 1 0 6 1 1 0 0 0 0 <b>13</b>	PF 1 3 2 0 1 2 1 0 0 0 0 10	BS 0 2 1 0 0 0 1 0 0 0 4	ST 0 1 0 3 1 0 0 2 0 0 0 7	TP 8 12 16 9 25 3 2 2 0 0 0 77	
Michigan Webber Jackson Howard Rose King Riley Pelinka Talley Voskuil Totals North Carolina Michigan	FG 11-18 2-3 3-8 5-12 6-13 1-3 2-4 0-0 0-1 30-62 4 42 36	3FG 0-1 0-0 0-0 2-6 1-5 0-0 2-3 0-0 0-0 5-15	FT 1-2 2-2 1-1 0-0 2-2 0-0 0-0 0-0 6-7	REB 11 1 7 1 6 3 2 0 0 33 77 71	A 1 1 3 4 4 1 1 1 1 7	PF 2 5 3 3 2 1 1 1 0 18	BS 3 0 0 0 0 1 0 0 0 4	ST 1 1 0 0 1 1 1 0 0 0 4	TP 23 6 7 12 15 2 6 0 7 11	
Turnovers: No Officials: High					Michi	gan	14 (R	ose 6	6)	

1993 NCAA CHAMPIONSHIP GAME NORTH CAROLINA 77, MICHIGAN 71

Monday, April 5, 1993

games could have gone either way."

# 1992-93 STATISTICAL LEADERS Player PPG RPG Eric Montross 15.8 7.6 George Lynch 14.7 9.6 Donald Williams 14.3 1.9 Brian Reese 11.4 3.6 Derrick Phelps 8.1 4.4 Assist leader: Derrick Phelps, 196





# 2005 NCAA CHAMPIONS

It began with an upset loss to Santa Clara and ended by beating No. 1 ranked Illinois in St. Louis. Along the way, the Tar Heels went 33-4, won the ACC regular-season title with a 14-2 record and defied the experts who said they were too selfish to win a national title.

Instead, led by seniors Jawad Williams, Jackie Manuel and Melvin Scott, and under the tutelage of second-year head coach Roy Williams, the Tar Heels became the best team in the nation. Carolina led the country in scoring and assists and held the opposition to 40 percent shooting.

Center Sean May arguably became the finest player in the country, racking up eight straight double-doubles and averaging 17.5 points and 10.7 rebounds.

Point guard Raymond Felton joined May on the All-ACC first team and won the Bob Cousy Award as the best point guard in the country. He led the ACC in assists and hit 44 percent from three-point range.

Carolina lost at Wake Forest and Duke, but clinched its first outright conference title since 1993 with a 75-73 win over the Blue Devils in the regular-season finale. May had 26 points and 24 rebounds and Marvin Williams capped a rally from nine points behind with a three-point play with 17 seconds remaining.

UNC survived a first round scare in the ACC Tournament from Clemson in large part thanks to Felton's career-high 29 points. But Georgia Tech bounced the Tar Heels from in the semifinals behind Will Bynum's 35 points.

Carolina earned a No. 1 seed and opened NCAA play against Oakland in front of a raucous crowd in Charlotte. UNC took out any lingering frustrations from the ACC Tournament in the first half, shooting 73 percent from the floor en route to a 59-33 advantage. Marvin Williams and Sean May combined for 39 points and 16 rebounds and Carolina opened its title run with a 96-68 win.

Iowa State was next in round two. Leading 36-33, UNC closed the first half with nine unanswered points. Iowa State never came within single digits in the second half. May had 24 points and 17 rebounds and Marvin Williams added 20 points and 15 boards.

Fifth-seeded Villanova gave Carolina a stern test in Syracuse in the Sweet 16. The Wildcats went to a four-guard offense and built a 21-9 lead midway through the first half behind Randy Foye's hot shooting. May scored 12 of UNC's 29 points as the Tar Heels clawed to within four at the break. UNC took the lead for good on a McCants three with 7:20 to play and extended its lead to 10 points with 3:45 remaining.

But Felton fouled out with 2:13 to play and the Wildcats pulled to within 64-62 with 40 seconds left. Scott, who took over the point, canned two free throws for a four-point lead. Villanova made one free throw and had

2004-05 STATISTICA	AL LEADE	RS
Player	PPG	RPG
Sean May	17.5	10.7
Rashad McCants	16.0	3.0
Jawad Williams	13.1	4.0
Raymond Felton	12.9	4.3
Marvin Williams	11.3	6.6
Assist leader: Raymond Felton, 2		

2005 NCAA CHAMPIONSHIP GAME NORTH CAROLINA 75, ILLINOIS 70

Monday, April 4, 2005 Edward Jones Dome, St. Louis, Mo. (47,262)

UNC		FG	3FG	FT	Reb.				
	MP	M-A	M-A	M-A	O-D-T	Α	В	S	Pts.
J. Williams*		3-6	3-4	0-0	1-4-5	0	1	1	9
McCants*	31	6-15	2-5	0-0	1-1-2	1	0	1	14
May*	34	10-11	0-0	6-8	2-8-10	2 7	1	0	26
Felton*	35	4-9	4-5	5-6	0-3-3		0	2	17
Manuel*	18	0-1	0-0	0-2	0-3-3	2	0	0	0
Scott	13	0-2	0-1	0-0	0-2-2	0	0	0	0
Terry	2	0-0	0-0	0-0	0-0-0	0	0	0	0
Thomas	1	0-0	0-0	0-0	0-1-1	0	0	0	0
M. Williams		4-8	0-1	0-1	3-2-5	0	0	0	8
Noel	20	0-0	0-0	1-2	1-2-3	0	0	0	1
		27-52	9-16		8-26-34	12	2	4	75
		.519	.563	.632					
UI		FG	3FG	FT	Reb.				
UI	MP	FG M-A	3FG M-A	FT M-A	Reb. O-D-T	Α	В	s	Pts.
	<b>MP</b> 9					<b>A</b> 0	<b>B</b> 0	<b>S</b>	Pts.
Augustine*		M-A	M-A	M-A	O-D-T				
	9	<b>M-A</b> 0-3	<b>M-A</b> 0-0	<b>M-A</b> 0-0	<b>O-D-T</b> 1-1-2	0 1 3	0	0	0
Augustine* Powell*	9 38	<b>M-A</b> 0-3 4-10	<b>M-A</b> 0-0 1-2	<b>M-A</b> 0-0 0-0	<b>O-D-T</b> 1-1-2 8-6-14	0	0	0	0 9
Augustine* Powell* Head*	9 38 37	<b>M-A</b> 0-3 4-10 8-21	<b>M-A</b> 0-0 1-2 5-16	M-A 0-0 0-0 0-0	<b>O-D-T</b> 1-1-2 8-6-14 1-4-5	0 1 3	0 0 1	0 1 2	0 9 21
Augustine* Powell* Head* Williams*	9 38 37 40	M-A 0-3 4-10 8-21 7-16	M-A 0-0 1-2 5-16 3-10	M-A 0-0 0-0 0-0 0-2	O-D-T 1-1-2 8-6-14 1-4-5 0-4-4	0 1 3 7	0 0 1 0	0 1 2 1	0 9 21 17
Augustine* Powell* Head* Williams* Brown*	9 38 37 40 38	M-A 0-3 4-10 8-21 7-16 4-10	M-A 0-0 1-2 5-16 3-10 2-8	M-A 0-0 0-0 0-0 0-2 2-2	O-D-T 1-1-2 8-6-14 1-4-5 0-4-4 0-4-4	0 1 3 7 7	0 0 1 0 0	0 1 2 1 3	0 9 21 17 12
Augustine* Powell* Head* Williams* Brown* McBride	9 38 37 40 38 2	M-A 0-3 4-10 8-21 7-16 4-10 0-0	M-A 0-0 1-2 5-16 3-10 2-8 0-0	M-A 0-0 0-0 0-0 0-2 2-2 0-0	O-D-T 1-1-2 8-6-14 1-4-5 0-4-4 0-0-0	0 1 3 7 7 0	0 0 1 0 0	0 1 2 1 3 0	0 9 21 17 12 0
Augustine* Powell* Head* Williams* Brown* McBride Carter	9 38 37 40 38 2 5	M-A 0-3 4-10 8-21 7-16 4-10 0-0 0-1	M-A 0-0 1-2 5-16 3-10 2-8 0-0 0-1	M-A 0-0 0-0 0-0 0-2 2-2 0-0 0-0	O-D-T 1-1-2 8-6-14 1-4-5 0-4-4 0-0-0 1-0-1	0 1 3 7 7 0 0	0 0 1 0 0 0	0 1 2 1 3 0 1	0 9 21 17 12 0
Augustine* Powell* Head* Williams* Brown* McBride Carter Smith	9 38 37 40 38 2 5	M-A 0-3 4-10 8-21 7-16 4-10 0-0 0-1 0-0	M-A 0-0 1-2 5-16 3-10 2-8 0-0 0-1 0-0	M-A 0-0 0-0 0-0 0-2 2-2 0-0 0-0	O-D-T 1-1-2 8-6-14 1-4-5 0-4-4 0-0-0 1-0-1 0-0-0	0 1 3 7 7 0 0	0 0 1 0 0 0 0	0 1 2 1 3 0 1 0	0 9 21 17 12 0 0
Augustine* Powell* Head* Williams* Brown* McBride Carter Smith Ingram	9 38 37 40 38 2 5	M-A 0-3 4-10 8-21 7-16 4-10 0-0 0-1 0-0	M-A 0-0 1-2 5-16 3-10 2-8 0-0 0-1 0-0 1-3	M-A 0-0 0-0 0-0 0-2 2-2 0-0 0-0 0-0 2-2	O-D-T 1-1-2 8-6-14 1-4-5 0-4-4 0-0-0 1-0-1 0-0-0 5-2-7	0 1 3 7 7 0 0	0 0 1 0 0 0 0	0 1 2 1 3 0 1 0	0 9 21 17 12 0 0

Turnovers: UNC 10 (four with 2); UI 8 (Head 4) Attendance: 47,262 Officials: Ed Corbett, John Cahill, Verne Harris

UI 38 33 - 71 UNC 33 54 - 87

> a chance to tie, but Allen Ray was whistled for a travel with nine seconds to play.

> May dominated the regional final against Wisconsin with 29 points and 12 rebounds. The

game was tied at 44 at halftime, but UNC went on a 14-0 run early in the second half. McCants had a key block and three-pointer in the final three minutes to secure the win.


Michigan State led UNC by five at halftime in the national semifinals, but UNC outscored the Spartans, 54-33, in the second half to post an 87-71 win. May scored 22 and Jawad Williams had 20. The Tar Heels held Michigan State to 34 percent shooting.

No. 2-ranked Carolina squared off against top-ranked Illinois in the championship. The Illini had been ranked No. 1 since Dec. 6th. But the Tar Heels built a 40-27 halftime lead behind 14 points from McCants and eight points and six assists from Felton.

The Illini made 5 of 19 threes in the first half, but got hot and tied the game at 65-65 with 5:34 to play. Felton knocked home a long three moments later, but the game was tied again at 70 with 2:40 to play.

The Tar Heels took the lead for good with 1:27 to play as Marvin Williams tipped in a missed shot. Illinois missed a pair of three-pointers; then Felton stole a pass. Felton hit three free throws in the final seconds to give Carolina a 75-70 win and Roy Williams his first NCAA title. May, the Final Four MVP, had 26 points and 10 rebounds.

**Roy Williams on 2005** — "I had watched *One Shining Moment* for so many years, and I had always wanted to watch it from the arena, from the floor, when it was about my team. It was a moment where I reached up to wipe a tear away because as a coach, that is the moment. That's what you dream about."



### FINAL FOURS





"Bones" McKinney grabs a rebound in the 1946 NCAA title game. Carolina has been to at least one Final Four in each of the last seven decades.

#### 1946

Carolina finished first in Southern Conference play with a 13-1 record, but was beaten by Wake Forest in the SoCon Tournament semifinals. Duke won the postseason title, but the NCAA Committee selected Carolina to represent District 3 in the NCAA Tournament at New York's Madison Square Garden.

NYU was favored to beat UNC in the East Regional semifinal, but 27-year-old Bones McKinney scored 11 points to lead Carolina to a 57-49 win. McKinney originally played at NC State, but enrolled at Carolina in January 1946 after being discharged from the U.S. Army.

John "Hook" Dillon, a sophomore from Georgia and Carolina's leading scorer with 12.9 points per game, and Bob Paxton led Carolina past Ohio State in the East Regional final. The Buckeyes led by five with less than three minutes to play, but Paxton sent the game into overtime with a jump shot with under 20 seconds to play. Dillon scored the key shot in overtime as UNC held on for a 60-57 win.

Defending national champion Oklahoma A&M beat Carolina, 43-40, in the championship game, despite Dillon's 16 points. Sevenfoot center Bob Kurland had 23 points to lead the Aggies.

#### 1967

Junior forward Larry Miller, the ACC Player of the Year, and five heralded sophomores led the Tar Heels to a 22-6 record, an ACC title and first Final Four under head coach Dean Smith.

Carolina reached the Final Four with a 96-80

FINAL FOUR APPEARANCES

Team	Appearances		
North Carolina	16		
UCLA	15		
Duke	14		
Kentucky	13		
Kansas	12		

victory over Boston College in the Eastern Regional final. Senior forward Bob Lewis earned regional MVP honors after scoring 31 points in the championship game. Miller added 22 points and center Rusty Clark posted a double-double with 18 points and 18 rebounds.


The Tar Heels lost to Dayton, 76-62, in the national semifinals in Louisville, Ky. Flyer forward Don May scored 34 points and grabbed 15 rebounds. Clark had 19 points and 11 rebounds and Miller scored 13 points and grabbed 13 rebounds.

"The big thing is we had to win the ACC Tournament before we could even go to the NCAA Tournament," says Coach Smith. "I was concerned about how we would do in the NCAAs in overcoming the excitement of winning the ACC Tournament. We did go to the Final Four with three sophomore starters that year. That was a thrilling time."

#### 1968

Carolina beat Ohio State, 80-66, to advance to the national championship game. Junior forward Bill Bunting had 17 points and 12 rebounds and Miller logged 20 points and six rebounds. Miller had earned All-America honors and was the MVP at the ACC Tournament for the second year in a row.


Carolina played defending champion UCLA



Charles Scott played on Final Four teams at Carolina in 1968 and 1969.

for the championship in the Los Angeles Sports Arena. National Player of the Year Lew Alcindor scored 34 points and pulled down 16 rebounds to lead the Bruins to a 78-55 win, their fourth title in five years. Miller led the Tar Heels with 14 points and six rebounds.

"We were ready this time for the NCAAs, based on the year before," says Coach Smith. "We were great against undefeated St. Bonaventure with Bob Lanier in the opening round. The field was not seeded in those days. We faced Lew Alcindor and UCLA in the championship game. I do think that was the best college team I had ever seen to that date."



The Tar Heels won the first of three straight ACC and NCAA regional titles in 1967.



# History & Record Book FINAL FOURS



Robert McAdoo was the 1972 ACC Tournament MVP and later had 24 points and 15 rebounds in the Final Four vs. Florida State.

#### 1969

First-team All-America Charles Scott led Carolina with 22.3 points and 7.1 rebounds per game. Carolina advanced to the NCAA Tournament with a stellar comeback victory over Duke in the ACC finals. Led by Scott, who scored 40 points and nabbed five rebounds, the Tar Heels rallied from a nine-point halftime deficit to defeat the Blue Devils, 85-74.

Scott had 22 points, nine rebounds and six assists against Duquesne and 32 points, six rebounds and four assists against Davidson in the regional final. He hit the game-winner as time expired to give the Tar Heels the 87-85 win over Lefty Driesell's Wildcats to send Carolina to the Final Four.

The Boilermakers' Rick Mount scored 36 and Bill Keller added 20 to lead Purdue to a 92-65 victory in the national semifinals.

#### 1972

The Tar Heels earned an NCAA bid with a 73-64 victory over Maryland in the ACC Championship, avenging an earlier 79-77 overtime loss to the Terps.

George Karl had 18 points and Dennis Wuycik added 16 to lead UNC to a 92-69 rout of South Carolina in the opening round of the NCAA Tournament. Wuycik (18), Robert McAdoo (17) and Karl (16) led UNC to a 73-59 win over Penn in the regional final.


Carolina lost to Florida State, 79-75, in the Final Four. McAdoo had 24 points and 15 rebounds, but his teammates made 19 of 51 shots from the floor, and the Tar Heels could not overcome a 13-point halftime deficit. Ron King



Phil Ford, Dean Smith and the Tar Heels reached the 1977 NCAA championship game.

led Florida State with 22 points.

"This was one of our great teams," says Coach Smith. "We played extremely well to get to the Final Four, paying back South Carolina for beating us in the ACC Tournament the year before. We beat a very good Penn team. We were ranked No. 2 in the nation and UCLA was No.1. I think we looked past Florida State ahead to UCLA. McAdoo fouled out with 13 minutes to play."



Al Wood scored 39 points in the 1981 Final Four win over Virginia.

#### 1977

Injuries dominated the storylines in the incredible run to the championship game.

In the second round, Phil Ford scored 27 points to lead the Tar Heels, playing without an injured Walter Davis, to a 69-66 win over Purdue. On St. Patrick's Day, the Tar Heels trailed Notre Dame by 14 in the second half, but John Kuester had 14 points, eight assists and seven steals and Ford scored 29 points, including two free throws with two seconds remaining, to earn a 79-77 win.

Davis, despite a broken finger, scored 21 points as the Tar Heels beat Kentucky, 79-72, in the East Regional final.


The Tar Heels trailed UNLV, 49-43, at the half, in the national semifinals, but the Tar Heels prevailed, 84-83, behind freshman Mike O'Koren's 31 points and eight rebounds. Davis made all seven of his field goal attempts and finished with 19 points.

In the championship, Al McGuire's Warriors built a 39-27 lead, but Carolina surged ahead in the second half. However, Butch Lee (19), Bo Ellis and Jim Boylan (14 apiece) led Marquette to the title.

"Coach Guthridge called that our most amazing year," says Coach Smith. "We had more huggers that year – that means when the game is over we are all hugging in the dressing room. We lost our All-America center Tom LaGarde in February; then we had a great run. Walter couldn't shoot against Notre Dame, but Phil happened to make free throws even with his hyper-extended elbow. We held the ball against Kentucky in the second half to go to the Final Four. Then O'Koren came on and was

### FINAL FOURS





Senior Rick Fox led the 1991 Tar Heels to the Final Four.

great against UNLV. We lost to a really good Marquette team. Jimmy Boylan was terrific against us in the final – he once called wanting to transfer to Carolina, but I suggested he call Coach McGuire instead."

#### 1981

The Tar Heels swept through the West Regional with little trouble, beating Pittsburgh, Utah and Kansas State. Sam Perkins had 15 points, 11 rebounds and four blocks in the regional semifinals and 16 points and 11 boards in the regional final against Kansas State. Wood was outstanding against the Wildcats, scoring 21 points and pulling down 17 rebounds.

The national semifinal was a clash between the ACC regular season champion Virginia and ACC Tournament champion UNC.

This time, the Tar Heels kept Ralph Sampson in check. Sampson scored only 11 points and Virginia could not find an answer for Wood, who scored 39 points and added 10 rebounds. The game was tied at 27 at halftime, but Carolina outscored Virginia, 51-38, in the second half to earn a 78-65 victory.

Bob Knight's Indiana Hoosiers beat the Tar Heels 63-50 in the national championship game. The game was played only hours after an assassination attempt on President Ronald Reagan. Isiah Thomas led the Hoosiers with 23 points. Wood and Perkins combined for 29 points for UNC.

#### 1991

Toronto-born and Bahamas-raised Rick Fox was joined in the starting lineup by seniors Pete Chilcutt (center) and King Rice (point guard), junior guard Hubert Davis and sophomore forward George Lynch.

Carolina cruised to the East Regional final, beating Northeastern, Villanova and Eastern Michigan, all by double-digits, then beat Temple, 75-72, in the New Jersey Meadowlands to return to the Final Four for the first time since 1982. Davis and Fox each scored 19 points and Rice added 12 points and seven assists to get by the Owls. Temple guard Mark Macon scored 31 points, but missed a 30-footer at the buzzer that would have sent the game into overtime.

Kansas, coached by former UNC assistant Roy Williams, beat the Tar Heels, 79-73, in the national semifinals in the Hoosier Dome in Indianapolis. Davis led all scorers with 25 points, but Carolina shot just 38.4 percent for the game. Adonis Jordan led the Jayhawks with 16 points and seven assists.

"We were glad to get back to the Final Four in 1991," says Coach Smith. "We had great leadership with King Rice, Rick Fox and Pete Chilcutt. We didn't play well in Indianapolis against Kansas. We hadn't been to the Final Four in a while and I think we went back to being happy to be there."



UNC earned the No. 2 seed in the Southeast Region after losing in overtime to Randolph Childress, Tim Duncan and Wake Forest in the ACC championship game. Carolina trailed Murray State by a point at halftime in the first round, but won 80-70 behind Jerry Stackhouse's 25 points, 11 rebounds and five assists. Wins over Iowa State and Allen Iversonled Georgetown set up a regional final between No. 2 UNC and No. 1 Kentucky in Birmingham, Ala., the heart of SEC country.

Stackhouse was brilliant with 18 points, 12 boards and six assists as Carolina won, 74-61. Donald Williams had 18 points, Rasheed Wallace added 12 and the Tar Heels held Kentucky to 28 percent shooting from the floor (7 of 36 from three-point range).

Defending NCAA champion Arkansas beat the Tar Heels, 75-68, in the national semifinals in Seattle. Stackhouse scored 18 points, but could only play 28 minutes due to a deep thigh bruise, an injury he suffered 12 seconds into the game.

"That was a special year," says Coach Smith. "We lost five seniors and were not deep, but Stackhouse and Wallace were a year older and very talented. Before the regional final, we told the team Kentucky had their celebration party scheduled, and Stackhouse held up his hand and said, 'Yeah, I'm going to go to it and celebrate.' He was so fired up. What a great competitor. Kentucky was very good. It was tough winning

in Birmingham. But I was really worried about stopping Allen Iverson and beating Georgetown. You never know what would have happened if Stackhouse had not gotten hurt against Arkansas."



Carolina began ACC play with three consecutive losses for the first time ever. The second of those losses was a Smith Center debacle in which Carolina led Maryland by 22 in the second half but lost by 10.

However, the Tar Heels ran off an improbable 16-game win streak, won the ACC Tournament and earned another trip to the Final Four.

After sneaking by Fairfield in the first round, the Tar Heels beat Colorado, 73-56, in Winston-Salem to give Smith his 877th win, breaking Adolph Rupp's all-time record.

All-America forward Antawn Jamison scored 21 points and grabbed eight rebounds in the East Region semifinal against



Rasheed Wallace helped lead UNC to the 1995 Final Four.



# History & Record Book FINAL FOURS

California. Shammond Williams scored 22 points and Vince Carter notched 18 points and seven rebounds against Louisville in the East Regional final.

Carolina shot poorly in Indianapolis in the Final Four, connecting on a season-low 31.1 percent from the floor, and was beaten by Arizona, 66-58. Carter had 21 points and Jamison had 18 points and 11 rebounds. Arizona guards Miles Simon and Mike Bibby scored 24 and 20, respectively.

"Fairfield was a remarkable game," says Smith. "That was probably our best offensive game since Loyola Marymount (1988), but they kept making threes. There was too much going on about the number of wins and the record. I thought it could affect us against Colorado. Then I was really impressed with our team against Louisville. We had a big lead and they cut it to six and I took a timeout. I said, 'We could let them have it, we've had a pretty good year,' and Ademola Okulaja spoke up and said 'What do you mean?' And we went on to beat them pretty badly."

#### 1998

Most of the players from the 1997 Final Four squad returned, including All-America candidates Jamison, Carter and Williams and ACC assist leader Ed Cota.

Although the players were the same, Bill Guthridge was in his rookie season as head coach. Dean Smith resigned in October and turned over the reins to Guthridge, who was an assistant under Smith for the previous 30 years.

Jamison averaged 22.9 points and 10.2 rebounds to win ACC and National Player of

the Year honors. Carolina was No. 1 in the country for eight weeks and regained the top spot in the final poll after an 83-68 win over Duke in the ACC Tournament championship game.

Carolina beat UNC Charlotte in overtime in the second round behind Williams' 32 points, then toppled rising powers Michigan State and Connecticut in Greensboro by double-digit margins.

Utah built a 13-point halftime lead in the national semifinal and Carolina could never pull even, despite Carter's 21 points. The Tar Heels shot just 39.1 percent in the game, and Jamison was held to 14 points in his final collegiate contest.

"The ACC Tournament championship was rewarding, particularly because we beat the three teams that had beaten us in the regular season – NC State, Maryland and Duke," says Guthridge. "I knew we had a great team, and that was evident when Connecticut and Michigan State – the teams we beat to get to the Final Four – won the next two national championships."

#### 2000

The Tar Heels entered NCAA Tournament play as a No. 8 seed after a disappointing season that included a four-game losing streak and a first-round exit in the ACC Tournament. The No. 8 seed equaled the lowest in UNC history.

Center Brendan Haywood scored a career high 28 points and grabbed 15 rebounds to lead the Tar Heels to an 84-70 victory over Missouri in the first round.

Carolina, led by forward Jason Capel,


stymied third-ranked and No. 1 seed Stanford in the second round, holding the Cardinal to 34 percent shooting. Freshman Joseph Forte led all scorers with 17 points.

Forte scored 22 points and Carolina overcame a seven-point deficit with Haywood on the bench to beat Tennessee, 74-69, in Austin, Texas, in the regional semifinal. Cota scored key late baskets and Carolina got stellar post play off the bench from Julius Peppers.


Forte had 28 points and eight rebounds in the regional final to beat Tulsa.

Carolina lost to Florida in the national semifinals in Indianapolis despite Haywood's 20 points and 12 rebounds. The Tar Heels overcame a 15-point deficit to take the lead in the second half, but fell behind after Cota went to the bench with four fouls.

"This was a determined group of players," says Guthridge. "They overcame a lot of adversity in the form of injuries, illness, and some tough losses, to get to the Final Four. I couldn't have been happier or prouder than I was for that group of players to make it to Indianapolis. We beat a good Missouri team and the top seed Stanford in Birmingham and that gave us great confidence to beat Tennessee and an outstanding Tulsa team."



Vince Carter played on Tar Heel Final Four teams in 1997 and '98.



National Player of the Year Antawn Jamison was the MVP of the 1998 East Regional.



Ed Cota and South Regional MVP Joseph Forte celebrate the 2000 Final Four berth.

## **ACC TOURNAMENT**



✓ North Carolina has won 15 Atlantic Coast Conference Tournament championships and played in the championship game a record 26 times.

✓ The Tar Heels have a 77-37 record, the second-most wins in ACC Tournament history (Duke is 80-37).

- ✓ Dean Smith won 13 Tournament titles, three more than any other coach in history. Smith's teams were 58-23 and played in the championship game 21 times.
- ✓ The Tar Heels have been the No. 1 seed 19 times, including 2005 when Carolina went 14-2 in the regular season.
- ✓ Carolina is one of only two schools that have won three consecutive ACC regular-season titles and ACC Tournament championships. UNC accomplished that feat in 1967-68-69.
- ✓ UNC has been seeded lower than No. 5 just two times and has been seeded lower than No. 3 only five times since 1966 (No. 4 in '89, '90 and 2000 and No. 7 in 2002 and 2003). UNC

won the tournament as the No. 4 seed in 1989.

✓ A Tar Heel has won the Most Valuable Player award 16 times. The MVPs include: Lennie Rosenbluth (1957), Larry Miller (1967, 1968), Charles Scott (1969), Lee Dedmon (1971), Robert McAdoo (1972), Phil Ford (1975), John Kuester (1977), Dudley Bradley (1979), Sam Perkins (1981), James Worthy (1982), J.R. Reid (1989), Rick Fox (1991), Jerry Stackhouse (1994), Shammond Williams (1997) and Antawn Jamison (1998).

#### 1957

Frank McGuire's eventual national champions ran the table in the regular season, winning all 14 games. That year marked the first time UNC reached the conference tournament final since the 1947 Southern Conference Tournament. The Tar Heels held off Wake Forest, 61-59, in the semifinal and defeated South Carolina by 20 to earn their first ACC championship. In the semifinal, Wake Forest took a one-point lead with less than a minute to play, but National Player of the Year Lennie Rosenbluth hit a hook shot from the circle and a free throw for a three-point play and the win.

Rosenbluth made 8 of 11 shots from the floor in the championship, scored 38 points and was named MVP.

#### CAROLINA'S ACC TOURNAMENT LEDGER

Record in:	
Quarterfinals:	35-12
Semifinals:	27-13
Championship:	
Record as a:	
#1 seed:	36-11
#2 seed:	24-8
#3 seed:	11-7
#4 seed:	
#5 seed:	
#7 seed:	1-2
Record vs.:	
#1 seeds:	2-7
#2 seeds:	
#3 seeds:	
#4 seeds:	11-7
#5 seeds:	
#6 seeds:	
#7 seeds:	
#8 seeds:	15-0
#9 seeds:	2-0
Record at: Atlanta:	
Atlanta:	8-3
Charlotte:	18-7
Greensboro:	
Landover:	
Raleigh:	12-11
Washington, D.C.	1-1

Overall Record:

77-37



Carolina won three straight ACC Tournaments from 1967-69. Overall, the Tar Heels have won 15 conference crowns and played in 26 championship games.

#### 1967

The Tournament moved to the Greensboro Coliseum for the first time and was the site of Dean Smith's first title. Fittingly, Carolina won the title by sweeping its in-state rivals, beating NC State by three points, Wake Forest by 10 and

Duke by nine in the title match. Larry Miller was selected MVP after scoring 25.7 points and grabbing 8.3 rebounds per game. Bob Lewis (18.0 points, 5.0 rebounds) joined Miller on the first-team all-tournament squad.

#### 1968

The Tournament moved again in 1968 for the first year of a three-year stay in Charlotte. UNC's semifinal game against South Carolina was a fierce battle. The Gamecocks sent the game into overtime with an 18-4 run to tie the score at 74. The Tar Heels came from behind in overtime and won on baskets by Grubar and Gerald Tuttle.

In the championship, Carolina led NC State

by only five at the half, but the final tally was a lopsided 87-50 victory. Miller (25.3 points, 8.7 rebounds) became the second player ever (Len Chappell of Wake Forest) to repeat as MVP. Grubar (13.3 points, 4.7 rebounds) was also a first-team selection.

The 37-point margin of victory is the largest in championship game history.

#### 1969

Carolina entered as the No. 1 seed for the third year in a row. Carolina's Charles Scott battled Wake's Charlie Davis in the semifinals. Davis won the first half, as the Deacons led 37-29 at intermission. Scott took over in the second stanza, enabling UNC to win, 80-72. Scott and Grubar led the Tar Heels with 23 points apiece.

Carolina and Duke squared off in the championship game. The Blue Devils led by nine at halftime and the Tar Heels lost Grubar to a first-half knee injury. The second half featured one of the most memorable performances in ACC history as Scott scored 25 of his game-high 40 points on 12 of 13 shooting. Carolina won its

	CAROLINA'S ACC TO	OURNAMENT CHAMPIONSHIPS					
Year	Tournament Site	Championship Game Result					
1957	Raleigh, N.C.	North Carolina 95, South Carolina 75					
1967	Greensboro, N.C.	North Carolina 82, Duke 73					
1968	Charlotte, N.C.	North Carolina 87, N.C. State 50					
1969	Charlotte, N.C.	North Carolina 85, Duke 74					
1972	Greensboro, N.C.	North Carolina 73, Maryland 64					
1975	Greensboro, N.C.	North Carolina 70, N.C. State 66					
1977	Greensboro, N.C.	North Carolina 75, Virginia 69					
1979	Greensboro, N.C.	North Carolina 71, Duke 63					
1981	Landover, Md.	North Carolina 61, Maryland 60					
1982	Greensboro, N.C.	North Carolina 47, Virginia 45					
1989	Atlanta, Ga.	North Carolina 77, Duke 74					
1991	Charlotte, N.C.	North Carolina 96, Duke 74					
1994	Charlotte, N.C.	North Carolina 73, Virginia 66					
1997	Greensboro, N.C.	North Carolina 64, N.C. State 54					
1998	Greensboro, N.C.	North Carolina 83, Duke 68					



# ACC TOURNAMENT

Hugh Mor



Phil Ford accepts the 1975 ACC Tournament MVP award after averaging 26 points in three Tournament games.

third straight ACC title, 85-74, and Scott earned MVP honors.

#### 1972

South Carolina's departure from the ACC left only seven teams, and Carolina received a bye into the semifinal against Duke. Four Tar Heels scored in double figures, led by Bobby Jones, who carded a double-double (14 points, 11 rebounds) as the Tar Heels won, 63-48.

Carolina was in the championship game for the fifth time in six years. Maryland was in the finals for the first time since 1958. Robert McAdoo (15 points, 7.5 rebounds per game) became the fifth Tar Heel in six years to earn the MVP award as Carolina held on for a 73-64 win. Dennis Wuycik (17.5 points, 5 rebounds) and George Karl (13 points, 2.5 rebounds) joined McAdoo on the all-tournament first team.

#### 1975

The Tar Heels trailed Wake Forest in the quarterfinal by eight points with 50 seconds left. Freshman point guard Phil Ford (44 seconds to play), Mitch Kupchak (36 seconds), Walter Davis (30 seconds) and Brad Hoffman (two seconds) hit jump shots and the Deacs missed a pair of free throws to force overtime. In the extra session with the game tied at 96 Carolina took possession with 58 seconds to play. UNC went Four Corners and drew a technical against Wake Forest with 29 seconds to play for not forcing UNC to take action. Ford hit the free throw and another free throw six seconds later as Carolina triumphed, 101-100. Davis (31 points, 12 the NCAA championship game.

rebounds), Kupchak (16 points, 14 rebounds) and Ford (25 points) led the Tar Heels.

Clemson came back from 11 down at the half to force overtime in the semifinals. A tip-in by Kupchak gave Carolina an overtime lead it would not relinquish. Ford led UNC with 29, making 15 of 18 from the free throw line.

Ford was outstanding in the championship game against

defending NCAA champion NC State. Carolina took the lead, 56-55, on a jumper by Davis with nine minutes left and then went into its delay offense. Ford hit two baskets in the next two and one-half minutes, and NC State did not score during a 5:18 stretch, leading to a 70-66 Tar Heel victory. Ford (26 points per game) was the MVP and was joined on the first-team by Kupchak (13.7 points, 13.7 rebounds). Davis netted 19 points and grabbed 7.7 rebounds over the three games.

#### 1977

No. 1 seed Carolina met No. 7 Virginia in the finals in a rematch of the 1976 final won by the Cavaliers. Ford scored 19 points in the first half, but the Cavaliers led by one at the break. Virginia led 64-56 with 7:08 remaining, but over the next 5:03 the Tar Heels outscored the Wahoos, 15-1. Freshman Mike O'Koren and John Kuester led the final charge after Ford fouled out with 5:45 to play and Virginia still holding a 64-61 advantage. A layup by Bruce Buckley with 3:37 to play broke a 67-all tie and gave UNC the lead for good. Kuester's takecharge attitude and perfect free throw shooting earned him MVP honors after the Tar Heel title.



The 1977 Tar Heels won the ACC Tournament and advanced to the NCAA championship game.

#### ACC TOURNAMENT SERIES RECORDS

Boston College	0-1
Clemson	13-1
Duke	8-11
Florida State	2-0
Georgia Tech	4-4
Maryland	12-3
NC State	10-4
South Carolina	4-2
Virginia	11-3
Wake Forest	13-8
Total	77-37

#### 1979

Duke defeated UNC in the final game of the regular season to share the regular-season title, but the Tar Heels won the draw for the tournament's top seed and first-round bye. Carolina defeated Maryland, 102-79, in the semifinals, as five Tar Heels scored in double figures. Al Wood led with 19 points on 8 of 10 shooting.

Carolina beat Duke in the

finals, 71-63. Dudley Bradley scored 16 points with seven steals and four assists and earned MVP honors. O'Koren had 18 points and eight rebounds and was 10 for 11 from the free throw line. The Tar Heels turned the ball over just seven times and forced 14 Duke miscues. O'Koren and Dave Colescott, who averaged 15 and 12.5 points per game in the tournament, respectively, also were first-team selections.

#### 1981

UNC beat Wake Forest, 58-57, in one semifinal as Mike Pepper nailed a 16-foot jumper with eight seconds to play. Sam Perkins scored 18 points and pulled down 15 rebounds and James Worthy added 12 points and 11 rebounds. The Deacons led 53-46 but Pepper and Perkins each hit two baskets. The second basket by Perkins gave UNC a 56-55 lead with 4:12 to play. Alvis Rogers hit an 11-foot jumper to give Wake the lead back with 1:30 to play, but Pepper hit the game-winner with eight seconds to go.

Carolina and Maryland met in the final in the Capital Centre in Landover, Md. The game was tied seven times in the second half, but the Tar Heels went ahead for good with 2:53 to play on a Jimmy Black steal and lay-up. Wood scored twice in the final two minutes to secure a 61-60 triumph

Perkins (17.7 points, 8.3 rebounds) became just the second freshman ever, and first since Ford, to be named MVP. Worthy (13 points, 7.7 rebounds) joined Perkins as a first-team all-tournament selection.

#### 1982

No. 1-ranked Carolina led No. 2 Virginia, 34-31, at halftime behind Worthy's 16 points. Michael Jordan scored four of the Tar Heels' first five field goals in the second half. His fourth straight field goal, with 8:44 to play, was Carolina's last of the game. Leading 44-43 with 7:34 remaining, Carolina spread the floor and held the ball. Virginia fouled six times over the next 7:06, finally putting Matt Doherty on the foul line for 1-and-1 with 28 seconds left. Doherty hit

### **History & Record Book ACC TOURNAMENT**



Seeds	Seeds	CAROLINA'S ALL-TIME ACC TOURNAMENT							r results		
Date	Site	(UNC-Opp.)	Opponent	W/L	Score	Round	3/12/1983	OM	1-4	NC State	
3/4/1954	RAL	5-4	NC State	L	51-52	Quarterfinals	3/9/1984	GR	1-8	Clemson	
3/3/1955	RAL	5-4	Wake Forest	L	82-95	Quarterfinals	3/10/1984	GR	1-4	Duke	
3/1/1956	RAL	2-7	Virginia	W	81-77	Quarterfinals	3/8/1985	OM	2-7	Wake Fore	
3/2/1956	RAL	2-3	Wake Forest	L	56-77	Semifinals	3/9/1985	OM	2-3	NC State	
3/7/1957	RAL	1-8	Clemson	W	81-61	Quarterfinals	3/10/1985	OM	2-1	Georgia Te	
3/8/1957	RAL	1-4	Wake Forest	W	61-59	Semifinals	3/7/1986	GR	3-6	Maryland	
3/9/1957	RAL	1-6	South Carolina	W	95-75	Championship	3/6/1987	CC	1-8	Maryland	
3/6/1958	RAL	3-6	Clemson	W	63-51	Quarterfinals	3/7/1987	CC	1-4	Virginia	
3/7/1958	RAL	3-2	NC State	W	64-58	Semifinals	3/8/1987	CC	1-6	NC State	
3/8/1958	RAL	3-4	Maryland	L	74-86	Championship	3/11/1988	GR	1-8	Wake Fore	
3/5/1959	RAL	2-7	Clemson	W	93-69	Quarterfinals	3/12/1988	GR	1-5	Maryland	
3/6/1959	RAL	2-3	Duke	W	74-71	Semifinals	3/13/1988	GR OM	<u>1-3</u> 4-5	Duke Casasia Ta	
3/7/1959	RAL RAL	2-1 1-8	NC State	W	56-80 84-63	Championship	3/10/1989	OM	4-5 4-8	Georgia Te	
3/3/1960 3/4/1960	RAL	1-o 1-4	Virginia Duke	VV	69-71	Quarterfinals Semifinals	3/11/1989 3/12/1989	OM	4-6 4-2	Maryland Duke	
3/1/1962	RAL	4-5	South Carolina	L	55-57	Quarterfinals	3/9/1990	CH	4-2	Virginia	
2/28/1963	RAL	3-6	South Carolina	W	93-76	Quarterfinals	3/8/1991	CH	2-7	Clemson	
3/1/1963	RAL	3-0	Wake Forest	L	55-56	Semifinals	3/9/1991	CH	2-7	Virginia	
3/5/1964	RAL	5-4	South Carolina	W	80-63	Quarterfinals	3/10/1991	CH	2-0	Duke	
3/6/1964	RAL	5-4 5-1	Duke	L	49-65	Semifinals	3/13/1992	CH	3-6	Wake Fore	
3/4/1965	RAL	4-5	Wake Forest	Ĺ	76-92	Quarterfinals	3/13/1992	CH	3-2	Florida Sta	
3/3/1966	RAL	4-5 4-5	Maryland	W	77-70	Quarterfinals	3/15/1992	CH	3-1	Duke	
3/4/1966	RAL	4-1	Duke	L	20-21	Semifinals	3/12/1993	CH	1-8	Maryland	
3/9/1967	GR	1-8	NC State	W	56-53	Quarterfinals	3/13/1993	CH	1-5	Virginia	
3/10/1967	GR	1-5	Wake Forest	W	89-79	Semifinals	3/14/1993	CH	1-6	Georgia Te	
3/11/1967	GR	1-2	Duke	W	82-73	Championship	3/11/1994	CH	2-7	Florida Sta	
3/7/1968	CH	1-8	Wake Forest	W	83-70	Quarterfinals	3/12/1994	CH	2-3	Wake Fore	
3/8/1968	CH	1-4	South Carolina	W	82-79 (OT)	Semifinals	3/13/1994	CH	2-4	Virginia	
3/9/1968	CH	1-3	NC State	W	87-50	Championship	3/10/1995	GR	2-7	Clemson	
3/6/1969	CH	1-8	Clemson	W	94-70	Quarterfinals	3/11/1995	GR	2-3	Maryland	
3/7/1969	CH	1-5	Wake Forest	W	80-72	Semifinals	3/12/1995	GR	2-1	Wake Fore	
3/8/1969	CH	1-3	Duke	W	85-74	Championship	3/8/1996	GR	3-6	Clemson	
3/5/1970	CH	2-7	Virginia	Ĺ	93-95	Quarterfinals	3/7/1997	GR	3-6	Virginia	
3/11/1971	GR	1-8	Clemson	W	76-41	Quarterfinals	3/8/1997	GR	3-2	Wake Fore	
3/12/1971	GR	1-5	Virginia	W	78-68	Semifinals	3/9/1997	GR	3-8	NC State	
3/13/1971	GR	1-2	South Carolina	L	51-52	Championship	3/6/1998	GR	2-8	NC State	
3/10/1972	GR	1-4	Duke	W	63-48	Semifinals	3/7/1998	GR	2-3	Maryland	
3/11/1972	GR	1-2	Maryland	W	73-64	Championship	3/8/1998	GR	2-1	Duke	
3/8/1973	GR	2-7	Wake Forest	L	52-54 (OT)	Quarterfinals	3/5/1999	CH	3-6	Georgia Te	
3/7/1974	GR	3-6	Wake Forest	W	76-62	Quarterfinals	3/6/1999	CH	3-2	Maryland	
3/8/1974	GR	3-2	Maryland	L	85-105	Semifinals	3/7/1999	CH	3-1	Duke	
3/6/1975	GR	2-7	Wake Forest	W	101-100 (OT)	Quarterfinals	3/10/2000	СН	4-5	Wake Fore	
3/7/1975	GR	2-3	Clemson	W	76-71 (OT)	Semifinals	3/9/2001	ATL	1-9	Clemson	
3/8/1975	GR	2-4	NC State	W	70-66	Championship	3/10/2001	ATL	1-5	Georgia Te	
3/5/1976	CC	1-4	Clemson	W	82-74	Semifinals	3/11/2001	ATL	1-2	Duke	
3/6/1976	CC	1-6	Virginia	L	62-67	Championship	3/8/2002	CH	7-2	Duke	
3/4/1977	GR	1-5	NC State	W	70-56	Semifinals	3/14/2003	GR	7-2	Maryland	
3/5/1977	GR	1-7	Virginia	W	75-69	Championship	3/15/2003	GR	7-3	Duke	
3/2/1978	GR	1-5	Wake Forest	L	77-82	Semifinals	3/12/2004	GR	5-4	Georgia Te	
3/2/1979	GR	1-4	Maryland	W	102-79	Semifinals	3/11/2005	DC	1-9	Clemson	
3/3/1979	GR	1-2	Duke	W	71-63	Championship	3/12/2005	DC	1-5	Georgia Te	
2/28/1980	GR	2-7	Wake Forest	W	75-62	Quarterfinals	3/10/2006	GR	2-7	Virginia	
2/29/1980	GR	2-6	Duke	L	61-75	Semifinals	3/11/2006	GR	2-3	Boston Col	
3/5/1981	CC	2-7	NC State	W	69-54	Quarterfinals					
3/6/1981	CC	2-3	Wake Forest	W	58-57	Semifinals	*UNC did n	ot compe	te in the AC	C Tournament in	
3/7/1981	CC	2-4	Maryland	W	61-60	Championship				s in 1972, '76, '	
3/5/1982	GR	1-8	Georgia Tech	W	55-39	Quarterfinals				liseum, Raleigh	
3/6/1982	GR	1-4	NC State	W	58-46	Semifinals				harlotte, N.C.; C	
3/7/1982	GR	1-2	Virginia	W	47-45	Championship	1			ne, Atlanta; DC=	
3/11/1983	ОМ	1-8	Clemson	W	105-79	Quarterfinals	,		5		

3/12/1983	ОМ	1-4	NC State	L	84-91 (OT)	Semifinals
3/9/1984	GR	1-4	Clemson	W	78-66	Quarterfinals
3/10/1984	GR	1-0	Duke	VV I	76-66 75-77	Semifinals
	OM	2-7	Wake Forest	W		Quarterfinals
3/8/1985 3/9/1985	OM	2-7 2-3	NC State	W	72-61 (OT)	Semifinals
				VV L	57-51	
3/10/1985	OM	2-1	Georgia Tech	L	54-57	Championship
3/7/1986	GR	3-6	Maryland	W	75-85	Quarterfinals
3/6/1987	CC	1-8	Maryland		82-63	Quarterfinals
3/7/1987	CC	1-4	Virginia	W	84-82 (2OT)	Semifinals
3/8/1987	CC	1-6	NC State	L	67-68	Championship
3/11/1988	GR	1-8	Wake Forest	W	83-62	Quarterfinals
3/12/1988	GR	1-5	Maryland	W	74-64	Semifinals
3/13/1988	GR	1-3	Duke	L	61-65	Championship
3/10/1989	OM	4-5	Georgia Tech	W	77-62	Quarterfinals
3/11/1989	OM	4-8	Maryland	W	88-58	Semifinals
3/12/1989	OM	4-2	Duke	W	77-74	Championship
3/9/1990	CH	4-5	Virginia	L	85-92 (OT)	Quarterfinals
3/8/1991	CH	2-7	Clemson	W	67-59	Quarterfinals
3/9/1991	CH	2-6	Virginia	W	76-71	Semifinals
3/10/1991	CH	2-1	Duke	W	96-74	Championship
3/13/1992	CH	3-6	Wake Forest	W	80-65	Quarterfinals
3/14/1992	CH	3-2	Florida State	W	80-76	Semifinals
3/15/1992	CH	3-1	Duke	L	74-94	Championship
3/12/1993	CH	1-8	Maryland	W	102-66	Quarterfinals
3/13/1993	CH	1-5	Virginia	W	74-56	Semifinals
3/14/1993	CH	1-6	Georgia Tech	L	75-77	Championship
3/11/1994	CH	2-7	Florida State	W	83-69	Quarterfinals
3/12/1994	CH	2-3	Wake Forest	W	86-84 (OT)	Semifinals
3/13/1994	CH	2-4	Virginia	W	73-66	Championship
3/10/1995	GR	2-7	Clemson	W	78-62	Quarterfinals
3/11/1995	GR	2-3	Maryland	W	97-92 (OT)	Semifinals
3/12/1995	GR	2-1	Wake Forest	L	80-82 (OT)	Championship
3/8/1996	GR	3-6	Clemson	L	73-75	Quarterfinals
3/7/1997	GR	3-6	Virginia	W	78-68	Quarterfinals
3/8/1997	GR	3-2	Wake Forest	W	86-73	Semifinals
3/9/1997	GR	3-8	NC State	W	64-54	Championship
3/6/1998	GR	2-8	NC State	W	73-46	Quarterfinals
3/7/1998	GR	2-3	Maryland	W	83-73 (OT)	Semifinals
3/8/1998	GR	2-1	Duke	W	83-68	Championship
3/5/1999	СН	3-6	Georgia Tech	W	78-49	Quarterfinals
3/6/1999	CH	3-2	Maryland	W	86-79	Semifinals
3/7/1999	CH	3-1	Duke	L	73-96	Championship
3/10/2000	CH	4-5	Wake Forest	L	52-58	Quarterfinals
3/9/2001	ATL	1-9	Clemson	W	99-81	Quarterfinals
3/10/2001	ATL	1-5	Georgia Tech	W	70-63	Semifinals
3/11/2001	ATL	1-2	Duke	L	53-79	Championship
3/8/2002	CH	7-2	Duke	L	48-60	Quarterfinals
3/14/2003	GR	7-2	Maryland	W	84-72	Quarterfinals
3/15/2003	GR	7-3	Duke	L	63-75	Semifinals
3/12/2004	GR	5-4	Georgia Tech	L	82-83	Quarterfinals
3/11/2005	DC	1-9	Clemson	w	88-81	Quarterfinals
3/11/2005	DC	1-5	Georgia Tech	L	75-78	Semifinals
3/10/2006	GR	2-7	Virginia	W	79-67	Quarterfinals
3/11/2006	GR	2-7	Boston College	L	82-85	Semifinals
3/11/2000	GR	2-3	Boston College	L	02-00	Seminias
*! INC did ==	at com-	oto in the ACC	Tournament in 196	4		
		ete in the ACC				

\*UNC received Quarterfinals byes in 1972, '76, '77, '78, '79

Key to Sites: RAL=Reynolds Coliseum, Raleigh, N.C.; GR=Greensboro Coliseum, Greensboro, N.C.; CH=Charlotte Coliseum, Charlotte, N.C.; CC= Capital Centre, Landover, Md.; OM=The Omni, Atlanta; ATL=Georgia Dome, Atlanta; DC=MCI Center, Washington, D.C.

the first for a two-point edge. Virginia turned the ball over with three seconds to play. Doherty hit two free throws and Ralph Sampson had an uncontested dunk with one second left as Carolina prevailed, 47-45. The field goal by Sampson was the first by the Cavaliers since the 7:34 mark.

Worthy (13.3 points, 8 rebounds), Perkins (9.7 points, 7.3 rebounds) and Jordan (11.7 points, 3 rebounds) were named to the firstteam all-tournament team, and Worthy was named MVP.

#### 1989

Carolina breezed to the championship game, recording a 15-point win over Georgia Tech and a 30-point rout of eighth-seeded Maryland, which had knocked off No. 1 seed NC State.

The 1989 ACC championship game was one of the most memorable and intense meetings ever between Carolina and Duke. Both teams had won regular-season games on the other's home floor.

Stifling defense by both teams led to 44 turnovers, 26 of which the Tar Heels committed. J.R. Reid had 14 points and nine rebounds and Steve Bucknall had 10 points and five

assists to lead UNC. The game was tied five times in the second half and Duke led just once, with 5:28 to play. Bucknall hit a driving basket and free throw with 1:46 remaining to break a 66-all tie. Bucknall and King Rice both went 4 for 4 from the line to clinch the win.

Reid (16.0 points, 8.0 rebounds per game) won MVP honors. Senior point guard Jeff Lebo (10.7 points, 3.0 assists) joined him on the firstteam.


#### 1991

After hard-fought victories over Clemson and Virginia, the Tar Heels met a Duke team in





# History & Record Book ACC TOURNAMENT



King Rice cuts the nets after the 1991 ACC championship-game win over Duke.

the championship game that had swept the regular-season series from UNC. Carolina raced out to a 15-4 lead and thrashed Duke, 96-74. Fox made 10 of 16 field goal attempts for 25 points and Hubert Davis netted 17. Rice had 12 points and seven assists and did not commit a turnover. Fox averaged 17.3 points and 9 rebounds over the three games and was named MVP. Davis averaged 13.7 points and hit nearly 64 percent from three-point range in the Tournament.

The win was the largest in the finals since Carolina beat NC State, 87-50, in 1968.

#### 1994

Carolina faced Wake Forest in the semifinal in what proved to be one of the most exciting games in ACC Tournament history. Wake Forest led, 76-70, with 2:15 to play, but Derrick Phelps helped cut the deficit to three with 11 seconds left. Phelps then made the first of two free throws and rebounded his own miss on the second. He fed Dante Calabria who drove the lane and hit a twisting bank shot with three seconds remaining for a tie at 81.

Carolina led 84-81 in overtime, but a threepointer by Rusty LaRue tied the game with 39 seconds left. UNC freshman Jerry Stackhouse, the Tournament's MVP, hit the game-winner on a baseline drive with five seconds to play. Wake Forest guard Randolph Childress, who scored 31 points, just missed a long three-pointer as the clock expired.

Stackhouse had 14 points and seven rebounds and Eric Montross added 12 points and nine rebounds to lead Carolina past Virginia, 73-66, in the title game.

0 0 1 1/4 1/0 1/0 1/4 1/5 1/0 1/7 1/0 1/0 7.4										T 4 1		
Opp. Seed		#1	#2	#3	#4	#5	#6	#7	#8	#9	Total	
	#1	_	4-2	2-1	7-3	7-2	1-3	1-0	12-0	2-0	36-11	
UNC's	#2	2-3	_	7-2	3-0	0-0	1-1	10-2	1-0	0-0	24-8	
Seed	#3	0-2	4-2	_	0-1	0-0	6-1	0-1	1-0	0-0	11-7	
	#4	0-1	1-0	0-0	_	2-4	0-0	0-0	1-0	0-0	4-5	
	#5	0-1	0-0	0-0	1-3	_	0-0	0-0	0-0	0-0	1-4	
	#7	_	1-1	0-1	_	_	_	_	_	_	1-2	
									Overall Record 77-37			

#### 1997

The Tar Heels lost their first three ACC regular-season games, but rallied to go 8-0 in the second half to finish tied for second place. Carolina then swept past Virginia, Wake Forest and NC State to claim its 14th Tournament title. Junior guard Shammond Williams earned MVP honors, averaging 20.0 points and 5.0 assists.

Antawn Jamison scored 24 points and grabbed 10 rebounds and point guard Ed Cota had 11 points and 10 assists in the 78-68 quarterfinal win over Virginia. Williams made eight of 11 shots, including four of seven three-pointers, in an 86-73 triumph over the Tim Duncanled Demon Deacons in the semifinals.

In the championship game, Williams again led Carolina with 23 points, nine of which came on a trio of three-point baskets in a 2:02 span midway through the second half. Jamison added 17 points and a game-high 11 rebounds. Carolina shot 59.0 percent from the floor, the third-highest percentage ever by the winning team in an ACC final.




Antawn Jamison, Serge Zwikker and the Tar Heels won the ACC Tournament in 1997.

#### 1998

Carolina repeated as Tournament champions for the first time since 1981-82 with victories over NC State, Maryland and Duke. Those wins avenged regular-season losses against the same three opponents. Jamison injured a muscle in the overtime win over the Terrapins in the semifinal, and was questionable for Sunday's championship game. However, Jamison was relentless against the Blue Devils, sparking UNC to a 15-point win over the nation's top-ranked team with a 22-point, 18-rebound effort that ranks as one of the finest in championship game history.

Jamison had 25 points in the opening round win over the Wolfpack. The Tar Heels trailed throughout much of the second half against Maryland, but rallied behind Shammond Williams to force overtime. Williams added 10 points in the extra stanza to lead Carolina to an 83-73 triumph.

Carolina's win over Duke in the championship game was UNC's sixth in title game matchups against the Blue Devils. The game was tied at 57 with less than 11 minutes to play, but the Tar Heels reeled off the next 13 points. Carolina finished the game shooting 54.4 percent from the floor, while Duke hit on just 32.8 percent of its field goal attempts. Williams and Vince Carter had 19 and 16 points, respectively.



Shammond Williams and Carolina won their second straight ACC title in 1998.

# **FANTASTIC FINISHES**



#### 1957 Season

The Tar Heels had to pull out numerous close games to preserve their perfect 32-0 record and NCAA title. Win No. 17 was a 65-61 triumph over Maryland in double overtime. Tommy Kearns' free throws provided the winning margin in the 18th consecutive win, 75-73, over Duke. The Tar Heels beat Wake Forest for the fourth time in that one year in the ACC Tournament semifinals. Carolina trailed with less than a minute left, but squeaked out a 61-59 win.

Those close games were nothing compared to the drama that unfolded in the Final Four in Kansas City. The Tar Heels won back-to-back triple overtime games against Michigan State and Kansas to capture UNC's first NCAA championship. Pete Brennan's jumper against Michigan State was a key play that extended the game into the second overtime. Joe Quigg's two free throws with six seconds remaining in the third overtime gave Carolina a 54-53 win over Kansas and Wilt Chamberlain in the final. In 1999, Sports Illustrated selected the 1957 NCAA title game as its second-favorite game of all-time.

### $\sum_{i}$

### **UNC 87, Davidson 85**March 15, 1969

Charles Scott almost single-handedly carried the Tar Heels to victory in the NCAA East Regional final in College Park, Md. Scott connected on 10 of 14 field goal attempts in the second half. Davidson had the ball with 1:05 remaining and the score tied, 85-85, but Gerald Tuttle drew a charge for the Tar Heels. Scott hit a 20-footer with three seconds left and Carolina advanced to its third consecutive Final Four.



### **UNC 73, Duke 71 January 19, 1974**

The Tar Heels defeated the Blue Devils on a last-second shot at Cameron Indoor Stadium. The Tar Heels rallied to tie the score and Duke had the ball at half-court with four seconds left. Bobby Jones stole the inbounds pass and hit an off-balance lay-up with one second left to give Carolina a 73-71 win.



### **UNC 96, Duke 92 (OT)**March 2, 1974

In one of the most famous comebacks in college basketball, the Tar Heels rallied from eight points down with 17 seconds remaining against Duke to force overtime. Trailing 86-78, Bobby Jones made both ends of a one-and-one with just 17 seconds left. John Kuester cut the deficit to four with 13 seconds to play with a lay-up after Duke threw away the inbounds pass. The Blue Devils again lost the inbounds pass and Jones cut the deficit to two on a put-back off an Ed Stahl miss. Six seconds remained. The Tar Heels fouled Pete Kramer with four seconds



The Carolina bench, including assistant coach Bill Guthridge (center, dark suit), jumps for joy as Charles Scott hits the game-winner as time expires, giving the Tar Heels an 87-85 win over Davidson in the 1969 NCAA East Regional Final. The victory sent UNC to its third straight Final Four.

left, and he missed the front end of the one-andone. Stahl grabbed the rebound and called a timeout with three ticks left. Mitch Kupchak inbounded the ball to Walter Davis, who launched a 35-foot shot as time expired. The shot banked off the glass to tie the score at 86-86. Carmichael Auditorium erupted and Carolina went on to win 96-92 in overtime.

### 2

### UNC 101, Wake Forest 100 (OT) March 6, 1975


Carolina trailed Wake Forest, 90-82, with 50 seconds remaining in the ACC quarterfinals. Phil Ford hit a 20-footer with 43 ticks left and Mitch Kupchak followed a Deacon turnover with a driving layup with 34 secnds to play. Wake Forest's inbounds pass grazed the scoreboard, turning the ball back to Carolina. Walter Davis scored to make it 90-88 with 29 seconds left. The Deacons failed to convert two one-and-one opportunities before Brad Hoffman drove the baseline and nailed a 12-footer to tie the game with two seconds left. The Tar Heels pulled out the 101-100 win in overtime and went on to capture the ACC title two days later.



# *UNC 70, NC State 69*January 17, 1979

Carolina charged out to a 40-19 halftime lead and led by 17 with 10:30 to play, but the Wolfpack got hot. Kenny Matthews hit a jumper with 32 seconds left that gave State a 69-68 lead. Dudley Bradley missed a jumper for the Tar Heels and State grabbed the rebound with 16 seconds left. Reynolds Coliseum celebrated.

But Bradley stole the ball from Clyde Austin at mid-court and drove in for the game-winning dunk and a 70-69 triumph.



Dudley Bradley's steal and dunk in the final seconds gave the Tar Heels a 70-69 win at NC State on January 17, 1979.



# History & Record Book FANTASTIC FINISHES

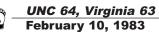
#### UNC 63, Georgetown 62 March 29, 1982

Michael Jordan hit a jumper from the left wing with 17 seconds to play to give Dean Smith his first national championship. Final Four MVP James Worthy had 28 points, but it was the freshman Jordan who took a pass from Jimmy Black and made the game-winning shot. Worthy stole an errant pass from Hoya forward Fred Brown in the final seconds to clinch the title.

#### UNC 70, Tulane 68 (3 OT)

#### **November 30, 1982**

John Williams made two free throws with eight seconds to play to give Tulane a 53-51 edge. Michael Jordan was whistled for an offensive foul with four seconds remaining, and it appeared the Tar Heels would start a season with three successive losses for the first time since 1928-29. However, Jordan stole the inbounds pass and hit a 24-foot prayer at the buzzer to tie the game. Carolina prevailed, 70-68, in triple overtime.



Carolina trailed second-ranked Virginia by 16 points in the second half and was down 63-53 with 4:12 remaining. Jimmy Braddock hit a three-pointer and Matt Doherty and Sam Perkins each converted one-and-ones to close the gap to 63-60 with 2:54 remaining. Virginia held the ball and Perkins was forced to foul Ralph Sampson with 1:20 left. The All-America center missed the front end of his one-and-one. Braddock missed a three-pointer, but Michael Jordan was there to put in the rebound. As Rick Carlisle dribbled up-court, Jordan stole the ball and slammed it home for a 64-63 Tar Heel lead. Carlisle missed a last-second shot and Jordan grabbed the rebound in front of a delirious Carmichael crowd.

## **UNC 75, Maryland 74**January 9, 1985

Lefty Driesell's Maryland Terrapins seemed poised to knock off Carolina at Carmichael Auditorium. The Terps led 72-69 with 23 seconds left and Keith Gatlin on the line for a one-and-one. The 83 percent foul shooter missed the front end and UNC's Kenny Smith sank a jump shot with 16 seconds left. Adrian Branch, a 78 percent free-throw shooter, also missed. Dave Popson provided the winning points with a high-arcing jumper with nine seconds to play.



Walter Davis (No. 24) capped a furious, eight-point comeback in the final 17 seconds of regulation with this 35-foot shot at the buzzer on March 2, 1974. Carolina went on to defeat Duke, 96-92, in overtime.

Curtis Hunter's steal and free throws secured the win.

## **UNC 60, Notre Dame 58**March 16, 1985

In the second round of the NCAA Tournament, the higher-seeded Tar Heels had to play at Notre Dame. Tied at 58 with 1:38 left, the Irish held for the last shot. Irish point guard David Rivers lost control of the ball, enabling Curtis Hunter to scoop it up and make a lead pass to Kenny Smith. Smith slammed it home, then stole the inbounds pass to seal the win.

## UNC 96, Syracuse 93 (OT) November 21, 1987

Undermanned Carolina faced top-ranked Syracuse in the Hall of Fame Tip-Off Classic and the Orange led by 14 with 15:39 to play. Carolina stormed back and sent the game into overtime when freshman Pete Chilcutt hit a turnaround jumper at the horn to tie the game at 85.

## UNC 80, James Madison 79 November 24, 1989

The Tar Heels trailed Lefty Driesell's Dukes, 79-70, with less than a minute to play in the Maui Classic. An offensive rebound basket by Rick Fox and a steal and three-pointer by Hubert Davis cut the deficit to four with 48 seconds to play. Pete Chilcutt hit a three to pull

within one with 10 ticks remaining. The Tar Heels had one last chance after a JMU player stepped out of bounds and King Rice tossed an off-balance runner from the top of the key that banked in at the buzzer.

## Warch 17, 1990

The Tar Heels trailed No. 1 ranked Oklahoma, 74-73, with 55 seconds to play when Rick Fox nailed a three-pointer from 25 feet away. The Sooners answered with a conventional three-point play and led, 77-76, but King Rice was fouled with 10 seconds left. Rice hit the first shot, but missed the second. The rebound went out-of-bounds to Carolina with eight seconds to play. Fox hit a driving bank shot off the glass as time expired that gave the Tar Heels a 79-77 win and a 10th consecutive trip to the Sweet 16.

#### UNC 80, Wake Forest 78 February 8, 1992

Just three days after knocking off No. 1 Duke, Carolina rallied from 22 points behind to defeat

Wake Forest, 80-78, on Brian Reese's jumper at the buzzer. The comeback was the largest in Tar Heel history. UNC trailed by 20 with 14:49 to play and by 11 with 6:17 to go before a 10-0 run cut the Deacs lead to 75-74. Pat Sullivan tied the game at 78 with a pair of free throws with 38 seconds left. Reese set up the final possession with a steal with 16 seconds to go. He drove the lane and missed, but grabbed his own rebound and launched a 12-footer at the buzzer for the win.

## UNC 82, Florida State 77 January 27, 1993

The Seminoles jumped out to a 45-28 advantage at the half and later extended the lead to as many as 21 points. Carolina trailed 73-54 with less than nine minutes to play. The Tar Heels, keyed by a pair of three-pointers by Henrik Rodl, then ran off 15 straight points and Eric Montross hit a jump hook with 1:59 left to cut the FSU lead to 77-76. George Lynch stole a crosscourt pass by Charlie Ward and slammed the ball home to give Carolina a 78-77 lead. Clutch foul shooting by Donald Williams sealed the 82-77 victory. The Tar Heels outscored the Seminoles 28-4 over the last nine minutes.

2006-07 CAROLINA BASKETBALL

## **FANTASTIC FINISHES**

#### 1993 NCAA Tournament

In the run to the national championship, the Tar Heels had to overcome double-digit deficits on three different occasions. Carolina trailed Arkansas, 25-14, more than 10 minutes into the first half of the East Regional semifinal. Sparked by George Lynch and Donald Williams, the Tar Heels went on a 14-3 run to tie the game at 28. Carolina fell behind 38-31 before knotting the score at 45 at halftime and eventually prevailing 80-74.

The Tar Heels trailed Cincinnati 29-14 in the regional final with less than seven minutes remaining in the first half. The Bearcats' Nick Van Exel hit his sixth three-pointer of the half with 4:50 remaining to chalk up his 21st point and a 33-20 lead. Led by Derrick Phelps' defense, Carolina cut the deficit to one by half-time, held Van Exel to only two points in the final 20 minutes and pulled out a 75-68 over-time win.

The Tar Heels fell behind Michigan, 23-13, in the national championship game. Carolina went on a 12-2 run to tie the game, capped off by a three-pointer by Donald Williams. Carolina took a 42-36 halftime lead and went on to win the title, 77-71. Williams finished with 25 points and hit four free throws in the final minutes to secure the win.

## UNC 86, Wake Forest 84 (OT) March 12, 1994

The Tar Heels erased a five-point deficit in the final 1:15 of regulation to down the Demon Deacons, 86-84, in overtime in the ACC semifinals. Leading 81-78, Wake Forest chose to foul Derrick Phelps with 11.8 seconds left. Phelps made the first free throw and missed the second, but grabbed the rebound. He found Dante Calabria, whose baseline drive and basket with 3.8 ticks left tied the score at 81. Freshman Jerry Stackhouse took a pass from Phelps and hit a driving shot to win the game, 86-84. Carolina went on to win its 13th ACC title the next day with a 73-66 victory over Virginia.

## **UNC 62, Wake Forest 61**January 28, 1995

Winston-Salem was the stage for a battle between sophomore centers Rasheed Wallace and Tim Duncan. Duncan had 18 points, 17 rebounds and seven blocks, and Wallace countered with 17 points, 10 rebounds and three blocks. Carolina trailed Wake Forest 53-43 with 6:39 left. Strong inside play from Wallace and the three-point shooting of Jeff McInnis and Donald Williams brought UNC to within one at 61-60. Williams then hit a running one-hander from the right side of the lane with 5.5 seconds remaining for a 62-61 win.



Dante Calabria's tip-in gave the Tar Heels a 73-72 win over Duke on Jan. 31, 1996. Carolina trailed by 17 points in the first half.

## © UNC 102, Duke 100 (2 OT) February 2, 1995

The Tar Heels jumped out to a 26-9 lead on a spectacular reverse dunk by Jerry Stackhouse over two Blue Devils. Duke pulled within five at halftime and led by as many as 12 in the second half. UNC battled back from a nine-point deficit with 6:18 remaining to force overtime. The Tar Heels led by nine, but Duke made three three-pointers, including a 30-footer from Jeff Capel at the buzzer, to knot the score at 95 and force a second overtime. Donald Williams hit a pair of 12-footers in the second OT and Jeff McInnis had a steal and lay-up with under a minute to play to give Carolina a 102-100 win. Stackhouse and Rasheed Wallace each had 25 points and Williams added 24 in one of the greatest college basketball games ever played.

## UNC 73, Duke 72 January 31, 1996

The Blue Devils' lead was three when Ademola Okulaja grabbed an offensive rebound and scored to make it 69-68 with 1:55 to go. Steve Wojciechowski hit a three-pointer for a 72-68 Duke lead with 1:13 to play, but Shammond Williams countered with a three of his own 15 seconds later. Duke turned the ball over and the Tar Heels nearly returned the favor, but Williams forced a jump ball after a scramble. Possession favored UNC and Jeff McInnis drove into the lane and fed Serge Zwikker,



whose shot was blocked by Greg Newton. Dante Calabria tipped the loose ball in for a 73-72 lead. Duke had one final chance to win, but Ricky Price's baseline jumper at the buzzer hit the front of the rim.

## UNC 59, NC State 56 January 15, 1997

The Tar Heels began ACC play with three straight losses for the first time in history. Carolina led 36-28 at halftime, but did not score a field goal in the second half until the 8:09 mark and had just two baskets in the first 18 minutes of the second stanza. The Wolfpack led 56-47 with 2:00 to play, but the Tar Heels went on a 12-0 run to finish the game. Antawn Jamison began the rally by forcing a steal and Shammond Williams hit a lay-up to pull within seven. Williams hit a three-pointer and Jamison added a lay-up to pull within two points with 50 seconds to play. Trailing by one with 28 seconds left, Carolina fouled and State missed the front end of a one-and-one. The Tar Heels went ahead for good with 12 seconds to play as Ademola Okulaja fed Jamison on the low block for a layup. Vince Carter stole the inbounds pass after the go-ahead score to secure the win.

## UNC 45, NC State 44 February 12, 1997

This was the lowest scoring output in a win during Dean Smith's 36 years as head coach. The Tar Heels trailed 28-19 at the half, but pulled within 42-41 with 7:25 to play. Neither team scored until a Damon Thornton basket with 2:03 left gave State a 44-41 advantage. Serge Zwikker scored for UNC to make it 44-43. With 12.3 seconds to play, Antawn Jamison forced a turnover and freshman point guard Ed Cota drove to the left baseline and lofted a



Freshman Ed Cota's running jumper with 4.5 seconds left to play lifted Carolina to a 45-44 win at NC State on Feb. 12, 1997.



# History & Record Book FANTASTIC FINISHES

floater which found the net with 4.5 seconds remaining. Vince Carter blocked State's last shot at the buzzer to clinch the victory.

## UNC 107, Ga. Tech 100 (2 OT) February 8, 1998

The Tar Heels let a seven-point lead slip away in the final minute of regulation, but Shammond Williams put on an awesome three-point shooting display as Carolina prevailed, 107-100, in double-overtime in Atlanta. Williams forced a second overtime with a pair of free throws with six seconds left in the first extra period. In the second OT, Williams scored 12 of his career-high 42 points, including two three-pointers.

## Warch 24, 2000

Carolina was unranked for the first time in 10 years and entered the NCAA Tournament as the No. 8 seed. The Tar Heels trailed 10th-ranked Tennessee, 39-36, at halftime of the regional semifinal. The Vols led by two when UNC center Brendan Haywood fouled out with 8:03 left and led, 64-57, with 4:48 to play. But freshman Joseph Forte hit a three-pointer and Jason Capel had a steal and lay-up to make it 64-62 with 3:41 left. Ed Cota tied the game on a driving lay-up and followed with a jumper to give UNC the lead with 1:59 left. Forte, Julius Peppers and Cota each hit two free throws in the final 0:34 to cap a 15-3 Tar Heel run and a 74-69 win.

## UNC 70, Wake Forest 69 January 6, 2001

Brendan Haywood grabbed a loose ball in the lane and scored with 3.3 seconds to play to give the Tar Heels the win over No. 4-ranked and previously undefeated Wake Forest. Haywood finished with 24 points and 10 rebounds. His basket marked the fourth lead change in the final 1:22.

## UNC 85, Duke 83 February 1, 2001

Joseph Forte had 24 points, 16 rebounds (a UNC record for guards), six assists and three steals. The Tar Heels blistered the Cameron Indoor Stadium nets by shooting 51.5 percent from the floor. Carolina led by as many as 13 in the first half, but Duke took the lead midway through the second half. Ronald Curry scored six straight points in 48 seconds to give the Tar Heels a 63-59 lead. UNC later built a seven-point lead, but the Blue Devils tied the score with three seconds left. On the ensuing inbounds play, Shane Battier fouled Brendan Haywood and the UNC seven-footer hit both free throws with one second left for the win.

## UNC 86, Connecticut 83 January 17, 2004

Rashad McCants scored 27 points against the Huskies for the second straight year and for the second year in a row the Tar Heels upset Connecticut in the Smith Center. McCants scored the last 10 points of the game for Carolina, including a three-pointer with just over six seconds to play. The Huskies would go on to win the national championship. It was Roy Williams' first win as UNC's head coach over a No. 1 ranked team.

## Warch 6, 2005

Carolina trailed, 73-64, after Blue Devil guard Lee Melchionni hit a three with 3:03 to play. But the Tar Heels outscored Duke, 11-0, the rest of the way to clinch the regular-season ACC title. Trailing by two with less than 30 seconds to play, David Noel stripped Daniel Ewing of the ball and Raymond Felton grabbed the loose ball and called timeout. On the ensuing possession, Felton hit the first of two free throws, Marvin Williams rebounded his missed second free throw and scored the go-ahead basket with 17 seconds to play. Sean May led UNC with 26 points and 24 rebounds.

## UNC 75, Illinois 70 April 4, 2005

Final Four MVP Sean May led UNC with 26 points and 10 rebounds, while Raymond Felton's and Marvin Williams' late heroics gave Roy Williams his first NCAA title. Marvin Williams broke a 70-all tie with a tip-in basket with 1:27 to play. Leading 72-70, Felton, who earlier hit a three-pointer to break a 65-65 tie, stole an Illini pass with 31 seconds to play and hit three of four free throws to cap the win.



Rashad McCants hit a three-pointer with six seconds to play as Carolina beat No. 1-ranked Connecticut on Jan. 17, 2004, in Chapel Hill.




Marvin Williams scored the game-winning basket in Carolina's 75-73 win over Duke on March 6, 2005.

## **SMITH CENTER JERSEYS**

# A.Tino M. M. Charge

#### Criteria

✓ Retired: National Player of the Year
✓ Honored: Olympic gold medalist, MVP of
NCAA Tournament winning team, first- or second-team All-America on a generally recognized team



#35 Pete Brennan (1955-58)


Brooklyn, N.Y. **Honored:** First-team All-Americ

Scored 1,332 points (32nd in UNC history) and had 854 rebounds (11th) • Averaged 16.4 points, 10.5 rebounds and is one of seven Tar Heels to average a career double-double • Extended the 1957 national semifinal against Michigan State with a game-tying shot with four seconds left in the first overtime • First-team All-America and ACC Player of the Year in 1957-58 after leading UNC in scoring at 21.3 a game.

#### #11 Larry Brown (1960-63)

Long Beach, N.Y. **Honored:** Olympic gold medalist

First Tar Heel basketball player to play in the Olympics (1964 gold medalist in Tokyo) • Was leading scorer (16.5 ppg) in Dean Smith's first season as head coach • Earned All-ACC honors in 1962-63 as top setup man for Billy Cunningham • Assistant coach under Smith at Carolina from 1965-67 • Won an NCAA title as head coach at Kansas in 1988 and an NBA title with the Detroit Pistons in 2004 • Enshrined in the Naismith Basketball Hall of Fame in 2003.




Cartwright Carmichael (1921-24)

Durham, N.C.

Honored: First-team All-America

The first Tar Heel to earn first-team All-America honors in any sport • Three-time All-Southern Conference selection and All-America in 1923 and 1924 • Led Carolina to a 56-7 record, two league titles and two league post-season championships • The 1924 team went 26-0 and was named national champions by the Helms Foundation.




#15 Vince Carter (1995-98)

Daytona Beach, Fla. **Honored:** First-team All-America,
Olympic Gold Medalist

First-team All-America selection in 1997-98
• Helped lead Carolina to ACC championships and Final Four appearances in 1997 and 1998 •

One of the most spectacular dunkers in Tar Heel history • First-team All-ACC as a junior after averaging 15.6 points and 5.1 rebounds per game and shooting an ACC-leading 59.1 percent from the field • Entered the NBA Draft after his junior season and was the fifth pick in the first round by the Toronto Raptors • Won NBA Rookie of the Year honors in 1999 and a gold medal with the U.S. Olympic Team in Australia in 2000.



#31 Bill Chamberlain (1969-72)

New York, N.Y. **Honored:** Second-team All-America

Earned MVP honors in the 1971 NIT after scoring a career-high 34 points in the title game against Georgia Tech • Hit 13 of 18 shots from the field in the championship game and had 10 rebounds • Scored 24 points and held Massachusetts star Julius Erving to 13 in the NIT first round • Earned second-team All-America honors in 1972.

#### Jack Cobb (1923-26)

Durham, N.C. **Retired:** National Player of the Year

UNC's first three-time All-America • Teamed with Cartwright Carmichael in 1924 to lead the Tar Heels to their first national championship •



# History & Record Book SMITH CENTER JERSEYS

Named National Player of the Year in 1926 • Averaged 15 points per game in an era when the team averaged only 35 points per contest • Three-time all-conference selection • Led Carolina to three straight Southern Conference tournament and regular-season championships • Member of the Helms Hall of Fame and North Carolina Sports Hall of Fame.



#### #32 Billy Cunningham (1962-65)

Brooklyn, N.Y. **Honored:** First-team All-America

Kangaroo Kid led the ACC in rebounding three times • ACC Player of the Year in 1965 and a three-time All-ACC selection • USBWA All-America in 1964 and 1965 • Led the ACC in scoring in 1964 (26.0) and 1965 (25.4) • Averaged 24.8 points and 15.4 rebounds per game in his career • Holds UNC records with 60 career double-doubles, including 40 in a row • Academic All-America • NBA Rookie of the Year with Philadelphia • Played on a world championship team with the 76ers in 1967 and then coached Philadelphia to the NBA title in 1983 • Inducted into the Naismith Basketball Hall of Fame in 1985 and later was named one of the NBA's 50 greatest players of all time.

#### #42 Brad Daugherty (1982-86)

Black Mountain, N.C. **Honored:** First-team All-America

Set record (since broken) as Carolina's alltime leader in career field goal percentage at .620 • Consensus second-team All-America in 1986 • Was a USBWA first-team All-America in '86 • Scored 1,912 points and had 1,003




rebounds • Is third at UNC in career field goal shooting, sixth in rebounding and eighth in points and blocks • UNC went 111-26 overall during his career • Led the ACC in scoring and rebounding in 1986 • Two-time All-ACC selection and finalist for the Wooden Award in 1986 • Was the first pick overall in the 1986 NBA Draft • Averaged 19.0 points in eight NBA seasons, was a five-time all-star and had his number retired by the Cleveland Cavaliers.

#### #24 Walter Davis (1973-77)

Pineville, N.C. **Honored:** Olympic gold medalist

Olympic gold medalist in 1976 • Scored 1,863 points, grabbed 670 rebounds and had 409 assists as a Tar Heel • Still ninth in scoring



and 12th in assists at UNC • Hit 35-footer at buzzer to cap famous comeback against Duke in 1974 • Scored 31 points in 1975 ACC quarterfinal against Wake Forest, then held NC State star David Thompson to 7 of 21 shooting in championship game • NBA Rookie of the Year with Phoenix in 1978 • Five-time NBA All-Star • Had his jersey retired by the Suns.

#### #13 John "Hook" Dillon (1945-48)

Savannah, Ga. **Honored:** First-team All-America

Earned All-America honors in 1946 and 1947 and was the leading scorer on the 1946 squad, Carolina's first Final Four team • Had great performances in the 1946 NCAA Tournament in Madison Square Garden, scoring 16 points against NYU, 15 versus Ohio State and 16 in the finals against Oklahoma A&M • Played for the Tar Heels from 1945 through 1948 after playing three years in the Savannah (Ga.) Ice Delivery city league and Benedictine Military Academy.



#### **#2 Raymond Felton (2002-05)**


Latta, S.C.

Honored: MVP of NCAA champions

Won the 2005 Bob Cousy Award as the nation's top point guard • Voted by his teammates as co-MVP of 2005 Tar Heels • First-team All-ACC and All-Final Four in 2005 in leading the Tar Heels to an NCAA title • Scored 1,260 points and had 698 assists • Led the ACC in assists in 2004 and 2005 and led the league in

## SMITH CENTER JERSEYS

three-point accuracy (44.0 percent) as a junior • Tied NIT record with 17 assists against Wyoming in 2003 • Last-minute steal and free throws helped beat No. 1 ranked Illinois in 2005 NCAA final • Was MVP of the 2004 Maui Invitational • Started a UNC record 92 consecutive games • First Tar Heel to have 1,000 points, 600 assists, 300 rebounds, 100 steals and 100 three-pointers.




#12 Phil Ford (1974-78)

Rocky Mount, N.C.


Retired: National Player of the Year

Named one of the ACC's Top 10 Male Athletes in history • Carolina's all-time leading scorer with 2,290 points and third in assists with 753 • Ran the famed Four Corners • Averaged 18.6 points and 6.1 assists • First-team All-America in 1976, 1977 and 1978, ACC Male Athlete of the Year in 1977 and 1978 • ACC Player of the Year in 1978 • Directed Carolina to three straight first-place ACC regular-season finishes, ACC Tournament titles in 1975 and 1977 and NCAA championship game in 1977 • National Player of the Year in 1978 by the Wooden Award, USBWA, NABC and Sporting News • Olympic gold medalist in 1976 • ACC Tournament Most Valuable Player in 1975 when he led UNC to the title as a freshman • Scored career-high 34 points against Duke in his last game at Carmichael Auditorium • Led UNC to a 99-24 record • NBA Rookie of the Year in 1979 with the Kansas City Kings • Spent 12 years (1988-2000) as a Tar Heel assistant coach, leading UNC to six Final Fours • Now an assistant coach with New York Knicks.



#40 Joseph Forte (1999-2001) Greenbelt, Md. Honored: First-team All-America

Co-ACC Player of the Year and consensus first-team All-America in 2001 • MVP of the NCAA South Regional as a freshman • ACC Rookie of the Year in 2000 after setting UNC freshman scoring record (16.7 ppg) • Averaged 20.9 points as a sophomore as he led UNC to a share of the ACC regular-season title • Set Tar Heel rebounding record for guards with 16 at Duke in 2001 • Scored 28 points against Tulsa in 2000 regional final and a career-high 38 against Tulsa a year later in Chapel Hill.






#### #20 George Glamack (1938-41)

Johnston, Pa.

Retired: National Player of the Year

Because of poor eyesight, he shot the ball according to the lines painted on the court and was nicknamed "The Blind Bomber" • In 1940 and 1941, he was named All-Southern Conference, All-America and National Player of the Year • Accurate hook shot with either hand • Led Carolina to 1940 Southern Conference championship • Averaged 20.6 points and led the 1941 team to the SoCon regular-season title and first appearance in the NCAA Tournament • Played five professional seasons.



#00 Brendan Haywood (1997-2001)


Greensboro, N.C. **Honored:** Second-team All-America

ACC's career field goal percentage leader at 63.7 percent • Is eighth in ACC history with 304 blocked shots, a UNC record • Second-team All-America by The Sporting News in 2001 • Set single-season UNC blocked shot record with 120 as a senior • Registered triple-double against Miami with 18 points, 14 rebounds and 10 blocks • Led the nation in field goal percentage (.697) in 2000 • Scored 28 points and had 15 rebounds in win over Missouri in 2000 NCAA first round • Had 20 points and 12 rebounds vs. Florida in 2000 Final Four • Currently in his fifth year in the NBA with the Washington Wizards.




# SMITH CENTER JERSEYS

Hugh Morton



#33 Antawn Jamison (1995-98)
Charlotte, N.C.
Retired: National Player of the Year

Unanimous National Player of the Year in 1998 • Second Tar Heel and third player in ACC history to be named ACC Player of the Year, ACC Tournament MVP, NCAA Regional MVP and National Player of the Year in the same season • Scored 822 points, the second-highest figure in UNC history, and grabbed a single-season UNC-record 389 rebounds that year • Averaged 22.2 points and 10.5 rebounds, the first doubledouble by a Tar Heel since Mitch Kupchak in 1976 • ACC Male Athlete of the Year • Only player in ACC history to earn first-team All-ACC honors as a freshman, sophomore and junior • Led UNC to ACC Tournament titles and Final Fours in 1997 and 1998 • First freshman to ever lead the ACC in field goal percentage • Had 20 rebounds at Virginia as a freshman • Averaged 30.3 points and 12.0 rebounds in three home wins over Duke • Overcame a leg injury to tally 22 points and 18 rebounds in 1998 ACC final versus Duke • Fourth in career rebounding at UNC with 1,027 and seventh in scoring with 1,974 points • Became an NBA All-Star for first time in 2005 with Washington · Played for Team USA in the FIBA World Championship in the summer of 2006.




#34 Bobby Jones (1971-74)
Charlotte, N.C.
Honored: First-team All-America

Shot 66.8 percent from the floor in 1972, still the ACC single-season record, and one of three seasons in which he led the ACC • Averaged 15.0 points, 10.5 rebounds and 4.0 assists as a junior • In 1974 game at Duke, he stole an inbounds pass and dribbled the length of the floor for a lay-up at the buzzer to give Carolina a 73-71 victory • In the rematch, Jones scored four points in Tar Heel rally from eight points down with 17 seconds left in regulation Scored 24 points as UNC won in overtime, 96-92 • Played in the controversial 1972 Olympics after his sophomore year • Earned first-team All-America honors from USBWA as a senior • One of best defensive players in NBA history • Earned All-Defensive First Team honors eight consecutive years • Won the NBA Sixth Man Award in 1983 and was a member of the world champion Philadelphia 76ers in 1983 • Past finalist for the Basketball Hall of Fame.

#### #8 Jim Jordan (1944-46)

Chester, W. Va. **Honored:** Second-team All-America

The U.S. Navy transferred him from Mt. St. Mary's College to the ROTC unit at UNC • Helped UNC post a 22-6 record and was the only unanimous selection to the All-Southern Conference team in 1945 • Was standout for 1946 team that posted a 30-5 record and reached the NCAA finals before losing to Oklahoma A&M • Was a second-team All-America in 1945 and a first-team selection in 1946.



#23 Michael Jordan (1981-84)
Wilmington, N.C.
Retired: National Player of the Year


Arguably the finest player to ever play basketball • ESPN's Greatest Athlete of the 20th Century • ACC's No. 1 Male Athlete in the league's first 50 years • Consensus All-America in 1983 and 1984 • Sporting News National Player of the Year as a sophomore and unanimous selection in 1984 • Hit game-winning jump shot to beat Georgetown for 1982 NCAA title • Averaged 17.7 points and 5.0 rebounds as a Tar Heel • Led the ACC in scoring in 1984 with 19.4 points per game • Won gold medals in the 1984 and 1992 Olympics • Leading U.S. scorer in 1983 Pan American Games and 1984 Olympics • ACC Rookie of the Year in 1982, Player and Male Athlete of the Year in 1984 • Steal and dunk against Virginia in 1983 is one of the most memorable plays in Carolina history • Capped a 16-point second-half comeback with the slam dunk.

Third overall selection by the Chicago Bulls in 1984 Draft • Led Bulls to six NBA championships • Five-time MVP (1988, 1991, 1992,

## SMITH CENTER JERSEYS

4-Time NCAA Champs

1996, 1998) • Ten-time All-NBA selection, nine-year all-defensive team, six-time NBA Finals MVP, three-time All-Star game MVP, led NBA in scoring a record 10 times.



#40 Tommy Kearns (1955-58)

Bergenfield, N.J. **Honored:** Second-team All-America

Carolina's third-leading scorer (12.8 ppg) on undefeated 1957 NCAA champions • Scored 29 points in double overtime win at Maryland and hit winning free throws with 11 seconds to play in 75-73 win over Duke to preserve the perfect record • Jumped center (despite being 5-11) against 7-footer Wilt Chamberlain in 1957 NCAA final vs. Kansas • First-team All-ACC guard in 1957 and 1958 and a second-team Converse All-America in 1957.

#### #21 Mitch Kupchak (1972-76)

Brentwood, N.Y. **Honored:** First-team All-America

First to play at Carolina after freshman eligibility rule went into effect • Averaged double-double in points and rebounds in 1975 and 1976 • Fifth in UNC history in rebounds with 1,006 • Two-time All-ACC selection as a junior and senior • ACC Player of the Year and All-America in 1976 • Starting center on the gold medal winning 1976 U.S. Olympic Team • Played on three NBA championship teams with the Washington Bullets and Los Angeles Lakers • Currently general manager of the Lakers, who he has worked for since 1986-87 season and won five NBA titles as an executive.



#45 Tommy LaGarde (1973-77)


Detroit, Mich. **Honored:** Olympic Gold Medalist,
Second-team All-America

Member of 1976 Olympic gold medalists • Named second-team All-America in 1977, despite missing final third of season after injuring his knee at Maryland • Averaged 15.1 points and 7.4 rebounds that year • Led the ACC in 1976 in field goal percentage at 61.2 percent and was second in free throw percentage at 80.9 • Is 10th at UNC in field goal percentage at 58.3 percent • Two-time Academic All-America • Played six seasons in the NBA and was a member of the 1978-79 NBA champion Seattle SuperSonics.

#### #22 York Larese (1958-61)

New York, N.Y. **Honored:** Second-team All-America


Three-time All-ACC selection from 1959-61 and a second-team All-America as a senior • Led the ACC in foul shooting in 1960 at 86.8 percent, including a 21 for 21 effort against Duke, which stands today as the ACC record • Held the single-season UNC free throw record for 25 years and is still fifth-best • Scored 1,287 points as a Tar Heel.



#22 Bob Lewis (1964-67)

Washington, D.C. **Honored:** First-team All-America


Averaged 27.4 points as a junior in 1966, the second-highest single-season figure in UNC history • Is 10th at UNC with 1,836 points • Scored 49 points against Florida State on Dec. 16, 1965, most ever by a Tar Heel • MVP of the 1967 NCAA East Regional after scoring 31 points against Boston College in the championship game • An All-America and All-ACC selection in 1966 and 1967 • Senior co-captain of Dean Smith's first ACC champion and Final Four team in 1967.





# SMITH CENTER JERSEYS

Keith Worrell



#### #34 George Lynch (1989-93)


Roanoke, Va. **Honored:** MVP of NCAA champions

Voted by his teammates as the MVP of the 1993 NCAA champions • Was one of only two players in ACC history to compile 1,500 points, 1,000 rebounds, 200 steals and 200 assists • Still is second at Carolina in rebounds (1,097) and steals (241) • His dunk gave Carolina the lead for good after stealing a cross-court pass in a memorable comeback win over Florida State in 1993 home win • Had double-doubles in points and rebounds in each of Carolina's last four games during the 1993 title run, averaging 17.5 points and 11.0 rebounds in wins over Arkansas, Cincinnati, Kansas and Michigan • Most Outstanding Player of the 1993 NCAA East Regional and a member of the Final Four All-Tournament team • First-team All-ACC in 1993 • Played 12 seasons in the NBA.

#### #42 Sean May (2002-05)

Bloomington, Ind. **Honored:** MVP of NCAA champions,
First-team All-America

Averaged 22.3 points and 17.3 rebounds in 2005 NCAA Tournament and was named MVP of the Final Four • Had 26 points and 10 rebounds in NCAA final vs. No. 1 Illinois • Had 29 points and 12 rebounds in regional final vs. Wisconsin and was MVP of the Syracuse Regional • First-team All-ACC and All-America (ESPN) and consensus second-team All-America • Averaged 17.5 points and 10.7 rebounds as a junior and 15.8 points and 10.0 rebounds in his career • One of seven Tar Heels to average a career double-double • Posted eight consecutive double-doubles as a junior • Had 26




points and 24 rebounds against Duke in last home game, a 75-73 win that clinched ACC title
• Set a UNC single-season record in 2005 with 397 boards • Plays with the Charlotte Bobcats.

#### #35 Robert McAdoo (1971-72)

Greensboro, N.C. **Honored:** First-team All-America

Naismith Hall of Fame inductee • Transfer from Vincennes Junior College who helped Carolina to a 26-5 record in 1971-72 • The Tar Heels won the ACC regular-season and tournament titles and advanced to the Final Four • Led UNC in scoring (19.5) and rebounding (10.1) • All-ACC, ACC Tournament MVP and all-tournament selection in the NCAA East Regional and Final Four • First UNC player to enter the NBA Draft with college eligibility remaining •




NBA Rookie of the Year for the Buffalo Braves in 1973 and the MVP in 1975 • Five-time NBA All-Star and NBA champion with the Lakers in 1982 and 1985 • Currently an assistant coach with the Miami Heat.

#### #32 Rashad McCants (2002-05)

Asheville, N.C.

Honored: Second-team All-America

Second-team All-America by Sports Illustrated and Basketball Times as a sophomore in 2004 when he led the ACC in scoring (20.0) • Earned first-team All-ACC honors in 2004 and third-team honors in 2005 • Averaged 16.0 points and led UNC with 71 three-pointers on the 2005 NCAA title team • Scored 14 first-half points in NCAA final vs. Illinois • Earned NCAA All-Syracuse Regional and Final Four honors • Scored 28 points in his freshman debut and broke UNC freshman scoring record with 17.0 points per game • MVP of 2002 Preseason NIT • Is second at UNC with 221 three-pointers and 14th in scoring with 1,721 points.



#### #44 Larry Miller (1965-68)

Catasauqua, Pa.

Honored: First-team All-America


First-team All-America, ACC Player of the Year and ACC Tournament MVP in 1967 and 1968 • Led Dean Smith to first two ACC titles and Final Four appearances • ACC Male Athlete of the Year in 1968 • Scored in double figures a school-record 64 consecutive games • Still sixth at UNC in scoring with 1,982 points and is fifth in scoring average at 21.8 per game • Averaged a double-double as a sophomore • Scored 30 or more points 11 times with a high of 38 at

## **SMITH CENTER JERSEYS**

s 13th at UNC in rebounding one of the finest games in history in the 1967 finals, hit-



Virginia in 1967 • Is 13th at UNC in rebounding with 834 • Played one of the finest games in ACC Tournament history in the 1967 finals, hitting 13 of 14 field goals and scoring 32 points in an 82-73 victory over Duke • Played seven seasons in the ABA and set the ABA singlegame scoring record with 67 points.



#### #35 Doug Moe (1958-61)


Brooklyn, N.Y. **Honored:** First-team All-America

Two-time All-ACC selection and a first-team USBWA All-America as a senior in 1961 • Averaged 20.4 points and 14.0 rebounds as a senior and 10.6 rebounds in his career • Billy Cunningham is the only Tar Heel to average more rebounds in a season or career • MVP of the 1960 Dixie Classic, with 22 points and 18 rebounds in the semifinal versus Villanova and a stifling defensive effort against Duke's Art Heyman in the final • Played professionally in Italy and twice was European Player of the Year • Three-time all-star in the ABA • Head coach for 15 seasons with the San Antonio Spurs, Denver Nuggets and Philadelphia 76ers • NBA Coach of the Year (Denver) in 1988.

#### #00 Eric Montross (1990-94)

Indianapolis, Ind. **Honored:** First-team All-America

Two-time second-team All-America selection and member of the 1994 John Wooden All-America team • Averaged 15.8 points and 7.6 rebounds as starting center for the 1993 NCAA champions • First-team All-ACC selection that




year • Named to all-tournament teams at the ACC Tournament, NCAA East Regional and Final Four in 1993 • Scored 1,627 points, is seventh at UNC in rebounds with 941 and fifth in blocked shots with 169 • Played nine seasons in the NBA after being selected in the first round by the Boston Celtics.

#### #31 Mike O'Koren (1976-80)

Jersey City, N.J. **Honored:** First-team All-America

First-team All-America in 1978, 1979 and 1980 • Led the ACC and was second nationally in field goal shooting as a sophomore • Earned first-team All-ACC honors in 1978 and 1980 • Scored 21 points in the 1977 ACC Tournament



final against Virginia to lead the Tar Heels to a 75-69 victory • Scored a career-high 31 against UNLV in the 1977 Final Four • Had 17 points, 20 rebounds, seven assists and four steals while holding Gene Banks scoreless in the second half of 74-68 victory over Duke on Jan. 13, 1979 • Co-captain of 1979 U.S. Pan American Games team which captured the gold medal • Averaged 15.1 points and 7.0 rebounds as a Tar Heel • Played eight seasons in the NBA with the New Jersey Nets and Washington Bullets and is an assistant coach with the Wizards.



#41 Sam Perkins (1980-84)


Latham, N.Y. **Honored:** Olympic gold medalist,
First-team All-America

Carolina's all-time leading rebounder (1,167) and second-leading scorer (2,145) • Three-time first-team All-America and All-ACC selection from 1982-84 • ACC Rookie of the Year and ACC Tournament MVP in 1981 • Won three ACC regular-season championships, two ACC Tournament crowns and played in the Final Four in 1981 and 1982 • 1982 NCAA champions • All-Tournament at 1981 NCAA West Regional, 1982 NCAA East Regional and the 1982 Final Four • Averaged 15.9 points and 8.6 rebounds • Won gold medals at 1983 Pan American Games and 1984 Olympics • Outstanding 17-year NBA career.



# SMITH CENTER JERSEYS


Bob Donnar





#34 J.R. Reid (1986-89)
Virginia Beach, Va.
Honored: First-team All-America

Consensus All-America in 1988 after averaging 18.0 points, 8.9 rebounds and shooting 60.7 percent from the floor • ACC Rookie of the Year in 1987 with 528 points and 268 rebounds • Scored 31 points twice as a freshman, including an NCAA Tournament game versus Notre Dame in which he went 15 for 18 from the floor • MVP of the 1989 ACC Tournament • Earned



All-NCAA Tournament honors three times • Is fifth in career field goal percentage (.601) and 23rd in scoring (1,552) at Carolina.

#### #10 Lennie Rosenbluth (1954-57)


Bronx, N.Y. **Retired:** National Player of the Year

Carolina's single-season (28.0 ppg in 1956-57) and career (26.9) scoring average leader • National Player of the Year on undefeated 1957 squad, leading UNC to the national championship in a triple-overtime victory over Kansas and Wilt Chamberlain • Held UNC career points mark (2,045) for 21 years and is third today • Still holds UNC records for points in a season, field goals attempted in a season and free throws made and attempted in both a season and a career • Three-time All-ACC selection and ACC Player and Athlete of the Year in 1957 • Second-team All-America as a junior • Antawn Jamison, Duke's Christian Laettner and he are the only players to be named ACC Player of the Year, ACC Tournament MVP, NCAA Regional MVP and National Player of the Year in the same season.

#### #33 Charles Scott (1967-70)

New York, N.Y. **Honored:** Olympic gold medalist, First-team All-America

Key player on 1968 and 1969 ACC champions and Final Four teams • First-team All-America in 1969 and 1970 and a three-time All-ACC selection • First black scholarship athlete



at Carolina • MVP of the NCAA East Regional in 1969 and co-ACC Athlete of the Year in 1970 • Fifth in scoring at Carolina with 2,007 points and fourth in scoring average at 22.1 ppg • Great rebounding guard, averaging 7.1 per game • Led ACC with 27.1 ppg as a senior, third-best ever at UNC • Scored in double figures in 52 straight games • Scored 40 points in 1969 ACC Tournament final against Duke, rallying Carolina from a nine-point halftime deficit to an 11-point victory, and was named MVP • Jump shot at the buzzer gave Carolina an 87-85 win over Davidson in NCAA East Regional final • Academic All-America • Won gold medal at 1968 Olympics in Mexico City • Played 10 seasons in ABA and NBA, winning NBA title with Boston in 1976.


#### #12 Lee Shaffer (1957-60)


Pittsburgh, Pa. **Honored:** First-team All-America


First-team All-America and ACC Player of the Year in 1960 after leading the league in scoring at 18.2 points and grabbing 11.2 rebounds per game • Had 20 rebounds versus Notre Dame • All-ACC Tournament as junior and senior, scoring 21, 23, 11, 29 and 21 points in five tournament games over two seasons • Two-time All-Dixie Classic selection.

## **SMITH CENTER JERSEYS**

Jim Hawkins







#30 Kenny Smith (1983-87)
Queens, N.Y.

Honored: First-team All-America

Consensus first-team All-America and All-ACC choice in 1987 after leading UNC with 16.9 points and 209 assists • 1987 National Player of the Year by Basketball Times • Set record (since broken) with 86 assists in NCAA Tournament play • Averaged 12.9 points and 6.0 assists as a Tar Heel • Led UNC to 14-0 ACC records and No. 1 rankings in 1984 and 1987 • Scored career-high 41 points in 1987 season at Clemson • Broke Phil Ford's UNC assist record • Smith finished his career as Carolina's all-time assists (768) and steals leader (195) • Played 11 years in the NBA and won titles with Houston in 1994 and 1995 • Currently a popular NBA analyst for TNT.

#### #42 Jerry Stackhouse (1993-95)

Kinston, N.C.

Honored: First-team All-America

Consensus first-team All-America in 1995 and All-ACC selection that year • Sports Illustrated's National Player of the Year in 1995 • ACC Tournament MVP as a freshman in 1994 • Averaged 19.2 points and shot 41 percent from three-point range in 1995 • Scored 25 points, 11 rebounds and four assists in UNC's 102-100 win at Duke in 1995 • Had 18 points and 12



rebounds and led No. 2 seed Carolina past No. 1 Kentucky in the 1995 Southeast Regional final • Third player selected in the 1995 Draft • Currently in his 11th year in the NBA • Played in 2000 NBA All-Star Game.

#### #30 Rasheed Wallace (1993-95)

Philadelphia, Pa.

Honored: First-team All-America


First-team All-America and first-team All-ACC as a sophomore in 1995 • Helped Carolina beat top-seeded Kentucky in Birmingham, Ala., to advance to the 1995 Final Four • Led the ACC in field goal percentage at 65.4 percent, the third-best mark in ACC history • Is second at Carolina and in the ACC in career field goal accuracy at 63.5 percent • Scored 25 points in UNC's 102-100 win at Duke in 1995 • Fourth player selected in the 1995 NBA Draft • Currently in his 11th year in the NBA • Played in 2000 and 2001 NBA All-Star Games.

#### #30 AI Wood (1977-81)

Gray, Ga.


Honored: First-team All-America

Led Carolina in scoring three times with averages of 17.8, 19.0 and 18.1 from 1979-81 • First-team All-America in 1981 after he led UNC to the NCAA final • Was MVP at the 1981 West Regional, then scored 39 points, an NCAA semifinal record, and had 10 rebounds





## **History & Record Book SMITH CENTER JERSEYS**



in beating Virginia • Fourth in scoring at UNC with 2,015 points • First-team All-ACC in 1979 and 1981 • Member of the 1980 U.S. Olympic Team • Played six years in the NBA.

#### #52 James Worthy (1979-82)

Gastonia, N.C.

Retired: National Player of the Year


Naismith Hall of Fame inductee in 2003 • Named one of the 50 greatest NBA players and 50 greatest ACC players • Scored 28 points to earn MVP honors at 1982 Final Four • Also MVP of the 1982 ACC Tournament and East Regional • First-team All-America in 1981 and 1982 • Helms Foundation's 1982 National Player of the Year • Averaged 14.5 points and 7.4 rebounds • ACC Athlete of the Year and first-team All-ACC as a junior • First player selected in 1982 NBA Draft • Seven-time NBA All-Star, won championships with the Lakers in 1985, 1987 and 1988 • MVP of the 1988 NBA Finals.

#### #44 Dennis Wuycik (1969-72)

Ambridge, Pa.

Honored: First-team All-America

Led the ACC in field goal percentage in 1971 at 60.7 percent • Led the ACC in free throw percentage in 1972 at .854 • Two-time All-ACC selection after scoring 18.4 and 18.0 points his last two years • Earned All-America honors in 1972 from the Helms Foundation Basketball Weekly and was an Academic All-America • Scored 24 versus Maryland in 1972 ACC championship game • MVP of 1972 NCAA East Regional and scored 47 points in two games at the Final Four • Fourth at UNC in free throw shooting at 83.4 percent and seventh in field goal accuracy at 59.0 percent.



#### **Carolina's Retired Numbers**

Jack Cobb (Class of '26)

#10 • Lennie Rosenbluth ('57)

#12 • Phil Ford ('78)

#20 • George Glamack ('41)

#23 • Michael Jordan ('85)

#33 • Antawn Jamison ('99)

#52 • James Worthy ('83)

#### **Carolina's Honored Numbers**

Cartwright Carmichael ('24)

#00 • Eric Montross ('94)

#00 • Brendan Haywood ('01)

#2 • Raymond Felton ('06)

#8 • Jim Jordan ('46)

#11 • Larry Brown ('63)

#12 • Lee Shaffer ('60)

#13 • John Dillon ('48)

#15 • Vince Carter ('99)

#21 • Mitch Kupchak ('76)

#22 • York Larese ('61)

#22 • Bob Lewis ('67)

#24 • Walter Davis ('77)

#30 • Al Wood ('81)

#30 • Kenny Smith ('87) #30 • Rasheed Wallace ('97)

#31 • Bill Chamberlain ('72)

#31 • Mike O'Koren ('80)

#32 • Billy Cunningham ('65)

#32 • Rashad McCants ('06)

#33 • Charles Scott ('70)

#34 • Bobby Jones ('74)

#34 • J.R. Reid ('90)

#34 • George Lynch ('93)

#35 • Pete Brennan ('58)

#35 • Doug Moe ('61)

#35 • Robert McAdoo ('73) #40 • Tommy Kearns ('58)

#40 • Joseph Forte ('03)

#41 • Sam Perkins ('84)

#42 • Brad Daugherty ('86)

#42 • Jerry Stackhouse ('97)

#42 • Sean May ('06)

#44 • Larry Miller ('68)

#44 • Dennis Wuycik ('72)

#45 • Tommy LaGarde ('77)

#### Hansbrough to be Honored

Tyler Hansbrough, who in 2006 became the first Tar Heel to earn All-America honors as a freshman, has qualified to have his jersey honored in the Smith Center rafters upon the completion of his Carolina career.


#### 2005 Trio to be Honored

Raymond Felton, Sean May and Rashad McCants will be honored on Dec. 31, 2006, during the Dayton game.

## TAR HEELS IN THE NBA



J.D. Lvon. Jr



#### **Vince Carter (New Jersey)**

- ✓ Eight-year NBA veteran with career averages of 23.9 ppg, 5.4 rpg and 4.0 apg
- ✓ Seven-time All-Star selection, receiving the most votes on three occasions
- ✓ Started 79 games for the New Jersey Nets in 2005-06, averaging 24.2 ppg, 5.8 rpg and 4.3
- ✓ Averaged 29.6 ppg in 11 games during the 2006 Eastern Conference Playoffs
- ✓ Led the Raptors to the Eastern Conference semifinals for the first time in franchise history in 2001
- ✓ Won a gold medal with the U.S. Olympic Team in Sydney, Australia in the summer of
- ✓ Selected to the All-NBA second team in 2000-01
- ✓ Selected to the All-NBA third team in 1999-
- ✓ Unanimously selected for the 1998-99 All-Rookie first team
- ✓ Selected fifth overall in the first round of the 1998 NBA Draft by the Golden State Warriors
- ✓ Traded on the night of the draft to the Raptors for former UNC teammate Antawn Jamison
- ✓ Received his degree from Carolina on May 20, 2001



#### **Raymond Felton (Charlotte)**

- ✓ Became starter at point guard 33 games into the season for the Charlotte Bobcats and started in 54 games
- ✓ Averaged 11.9 ppg, 3.3 rpg, 30.1 mpg and 5.6 apg in 80 games for the Bobcats in 2005-06
- ✓ Set career highs of 31 points and 14 assists in rookie season
- ✓ Selected to the NBA All-Rookie second team in 2005-06 along with fellow former Tar Heel Marvin Williams
- ✓ Selected fifth overall in the 2005 NBA Draft first round

#### **Brendan Haywood (Washington)**

- ✓ Five-year NBA veteran with career averages of 7.0 ppg, 5.6 rpg and 1.4 bpg
- ✓ Started 70 games for the Washington Wizards in 2005-06, averaging 7.3 ppg, 5.9 rpg and 1.32
- ✓ Helped the Wizards to the Eastern Conference Playoffs in 2005-06
- ✓ Selected by the Cleveland Cavaliers in the first round (20th overall) of the 2001 NBA Draft



#### **Antawn Jamison (Washington)**

- ✓ One of the best small forwards in the league ✓ Eight-year NBA veteran with career averages of 19.4 ppg and 7.6 rpg
- ✓ Started 80 games for the Washington Wizards in 2005-06, averaging 20.5 ppg and 9.3 rpg
- ✓ Averaged 19.2 ppg and 7.2 rpg in six Eastern Conference Playoff games for the Wizards in
- ✓ Named to the 2005 NBA Eastern Conference All-Star Team
- ✓ Received the NBA's Sixth Man Award in 2003-04 as a member of the Dallas Mavericks
- ✓ Selected fourth overall in the first round of the 1998 NBA Draft by the Toronto Raptors
- ✓ Traded on the night of the draft to the Warriors for former UNC teammate Vince
- ✓ Graduated from UNC in December 1999
- ✓ Played for Team USA in 2006 in the World Basketball Championship

#### Sean May (Charlotte)

- ✓ Played in 23 games for the Charlotte Bobcats in 2005-06, averaging 8.2 ppg, 4.7 rpg and 17.3
- ✓ Missed over half of his rookie season due to arthroscopic surgery on his right knee
- ✓ Third Tar Heel selected in the 2005 NBA Draft, going 13th overall to the Bobcats





# 4-Time NCAA Champs

## TAR HEELS IN THE NBA



#### **Rashad McCants (Minnesota)**

- ✓ Played in 79 games for the Minnesota Timberwolves in 2005-06, averaging 7.9 ppg, 1.8 rpg and 17.2 mpg
- ✓ Started 12 of the Timberwolves' final 15 games in his rookie season
- ✓ Fourth and final Tar Heel selected in the 2005 NBA Draft, going 14th overall as a Lottery pick



#### Jeff McInnis (New Jersey)

- ✓ Nine-year NBA veteran with career averages of 10.3 ppg and 4.5 apg
- ✓ Played in 28 games for the New Jersey Nets in 2005-06, averaging 5.3 ppg, 1.8 rpg and 1.9 apg
- ✓ Has played for six NBA teams
- ✓ Led the NBA in assist-to-turnover ratio (3.96) in 2000-01
- ✓ Signed with the Los Angeles Clippers after winning the CBA Most Valuable Player award in 1999-2000
- ✓ Selected by the Denver Nuggets in the second round (37th pick overall) of the 1996 NBA Draft


#### Jerry Stackhouse (Dallas)

- ✓ 11-year NBA veteran with career averages of 19.9 ppg, 3.6 rpg and 3.9 apg
- ✓ Has averaged better than 20 points per game in eight NBA seasons, maintaining a career scoring average of 19.9 ppg
- ✓ Helped the Dallas Mavericks to the NBA Finals in 2005-06, averaging 13.0 ppg, 2.8 apg and 2.9 rpg in 55 games in the
- regular season

  ✓ Averaged 12.8 ppg, 3.4 rpg and 3.0 apg in his first NBA Finals appearance
- ✓ Had arguably his best season as a pro in 2001-02, leading the Detroit Pistons in scoring (21.4 ppg) and assists (5.3 apg) en route to a Central Division championship
- ✓ Ranked second in the NBA with 29.8 ppg in 2000-01
- ✓ Graduated from Carolina in December 1999 after completing his degree via summer school and correspondence courses
- ✓ Named to the NBA All-Rookie first team in 1996
- ✓ Selected by the Philadelphia 76ers with the third overall pick in the 1995 NBA Draft

#### Rasheed Wallace (Detroit)


- ✓ 11-year NBA veteran with career averages of 15.7 ppg and 6.9 rpg
- $\checkmark$  One of the best power forwards in the league
- ✓ Started 80 games for the Detroit Pistons in 2005-06, averaging 15.1 ppg and 6.8 rpg
- ✓ Selected to his third All-Star team in 2006
- ✓ Recorded his 5,000th career rebound on Dec. 3, 2005
- ✓ Traded to the Detroit Pistons in 2004 and made an immediate impact, helping them win their third NBA championship
- ✓ Led the Blazers to the Western Conference Finals in 2000
- ✓ Named to the NBA Western Conference All-Star Team in 2000 and 2001
- ✓ Named to the 1995-96 NBA All-Rookie Second Team
- ✓ Selected by the Bullets in the first round





# History & Record Book TAR HEELS IN THE NBA





(fourth pick overall) of the 1995 NBA Draft

#### Marvin Williams (Atlanta)

✓ Played 79 games for the Atlanta Hawks in 2005-06, averaging 8.5 ppg, 4.8 rpg and 24.7


✓ Named to the NBA All-Rookie second team in 2005-06 along with fellow Tar Heel Raymond Felton

✓ First of four Tar Heels taken in the 2005 NBA



Draft

✓ Selected by the Atlanta Hawks in the first round (second pick overall) of the 2005 NBA Draft







# History & Record Book NBA AWARD WINNERS

**NBA Most Valuable Player** 

1974-75	Robert McAdoo	Buffalo Braves
1987-88	Michael Jordan	Chicago Bulls
1990-91	Michael Jordan	Chicago Bulls
1991-92	Michael Jordan	Chicago Bulls
1995-96	Michael Jordan	Chicago Bulls
1997-98	Michael Jordan	Chicago Bulls

#### **NBA Coach of the Year**

1987-88	Doug Moe	Denver Nuggets
2000-01	Larry Brown	Philadelphia 76ers

#### **NBA** Rookie of the Year

1972-73	Robert McAdoo	Buffalo Braves
1977-78	Walter Davis	Phoenix Suns
1978-79	Phil Ford	Kansas City Kings
1984-85	Michael Jordan	Chicago Bulls
1998-99	Vince Carter	Toronto Raptors

#### **NBA Defensive Player of the Year**

1987-88	Michael Jordan	Chicago Bulls
---------	----------------	---------------

#### **NBA Sixth-Man Award**

1982-83	Bobby Jones	Philadelphia 76ers
2003-04	Antawn Jamison	Dallas Mavericks

#### **NBA Finals Most Valuable Player**


1988	James Worthy	Los Angeles Lakers
1991	Michael Jordan	Chicago Bulls
1992	Michael Jordan	Chicago Bulls
1993	Michael Jordan	Chicago Bulls
1996	Michael Jordan	Chicago Bulls
1997	Michael Jordan	Chicago Bulls
1998	Michael Jordan	Chicago Bulls

#### **All-NBA Team Selections**


AII-IIDA	Team Selections			
1968-69	Billy Cunningham	Philadelphia 76ers	First-team	
1969-70	Billy Cunningham	Philadelphia 76ers	First-team	
1970-71	Billy Cunningham	Philadelphia 76ers	First-team	
1971-72	Billy Cunningham	Philadelphia 76ers	Second-team	
1973-74	Robert McAdoo	Buffalo Braves	Second-team	
1974-75	Robert McAdoo	Buffalo Braves	First-team	
1977-78	Walter Davis	Phoenix Suns	Second-team	
1978-79	Walter Davis	Phoenix Suns	Second-team	
	Phil Ford	Kansas City Kings	Second-team	
1984-85	Michael Jordan	Chicago Bulls	Second-team	
1986-87	Michael Jordan	Chicago Bulls	First-team	
1987-88	Michael Jordan	Chicago Bulls	First-team	
1988-89	Michael Jordan	Chicago Bulls	First-team	
1989-90	Michael Jordan	Chicago Bulls	First-team	
	James Worthy	Los Angeles Lakers	Third-team	
1990-91	Michael Jordan	Chicago Bulls	First-team	
	James Worthy	Los Angeles Lakers	Third-team	
1991-92	Michael Jordan	Chicago Bulls	First-team	
	Brad Daugherty	Cleveland Cavaliers	Third-team	
1992-93	Michael Jordan	Chicago Bulls	First-team	
1995-96	Michael Jordan	Chicago Bulls	First-team	
1996-97	Michael Jordan	Chicago Bulls	First-team	
1997-98	Michael Jordan	Chicago Bulls	First-team	
1999-00	Vince Carter	Toronto Raptors	Third-team	
2000-01	Vince Carter	Toronto Raptors	Second-team	
Totals: 25 All-NRA Team Selections (14 first-team seven second-team				

Totals: 25 All-NBA Team Selections (14 first-team, seven second-team,





Michael Jordan — Six-time NBA Finals MVP and five-time NBA MVP




2005 All-Stars Antawn Jamison and Vince Carter



# History & Record Book NBA AWARD WINNERS





Seven-time NBA All-Star James Worthy

#### **NBA All-Rookie Team Selections**

1972-73	Robert McAdoo	Buffalo Braves	First-team
1976-77	Mitch Kupchak	Washington Bullets	First-team
1977-78	Walter Davis	Phoenix Suns	First-team
1978-79	Phil Ford	Kansas City Kings	First-team
1982-83	James Worthy	Los Angeles Lakers	First-team
1984-85	Michael Jordan	Chicago Bulls	First-team
	Sam Perkins	Dallas Mavericks	First-team
1986-87	Brad Daugherty	Cleveland Cavaliers	First-team
1987-88	Kenny Smith	Sacramento Kings	First-team
1989-90	J.R. Reid	Charlotte Hornets	Second-team
1991-92	Rick Fox	Boston Celtics	Second-team
1994-95	Eric Montross	Boston Celtics	Second-team
1995-96	Jerry Stackhouse	Philadelphia 76ers	First-team
	Rasheed Wallace	Washington Bullets	Second-team
1998-99	Vince Carter	Toronto Raptors	First-team
	Antawn Jamison	Golden State Warriors	Second-team
2005-06	Raymond Felton	Charlotte Bobcatss	Second-team
	Marvin Williams	Atlanta Hawks	Second-team
Totals: 18 All-Rookie Team Selections (11 1st-team, seven 2nd-team)			

#### **NBA All-Defensive Team Selections**

1976-77	Bobby Jones	Denver Nuggets	First-team
1977-78	<b>Bobby Jones</b>	Denver Nuggets	First-team
1978-79	Bobby Jones	Philadelphia 76ers	First-team
1979-80	Bobby Jones	Philadelphia 76ers	First-team
1980-81	<b>Bobby Jones</b>	Philadelphia 76ers	First-team
	<b>Dudley Bradley</b>	Indiana Pacers	Second-team
1981-82	Bobby Jones	Philadelphia 76ers	First-team
1982-83	Bobby Jones	Philadelphia 76ers	First-team
1983-84	Bobby Jones	Philadelphia 76ers	First-team
1984-85	<b>Bobby Jones</b>	Philadelphia 76ers	Second-team

#### TAR HEEL ALL-STAR GAME APPEARANCES

NBA All-Star Game Selections			
Player	Number (Years)		
Vince Carter	<b>7</b> (2000, 2001, 2002, 2003, 2004, 2005, 2006)		
Billy Cunningham	<b>4</b> (1969, 1970, 1971, 1972)		
Brad Daugherty	<b>5</b> (1988, 1989, 1991, 1992, 1993)		
Walter Davis	<b>6</b> (1978, 1979, 1980, 1981, 1984, 1987)		
Antawn Jamison	<b>1</b> (2005)		
Bobby Jones	<b>4</b> (1977, 1978, 1981, 1982)		
Michael Jordan	<b>14</b> (1985, 1986, 1987, 1988*, 1989,		
	1990, 1991, 1992, 1993, 1996*, 1997, 1998*, 2002, 2003)		
Robert McAdoo	<b>5</b> (1974, 1975, 1976, 1977, 1978)		
Charles Scott	<b>3</b> (1973, 1974, 1975)		
Lee Shaffer	<b>1</b> (1963)		
Jerry Stackhouse	<b>2</b> (2000, 2001)		
Rasheed Wallace	<b>3</b> (2000, 2001, 2006)		
James Worthy	<b>7</b> (1986, 1987, 1988, 1989, 1990, 1991, 1992)		
*Indicates NBA All-Star Game MVP			

#### **ABA All-Star Game Selections**

Player	Number (Years)
Larry Brown	<b>3</b> (1968*, 1969, 1970)
Billy Cunningham	<b>1</b> (1973)
Bobby Jones	<b>1</b> (1976)
Doug Moe	<b>3</b> (1968, 1969, 1970)
Charles Scott	<b>2</b> (1971, 1972)
*Indicates ABA All-Star Game MVP	

(source: NBA)

1987-88	Michael Jordan	Chicago Bulls	First-team
1988-89	Michael Jordan	Chicago Bulls	First-team
1989-90	Michael Jordan	Chicago Bulls	First-team
1990-91	Michael Jordan	Chicago Bulls	First-team
1991-92	Michael Jordan	Chicago Bulls	First-team
1992-93	Michael Jordan	Chicago Bulls	First-team
1995-96	Michael Jordan	Chicago Bulls	First-team
1996-97	Michael Jordan	Chicago Bulls	First-team
1997-98	Michael Jordan	Chicago Bulls	First-team

Totals: 19 All-Defensive Team Selections (17 first-team, two secondteam)

#### **ABA Most Valuable Player**

Billy Cunningham Carolina Cougars 1972-73

#### **ABA** Rookie of the Year

1970-71 Charles Scott Virginia Squires

#### **ABA Coach of the Year**

1972-73	Larry Brown	Carolina Cougars
1974-75	Larry Brown	Denver Nuggets
1975-76	Larry Brown	Denver Nuggets

#### **All-ABA Team Selections**

Larry Brown (2nd team) Billy Cunningham (1st team) Bobby Jones (2nd team) Doug Moe (1st team, 2nd team) Charles Scott (1st team, 2nd team)

TAR HEFI	NRA RETIR	ED JERSEYS
IAN IIEEE	NDA NEIIN	LD ULKULIU


Player	Team
Billy Cunningham (player and coach)	Philadelphia 76ers
Brad Daugherty	Cleveland Cavaliers
Walter Davis	Phoenix Suns
Bobby Jones	Philadelphia 76ers
Michael Jordan	Chicago Bulls
Doug Moe (coach)	Denver Nuggets
James Worthy	Los Angeles Lakers







# TAR HEELS IN THE NBA DRAFT

<u>Year</u>	<u>Player</u>	<u>NBA Team</u>	<u>Round</u>	<u># Pick</u>	# Over
1948	Norman Kohler	Indianapolis Olympians	n/a	n/a	n/a
1948	Bob Paxton	Indianapolis Olympians	n/a	n/a	n/a
1957	Len Rosenbluth	Philadelphia Warriors	1st	6	6
1958	Pete Brennan	New York Knicks	1st	4	4
1958	Joe Quigg	New York Knicks	2nd	4	12
1958	Tommy Kearns	Syracuse Nationals	4th	6	29
1960	Lee Shaffer	Syracuse Nationals	1st	5	5
1960	Doug Moe	Detroit Pistons	7th	4	52
				11	20
1961	York Larese	Chicago Packers	2nd		
1961	Doug Moe	Chicago Packers	2nd	13	22
1961	Dick Kepley	St. Louis Hawks	11th	7	98
1962	Jim Hudock	Philadelphia Warriors	6th	7	50
1962	Ken McComb	Philadelphia Warriors	10th	6	84
1962	Donnie Walsh	Philadelphia Warriors	11th	5	89
1963	Larry Brown	Baltimore Bullets	7th	2	55
1965	Billy Cunningham	Philadelphia 76ers	1st	4	4
1966	Bob Bennett	New York Knicks	13th	1	101
1967	Bob Lewis	San Francisco Warriors	4th	8	39
1967	Mark Mirken	New York Knicks	11th	4	117
1968	Larry Miller	Philadelphia 76ers	5th	12	62
1969	Bill Bunting	New York Knicks	2nd	11	26
1969	Dick Grubar	Los Angeles Lakers	6th	12	83
1969	Rusty Clark	Detroit Pistons	11th	4	145
1970	Charles Scott	Boston Celtics	7th	4	106
1971	Lee Dedmon	Los Angeles Lakers	5th	13	81
1972	Robert McAdoo	Buffalo Braves	1st	2	2
1972	Dennis Wuycik	Boston Celtics	2nd	14	27
1972	Bill Chamberlain	Golden State Warriors	3rd	13	43
1972	Steve Previs	Boston Celtics	7th	14	111
1973	George Karl	New York Knicks	4th	14	66
1973	Donn Johnston	Buffalo Braves	18th	1	207
1974	Bobby Jones	Houston Rockets	1st	5	5
1974	Darrell Elston	Atlanta Hawks	3rd	7	43
1974	John O'Donnell	New York Knicks	10th	14	174
1975	Donald Washington	New York Knicks	5th	8	80
1975	Ed Stahl	Kansas City-Omaha Kings	5th	13	85
1976	Mitch Kupchak	Washington Bullets	1st	13	13
1977	Walter Davis	Phoenix Suns	1st	5	5
1977	Tommy LaGarde	Denver Nuggets	1st	9	9
1977	John Kuester	Kansas City Kings	3rd	9	53
				15	125
1977	Bruce Buckley	San Antonio Spurs	6th		
1978	Phil Ford	Kansas City Kings	1st	2	2
1978	Geff Crompton	Kansas City Kings	4th	4	70
1978	Tom Zaliagiris	Milwaukee Bucks	8th	12	164
1979	Dudley Bradley	Indiana Pacers	1st	13	13
1980	Mike O'Koren	New Jersey Nets	1st	6	6
		•			
1980	John Virgil	Golden State Warriors	3rd	3	49
1980	Rich Yonakor	San Antonio Spurs	3rd	15	61
1980	Jeff Wolf	Milwaukee Bucks	4th	17	86
1980	Dave Colescott	Utah Jazz	7th	2	140
1981	Al Wood	Atlanta Hawks	1st	4	4
1981	Pete Budko	Dallas Mavericks	5th	1	93
1981	Mike Pepper	San Diego Clippers	6th	8	123
1982	James Worthy	Los Angeles Lakers	1st	1	1
1982	Jimmy Black	New Jersey Nets	3rd	13	59
1982	Chris Brust	Denver Nuggets	6th	16	131
1982	Jeb Barlow	Denver Nuggets	7th	15	153
				14	
1983	Jimmy Braddock	Denver Nuggets	5th		107
1984	Michael Jordan	Chicago Bulls	1st	3	3
1984	Sam Perkins	Dallas Mavericks	1st	4	4
1984	Matt Doherty	Cleveland Cavaliers	6th	8	119
1984	Cecil Exum	Denver Nuggets	9th	10	194
1985	Buzz Peterson	Cleveland Cavaliers	7th	8	147
1986	Brad Daugherty	Cleveland Cavaliers	1st	1	1
1986	Warren Martin	Cleveland Cavaliers	4th	3	73










# TAR HEELS IN THE NBA DRAFT




<u>Year</u> 1986 1987	Player Steve Hale Kenny Smith	NEW Jersey Nets Sacramento Kings	Round 4th 1st	# Pick 11 6	# Overall 81 6
1987	Joe Wolf	Los Angeles Clippers	1st	13	13
1987	Dave Popson	Detroit Pistons	4th	19	88
1987	Curtis Hunter	Denver Nuggets	7th	18	156
1989	J.R. Reid	Charlotte Hornets	1st	5	5
1991	Rick Fox	Boston Celtics	1st	24	24
1991	Pete Chilcutt	Sacramento Kings	1st	27	27
1992	Hubert Davis	New York Knicks	1st	20	20
1993	George Lynch	Los Angeles Lakers	1st	12	12
1994	Eric Montross	Boston Celtics	1st	9	9
1995	Jerry Stackhouse	Philadelphia 76ers	1st	3	3
1995	Rasheed Wallace	Washington Bullets	1st	4	4
1996	Jeff McInnis	Denver Nuggets	2nd	8	37
1997	Serge Zwikker	Houston Rockets	2nd	1	29
1998	Antawn Jamison	Toronto Raptors	1st	4	4
1998	Vince Carter	Golden State Warriors	1st	5	5
1998	Shammond Williams	Chicago Bulls	2nd	5	34
2001	Brendan Haywood	Cleveland Cavaliers	1st	20	20
2001	Joseph Forte	Boston Celtics	1st	21	21
2005	Marvin Williams	Atlanta Hawks	1st	2	2
2005	Raymond Felton	Charlotte Bobcats	1st	5	5
2005	Sean May	Charlotte Bobcats	1st	13	13
2005	Rashad McCants	Minnesota Timberwolves	1st	14	14
2006	David Noel	Milwaukee Bucks	2nd	9	39

35 first-round picks

#### MOST NBA FIRST-ROUND DRAFT PICKS **SINCE 1980** First-Round Picks School 1. North Carolina.....24 Duke ......21 Arizona ......14 Connecticut..... (Source: NBA)




#### 15 FIRST-ROUND NBA DRAFT PICKS IN THE LAST 16 YEARS



90 Carolina players drafted by NBA teams


Rick Fox, 1991




Pete Chilcutt, 1991




Hubert Davis, 1992




George Lynch, 1993




Eric Montross, 1994




Jerry Stackhouse, 1995




Rasheed Wallace, 1995




Antawn Jamison,




Vince Carter, 1998




Brendan Haywood, 2001



Joseph Forte, 2001



Marvin Williams, 2005



Raymond Felton, 2005



Sean May, 2005



Rashad McCants, 2005



## ALL-TIME NBA ROSTER

The following is a list of players who played at least one regular-season game or appeared on a regular-season roster in either the NBA (1947-present), the ABA (1968-76) the Basketball Association of America (1947-49) or the National Basketball League (1938-49).

(\*Indicates active player/coach/administrator as of start of 2006-07 training camp)

**Bradley, Dudley** — Indiana, 1979-81; Phoenix, 1981-82; Chicago, 1982-83; Washington, 1984-86; Milwaukee, 1986-88; New Jersey, 1987-88; Atlanta, 1988-89

Brennan, Pete — New York, 1958-59

Brown, Larry — Player: New Orleans (ABA), 1967-68; Oakland (ABA), 1968-69; Washington Capitols (ABA), 1969-70; Virginia Squires (ABA), 1970-71; Virginia (ABA), 1970-71; Denver (ABA), 1970-72; Head Coach: Denver (ABA), 1974-76; Denver (NBA), 1976-79; New Jersey, 1981-83; San Antonio, 1988-1992; Los Angeles Clippers, 1992-93; Indiana, 1993-97; Philadelphia, 1997-2003; Detroit, 2003-2005; New York, 2005-06

Bucknall, Steve — Los Angeles Lakers, 1989-90

**Bunting, Bill** — Carolina (ABA), 1969-70; New Jersey (ABA), 1969-70; Virginia (ABA), 1969-71

\*Carter, Vince — Toronto, 1998-2005; New Jersey, 2005-present Chamberlain, Bill — Kentucky (ABA), 1972-73; Memphis (ABA), 1972-73; Phoenix, 1973-74

Chilcutt, Pete — Sacramento, 1991-94; Detroit, 1993-94; Houston, 1994-96; Vancouver, 1996-99; Utah, 1999-2000; Cleveland, 1999-2000; Los Angeles Clippers, 2000; Atlanta Hawks, 2000-01

**Crompton, Geff** — Denver, 1978-79; Portland, 1980-81; Milwaukee, 1981-82; San Antonio, 1982-83; Cleveland, 1983-84

Cunningham, Billy — Player: Philadelphia, 1965-72; Carolina (ABA), 1972-74; Philadelphia, 1974-76; Head Coach: Philadelphia, 1977-1985; Owner: Miami, 1988-1995

Daugherty, Brad — Cleveland, 1986-1996

**Davis, Hubert** — New York, 1992-96; Toronto, 1996-97; Dallas, 1997-2001; Washington, 2001-2002; Detroit, 2002-2003; New Jersey, 2003-2004

**Davis, Walter** — Phoenix, 1977-1988; Denver, 1988-1991; Portland, 1990-91; Denver, 1991-92; *Advance Scout*: Washington, 2000-2005

**Dedmon, Lee** — Utah (ABA), 1971-72

Dillon, John — Washington, 1949-50

Elston, Darrell — Virginia (ABA), 1974-75; Indiana, 1976-77

\*Felton, Raymond — Charlotte, 2005-present

\*Ford, Phil — Kansas City, 1978-1982; New Jersey, 1982-83; Milwaukee, 1982-83; Houston, 1983-85; *Assistant Coach:* Detroit, 2004-05; New York, 2005-present

Forte, Joseph — Boston, 2001-02; Seattle, 2002-2003

Fox, Rick — Boston, 1991-97; Los Angeles Lakers, 1997-2004

Glamack, George — Akron, 1941-42 (NBL); Rochester, 1945-47 (NBL); Indianapolis Kautskys, 1947-48 (NBL); Hammond 1948-49 (NBL); Indianapolis Jets, 1948-49 (NBL)

Grubar, Dick — Indiana (ABA), 1969-70

\*Hanners, Dave — Assistant Coach: Philadelphia, 2000-2003; Detroit, 2003-2005; New York, 2005-present

\*Haywood Brendan — Washington, 2001-present

\*Jamison, Antawn — Golden State, 1998-2003; Dallas, 2003-2004; Washington, 2004-present

**Jones, Bobby** — Denver (ABA), 1974-76; Denver (NBA), 1976-1978; Philadelphia, 1978-1986

**Jordan, Michael** — Chicago, 1984-93; 1994-98; Washington, 2001-2003

\*Karl, George — Player: San Antonio (ABA), 1973-76; San Antonio (NBA), 1976-78; Assistant Coach: San Antonio, 1978-80; Director of Player Acquisition: Cleveland, 1983-84; Head Coach: Cleveland, 1984-86; Golden State, 1986-88; Seattle, 1991-98; Milwaukee, 1998-2003; Denver, 2005-present

Kearns, Tommy — Syracuse, 1958-59

Kepley, Dick — St. Louis, 1961-62

\*Kuester, John — Player: Kansas City, 1977-78; Denver, 1978-79; Indiana, 1979-80; Assistant Coach: Boston, 1996-97; Philadelphia, 1997-2003; Detroit, 2003-04; New Jersey, 2004-05; Philadelphia, 2005-06; Orlando, 2006-present

\*Kupchak, Mitch — Player: Washington, 1976-1981; Los Angeles

#### TAR HEELS WITH NBA CHAMPIONSHIP RINGS

Name	Affiliation	Season	Team
Billy Cunningham	Player	1966-67	Philadelphia 76ers
Charles Scott	Player	1975-76	Boston Celtics
Mitch Kupchak	Player	1977-78	Washington Bullets
Tommy LaGarde	Player	1978-79	Seattle SuperSonics
Mitch Kupchak	Player	1981-82	Los Angeles Lakers
Robert McAdoo	Player	1981-82	Los Angeles Lakers
Billy Cunningham	Head Coach	1982-83	Philadelphia 76ers
Bobby Jones	Player	1982-83	Philadelphia 76ers
Mitch Kupchak	Player	1984-85	Los Angeles Lakers
Robert McAdoo	Player	1984-85	Los Angeles Lakers
James Worthy	Player	1984-85	Los Angeles Lakers
Mitch Kupchak	Asst. GM	1986-87	Los Angeles Lakers
James Worthy	Player	1986-87	Los Angeles Lakers
Mitch Kupchak	Asst. GM	1987-88	Los Angeles Lakers
James Worthy	Player	1987-88	Los Angeles Lakers
Michael Jordan	Player	1990-91	Chicago Bulls
Scott Williams	Player	1990-91	Chicago Bulls
Michael Jordan	Player	1991-92	Chicago Bulls
Scott Williams	Player	1991-92	Chicago Bulls
Michael Jordan	Player	1992-93	Chicago Bulls
Scott Williams	Player	1992-93	Chicago Bulls
Kenny Smith	Player	1993-94	Houston Rockets
Pete Chilcutt	Player	1994-95	Houston Rockets
Kenny Smith	Player	1994-95	Houston Rockets
Michael Jordan	Player	1995-96	Chicago Bulls
Michael Jordan	Player	1996-97	Chicago Bulls
Michael Jordan	Player	1997-98	Chicago Bulls
Rick Fox	Player	1999-00	Los Angeles Lakers
Mitch Kupchack	General Manager	1999-00	Los Angeles Lakers
Rick Fox	Player	2000-01	Los Angeles Lakers
Mitch Kupchak	General Manager	2000-01	Los Angeles Lakers
Rick Fox	Player	2000-01	Los Angeles Lakers
Mitch Kupchak	General Manager	2001-02	Los Angeles Lakers
Larry Brown	Head Coach	2003-04	Detroit Pistons
Dave Hanners	Assistant Coach	2003-04	Detroit Pistons
John Kuester	Assistant Coach	2003-04	Detroit Pistons
Pat Sullivan	Video Coordinator		Detroit Pistons
Rasheed Wallace	Player	2003-04	Detroit Pistons
Robert McAdoo	Assistant Coach	2005-04	Miami Heat
			peen Carolina alumni.
o members of the	iasi si NDA Cilalii	Jiona nave i	Jeen Caronna alumin.



Michael Jordan led the Chicago Bulls to six NBA championships.



## **ALL-TIME NBA ROSTER**





2004 NBA champion Rasheed Wallace

Lakers, 1981-86; Assistant General Manager: Los Angeles Lakers, 1986-92; General Manager: Los Angeles Lakers, 1992-present

**LaGarde, Tommy** — Denver, 1977-78; Seattle, 1978-80; Dallas, 1980-82; New Jersey, 1984-85

Larese, York — Player: Chicago Packers, 1961-62; Philadelphia Warriors, 1961-62; Head Coach: New York Nets (ABA), 1969-70

Lebo, Jeff — San Antonio, 1989-90

Lewis, Bob — San Francisco, 1967-70; Cleveland, 1970-71

**Lynch, George** — Los Angeles Lakers, 1993-96; Vancouver, 1996-98; Philadelphia 1998-2001; Charlotte/New Orleans, 2001-05

\*May, Sean — Charlotte, 2005-present

\*McAdoo, Robert — Player: Buffalo, 1972-1977; New York, 1977-78; Boston, 1978-79; Detroit, 1979-81; New Jersey, 1980-81; Los Angeles Lakers, 1981-1985; Philadelphia, 1985-86; Assistant Coach: Miami, 1995-present

\*McCants, Rashad — Minnesota, 2005-present

McGuire, Frank — Head Coach: Philadelphia Warriors, 1961-62

\*McInnis, Jeff — Denver, 1996-97; Washington, 1998-99; Los Angeles Clippers, 2000-2002; Portland, 2002-2004; Cleveland, 2004-2005; New Jersey, 2005-present

**McKinney, Horace (Bones)** — *Player*: Washington, 1946-51; *Head Coach:* Washington, 1950-51; Boston, 1950-52

**Miller, Larry** — Los Angeles Stars (ABA), 1968-70; Carolina (ABA), 1969-72; San Diego (ABA), 1972-74; Virginia (ABA), 1973-74; Utah (ABA), 1974-75

\*Moe, Doug — Player: New Orleans (ABA), 1967-68; Oakland (ABA), 1968-69; Carolina (ABA), 1969-70; Virginia (ABA), 1970-72; Assistant Coach: Carolina (ABA), 1972-74; Denver (ABA), 1974-76, 1979-80; Head Coach: San Antonio, 1976-80; Denver, 1980-90; Philadelphia, 1992-93; Assistant Coach: Denver, 2005-present

Montross, Eric — Boston, 1994-96; Dallas, 1996-97; New Jersey, 1996-97; Philadelphia, 1997-98; Detroit, 1998-2001; Toronto, 2001-2003

Ndiaye, Makhtar — Vancouver, 1998-99

\*Noel, David — Milwaukee, 2006-present

#### TAR HEELS IN NBA ADMINISTRATION

Larry Brown: Head Coach: Denver (ABA), 1974-76; Denver (NBA), 1976-79; New Jersey, 1981-83; San Antonio, 1988-1992; Los Angeles Clippers, 1992-93; Indiana, 1993-97; Philadelphia, 1997-2003; Detroit, 2003-2005; New York, 2005-06

**Billy Cunningham:** Head Coach: Philadelphia, 1977-1985; Owner: Miami, 1988-1995

Walter Davis: Advance Scout: Washington, 2000-2004

**Phil Ford:** Assistant Coach: Detroit, 2004-2005; New York, 2005-present

Dave Hanners: Advance Scout/Assistant Coach: Philadelphia, 2000-2003; Assistant Coach: Detroit, 2003-2005; New York, 2005-present

Michael Jordan: Part Owner & President: Washington Wizards, 2000-03; Owner: Charlotte Bobcats, 2006-present

**George Karl:** Assistant Coach: San Antonio, 1978-80; Director of Player Acquisition: Cleveland, 1983-84; Head Coach: Cleveland, 1984-86; Golden State, 1986-88; Seattle, 1991-98; Milwaukee, 1998-2003; Denver, 2005-present

John Kuester: Assistant Coach: Boston, 1996-97; Philadelphia, 1997-2003; Detroit, 2003-2004; New Jersey, 2004-06; Orlando, 2006-present

Mitch Kupchak: Assistant General Manager: Los Angeles Lakers, 1986-92; General Manager: Los Angeles Lakers, 1992-present

York Larese: Head Coach: New York Nets (ABA), 1969-70

Robert McAdoo: Assistant Coach: Miami, 1995-present

Frank McGuire: Head Coach: Philadelphia Warriors, 1961-62

**Horace (Bones) McKinney:** *Head Coach:* Washington, 1950-51; Boston, 1950-52

**Doug Moe:** Assistant Coach: Carolina (ABA), 1972-74; Denver (ABA), 1974-76, 1979-80; Head Coach: San Antonio, 1976-80; Denver, 1980-90; Philadelphia, 1992-93; Assistant Coach: Denver, 2005-present

Mike O'Koren: Assistant Coach: New Jersey, 1999-2003; Washington, 2003-present

**Pat Sullivan:** *Video Coordinator.* Detroit, 2003-2004; *Assistant Coach:* Detroit, 2004-2005; New Jersey, 2005-present

Donnie Walsh: Assistant Coach: Denver, 1978-81; Indiana, 1984-86; General Manager: Indiana, 1985-88; President: Indiana, 1988-2003; CEO, 2003-present



Billy Cunningham coached the Philadelphia 76ers to the 1983 NBA championship.





## **ALL-TIME NBA ROSTER**

\*O'Koren, Mike — New Jersey, 1980-86, Washington, 1986-87; New Jersey, 1987-88; *Assistant Coach*: New Jersey, 1999-2003; *Washington*, 2003-present

**Perkins, Sam** — Dallas, 1984-90; Los Angeles Lakers, 1990-93; Seattle, 1993-98; Indiana, 1998-2001

Phelps, Derrick — Sacramento, 1994-95

**Popson, Dave** — Los Angeles Clippers, 1988-89; Miami, 1988-89; Boston, 1990-91; Milwaukee, 1991-92

Previs, Steve — Carolina (ABA), 1972-73

Quigg, Joe — New York, 1958-59

**Reid, J.R.** — Charlotte, 1989-93; San Antonio, 1992-96; New York, 1995-96; Charlotte, 1997-99; Los Angeles Lakers, 1999; Milwaukee, 1999-2000; Cleveland, 2000-2001

Rosenbluth, Lennie — Philadelphia Warriors, 1957-59

**Rozier, Clifford** — Golden State, 1994-96; Orlando, 1996-97; Toronto, 1996-97; Minnesota, 1997-98

Salvadori, Kevin — Sacramento, 1996-98

**Scott, Charles** — Virginia (ABA), 1970-72; Phoenix, 1971-75; Boston, 1975-78; Los Angeles Lakers, 1977-78; Denver, 1978-80

Shaffer, Lee — Syracuse, 1961-63; Philadelphia, 1963-64

**Smith, Kenny** — Sacramanto, 1987-90; Atlanta, 1989-90; Houston, 1990-96; Denver, 1996-97; Detroit, 1996-97

\*Stackhouse, Jerry — Philadelphia, 1995-98; Detroit, 1998-2002; Washington, 2002-2004; Dallas, 2004-present

\*Sullivan, Pat — Video Coordinator: Detroit, 2003-2004; Assistant Coach: Detroit, 2004-2005; New Jersey, 2005-present

\*Wallace, Rasheed — Washington, 1995-96; Portland, 1996-present; Atlanta, 2004; Detroit, 2004-present

\*Walsh, Donnie — Assistant Coach: Denver, 1978-81; Indiana, 1984-86; General Manager: Indiana, 1985-88; President: Indiana, 1988-2003; CEO: 2003-present

Washington, Donald — Denver (ABA), 1974-75; Utah (ABA), 1975-76

Wenstrom, Matt — Boston, 1993-94

\*Williams, Marvin — Atlanta, 2005-present

\*Williams, Scott — Chicago, 1990-94; Philadelphia, 1994-99; Milwaukee, 1999-2001; Denver, 2001-02; Phoenix, 2002-2004; Dallas, 2004; Phoenix, 2004; Cleveland, 2004-present

Williams, Shammond — Atlanta, 1998-99; Seattle, 1999-2002; Boston, 2002-2003; Denver, 2003; New Orleans, 2004

**Wolf, Joe** — Los Angeles Clippers, 1987-90; Denver, 1990-92; Boston, 1992-93; Portland, 1992-93; Charlotte, 1994-96; Orlando, 1995-96; Milwaukee, 1996-97; Denver, 1997-98; Charlotte, 1998-99

Wood, Al — Atlanta, 1981-82; San Diego, 1981-83; Seattle, 1983-86; Dallas, 1986-87

Worthy, James — Los Angeles Lakers, 1982-94

Wuycik, Dennis — Carolina (ABA), 1972-74; St. Louis (ABA), 1974-75

Yonakor, Rich — San Antonio, 1981-82

Zwikker, Serge — Houston, 1997-98

Tar Heel NBA stars (I-r): James Worthy, Michael Jordan and Walter Davis

#### CAROLINA IN THE NBA DRAFT (By round)

#### **First Round**

Lennie Rosenbluth, 1957 Pete Brennan, 1958 Lee Shaffer, 1960 Billy Cunningham, 1965 Robert McAdoo, 1972 Bobby Jones, 1974 Mitch Kupchak, 1976 Walter Davis, 1977 Tommy LaGarde, 1977 Phil Ford, 1978 Dudley Bradley, 1979 Mike O'Koren, 1980 Al Wood, 1981 James Worthy, 1982 Michael Jordan, 1984 Sam Perkins 1984 Brad Daugherty, 1986 Kenny Smith, 1987 Joe Wolf, 1987 J.R. Reid, 1989 Rick Fox. 1991 Pete Chilcutt, 1991 Hubert Davis, 1992 George Lynch, 1993 Eric Montross, 1994 Jerry Stackhouse, 1995 Rasheed Wallace 1995 Antawn Jamison, 1998 Vince Carter, 1998 Brendan Haywood, 2001 Joseph Forte, 2001 Marvin Williams, 2005 Raymond Felton, 2005 Sean May, 2005 Rashad McCants, 2005

#### Second Round

Joe Quigg, 1958 York Laresse, 1961 Doug Moe, 1961 (ABA) Bill Bunting, 1969 Dennis Wuycik, 1972 Jeff McInnis, 1996 Serge Zwikker, 1997 Shammond Williams, 1998 David Noel, 2006

#### Third Round

Bill Chamberlain, 1972 Darrell Elston, 1974 John Kuester, 1977 John Virgil, 1980 Rich Yonaker, 1980 Jimmy Black, 1982

#### Fourth Round

Tommy Kearns, 1958 Bob Lewis, 1967 George Karl, 1973 Geff Crompton, 1978 Jeff Wolf, 1980 Warren Martin, 1986 Steve Hale, 1986 Dave Popson, 1987

#### Fifth Round

Larry Miller, 1968 Lee Dedmon, 1971 Donald Washington, 1975 Ed Stahl, 1975 Pete Budko, 1981 Jimmy Braddock, 1983

#### Sixth Round

Jim Hudock, 1962 Bruce Buckley, 1977 Dick Grubar, 1969 Mike Pepper, 1981 Chris Brust, 1982 Matt Doherty, 1984

#### Seventh Round

Doug Moe, 1960 (NBA) Larry Brown, 1963 Charlie Scott, 1970 Steve Previs, 1972 Dave Colescott, 1980 Jeb Barlow, 1982 Buzz Peterson, 1985 Curtis Hunter, 1987

#### Eighth Round

Tom Zaliagiris, 1978

#### Ninth Round

Cecil Exum, 1984

#### Tenth Round

Ken McComb, 1962 John O'Donnell, 1974

#### **Eleventh Round**

Dick Kepley, 1961 Donnie Walsh, 1962 Mark Mirken, 1967 Rusty Clark, 1969

#### Thirteenth Round

Bob Bennett, 1966

#### Eighteenth Round

Donn Johnston, 1973

#### ACC PLAYERS WITH NBA CHAMPIONSHIP RINGS


School	Number of Players With NBA Rings	Total Number of NBA Rings
North Carolina	13	29
Virginia	3	4
NC State	3	3
Maryland	3	3
Clemson	2	5
Florida State	2	4
Wake Forest	2	5
Duke	2	2
Georgia Tech	1	4
Miami	1	1
Virginia Tech	1	1
Boston College	1	1

# History & Record Book HALL OF FAMERS





DEAN SMITH — coached more wins than any coach in NCAA Division I men's basketball history.



"The Kangaroo Kid" BILLY CUNNINGHAM - an Academic All-America at UNC and one of the NBA's top 50 players of all-time.




ROBERT McADOO — won the NBA Most Valuable Player award in 1974-75

"Big Game" JAMES WORTHY
— 1982 Final Four MVP,
seven-time NBA All-Star




LARRY BROWN with the Detroit Pistons' NBA title in 2004, he became the only coach to win NCAA and NBA championships.



FRANK McGUIRE won the first NCAA championship in ACC history at Carolina in 1957.

Larry Brown (coach) Ben Carnevale (coach) Billy Cunningham (player/coach) Robert McAdoo (player) Frank McGuire (coach) Dean Smith (coach) James Worthy (player)



BEN CARNEVALE led Carolina to the 1946 Final Four and later coached 20 seasons at



#### **History & Record Book** TEAM RECORDS

#### **SEASON RECORDS**

#### **Most Points Scored**

3,331 in 1988-89

3,285 in 1986-87

3,272 in 1992-93

3,257 in 2004-05

3,113 in 1997-98

#### **Highest Scoring Average Per Game**

91.3 in 1986–87 (3,285 points in 36 games) 90.0 in 1988-89 (3,331 points in 37 games)

89.1 in 1971-72 (2,762 points in 31 games)

88.9 in 1968-69 (2,844 points in 32 games)

88.9 in 1969-70 (2,399 points in 27 games)

#### **Highest Average Scoring Margin**

17.8 points in 1992-93 (86.1-68.3)

17.7 points in 1971-72 (89.1-71.4)

17.7 points in 2004-05 (88.0-70.3)

17.6 points in 1985-86 (86.6-69.0)

17.5 points in 1944–45 (53.0–35.5)

#### Most Points Allowed

2,949 in 1988-89

2,695 in 1986-87

2,650 in 1989-90

2,600 in 2004-05 2.596 in 1992-93

#### Highest Scoring Average Per Game Allowed

79.7 in 1988–89 (2,949 points in 37 games)

78.9 in 2001-02 (2,208 points in 28 games)

78.8 in 1969-70 (2,128 points in 27 games)

78.0 in 1974-75 (2,417 points in 31 games) 77.9 in 1989-90 (2,650 points in 34 games)

#### Most Field Goals Made

1 238 in 1986-87

1 228 in 1988-89

1,219 in 1992-93

1,197 in 1985-86

#### Most Field Goals Attempted

2,328 in 1988-89

2,304 in 1986-87

2.261 in 1967-68

2 260 in 2004-05

## 1,150 in 1972-73

2,407 in 1992-93



**Brian Reese and the 1992-93 Tar Heels** had the highest average margin of victory in school history and won the NCAA title.

#### **Highest Field Goal Percentage**

.559 in 1985-86 (1,197 of 2,140) (ACC Record)

.543 in 1983-84 (966 of 1,779)

.540 in 1984-85 (1,039 of 1,925)

.537 in 1976-77 (1,054 of 1,961) .537 in 1986–87 (1,238 of 2,304)

#### **Most Free Throws Made**

817 in 1956-57

724 in 2004-05

700 in 1971-72 689 in 1988-89

686 in 1970-71

#### Most Free Throws Attempted

1,167 in 1956-57 (ACC Record)

1.108 in 1993-94

998 in 2004-05

950 in 1988-89

943 in 1992-93

#### **Highest Free Throw Percentage**

.783 in 1983–84 (551 of 704)

.761 in 1984-85 (569 of 748)

.758 in 1959-60 (542 of 715) .751 in 1975-76 (537 of 715)

.746 in 1976-77 (651 of 873)

#### Most Three-Point Field Goals Made

290 in 2002-03

277 in 2004-05

266 in 1994-95 235 in 1995-96

215 in 2005-06

#### Most Three-Point Field Goals Attempted

822 in 2002-03

687 in 2004-05

648 in 1994-95

606 in 2001-02

593 in 1995-96

#### Highest Three-Point Field Goal Percentage

.437 in 1982-83 (132 of 302)

.436 in 1986–87 (213 of 488)

.430 in 1987-88 (169 of 393)

.410 in 1994-95 (266 of 648) .403 in 2004-05 (277 of 687)

#### Most Rebounds

1,561 in 1992-93

1,531 in 1993-94

1,512 in 1997-98

1,511 in 1967-68 1,505 in 1966-67

#### **Highest Rebounding Average Per Game**

49.9 in 1960-61 (1,148 rebounds in 23 games) 48.8 in 1963–64 (1,171 rebounds in 24 games)

48.1 in 1955-56 (1,106 rebounds in 23 games)

47.2 in 1967–68 (1,511 rebounds in 32 games)

47.0 in 1966-67 (1,505 rebounds in 32 games)

#### **Most Assists**

855 in 1972-73 (ACC Record)

800 in 1985–86

788 in 1988-89 782 in 1986-87

706 in 2004-05

#### Highest Assist Average Per Game

25.9 in 1972-73 (855 assists in 33 games) (ACC Record)

#### **Most Blocked Shots**

219 in 1993-94

188 in 1997-98 184 in 2000-01

178 in 1999-2000 177 in 1994-95

**Brad Daugherty and Carolina shot a ACC**record 55.9 percent as a team in 1985-86.

#### **Most Steals**

362 in 2004-05 357 in 1992-93

356 in 1976-77

319 in 1986-87

315 in 1990-91

#### **Most Personal Fouls**

699 in 1974-75 684 in 1976-77

#### **Most Games Played**

38 in 1992-93 (34-4)

38 in 1997-98 (34-4)

37 in 1980-81 (29-8) 37 in 1988-89 (29-8)

37 in 2004-05 (33-4)

36 in 1982-83 (28-8)

36 in 1984-85 (27-9)

36 in 1986-87 (32-4) 36 in 1999-2000 (22-14)

#### **Most Victories**

34 in 1992-93 (34-4)

34 in 1997-98 (34-4) 33 in 2004-05 (33-4)

32 in 1956-57 (32-0) 32 in 1981-82 (32-2)

32 in 1986-87 (32-4) 30 in 1945-46 (30-5)

#### Most Victories Without a Loss (one season)

32 in 1956-57

(Ties NCAA Record with Indiana, 1975-76)

#### **Most Consecutive Victories**

37 (All 32 games in 1956-57 and first five games in 1957–58) (ACC Record)


#### **Most Losses**

20 in 2001-02 (8-20)

16 in 2002-03 (19-16)

15 in 1950-51 (12-15) 15 in 1951-52 (12-15) 14 in 1999-00 (22-14)

## TEAM RECORDS



Led by seniors George Karl (left) and Donn Johnston (center), the 1972-73 Tar Heels had an ACC-record 855 assists.

SINGLE-GAME RECORDS

**Most Points Scored** 

129 vs. VMI, Dec. 17, 1994 (129-89)

127 vs. Rice, Dec. 2, 1971 (127-69)

Most Points Scored in a Half

Largest Margin of Victory

(ACC Record)

129 vs. Manhattan, Dec. 27, 1985 (129-45)

128 vs. Dartmouth, Dec. 5, 1972 (128-86)

127 vs. Richmond, Dec. 8, 1965 (127-76)

77 vs. VMI, Dec. 17, 1994 (1st half: 77-42)

84 vs. Manhattan, Dec. 27, 1985 (129-45)

65 vs. Florida Southern, Dec. 1, 1969 (112-47)

63 vs. Greensboro YMCA, Jan. 10, 1930 (88-25)

114 vs. Wake Forest, Dec. 20, 2003 (114-119 3OT)

97 vs. West Virginia, Dec. 31, 1965 (97-102) 97 vs. lowa, Jan. 7, 1989 (97-98)

96 vs. Wake Forest, Nov. 27, 1976 (96-97)

96 vs. Florida State, Feb. 27, 1992 (96-110)

43 vs. Lynchburg Elks, Feb. 20, 1915 (20-63)

42 vs. Kentucky, Jan. 9, 1950 (44-86)

40 vs. NC State, Feb. 19, 1949 (39-79)

40 vs. Maryland, Feb. 22, 2003 (56-96)

39 vs. NC State, Feb. 3, 1948 (42-81)

Most Points Scored by an Opponent

110 by Kentucky, Dec. 27, 1989 (121-110)

107 by Indiana, Dec. 12, 1964 (81-107)

8 vs. NC State, Feb. 18, 1926 (8-17)

14 vs. Duke, Feb. 1, 1930 (14-36)

13 vs. Roanoke, Feb. 9, 1916 (13-45)

14 vs. Virginia Tech, Feb. 19, 1919 (14-37)

**Fewest Points Scored** 

15 on several occasions

110 by Florida State, Feb. 27, 1992 (96-110)

107 by Wake Forest, Jan. 6, 1965 (85-107)

119 by Wake Forest, Dec. 20, 2003 (119-114 3OT) 112 by Maryland, Jan. 9, 2002 (79-112)

69 vs. Davidson, Feb. 7, 1945 (89-20) 68 vs. The Citadel, Feb. 18, 1991 (118-50)

Most Points Scored in a Loss

96 vs. Duke, Jan. 3, 1975 (96-99)

#### Fewest Points Scored by an Opponent

5 by Elon, Jan. 9, 1912 (36-5) 5 by Durham YMCA, Dec. 1, 1927 (40-5)

5 by Hampden-Sydney, Jan. 15, 1927 (64-5)

6 by Florida, Feb. 13, 1926 (42-6)

7 by Davidson, Feb. 22, 1929 (45-7)

#### Most Points, Both Teams

233 vs. Wake Forest, Dec. 20, 2003 (114-119, 3OT)

231 vs. Kentucky, Dec. 27, 1989 (121-110)

220 vs. Loyola Marymount, Mar. 19, 1988 (123-97) 219 vs. Tulane, Feb. 14, 1976

(113-106)214 vs. Dartmouth, Dec. 5, 1972

(128-96)

211 vs. Tulane, Dec. 23, 1977 (108-103)

211 vs. Iowa State, Dec. 1, 1990 (118-93)

#### **Fewest Points, Both Teams**

24 vs. Elon, Jan. 11, 1915 (15-9)

25 vs. NC State, Feb. 18, 1926 (8-17)

29 vs. Davidson, Feb. 24, 1930 (19-10)

32 vs. Durham YMCA, Dec. 15, 1915 (18-14)

32 vs. NC State, Feb. 12, 1927 (19-13)

#### Most Field Goals Made

57 vs. Manhattan, Dec. 27, 1985 (57 of 78)

#### **Most Field Goal Attempts**

100 vs. Virginia, Feb. 6, 1968

#### **Highest Field Goal Percentage**

.790 vs. Loyola Marymount, March 19, 1988 (49 of 62 attempts)

#### Highest Field Goal Percentage in a Half

.941 vs. Virginia, Jan. 7, 1978 (16 of 17, 2nd half) (NCAA Record)

#### **Most Free Throws Made**

43 vs. NC State, Jan. 15, 1957

#### **Most Free Throw Attempts**

59 vs. Clemson, Jan. 14, 1959

59 vs. Clemson, Jan. 28, 1998

#### Most Three-Point Field Goals Made **Largest Margin of Defeat**

17 vs. Florida State, Jan. 25, 1995 (17 of 25)

16 vs. N.C. A & T, Dec. 27, 2001 (16 of 33)

14 vs. Clemson, March 11, 1983 (14 of 24)

14 vs. NC State, Feb. 6, 1991 (14 of 25)

14 vs. VMI, Dec. 17, 1994 (14 of 28) 14 vs. Florida State, Feb. 24, 1996 (14 of 31)

14 vs. Georgia Tech, Feb. 2, 2002 (14 of 31)

14 vs. Virginia, Jan. 29, 2005 (14 of 23)

#### Most Three-Point Field Goal Attempts

35 vs. Davidson, Jan. 8, 2003 (13 of 35)

34 vs. Hampton, Nov. 16, 2001 (6 of 34)

34 vs. Wake Forest, Feb. 2, 2003 (10 of 34) 34 vs. Clemson, Feb. 15, 2003 (12 of 34)

33 vs. N.C. A & T, Dec. 27, 2001 (16 of 33)

#### Highest Three-Point Field Goal Percentage

.889 vs. Stetson, Dec. 3, 1986 (8 of 9) .875 vs. Texas, Dec. 5, 1992 (7 of 8)

.857 vs. Virginia, Jan. 14, 1987 (6 of 7)

.833 vs. NC State, Jan. 5, 1994 (5 of 6)

.750 vs. Georgia Tech, Mar. 10, 1989 (6 of 8)

.750 vs. Florida State, Jan. 24, 1996 (6 of 8)

#### Most Rebounds

73 vs. Tulane, Dec. 10, 1964

#### Most Offensive Rebounds

32 vs. Pittsburgh, Dec. 20, 1993

#### Most Defensive Rebounds

47 vs. Loyola Marymount, Mar. 19, 1988

#### **Most Assists**

41 vs. Manhattan, Dec. 27, 1985 (Tied NCAA Record)

#### Most Blocked Shots

18 vs. Stanford, Dec. 20, 1985 (ACC Record)

#### **Most Turnovers**

34 vs. NC State, Feb. 15, 1966

#### **Fewest Turnovers**

2 vs. Fairfield, March 13, 1997

#### Most Turnovers by an Opponent

40 by Tulane, Feb. 14, 1976

#### Most Personal Fouls

38 vs. NC State, Jan. 19, 1954

#### **Most Overtimes**

4 vs. Tulane, Feb. 14, 1976 (113-106) (Ties ACC Record)

3 vs. Michigan State, Mar. 22, 1957 (74-70)

3 vs. Kansas, Mar. 23, 1957 (54-53)

3 vs. Duke, Mar. 2, 1968 (86-87) 3 vs. Tulane, Nov. 30, 1982 (70-68)

3 vs. Wake Forest, Dec. 20, 2003 (114-119)



Carolina hit 14 three-pointers vs. Virginia on Jan. 29, 2005.





## History & Record Book SCORING

#### SINGLE-GAME

MOST P	OINTS SCORED	
49	Bob Lewis vs. Florida State, Dec. 16, 1965	(tied #10 in ACC history)
48	Billy Cunningham vs. Tulane, Dec. 10, 1964	(tied #13 in ACC history)
47	Lennie Rosenbluth vs. Furman, Dec. 3, 1956	(#16 in ACC history)
45	George Glamack vs. Clemson, Feb. 10, 1941	
45	Lennie Rosenbluth at Clemson, Jan. 14, 1956	
45	Lennie Rosenbluth vs. William & Mary, Feb. 7,	1956
45	Lennie Rosenbluth vs. Clemson, March 7, 195	7, in Raleigh
43	Bob Lewis vs. Richmond, Dec. 8, 1965	

Charles Scott vs. Wake Forest, Jan. 17, 1970
Shammond Williams at Georgia Tech, Feb. 8, 1998
Charles Scott vs. Virginia, March 5, 1970, in Charlotte
Kenny Smith at Clemson, Jan. 28, 1987

40 Lennie Rosenbluth at Duke, March 1, 1957
40 Billy Cunningham vs. Maryland, Jan. 13, 1964
40 Charles Scott vs. Duke, March 8, 1969, in Charlotte
40 Tyler Hansbrough vs. Georgia Tech, Feb. 15, 2006

MOST POINTS SCORED IN AN ACC REGULAR-SEASON GAME

45 Lennie Rosenbluth at Clemson, Jan. 14, 1956

MOST POINTS SCORED IN AN ACC TOURNAMENT GAME

45 Lennie Rosenbluth vs. Clemson, quarterfinal, March 7, 1957, in Raleigh (ACC Record)

MOST POINTS SCORED IN AN ACC CHAMPIONSHIP GAME

40 Charles Scott vs. Duke, March 8, 1969, in Charlotte (ACC Record)

MOST POINTS SCORED IN AN NCAA TOURNAMENT GAME

39 Lennie Rosenbluth vs. Canisius, March 15, 1957, East Regional semifinal in Philadelphia

39 Al Wood vs. Virginia, March 28, 1981, NCAA semifinal in Philadelphia

MOST POINTS SCORED IN AN NCAA CHAMPIONSHIP GAME

28 James Worthy vs. Georgetown, March 29, 1982, in New Orleans

MOST POINTS SCORED IN THE SMITH CENTER

40 Tyler Hansbrough vs. Georgia Tech, Feb. 15, 2006

MOST POINTS SCORED BY A FRESHMAN

40 Tyler Hansbrough vs. Georgia Tech, Feb. 15, 2006 31 Walter Davis vs. Duke, March 2, 1974

31 Mike O'Koren vs. UNLV, March 26, 1977, NCAA Final Four in Atlanta

J.R. Reid vs. NC State, Jan. 18, 1987
 J.R. Reid vs. Notre Dame, NCAA East Regional semifinal in East

J.R. Reid VS. NOI

Rutherford, N.J.

31 Antawn Jamison at Maryland, Jan. 6, 1996

#### SEASON

#### MOST POINTS SCORED (600 points or more)

895	Lennie Rosenbluth, 1956-57	(#6 in ACC history)
822	2 Antawn Jamison, 1997-98	(#10 in ACC history)
740	Bob Lewis, 1965-66	
731	Charles Scott, 1969-70	

721 Michael Jordan, 1982-83 Larry Miller, 1967-68 717 714 Charles Scott, 1968-69 707 Hubert Davis, 1991-92 700 Larry Miller, 1966-67 690 Joseph Forte, 2000-01 687 Brad Daugherty, 1985-86 Al Wood, 1980-81 669 Antawn Jamison, 1996-97 668 652 Jerry Stackhouse, 1994-95 Sean May, 2004-05 647 Shammond Williams, 1997-98 637 625 Phil Ford, 1977-78 623 Brad Daugherty, 1984-85 Billy Cunningham, 1963-64 623 617 Phil Ford, 1976-77 Lennie Rosenbluth, 1955-56 614 Billy Cunningham, 1964-65 609

#### HIGHEST SCORING AVERAGE (20.0 points or more per game)

3.0	Lennie Rosenbluth, 1956-57	(#7 in ACC history)
7.4	Bob Lewis, 1965-66	(#10 in ACC history)
7.1	Charles Scott, 1969-70	
3.7	Lennie Rosenbluth, 1955-56	
6.6	Billy Cunningham, 1963-64	
5.5	Lennie Rosenbluth, 1954-55	70 00 - +
5.4	Billy Cunningham, 1964-65	
١ ١	Vork Larges 1960-61	100 mm 10

23 1 22.7 Billy Cunningham, 1962-63 22.4 Larry Miller, 1967-68 22.3 Charles Scott, 1968-69 22.2 Antawn Jamison, 1997-98 Larry Miller, 1966-67 21.9 21.4 Hubert Davis, 1991-92 Pete Brennan, 1957-58 21.3 21.0 Bob Lewis, 1964-65 Joseph Forte, 2000-01 20.9 Larry Miller, 1965-66 20.9 20.8 Phil Ford, 1977-78

20.4 Doug Moe, 1960-61
 20.2 Brad Daugherty, 1985-86
 20.0 Michael Jordan, 1982-83

20.0 Rashad McCants, 2003-04



Lennie Rosenbluth, 1954-57

MOST POINTS IN A SEASON (by class)

Senior 895 by Lennie Rosenbluth, 1956-57
Junior 822 by Antawn Jamison, 1997-98
Sophomore 721 by Michael Jordan, 1982-83
Freshman 600 by Joseph Forte, 1999-00

#### HIGHEST SCORING AVERAGE IN A SEASON (by class)

Senior28.0 by Lennie Rosenbluth, 1956-57Junior27.4 by Bob Lewis, 1965-66Sophomore25.5 by Lennie Rosenbluth, 1954-55Freshman18.9 by Tyler Hansbrough, 2005-06

#### MOST POINTS BY TWO PLAYERS (same season)

1,459 Antawn Jamison (822) and Shammond Williams (637), 1997-98
1,414 Antawn Jamison (822) and Vince Carter (592), 1997-98
1,366 Lennie Rosenbluth (895) and Pete Brennan (471), 1956-57
1,314 Michael Jordan (721) and Sam Perkins (593), 1982-83
1,306 Lennie Rosenbluth (895) and Tommy Kearns (411), 1956-57
1,305 Bob Lewis (740) and Larry Miller (565), 1965-66
1,291 Charles Scott (714) and Bill Bunting (577), 1968-69
1,291 Larry Miller (700) and Bob Lewis (591), 1966-67

#### MOST POINTS BY THREE PLAYERS (same season)

2,051 Antawn Jamison (822), Shammond Williams (637) and Vince Carter (592), 1997-98

 Lennie Rosenbluth (895), Pete Brennan (471) and Tommy Kearns (411), 1956-57

1,768 Larry Miller (717), Charles Scott (562) and Rusty Clark (489), 1967-68

1,744 Jerry Stackhouse (652), Rasheed Wallace (566) and Donald Williams (526), 1994-95

1,738 Larry Miller (700), Bob Lewis (591) and Rusty Clark (447), 1966-67

#### HIGHEST SCORING AVERAGE BY TWO PLAYERS (same season)

48.3 Bob Lewis (27.4) and Larry Miller (20.9), 1965-66
46.4 Billy Cunningham (25.4) and Bob Lewis (21.0), 1964-65
43.5 York Larese (23.1) and Doug Moe (20.4), 1960-61
42.7 Lennie Rosenbluth (28.0) and Pete Brennan (14.7), 1956-57
41.1 Charles Scott (27.1) and Dennis Wuycik (14.0), 1969-70

#### HIGHEST SCORING AVERAGE BY THREE PLAYERS (same season)

58.1 Bob Lewis (27.4), Larry Miller (20.9) and Tom Gauntlett (9.8), 1965-66
55.8 Larry Miller (22.4), Charles Scott (17.6) and Rusty Clark (15.8), 1967-68
55.5 Larry Beauphlyth (38.0), Pate Brannan (14.7) and Tommy Koarra (13.8)

55.5 Lennie Rosenbluth (28.0), Pete Brennan (14.7) and Tommy Kearns (12.8), 1956-57

55.1 Billy Cunningham (25.4), Bob Lewis (21.0) and Ray Respess (8.7), 1964-65

55.1 York Larese (23.1), Doug Moe (20.4) and Jim Hudock (11.6), 1960-61

#### SIX PLAYERS IN DOUBLE FIGURES (same season)

1988-89 J.R. Reid (15.9), Kevin Madden (14.6), Steve Bucknall (13.1), Jeff Lebo (12.2), Rick Fox (11.5) and Scott Williams (11.4)

#### FIVE PLAYERS IN DOUBLE FIGURES (same season)

2004-05 Sean May (17.5), Rashad McCants (16.0), Jawad Williams (13.1), Raymond Felton (12.9) and Marvin Williams (11.3)

Michael Jordan, 1983-84

Robert McAdoo, 1971-72

Joseph Forte, 1999-00

Eric Montross, 1992-93

607

604

600

600

## SCORING



1994-95	Jerry Stackhouse (19.2), Rasheed Wallace (16.6), Donald Williams
	(15.5), Jeff McInnis (12.4) and Dante Calabria (10.5)
1986-87	Kenny Smith (16.9), Joe Wolf (15.2), J.R. Reid (14.7), Jeff Lebo (13.5)
	and Dave Popson (10.0)
1971-72	Robert McAdoo (19.5), Dennis Wuycik (18.0), George Karl (11.0), Bill
	Chamberlain (10.9) and Bobby Jones (10.2)
1958-59	York Larese (15.1) Lee Shaffer (13.2) Doug Moe (12.6) Harvey Salz

#### **CAREER**

(11.9) and Dick Kepley (10.6)

Rk.	POINTS SCORED (1,000 points of Name (Years Played)		Total Points
1.	Phil Ford (1974-78)	(#10 in ACC history)	2,290
2.	Sam Perkins (1980-84)	(#20 in ACC history)	2,145
3.	Lennie Rosenbluth (1954-57)	(,	2,045
4.	Al Wood (1977-81)		2,015
5.	Charles Scott (1967-70)		2,007
6.	Larry Miller (1965-68)		1,982
7.	Antawn Jamison (1995-98)		1,974
8.	Brad Daugherty (1982-86)		1,912
9.	Walter Davis (1973-77)		1,863
10.	Bob Lewis (1964-67)		1,836
11.	Michael Jordan (1981-84)		1,788
12.	Mike O'Koren (1976-80)		1,765
13.	George Lynch (1989-93)		1,747
14.	Rashad McCants (2002-05)		1,721
15.	Billy Cunningham (1962-65)		1,709
16.	Rick Fox (1987-91)		1,703
17.	Kenny Smith (1983-87)		1,636
18.	Eric Montross (1990-94)		1,627
19.	Jawad Williams (2001-05)		1,626
20.	Hubert Davis (1988-92)		1,615
21.	Mitch Kupchak (1972-76)		1,611
22.	Jeff Lebo (1985-89)		1,567
23.	J.R. Reid (1986-89)		1,552
24.	Scott Williams (1986-90)		1,508
25.	Donald Williams (1991-95)		1,492
26.	Dennis Wuycik (1969-72)		1,469
27.	Jason Capel (1998-2002)		1,447
28.	Shammond Williams (1994-98)		1,445
29.	Brendan Haywood (1998-2001)		1,411
30.	Kris Lang (1998-2002)		1,392
31.	Rusty Clark (1966-69)		1,339
32.	Pete Brennan (1955-58)		1,332
33.	Al Lifson (1952-55)		1,322
34.	Kevin Madden (1985-90)		1,296
35.	George Karl (1970-73)		1,293
36.	Joseph Forte (1999-01)		1,290
37.	York Larese (1958-61)		1,287
38.	Vince Carter (1995-98)		1,267
39.	Bobby Jones (1971-74)		1,264
40.	Ed Cota (1996-2000)		1,261
41.	Raymond Felton (2002-05)		1,260
42.	Ademola Okulaja (1995-99)		1,254
43.	Joe Wolf (1983-87)		1,231
44.	James Worthy (1979-82)		1,219
45.	Sean May (2002-05)		1,213
46.	Jerry Vayda (1952-56)		1,187
47.	Matt Doherty (1980-84)		1,165
48.	Pete Chilcutt (1987-91)		1,150
49.	Jeff McInnis (1993-96)		1,128
50.	Brian Reese (1990-94)		1,113
51.	Dante Calabria (1992-96)		1,098
52.	Jerry Stackhouse (1993-95)		1,080
53.	Bill Bunting (1966-69)		1,069
54.	Lee Shaffer (1957-60)		1,053
55.	Lee Dedmon (1968-71)		1,019
56.	John "Hook" Dillon (1944-48)		1,021
57.	Tommy LaGarde (1973-77)		1,007

#### HIGHEST SCORING AVERAGE (20.0 points per game or more)

26.9	Lennie Rosenbluth, 1954-57	(#3 in ACC history)
24.8	Billy Cunningham, 1962-65	(#9 in ACC history)
22.1	Bob Lewis, 1964-67	(#14 in ACC history)
22.1	Charles Scott, 1967-70	(#15 in ACC history)
21.8	Larry Miller, 1965-68	(#18 in ACC history)

#### **MISCELLANEOUS**

#### MOST GAMES SCORING IN DOUBLE FIGURES (in a season)

36 Eric Montross, 1992-9336 Antawn Jamison, 1997-98

#### MOST GAMES SCORING IN DOUBLE FIGURES (in a career)

118 Sam Perkins, 1980-84

#### MOST CONSECUTIVE GAMES SCORING IN DOUBLE FIGURES

64 Larry Miller (all 32 games in both 1966-67 and 1967-68)
 52 Charles Scott (last 10 games in 1967-68, all 32 games in 1968-69 and first 10 games in 1969-70)

#### MOST POINTS IN A SEASON BY A FRESHMAN

600	Joseph Forte, 1999-2000
594	Rashad McCants, 2002-03
587	Tyler Hansbrough, 2005-06
550	Sam Perkins, 1980-81
528	J.R. Reid, 1986-87

#### **HIGHEST SCORING AVERAGE AS A FRESHMAN**

18.9	Tyler Hansbrough, 2005-06
17.0	Rashad McCants, 2002-03
16.7	Joseph Forte, 1999-2000
16.4	Phil Ford, 1974-75
15.1	Antawn Jamison, 1995-96

#### MOST POINTS IN FIRST GAME AS A FRESHMAN

Rashad McCants vs. Penn State in Preseason NIT, Nov. 18, 2002, in Chapel Hill

#### MOST DOUBLE-FIGURE GAMES TO START A FRESHMAN SEASON

20 Rashad McCants, 2002-03

#### **DOUBLE-DOUBLES**

MOST TIMES SCORING AND REBOUNDING IN DOUBLE FIGURES (same game)
Season 22 Billy Cunningham, 1963–64

Season22Billy Cunningham, 1963–64Career60Billy Cunningham, 1962–65

#### AVERAGED A DOUBLE-DOUBLE (in the same season)

AVERAGED A DOUBLE-DOUBLE	E (in the same season)
Sean May	17.5 points & 10.7 rebounds, 2004-05
Antawn Jamison	22.2 points & 10.5 rebounds, 1997-98
Mitch Kupchak	17.6 points & 11.3 rebounds, 1975-76
Mitch Kupchak	18.5 points & 10.8 rebounds, 1974-75
Bobby Jones	15.0 points & 10.5 rebounds, 1972-73
Robert McAdoo	19.5 points & 10.1 rebounds, 1971-72
Rusty Clark	15.8 points & 11.0 rebounds, 1967-68
Rusty Clark	13.9 points & 10.3 rebounds, 1966-67
Larry Miller	20.9 points & 10.3 rebounds, 1965-66
Billy Cunningham	25.4 points & 14.3 rebounds, 1964-65
Billy Cunningham	26.0 points & 15.8 rebounds, 1963-64
Billy Cunningham	22.7 points & 16.1 rebounds, 1962-63
Jim Hudock	14.9 points & 10.1 rebounds, 1961-62
Doug Moe	20.4 points & 14.0 rebounds, 1960-61
Lee Shaffer	18.2 points & 11.2 rebounds, 1959-60
Doug Moe	16.8 points & 11.3 rebounds, 1959-60
Pete Brennan	21.3 points & 11.7 rebounds, 1957-58
Pete Brennan	14.7 points & 10.4 rebounds, 1956-57
Lennie Rosenbluth	26.7 points & 11.5 rebounds, 1955-56
Lennie Rosenbluth	25.5 points & 11.7 rebounds, 1954-55

#### AVERAGED A DOUBLE-DOUBLE (in a career)

Sean May	15.8 points & 10.0 rebounds, 2002-05
Robert McAdoo	19.5 points & 10.1 rebounds, 1971-72
Rusty Clark	14.7 points & 10.2 rebounds, 1966-69
Billy Cunningham	24.8 points & 15.4 rebounds, 1962-65
Doug Moe	16.5 points & 10.6 rebounds, 1958-61
Pete Brennan	16.4 points & 10.5 rebounds, 1955-58
Lennie Rosenbluth	26.9 points & 10.4 rebounds, 1954-57



### **History & Record Book** FIELD GOALS

#### FIELD GOALS MADE

#### **MOST FIELD GOALS MADE IN A GAME**

Billy Cunningham vs. Tulane, Dec. 10, 1964 21 20 Lennie Rosenbluth vs. Furman, Dec. 4, 1956

#### MOST FIELD GOALS MADE IN AN ACC TOURNAMENT GAME

Lennie Rosenbluth vs. Clemson, quarterfinal, March 7, 1957, in Raleigh (ACC Record)

#### MOST FIELD GOALS MADE IN AN NCAA TOURNAMENT GAME

Charles Scott vs. Drake, NCAA 3rd place, March 22, 1969, in Louisville, Ky.

(#8 in ACC history)

(#10 in ACC history)

#### MOST FIELD GOALS MADE IN THE SMITH CENTER

Antawn Jamison vs. Marvland, Feb. 14, 1998

#### MOST FIELD GOALS MADE IN A SEASON

Antawn Jamison, 1997-98 305 Lennie Rosenbluth, 1956-57 Charles Scott, 1968-69 290 Brad Daugherty, 1985-86 284 Michael Jordan, 1982-83 282

281 Charles Scott, 1969-70 278 Larry Miller, 1966-67 274 Al Wood, 1980-81

Antawn Jamison, 1996-97 270 268 Larry Miller, 1967-68

#### MOST FIELD GOALS MADE IN A CAREER

Phil Ford, 1974-78 Al Wood, 1977-81 825 805 Charles Scott, 1967-70 787 Antawn Jamison, 1995-98 786 Sam Perkins, 1980-84 Larry Miller, 1965-68 765 760 Brad Daugherty, 1982-86 Walter Davis, 1973-77 754 Lennie Rosenbluth, 1954-57 721 720 Michael Jordan, 1981-84

#### MOST CONSECUTIVE FIELD GOALS MADE

Brad Daugherty (first 16 attempts in 1985–86 vs. UCLA and Iona)

#### MOST CONSECUTIVE FIELD GOALS MADE IN A GAME

Brad Daugherty vs. UCLA, Nov. 24, 1985 Scott Williams vs. Virginia, Jan. 13, 1990 12

#### FIELD GOALS ATTEMPTED

#### MOST FIELD GOALS ATTEMPTED IN A SEASON

631 Lennie Rosenbluth, 1956-57 611 Charles Scott, 1969-70 Charles Scott, 1968-69 577 Joseph Forte, 2000-01 558 553 Larry Miller, 1966-67 546 Antawn Jamison, 1997-98 545 Larry Miller, 1967-68 Michael Jordan, 1982-83 527 526 Billy Cunningham, 1963-64

#### MOST FIELD GOALS ATTEMPTED IN A CAREER

1,678 Charles Scott, 1967-70 1,640 Phil Ford, 1974-78 1,571 Lennie Rosenbluth, 1954-57 1,498 Larry Miller, 1965-68

Al Wood, 1980-81

1,474 Al Wood, 1977-81 1,420 Walter Davis, 1973-77 1,387 Billy Cunningham, 1962-65

1,369 George Lynch, 1989-93 1,364 Antawn Jamison, 1995-98

1,364 Sam Perkins, 1980-84



Larry Miller made the sixth-most field goals in Carolina history.

#### FIELD GOAL PERCENTAGE

#### HIGHEST FIELD GOAL PERCENTAGE IN A GAME (Min. 10 made)

\*1.000 Brad Daugherty vs. UCLA, Nov. 24, 1985 (13 of 13) 1.000 Scott Williams vs. Virginia, Jan. 13, 1990 (12 of 12)

1.000 Jeff McInnis vs. Cincinnati, Dec. 3, 1994, in Charlotte (10 of 10) (\*ACC Record, Most FGs Made in a Perfect Game)

#### HIGHEST FIELD GOAL PERCENTAGE IN A SEASON

(ACC Record) Brendan Haywood, 1999-2000 (191 of 274) .668 Bobby Jones, 1971-72 (127 of 190) (#3 in ACC History) Rasheed Wallace, 1994-95 (238 of 364) (#6 in ACC History) .648 Brad Daugherty, 1985-86 (284 of 438) (#8 in ACC History) Brendan Haywood, 1998-99 (160 of 247) .648 Mike O'Koren, 1977-78 (173 of 269) 643

(ACC Freshman Record)

.626 Sam Perkins, 1980-81 (199 of 318) .625 Brad Daugherty, 1984-85 (238 of 381)

Antawn Jamison, 1995-96 (201 of 322) .624 Eric Montross, 1992-93 (222 of 361)

23.

24.

25

Charlie Shaffer (1961-64)

James Worthy (1979-82)

Bill Chamberlain (1969-72)

#### HIGHEST FIELD GOAL PERCENTAGE IN A CAREER

		THOREST FIELD GOAL FERGLATAGE IN A CARLER						
Rk.	Name (Years Played)	Mad		Pct.				
1.	Brendan Haywood (1997-01)	541	849	.637	(#1 in ACC history)			
2.	Rasheed Wallace (1993-95)	377	594	.635	(#2 in ACC history)			
3.	Brad Daugherty (1982-86)	760	1,226	.620	(#4 in ACC history)			
4.	Bobby Jones (1971-74)	522	859	.608	(#8 in ACC history)			
5.	J.R. Reid (1986-89)	584	972	.601	(#10 in ACC history)			
6.	Warren Martin (1981-86)	256	431	.594				
7.	Dennis Wuycik (1969-72)	519	880	.590	(#15 in ACC history)			
8.	Mitch Kupchak (1972-76)	651	1,110	.589	(#19 in ACC history)			
9.	Eric Montross (1990-94)	626	1,070	.585	(#20 in ACC history)			
10.	Tommy LaGarde (1973-77)	367	630	.583				
11.	Kevin Madden (1985-90)	519	893	.581	(#22 in ACC history)			
12.	Antawn Jamison (1995-98)	787	1,364	.577				
13.	Sam Perkins (1980-84)	786	1,364	.576				
14.	Mike O'Koren (1976-80)	643	1,124	.572				
15.	Tyler Hansbrough (2005-)	199	349	.570				
16.	Dave Chadwick (1968-71)	179	315	.568				
17.	Curtis Hunter (1982-87)	201	357	.563				
18.	Al Wood (1977-81)	825	1,474	.560				
19.	John Virgil (1976-80)	233	419	.556				
20.	Scott Williams (1986-90)	595	1,080	.551				
21.	Joe Wolf (1983-87)	511	928	.551				
22.	Vince Carter (1995-98)	481	880	547				

221

485

389

.544

.541

.540

406

896

720

## THREE-POINT FIELD GOALS

(#21 in ACC history)

(tied #23 in ACC history)



#### THREE-POINT FIELD GOALS MADE

#### **MOST THREE-POINTERS IN A GAME**

- Hubert Davis at Florida State, Feb. 27, 1992 8
- Dante Calabria vs. Florida State, Jan. 25, 1995
- 8 Jeff McInnis at Clemson, Feb. 14, 1996
- 8 Shammond Williams at Georgia Tech, Feb. 8, 1998
- Raymond Felton at NC State, Jan. 26, 2003 8
- 8 Rashad McCants vs. Clemson, March 2, 2004
- Jeff Lebo at Richmond, Nov. 28, 1987
- Hubert Davis vs. Florida State, Dec. 15, 1991

#### MOST THREE-POINTERS IN AN ACC REGULAR-SEASON GAME

- Hubert Davis at Florida State, Feb. 27, 1992
- Dante Calabria vs. Florida State, Jan. 25, 1995 8
- 8 Jeff McInnis at Clemson, Feb. 14, 1996
- Shammond Williams at Georgia Tech, Feb. 8, 1998 8
- Raymond Felton at NC State, Jan. 26, 2003 8
- Rashad McCants vs. Clemson, March 2, 2004 8

#### MOST THREE-POINTERS IN AN ACC TOURNAMENT GAME

Jason Capel vs. Clemson, quarterfinal, March 9, 2001, in Atlanta

MOST THREE-POINTERS IN AN NCAA TOURNAMENT GAME

Shammond Williams vs. UNC Charlotte, East Regional 2nd round, March 14, 1998, in Hartford, Conn.

#### MOST THREE-POINTERS IN AN NCAA CHAMPIONSHIP GAME

Donald Williams vs. Michigan, April 5, 1993, in New Orleans

#### MOST THREE-POINTERS IN THE SMITH CENTER

- Dante Calabria vs. Florida State, Jan. 25, 1995
- Rashad McCants vs. Clemson, March 2, 2004

#### MOST CONSECUTIVE GAMES WITH A THREE-POINTER MADE

- Rashad McCants (last 19 games in 2003-04 and first 15 in 2004-05)
- Shammond Williams (last 27 games in 1996-97 and first seven in 34
- Hubert Davis (last 21 games in 1990-91 and first 13 in 1991-92)
- 28 Kenny Smith (first 28 games in 1986-87)

#### MOST CONSECUTIVE THREE-POINTERS MADE

Raymond Felton, 2004-05

## MOST THREE-POINTERS IN A SEASON 95 Shammond Williams, 1996-97

- 87 Kenny Smith, 1986-87
- 87 Donald Williams, 1994-95
- 86 Shammond Williams, 1997-98
- 85 Hubert Davis 1991-92
- 83 Donald Williams, 1992-93
- Jeff Lebo, 1987-88 78
- Rashad McCants, 2003-04 78
- 77 Dante Calabria, 1995-96
- 72 Rashad McCants, 2002-03

#### **MOST THREE-POINTERS IN A CAREER**

- 233 Shammond Williams, 1994-98 (tied #23 in ACC history)
- 221 Donald Williams, 1991-95
- Rashad McCants, 2002-05 221
- 211 Jeff Lebo, 1985-89 Hubert Davis, 1988-92 197
- 193 Dante Calabria, 1992-96
- 183 Melvin Scott, 2001-05
- 174 Raymond Felton, 2002-05
- Jason Capel, 1998-02 164
- 153 Rick Fox. 1987-91

#### THREE-POINT FIELD GOALS ATTEMPTED

#### **MOST THREE-POINTERS ATTEMPTED IN A GAME**

- Shammond Williams vs. Maryland, Jan. 8, 1997 14
- 14 Kenny Smith vs. SMU, Dec. 30, 1986
- 14 Jeff Lebo vs. Temple, Feb. 21, 1988
- 14 Jeff Lebo vs. Iowa, Jan. 7, 1989
- Rick Fox vs. NC State, Feb. 6, 1991 14
- 14 Rashad McCants at Florida State, Jan. 22, 2004



Hubert Davis ranks fourth in ACC history in career three-point field goal percentage.

#### **MOST THREE-POINTERS ATTEMPTED IN A SEASON**

- Shammond Williams, 1996-97
- Donald Williams, 1994-95 218 Shammond Williams, 1997-98 215
- 213 Kenny Smith, 1986-87
- 199 Donald Williams, 1992-93
- 198 Hubert Davis, 1991-92
- Rick Fox, 1990-91 196 195 Dante Calabria, 1995-96
- Raymond Felton, 2002-03 193
- 191 Rashad McCants, 2003-04

#### MOST THREE-POINTERS ATTEMPTED IN A CAREER

- 578 Shammond Williams, 1994-98
- Donald Wiilliams, 1991-95 572
- Rashad McCants, 2002-05 533
- 498 Melvin Scott, 2001-05 493 Jeff Lebo, 1985-89
- 469 Dante Calabria, 1992-96
- Raymond Felton, 2002-05 464
- 453 Hubert Davis, 1988-92
- 437 Jason Capel, 1998-02
- 394 Rick Fox, 1987-91

#### THREE-POINT FIELD GOAL PERCENTAGE

#### HIGHEST THREE-POINT FIELD GOAL PCT. IN A GAME (Min. 5 made)

- Hubert Davis at Alabama, Nov. 30, 1989 (5 of 5)
- Hubert Davis vs. Eastern Michigan, March 22, 1991, in East Rutherford, 1.000
- .857 Jim Braddock vs. Rutgers, Jan. 5, 1983 (6 of 7), in Greensboro
- .857 Michael Jordan vs. Georgia Tech, Jan. 29, 1983 (6 of 7), in Greensboro
- .857 Dante Calabria vs. VMI, Dec. 17, 1994 (6 of 7)

#### ST THREE-POINT FIELD GOAL PCT. IN A SEASON (Min. 50 made) HIGHE

- Dante Calabria, 1994–95 (66 of 133) .496.489
- Hubert Davis, 1990-91 (64 of 131)
- .464 Jeff Lebo, 1987-88 (78 of 168)
- Jim Braddock, 1982-83 (43 of 93) .462
- Jeff Lebo, 1986-87 (67 of 149) .450
- .447 Michael Jordan, 1982-83 (34 of 76)
- 441 Wes Miller, 2005-06 (64 of 145)
- .440 Raymond Felton, 2004-05 (70 of 159)
- .438 Rick Fox, 1989-90 (70 of 160) .431
  - Ademola Okulaja, 1998-99 (59 of 137)

#### HIGHEST THREE-POINT FIELD GOAL PCT. IN A CAREER (Min. 100 made) (#4 in ACC history)

- Hubert Davis, 1988-92 (197 of 453) .435
- .428 Jeff Lebo, 1985-89 (211 of 493) Rashad McCants, 2002-05 (221 of 533) .415
- .412 Dante Calabria, 1992-96 (193 of 469)
- Shammond Williams, 1994-98 (233 of 578) 403
- Jeff McInnis, 1993-96 (138 of 348) .397
- Rick Fox, 1987-91 (153 of 394) .388
- .386 Donald Williams, 1991-95 (221 of 572)
- Jason Capel, 1998-02 (164 of 437) .375
  - Raymond Felton, 2002-05 (174 of 464)

(#6 in ACC history)

(#13 in ACC history)

(#16 in ACC history)

(#22 in ACC history)



#### **History & Record Book** REE THROWS

#### FREE THROWS MADE

#### MOST FREE THROWS MADE IN A GAME

York Larese vs. Duke, Dec. 29, 1959, in Raleigh (Ties ACC Record)

#### MOST FREE THROWS MADE IN AN ACC TOURNAMENT GAME

Charles Scott vs. Virginia, quarterfinal, March 5, 1970, (ACC Record) in Charlotte

#### MOST FREE THROWS MADE IN AN NCAA TOURNAMENT GAME

Tommy Kearns vs. Syracuse, East final, March 16, 1957, in Philadelphia

#### MOST FREE THROWS MADE IN THE SMITH CENTER

- Tyler Hansbrough vs. NC State, Jan. 7, 2006 Tyler Hansbrough vs. Georgia Tech, Feb. 15, 2006 14 13 Jawad Williams vs. Maryland, Feb. 15, 2004
- 13 Tyler Hansbrough vs. Miami, Jan. 14, 2006

#### MOST CONSECUTIVE FREE THROWS MADE

Jeff Lebo (from Jan. 3 to March 12, 1989)

#### **MOST FREE THROWS MADE IN A SEASON**

Lennie Rosenbluth, 1956-57 (#2 in ACC history) 285 222 Bob Lewis, 1965-66 (#9 in ACC history) 214 Pete Brennan, 1957-58 Sean May, 2004-05 191 Lennie Rosenbluth, 1954-55 189 Tyler Hansbrough, 2005-06

Pete Brennan, 1956-57 185 185 Jerry Stackhouse, 1994-95

187

181

397

228

Antawn Jamison, 1997-98 184 181 Dennis Wuycik, 1971-72 Larry Miller, 1967-68

#### FREE THROWS MADE IN A CAREER

**MOST** 603 Lennie Rosenbluth, 1954-57 561 Sam Perkins, 1980-84 560 Phil Ford, 1974-78 Bob Lewis, 1964-67 512 Pete Brennan, 1955-58 506 479 Mike O'Koren, 1976-80 Larry Miller, 1965-68 452 431 Dennis Wuycik, 1969-72 Charles Scott, 1967-70 397

in Charlotte

FREE THROWS ATTEMPTED

#### MOST FREE THROWS ATTEMPTED IN A GAME

Billy Cunningham, 1962-65

Lennie Rosenbluth at Clemson, Jan. 14, 1956 24 24 Billy Cunningham vs. Maryland, Jan. 13, 1964

#### MOST FREE THROWS ATTEMPTED IN AN ACC TOURNAMENT GAME Charlie Scott vs. Virginia (made 17), quarterfinal, March 5, 1970,

MOST FREE THROWS ATTEMPTED IN AN NCAA TOURNAMENT GAME

#### 19

Tommy Kearns vs. Syracuse, East Regional final, March 16, 1957, in Philadelphia

#### MOST FREE THROWS ATTEMPTED IN A SEASON

376 Lennie Rosenbluth, 1956-57 291 Pete Brennan, 1957-58 276 Antawn Jamison, 1997-98 274 Bob Lewis, 1965-66 Pete Brennan, 1956-57 262 260 Jerry Stackhouse, 1994-95 256 Larry Miller, 1967-68 253 Tyler Hansbrough, 2005-06 252 Sean May, 2004-05 Billy Cunningham, 1963-64 249 Eric Montross, 1992-93

#### MOST FREE THROWS ATTEMPTED IN A CAREER

815 Lennie Rosenbluth, 1954-57 Pete Brennan, 1955-58 715 705 Sam Perkins, 1980-84 Phil Ford, 1974-78 693 Larry Miller, 1965-68



Shammond Williams holds school records in free throw percentage in a season and a career.

660 Mike O'Koren, 1976-80 660 Bob Lewis, 1964-67 635 Antawn Jamison, 1995-98 Billy Cunningham, 1962-65 633 Eric Montross, 1990-94 601

#### FREE THROW PERCENTAGE

#### HIGHEST FREE THROW PERCENTAGE IN A GAME (Min. 15 made)

York Larese vs. Duke, Dec. 29, 1959 (21 of 21), in Raleigh (ACC Record) Phil Ford at NC State, Feb. 24, 1976 (16 of 16)

#### HIGHEST FREE THROW PERCENTAGE IN A SEASON (Min. 75 made)

Shammond Williams, 1997-98 (133 of 146) (#5 in ACC History) 911 Jeff Lebo, 1987-88 (86 of 98) .878 Steve Hale, 1984-85 (85 of 97) .876 .871 Darrell Elston, 1973-74 (81 of 93) .868 York Larese, 1959-60 (131 of 151) Kenny Smith, 1984-85 (98 of 114) .860 Dennis Wuycik, 1970-71 (169 of 197) .858

.856 Sam Perkins, 1983-84 (155 of 181) .854 Jason Capel, 1998-99 (76 of 89)

.853 Joseph Forte, 2000-01 (133 of 156) .853 Phil Ford, 1976-77 (157 of 184)

#### HIGHEST FREE THROW PERCENTAGE IN A CAREER (Min. 100 made)

Rk.	Name (Years Played)	Made	Att.	Pct.	•
1.	Shammond Williams (1994-98)	292	344	.849	(#13 in ACC history)
2.	Marvin Williams (2004-05)	138	163	.847	
3.	Jeff Lebo (1985-89)	308	367	.839	(#16 in ACC history)
4.	Jim Braddock (1979-83)	106	127	.835	
5.	Dennis Wuycik (1969-72)	431	517	.834	(#21 in ACC history)
6.	Darrell Elston (1971-74)	125	150	.833	
7.	Ed Stahl (1972-75)	124	149	.832	
8.	Ranzino Smith (1984-88)	136	165	.824	
9.	Jason Capel (1998-02)	377	458	.823	(#25 in ACC history)
	Kenny Smith (1983-87)	293	356	.823	
11.	Hubert Davis (1989-92)	304	371	.819	
12.	Steve Hale (1982-86)	230	283	.813	
13.	Joseph Forte (1999-01)	221	273	.810	
14.	Phil Ford (1974-78)	560	693	.808	
15.	York Larese (1958-61)	351	441	.796	
16.	Sam Perkins (1980-84)	561	705	.796	
17.	Larry Brown (1960-63)	221	282	.784	
18.	Tony Radovich (1952-56)	216	276	.783	
19.	Ray Respess (1962-65)	110	141	.780	
20.	George Karl (1970-73)	305	391	.780	
21.	Bob Lewis (1964-67)	512	660	.776	
22.	Pat Sullivan (1990-95)	120	155	.774	
23.	Walter Davis (1973-77)	355	459	.773	
24.	Lee Shaffer (1957-60)	253	330	.767	
25.	Joe Wolf (1983-87)	186	243	.765	

## REBOUNDS



#### SINGLE-GAME

MOST REBOUNDS IN A GAME						
30	Rusty Clark vs. Maryland, Feb. 21, 1968	(#4 in ACC history)				
28	Billy Cunningham vs. Maryland, Jan. 13, 1964	(#7 in ACC history)				
27	Billy Cunningham vs. Clemson, Feb. 16, 1963	(#10 in ACC history)				
25	Lennie Rosenbluth vs. South Carolina, Dec. 9,	1954 (#12 in ACC history)				
25	Lennie Rosenbluth vs. Virginia, Jan. 11, 1955	(#12 in ACC history)				
25	Billy Cunningham vs. Tulane, Dec. 10, 1964	(#12 in ACC history)				

#### MOST REBOUNDS IN AN ACC REGULAR-SEASON GAME

Rusty Clark vs. Maryland, Feb. 21, 1968

#### MOST REBOUNDS IN AN ACC TOURNAMENT GAME

Lee Shaffer vs. Clemson, quarterfinal, March 5, 1959, in Raleigh 21

#### MOST REBOUNDS IN AN ACC CHAMPIONSHIP GAME

Pete Brennan vs. South Carolina, March 9, 1957, in Raleigh

#### MOST REBOUNDS IN AN NCAA TOURNAMENT GAME

Lennie Rosenbluth vs. Yale, East 1st round, March 12, 1957, 19 in New York City

19 Robert McAdoo vs. Louisville, NCAA 3rd place, March 25, 1972, in Los Angeles

#### MOST REBOUNDS IN A GAME BY A GUARD

Joseph Forte at Duke, Feb. 1, 2001 16

#### MOST REBOUNDS IN THE SMITH CENTER

Sean May vs. Duke, March 6, 2005 24 21 Sean May vs. Akron, Dec. 14, 2003 Sean May vs. Duke, Feb. 5, 2004 21 19 Sean May vs. Kentucky, Dec. 4, 2004

Ademola Okulaja vs. Florida International, Preseason NIT 1st Round, 17 Nov. 16, 1998

#### MOST REBOUNDS BY A FRESHMAN

Antawn Jamison at Virginia, Jan. 17, 1996

#### SEASON

#### MOST REBOUNDS (300 or more) Sean May, 2004-05

397

316

Antawn Jamison, 1997-98 389 379 Billy Cunningham, 1963-64 365 George Lynch, 1992-93 349 Brad Daugherty, 1984-85 348 Bobby Jones, 1972-73 344 Billy Cunningham, 1964-65 341 Rusty Clark, 1967-68 Billy Cunningham, 1962-63 339 334 Mitch Kupchak, 1974-75 Pete Brennan, 1956-57 332 Sam Perkins, 1982-83 330 330 Rusty Clark, 1966-67 329 Antawn Jamison, 1996-97 Doug Moe, 1960-61 321

312 Robert McAdoo, 1971-72

Mitch Kupchak, 1975-76

309 Antawn Jamison, 1995-96

Brad Daugherty, 1985-86 306

Pete Brennan, 1957-58 303

301 James Worthy, 1980-81

HIGHEST REBOUNDING AVERAGE PER GAME

Billy Cunningham, 1962-63 (339 reb. in 21 games) (#5 in ACC history) \*16.1 Billy Cunningham, 1963-64 (#7 in ACC history) 15.8

Billy Cunningham, 1964-65 14.3

Doug Moe, 1960-61 14.0

Lennie Rosenbluth, 1954-55 11.7

11.7 Pete Brennan, 1957-58

11.6 Bud Maddie, 1952-53

Lennie Rosenbluth, 1955-56 11.5

Mitch Kupchak, 1975-76 11.3

Doug Moe, 1959-60 11.3

(\*ACC Sophomore Record)



George Lynch is second in Carolina history in career rebounds.

#### **CAREER**

MOST	REBOUNDS (700 or more)	
1,167	Sam Perkins, 1980-84	(#11 in ACC history)
1,097	George Lynch, 1989-93	(#16 in ACC history)
1,062	Billy Cunningham, 1962-65	(#20 in ACC history)
1,027	Antawn Jamison, 1995-98	(#23 in ACC history)
1,006	Mitch Kupchak, 1972-76	(#24 in ACC history)
1,003	Brad Daugherty, 1982-86	(tied #25 in ACC history)
941	Eric Montross, 1990-94	
929	Rusty Clark, 1966-69	
890	Ademola Okulaja, 1995-99	
861	Scott Williams, 1986-90	
854	Pete Brennan, 1955-58	
839	Brendan Haywood, 1997-01	
834	Larry Miller, 1965-68	
817	Bobby Jones, 1971-74	
815	Mike O'Koren, 1976-80	
807	Jason Capel, 1998-02	
790	Lennie Rosenbluth, 1954-57	
771	Sean May, 2002-05	
766	Pete Chilcutt, 1987-91	
731	J.R. Reid, 1986-89	
729	Lee Dedmon, 1968-71	

#### HIGHEST REBOUNDING AVERAGE PER GAME

15.4 Bil	lly Cunningham,	1962-65	(1,062 reb. in 69 games)	(#3 in ACC history)
----------	-----------------	---------	--------------------------	---------------------

10.6 Doug Moe, 1958-61

10.5 Pete Brennan, 1955-58

Lennie Rosenbluth, 1954-57 104

10.2 Rusty Clark, 1966-69

10.0 Bud Maddie, 1953-54

Sean May, 2002-05 10.0

9.9 Antawn Jamison, 1995-98

92 Larry Miller, 1965-68

Bobby Jones, 1971-74 8.9

#### DOUBLE-DIGIT REBOUNDING GAMES

#### MOST GAMES REBOUNDING IN DOUBLE FIGURES IN A SEASON

Billy Cunningham, 1963-64

#### MOST GAMES REBOUNDING IN DOUBLE FIGURES IN A CAREER

Billy Cunningham, 1962-65

#### CONSECUTIVE GAMES REBOUNDING IN DOUBLE FIGURES

Billy Cunningham (last 20 games in 1962-63 and first 20 games in 1963-64)





## **ASSISTS**

Robert Crawford

(#14 in ACC history)



#### MOST ASSISTS IN A GAME

- 18 Raymond Felton vs. George Mason, Dec. 7, 2003
- 17 Jeff Lebo vs. UT Chattanooga, Nov. 18, 1988
- Ed Cota vs. UNLV, Dec. 4, 1999, in Charlotte 17
- Phil Ford vs. Howard, Jan. 11, 1975 14
- 14 Phil Ford vs. Brigham Young, Dec. 20, 1976
- Phil Ford at NC State, Feb. 23, 1977 14
- Ed Cota vs. Appalachian State, Jan. 17, 1998 14
- Ed Cota vs. Florida State, Jan. 24, 1998 14
- Raymond Felton vs. Wyoming, March 24, 2003, NIT 14

#### MOST ASSISTS IN AN ACC REGULAR-SEASON GAME

- Phil Ford at NC State, Feb. 23, 1977 14
- Ed Cota vs. Florida State, Jan. 24, 1998 14

#### MOST ASSISTS IN AN ACC TOURNAMENT GAME

Larry Brown vs. South Carolina, quarterfinal, Feb. 28, 1963, in Raleigh (Ties ACC Record)

#### MOST ASSISTS IN AN NCAA TOURNAMENT GAME

Kenny Smith vs. Notre Dame, 1987 East Regional semifinal, March 19, 1987, in East Rutherford, N.J.

#### MOST ASSISTS IN THE SMITH CENTER

- Raymond Felton vs. George Mason, Dec. 7, 2003 18
- Jeff Lebo vs. UT Chattanooga, Preseason NIT 1st round, Nov. 18, 1988 17

#### MOST ASSISTS BY A FRESHMAN IN A GAME

Raymond Felton vs. Wyoming, March 24, 2003, NIT

#### MOST ASSISTS IN FIRST GAME AS A FRESHMAN

Raymond Felton vs. Penn State, Nov. 18, 2002, Preseason NIT 10

#### SEASON

#### MOST ASSISTS

Ed Cota, 1999-2000 284

(#7 in ACC history) (#9 in ACC history)

- 274 Ed Cota, 1997-98 249
- Raymond Felton, 2004-05
- 238 Ed Cota, 1998-99
- 236 Raymond Felton, 2002-03
- Kenny Smith, 1984-85 235 234
- Ed Cota, 1996-97
- 217 King Rice, 1989-90
- 217 Phil Ford, 1975-76
- 213 Jimmy Black, 1981-82
- Raymond Felton, 2003-04 213

#### HIGHEST ASSIST AVERAGE PER GAME

Ed Cota, 1999-2000 (284 assists in 35 games) 8.1

(#8 in ACC history)

- 7.44 Ed Cota, 1998-99 Ed Cota, 1997-98 7.41
- Raymond Felton, 2003-04 7 1
- 7.0 Phil Ford, 1975-76

#### CAREER

#### 

MOST	ASSISTS (300 or more)	
1,030	Ed Cota, 1996-2000	(#3 in NCAA and ACC history)
768	Kenny Smith, 1983-87	(#8 in ACC history)
753	Phil Ford, 1974-78	(#10 in ACC history)
698	Raymond Felton, 2002-05	(#13 in ACC history)
637	Derrick Phelps, 1990-94	(#20 in ACC history)
629	King Rice, 1987-91	(#21 in ACC history)
580	Jeff Lebo, 1985-89	(#25 in ACC history)
525	Jimmy Black, 1978-82	
503	Steve Hale, 1982-86	

Walter Davis, 1973-77 399 Shammond Williams, 1994-98 394 George Karl, 1970-73

Matt Doherty, 1980-84

Jeff McInnis, 1993-96

Steve Bucknall, 1985-89 382 370 John Kuester, 1973-77

446

435

409

Ed Cota, 1996-97 234

#### HIGHEST ASSIST AVERAGE BY A FRESHMAN



Ed Cota holds numerous Carolina assist records. He led Carolina to Final Four appearances in 1997, 1998 and 2000.

348 Mike O'Koren, 1976-80

336 Dante Calabria, 1992-96

329 Jason Capel, 1998-02

Ademola Okulaja, 1995-99 327

323 Rick Fox, 1987-91

#### HIGHEST ASSIST AVERAGE PER GAME

(#3 in ACC history) Ed Cota, 1996-2000 (1,030 assists in 138 games) (#7 in ACC history)

Raymond Felton, 2002-05 Phil Ford, 1974-78 (#12 in ACC history) 6.1

Kenny Smith, 1983-87 6 1

Larry Brown, 1960-63 5.2

4.8 Derrick Phelps, 1990-94

4.5 King Rice, 1987-91

4.4 Jeff McInnis, 1993-96

Jeff Lebo, 1985-89 4.4

4.2 George Karl, 1970-73

#### **MISCELLANEOUS**

#### MOST GAMES WITH 10 OR MORE ASSISTS IN A SEASON

Ed Cota, 1997-98 12

Phil Ford, 1975-76 9

#### MOST GAMES WITH 10 OR MORE ASSISTS IN A CAREER

Ed Cota, 1996-00 32

17 Raymond Felton, 2002-05

Phil Ford, 1974-78 16

13 Kenny Smith, 1983-87

10 Jeff McInnis, 1993-96

#### MOST ASSISTS IN THREE CONSECUTIVE GAMES 41

Ed Cota vs. Appalachian State (14), at NC State (13) and vs. Florida State (14), 1997-98

Ed Cota, 1996-97

Raymond Felton, 2002-03

MOST ASSISTS BY A FRESHMAN Raymond Felton, 2002-03

# History & Record Book STEALS

(#2 in ACC history)

(#10 in ACC history)

(#12 in ACC history)



Andrew Cline/Daily Tar Heel

#### SINGLE-GAME

#### **MOST STEALS IN A GAME**

- Derrick Phelps at Georgia Tech, Feb. 2, 1992
- Derrick Phelps vs. Central Florida, Dec. 7, 1991
- 8 Dudley Bradley vs. Oregon State, Nov. 30, 1977
- Tyler Hansbrough vs. UNC Asheville, Dec. 28, 2005 8
- Dudley Bradley vs. Wake Forest, Dec. 1, 1978, in Greensboro
- Dudley Bradley vs. Duke, March 3, 1979, in Greensboro
- Jimmy Black vs. Tulsa, Dec. 3, 1981
- Derrick Phelps vs. Houston, Dec. 13, 1992
- Derrick Phelps vs. Cornell, Jan. 4, 1993
- George Lynch vs. Florida State, Jan. 27, 1993
- Derrick Phelps vs. Maryland, Feb. 10, 1994

#### MOST STEALS IN AN ACC REGULAR-SEASON GAME

Derrick Phelps at Georgia Tech, Feb. 2, 1992

#### MOST STEALS IN AN ACC TOURNAMENT GAME

Dudley Bradley vs. Duke, championship, March 3, 1979, in Greensboro

#### **MOST STEALS IN AN NCAA TOURNAMENT GAME**

George Lynch vs. Cincinnati, East Regional final, March 28, 1993, in East Rutherford, N.J.

#### MOST STEALS IN THE SMITH CENTER

- Derrick Phelps vs. Central Florida, Dec. 7, 1991
- Tyler Hansbrough vs. UNC Asheville, Dec. 28, 2005

#### SEASON

#### **MOST STEALS**

- Dudley Bradley, 1978-79 97
- George Lynch, 1992-93 89
- Derrick Phelps, 1992-93 82
- 78 Derrick Phelps, 1991-92
- 78 Michael Jordan, 1982-83
- 78 Walter Davis, 1976-77
- Raymond Felton, 2004-05 72
- 71 Walter Davis, 1975-76
- 70 Rick Fox, 1990-91
- 67 Joseph Forte, 2000-01

#### **CAREER**

#### **MOST STEALS**

- 247 Derrick Phelps, 1990-94 George Lynch, 1989-93 241
- 197 Rick Fox, 1987-91 Kenny Smith, 1983-87 195
- Ed Cota, 1997-00 192
- Raymond Felton, 2002-05 192 190 Dudley Bradley, 1975-79
- 183
- Mike O'Koren, 1976-80 Ademola Okulaja, 1995-99 175
- Jimmy Black, 1978-82 175



Derrick Phelps stifles Cincinnati's Nick Van Exel during the 1993 NCAA Tournament regional final. Phelps holds Carolina records for steals in a game and a career.





Tyler Hansbrough tied a Smith Center record with eight steals against UNC Asheville on Dec. 28, 2005.



# History & Record Book BLOCKED SHOTS



Sam Perkins blocked 245 career shots, 13th in ACC history.

# Tom Copeland/Greensboro News & Record

Brendan Haywood blocked 304 shots in his Tar Heel career, the ninth-highest total in ACC history. He holds UNC records for blocks in a game, a season and a career.

#### SINGLE-GAME

#### MOST BLOCKED SHOTS IN A GAME

- 10 Brendan Haywood vs. Miami (Fla.), Dec. 4, 2000
- Warren Martin vs. Stanford, Dec. 20, 1985

#### MOST BLOCKED SHOTS IN AN ACC REGULAR-SEASON GAME

Warren Martin vs. NC State, Jan. 16, 1985

#### MOST BLOCKED SHOTS IN AN ACC TOURNAMENT GAME

Eric Montross vs. Florida State, quarterfinal, March 11, 1994, in Charlotte

#### MOST BLOCKED SHOTS IN AN NCAA TOURNAMENT GAME

- Warren Martin vs. Middle Tennessee State, Southeast Regional 1st round, March 14, 1985, South Bend, Ind.
- 6 Rasheed Wallace vs. Georgetown, Southeast Regional semifinal, March 23, 1995, in Birmingham, Ala.

#### MOST BLOCKED SHOTS IN THE SMITH CENTER

Brendan Haywood vs. Miami (Fla.), Dec. 4, 2000

#### SEASON

(#9 in ACC history)

(#9 in ACC history)

(#13 in ACC history)

(Tied #23 in ACC history)

#### MOST BLOCKED SHOTS

Brendan Haywood, 2000-01 Rasheed Wallace, 1994–95 120

93

Brendan Haywood, 1999-00 91

81 Warren Martin, 1985-86

81 Warren Martin, 1984-85

Sam Perkins, 1980-81 67

Sam Perkins, 1982-83 65

Rasheed Wallace, 1993-94 63

63 Kevin Salvadori, 1991-92 62

Eric Montross, 1993-94

#### **CAREER**

#### MOST BLOCKED SHOTS

Brendan Haywood, 1998-01

245 Sam Perkins, 1980-84 190 Warren Martin, 1981-86

Kevin Salvadori, 1990-94 174

Eric Montross, 1990-94 169


Scott Williams, 1986-90 161

156 Rasheed Wallace, 1993-95

Brad Daugherty, 1982-86 146

Serge Zwikker, 1993-97 132

James Worthy, 1979-82



Warren Martin (right) blocked nine shots in a game on Dec. 20, 1985.

## MISCELLANEOUS RECORDS



#### **GAMES PLAYED**

#### MOST GAMES PLAYED IN A SEASON

38 George Lynch, Eric Montross, Henrik Rodl, Kevin Salvadori, Pat Sullivan in 1992–93

38 Vince Carter, Brendan Haywood, Makhtar Ndiaye, Ademola Okulaja and Shammond Williams in 1997-98

#### **MOST GAMES PLAYED IN A CAREER**

141 Brendan Haywood, 1997-2001

140 Pete Chilcutt, 1987-91

140 Rick Fox, 1987–91

140 King Rice, 1987–91

140 George Lynch, 1989–93

140 Henrik Rodl, 1989–93

#### MOST GAMES PLAYED IN CAROLINA WINS IN A SEASON

34 George Lynch, Eric Montross, Henrik Rodl, Kevin Salvadori and Pat Sullivan in 1992–93

34 Vince Carter, Brendan Haywood, Makhtar Ndiaye, Ademola Okulaja and Shammond Williams in 1997–98

#### **MOST GAMES PLAYED IN CAROLINA WINS IN A CAREER**

115 Sam Perkins, 1980-84 (#9 in ACC history) (29 in 1980-81, 31 in 1981-82, 27 in 1982-83, 28 in 1983-84)

#### MOST GAMES PLAYED IN ACC WINS IN A CAREER

(includes ACC Tournament games)

56 Sam Perkins, 1980-84

54 Eric Montross, 1990-94

#### **TRIPLE-DOUBLES**

#### TRIPLE DOUBLE

(10 or More Points, Rebounds and Blocked Shots in Same Game)

Brendan Haywood vs. Miami (Fla.), Dec. 4, 2000 (18 points, 14 rebounds, 10 blocks)

#### TRIPLE DOUBLE

(10 or More Points, Rebounds and Assists in Same Game)

Jason Capel vs. Buffalo, Dec. 17, 2000 (16 points, 11 rebounds, 10 assists)

(\*Note: According to the Charlotte Observer, Billy Cunningham had 33 points, 16 rebounds and 11 assists vs. Virginia on Jan. 16, 1965. However, assists were not an official statistic at that point.)

#### **MISCELLANEOUS**

ONLY PLAYER IN NCAA HISTORY WITH

1,000 POINTS, 1,000 ASSISTS AND 500 REBOUNDS

Ed Cota (1,261 points, 1,030 assists and 517 rebounds)

#### MOST WINS BY A CLASS (FOUR YEAR SPAN)

117 1983-84 116 1988-89


115 1984-85, 1986-87 114 1987-88, 1993-94


113 1994-95

111 1985-86, 1995-96, 1997-98



Jason Capel had a triple-double vs. Buffalo on Dec. 17, 2000.





Pete Chilcutt, King Rice and Rick Fox hoist the 1991 ACC championship trophy. The trio played in 140 games from 1988-91.




# History & Record Book OPPONENT RECORDS

HIGHEST THREE-POINT PERCENTAGE (min. 5 made)

7 Inne North Champs							
TEAM							
FIELD GOAL PERCENTAGE							
Opponent	Date	Pct.	<b>FGMxFGA</b>	Site			
Duke	Feb. 24, 1979	.739	17x23	Durham, N.C.			
NC State	Feb. 20, 1980	.735	25x34	Raleigh, N.C.			
Duke	Feb. 29, 1980	.717	33x46	Greensboro, N.C.			
Maryland	Jan. 20, 1980	.673	35x52	Chapel Hill			
Notre Dame	Mar. 17, 1977	.667	30x45	College Park, Md.			
Virginia	Mar. 7, 1982	.667	22x33	Greensboro, N.C.			
FREE THROV	V PERCENTAGE (	min. 20 at	ttempts)				
Opponent	Date	Pct.	FTMxFTA	Site			
Wake Forest	Jan. 15, 2005	1.000	32x32	Winston-Salem, N.C.			
NC State	Feb. 25, 2003	1.000	22x22	Chapel Hill			
Virginia	Jan. 15, 1983	.955	21x22	Charlottesville, Va.			
Duke	Feb. 9, 2005	.955	21x22	Durham, N.C.			
NC State	Feb. 21, 1998	.938	30x32	Chapel Hill			
THREE-POIN	T PERCENTAGE	min. 10 at					
Opponent	Date	Pct.	3FGMx3FGA	Site			
Clemson	Jan. 31, 2004	.846	11x13	Clemson, S.C.			
Richmond	Nov. 28, 1987	.667	8x12	Richmond, Va.			
Florida State	Feb. 24, 1996	.647	11x17	Chapel Hill			
Maryland	Feb. 27, 2005	.647	11x17	College Park, Md.			
Florida State	Feb. 22, 2001	.643	9x14	Chapel Hill			

rioriua	State Feb. 22, 200	1 .043 \$	X14 C	ларет пііі		
INDIVIDUAL						
MOST	POINTS					
Pts.	Player	Team	Date	Site		
48	Dick Groat	Duke	Feb. 29, 1952	Durham, N.C.		
47	Rich Yunkus	Georgia Tech	Feb. 14, 1970	Charlotte, N.C.		
44	Luther Burden	Utah	Dec. 28, 1974	Chapel Hill		
41	Dan Issel	Kentucky	Dec. 8, 1969	Charlotte, N.C.		
41	Doug Grayson	Kent State	Dec. 6, 1967	Chapel Hill		
MOST	REBOUNDS					
Reb.	Player	Team	Date	Site		
24	Ronnie Shavlik	NC State	Dec. 31, 1955	Raleigh, N.C.		
24	Art Heyman	Duke	Feb. 23, 1963	Durham, N.C.		
23	Ronnie Shavlik	NC State	Feb. 21, 1953	Chapel Hill		
23	Ronnie Shavlik	NC State	Feb. 21, 1956	Raleigh, N.C.		
22*	Robert Martell	Virginia	Mar. 3, 1960	Raleigh, N.C.		
* ACC	Tournament					
MOST	ASSISTS					
Ast.	Player	Team	Date	Site		
17	Kenny Anderson	Georgia Tech	Feb. 1, 1990	Atlanta, Ga.		
17	Muggsy Bogues	Wake Forest	Feb. 8, 1986	Chapel Hil		
15	Muggsy Bogues	Wake Forest	Jan. 22, 1987	Greensboro, N.C.		
14	Steve Blake	Maryland	Jan. 9, 2002	College Park, Md.		
14* * ACC	Tate Armstrong Tournament	Duke	Mar. 2, 1974	Greensboro, N.C.		
	STEALS					
St.	Player	Team	Date	Site		
9	Johnny Rhodes	Maryland	Feb. 6, 1996	Chapel Hil		
8	Juan Dixon	Maryland	Jan. 9, 2002	College Park, Md.		
8	Kurk Lee	Towson State	Dec. 12, 1988	Hershey, Pa.		
7	Ishua Benjamin	NC State	Feb. 21, 1998	Chapel Hil		
7	Kenny Brooks	James Madison	Nov. 24, 1989	Maui, Hawaii		
	BLOCKED SHOTS					
Blk.	Player	Team	Date	Site		
10	Dikembe Mutumbo		Dec. 7, 1989	East Rutherford, N.J.		
8	Kerry Trotter	Marquette	Jan. 19, 1986	Milwaukee, Wis		
8	Tree Rollins	Clemson	Jan. 29, 1977	Clemson, S.C		
7	Tim Duncan	Wake Forest	Jan. 28, 1995	Winston-Salem, N.C		
7	Sharone Wright	Clemson	Feb. 17, 1993	Chapel Hil		
7	James Jones	Miami (Fla.)	Jan. 4, 2003	Coral Gables, Fla.		

	HINEE-FOINT FERC	•	•	
Pct.	Player	Team	Date	Site
' '	Geoff Brower	Florida Stat	,	
.889 (8x9)	C.C. Harrison	NC State	Feb. 21, 199	98 Chapel Hill
.857 (6x7)	Will Solomon	Clemson	Feb. 6, 2000	Clemson, S.C.
.857 (6x7)	Steve Wojociechows	ski Duke	Mar. 2, 1997	7 Chapel Hill
.857 (6x7)	Jeff Horner	Iowa	Nov. 24, 200	04 Maui, Hawaii
MOST THR	EE-POINT FIELD GO	OALS		
No.	Player	Team	Date	Site
9 (of 17)	Drew Barry	Georgia Tech	Feb. 10, 1996	Chapel Hill
9 (of 17)*	Randolph Childress	Wake Forest	Mar. 12, 1995	Greensboro, N.C.
9 (of 18)	Dennis Scott	Georgia Tech	Jan. 28, 1989	Chapel Hill
8 (of 15)	Jason Williams	Duke	Mar. 3, 2002	Durham, N.C.
8 (of 12)	Tony Stockman	Clemson	Feb. 27, 2002	Chapel Hill
8 (of 9)	C.C. Harrison	NC State	Feb. 21, 1998	Chapel Hill
8 (of 12)**	Greg Francis	Fairfield	Mar. 13, 1997	Winston-Salem, N.C.
8 (of 12)	Fred Vinson	Georgia Tech	Feb. 12, 1994	Chapel Hill
8 (of 10)	Chris Whitney	Clemson	Feb. 17, 1993	Chapel Hill
8 (of 14)**	Fred Mercurio	Miami (Ohio)	Mar. 19, 1992	Cincinnati, Ohio
8 (of 14)	Tom Gugliotta	NC State	Jan. 22, 1992	Raleigh, N.C.
8 (of 16)	Derrick Miller	Kentucky	Dec. 17, 1989	Louisville, Ky.
8 (of 12)**	Glen Rice	Michigan	Mar. 23, 1989	Lexington, Ky.
8 (of 11)	Cal Boyd	Wake Forest	Feb. 16, 1989	Chapel Hill
8 (of 14)	Richard Morgan	Virginia	Jan. 15, 1989	Charlottesville, Va.
* ACC Touri	nament	-		
** NCAA To	urnament			



NC State's Ronnie Shavlik posted three of the top four rebounding games by a Tar Heel opponent.



# History & Record Book YEARLY RECORDS

\*Denotes ACC leader #Denotes NCAA leader




	OF field media medal			
•	85 field goals made)			
Year	Player		FGA	
1951-52	Al Lifson			.406
1952-53	Jerry Vayda			.417
1953-54	Jerry Vayda			.413
1954-55	Tony Radovich			.438
1955-56	Lennie Rosenbluth			.456
1956-57	Lennie Rosenbluth			.483
1957-58	Pete Brennan			.438
1958-59	Lee Shaffer			.468
1959-60	Lee Shaffer	169	.388	.436
1960-61	Jim Hudock	94	.188	.500
1961-62	Donnie Walsh*	85	.152	.559
1962-63	Billy Cunningham	186		.487
1963-64	Charlie Shaffer	117	.221	.525
1964-65	Billy Cunningham		.481	.491
1965-66	Larry Miller		.400	.548
1966-67	Rusty Clark*		.328	.552
1967-68	Charles Scott			.498
1968-69	Bill Bunting*			.598
1969-70	Dennis Wuycik	148	270	.548
1970-71	Dennis Wuycik Dennis Wuycik*	182	300	.607
1971-72	Bohby Jones*	127	190	.668
1972-73	Bobby Jones* Mitch Kupchak	99	164	.604
1973-74	Bobby Jones*	180	326	.580
1974-75	Mitch Kupchak			.602
1975-76	Tommy LaGarde*			.612
1976-77	Tommy LaGarde			.593
1977-78	Mike O'Koren*			.643
	Al Wood*			
1978-79 1979-80	Al Wood			.572
1980-81	Sam Perkins			.571
				.626
1981-82	Sam Perkins			.578
1982-83	Brad Daugherty			.558
1983-84	Brad Daugherty			.610
1984-85	Brad Daugherty	238	.381	.625
1985-86	Brad Daugherty*#			.648
1986-87	J.R. Reid			.584
1987-88	J.R. Reid			.607
1988-89	J.R. Reid			.614
1989-90	Kevin Madden			.569
1990-91	Pete Chilcutt		.325	.538
1991-92	Eric Montross			.574
1992-93	Eric Montross			.615
1993-94	Rasheed Wallace			.604
1994-95	Rasheed Wallace*	238	.364	.654
1995-96	Antawn Jamison*	201	.322	.624
1996-97	Antawn Jamison	270	.496	.544
1997-98	Vince Carter*			.591
1998-99	Brendan Haywood	160	.247	.648
1999-00	Brendan Haywood*#	191	.274	.697
2000-01	Brendan Haywood	155	.262	.592
2001-02	Jawad Williams	104	.202	.515
2002-03	Rashad McCants		.438	.491
2003-04	Rashad McCants		.451	.479
2004-05	Sean May	228	.402	.567
2005-06	Tyler Hansbrough	199	.349	.570

## FREE THROW PERCENTAGE (At least 50 free throws made)

Year	Player	FTM	FTA	Pct.
1951-52	Al Lifson	99	140	.707
1952-53	Al Lifson	100	142	.704
1953-54	Al Lifson	74	97	.763
1954-55	Tony Radovich	60	08	.750
1955-56	Tony Radovich	63	76	.829
1956-57	Lennie Rosenbluth	285	376	.758
1957-58	Harvey Salz	64	84	.761
1958-59	Lee Shaffer	74	96	.770

York Larese\* ......131 ....151 ....868

York Larese......124....158 ....785



J.R. Reid led Carolina in field goal percentage three seasons in a row from 1987-89.

1961-62	Larry Brown	.101	.127795
1962-63	Larry Brown		
1963-64	Ray Respess	.52	.66788
1964-65	Bob Lewis	.123	.175703
1965-66	Bob Lewis	.222	.274810
1966-67	Bob Lewis	.167	.211791
1967-68	Dick Grubar	.64	.90711
1968-69	Bill Bunting	.143	.173827
1969-70	Charles Scott	.169	.215786
1970-71	Dennis Wuycik	.169	.197858
1971-72	Kim Huband	.53	.57930
1972-73	Ed Stahl	.73	.88830
1973-74	Darrell Elston	.81	.93871
1974-75	Phil Ford	.126	.161783
1975-76	Tommy LaGarde	.106	.131809
1976-77	Phil Ford*	.157	.184853
1977-78	Phil Ford	.149	.184810
1978-79	Mike O'Koren	.144	.188766
1979-80	Al Wood	.118	.154766
1980-81	Jimmy Black	.93	.118788
1981-82	Matt Doherty	.71	.92772
1982-83	Jim Braddock		
1983-84	Sam Perkins*		
1984-85	Steve Hale*	.85	.97876
1985-86	Steve Hale		
1986-87	Jeff Lebo*		
1987-88	Ranzino Smith		
1988-89	Jeff Lebo		
1989-90	Hubert Davis		
1990-91	Hubert Davis		
1991-92	Hubert Davis*		
1992-93	Donald Williams*		
1993-94	Donald Williams		
1994-95	Jerry Stackhouse		
1995-96	Jeff McInnis		
1996-97	Shammond Williams.		
1997-98	Shammond Williams*		
1998-99	Jason Capel		
1999-00	Jason Capel		
2000-01	Joseph Forte		
2001-02	Jason Capel	.112	.136824
2002-03	Jawad Williams		
2003-04	Raymond Felton	.85	.105810



2004-05	Marvin Williams	138163	847
2005-06	Reyshawn Terry	108135	800

## THREE-POINT FIELD GOAL PERCENTAGE

(At least 25 three-point field goals made)						
Year	Player	FGM	FGA	Pct.		
1982-83	Jim Braddock	.43	93	.462		
1986-87	Jeff Lebo	.67	.149	.450		
1987-88	Jeff Lebo	.78	.168	.464		
1988-89	Steve Bucknall	.62	148	.419		
1989-90	Rick Fox	.70	.160	.438		
1990-91	Hubert Davis*	.64	.131	.489		
1991-92	Hubert Davis	.85	.198	.429		
1992-93	Donald Williams	.83	.199	.417		
1993-94	Jeff McInnis	.27	65	.415		
1994-95	Dante Calabria*	.66	.133	.496		
1995-96	Shammond Williams.	.46	.116	.397		
1996-97	Shammond Williams.	.95	.227	.419		
1997-98	Vince Carter					
1998-99	Ademola Okulaja	.59	.137	.431		
1999-00	Jason Capel					
2000-01	Jason Capel	.56	.134	.418		
2001-02	Adam Boone	.34	9	.430		
2002-03	Rashad McCants	.72	.174	.414		
2003-04	Rashad McCants	.78	.191	.408		
2004-05	Raymond Felton*	.70	.159	.440		
2005-06	Wes Miller	.64	.145	.441		

SCORING	G AVERAGE	
Year	Player	PPG
1951-52	Al Lifson	15.8
1952-53	Al Lifson	14.7
1953-54	Jerry Vayda	
1954-55	Lennie Rosenbluth	25.5
1955-56	Lennie Rosenbluth*	26.7
1956-57	Lennie Rosenbluth	28.0
1957-58	Pete Brennan*	
1958-59	York Larese	15.1
1959-60	Lee Shaffer*	
1960-61	York Larese	
1961-62	Larry Brown	
1962-63	Billy Cunningham	22.7
1963-64	Billy Cunningham*	26.0
1964-65	Billy Cunningham*	25.4
1965-66	Bob Lewis*	
1966-67	Larry Miller	
1967-68	Larry Miller	
1968-69	Charles Scott	22.3
1969-70	Charles Scott*	
1970-71	Dennis Wuycik	18.4
1971-72	Robert McAdoo	19.5
1972-73	George Karl	17.0
1973-74	Bobby Jones	16.1
1974-75	Mitch Kupchak	18.5
1975-76	Phil Ford	18.6
1976-77	Phil Ford	
1977-78	Phil Ford	
1978-79	Al Wood	
1979-80	Al Wood	19.0
1980-81	Al Wood	
1981-82	James Worthy	
1982-83	Michael Jordan	
1983-84	Michael Jordan*	
1984-85	Brad Daugherty	
1985-86	Brad Daugherty	
1986-87	Kenny Smith	
1987-88	J.R. Reid	
1988-89	J.R. Reid	
1989-90	Rick Fox	
1990-91	Rick Fox	
1991-92	Hubert Davis	
1992-93	Eric Montross	
1993-94	Donald Williams	
1994-95	Jerry Stackhouse	19.2
1995-96	Jeff McInnis	16.5

1959-60

1960-61



# History & Record Book YEARLY RECORDS

1996-97	Antawn Jamison	19.1
1997-98	Antawn Jamison*	22.2
1998-99	Ademola Okulaja	13.9
1999-00	Joseph Forte	16.7
2000-01	Joseph Forte	20.9
2001-02	Jason Capel	15.6
2002-03	Rashad McCants	17.0
2003-04	Rashad McCants*	20.0
2004-05	Sean May	17.5
2005-06	Tyler Hansbrough	18.9

REBOUNI	DING AVERAGE
Year	Player RPG
1951-52	Howard Deasy10.7
1952-53	Bud Maddie11.6
1953-54	Paul Likins10.9
1954-55	Lennie Rosenbluth11.7
1955-56	Lennie Rosenbluth11.5
1956-57	Pete Brennan10.4
1957-58	Pete Brennan*11.7
1958-59	Dick Kepley7.3
1959-60	Doug Moe11.3
1960-61	Doug Moe14.0
1961-62	Jim Hudock10.1
1962-63	Billy Cunningham*16.1
1963-64	Billy Cunningham*15.8
1964-65	Billy Cunningham*14.3
1965-66	Larry Miller10.3
1966-67	Rusty Clark10.3
1967-68	Rusty Clark11.0
1968-69	Rusty Clark9.2
1969-70	Lee Dedmon9.4
1970-71	Lee Dedmon8.5
1971-72	Robert McAdoo10.1
1972-73	Bobby Jones10.5
1973-74	Bobby Jones9.8
1974-75	Mitch Kupchak10.8
1975-76	Mitch Kupchak*11.3
1976-77	Tommy LaGarde7.4
1977-78	Mike O'Koren6.7
1978-79	Mike O'Koren7.2
1979-80	Mike O'Koren7.4
1980-81	James Worthy8.4
1981-82	Sam Perkins7.8
1982-83	Sam Perkins9.4
1983-84	Sam Perkins9.6
1984-85	Brad Daugherty*9.7
1985-86	Brad Daugherty9.0
1986-87	J.R. Reid
1987-88	J.R. Reid
1988-89	Scott Williams
1989-90	Scott Williams7.3
1990-91	George Lynch7.4
1991-92	George Lynch8.8
1992-93	George Lynch9.6
1993-94 1994-95	Eric Montross8.1
1994-95	Jerry Stackhouse8.2
1995-96	Antawn Jamison9.7
1996-97	Antawn Jamison9.4 Antawn Jamison*10.5
1997-96	
1996-99	Ademola Okulaja8.4 Brendan Haywood7.5
2000-01	
2000-0 I	Jason Capel7.3 Brendan Haywood7.3
2001-02	Jason Capel8.6
2001-02	Jawad Williams5.6
2002-03	Sean May*9.8
2003-04	
2004-05	Sean May10.7 Tyler Hansbrough7.8
2000-00	Tyler Fransbiough
DI OCKE	CHOTE

8.47.89.49.69.79.07.48.97.37.37.48.89.68.18.29.79.4 10.58.17.37.3		.9 .6 .0 .0 .5	.20. .15. .17. .20. .17.	
7.4 7.4 8.4 7.8 9.4 9.6 9.7 9.0 7.4	Tr	7 6 9 7 5 4 7 3 3 0 1 1 1 8 3 3 3 0 2 4 5 1 5 8 8 3 4	.10. .11. .10. .11. .10. .11. .11. .14. .10. .15. .14. .10. .11. 9. 9. 9. 9. 9.	
7.3 7.4 8.8 9.6 8.2 9.7 9.4 .10.5 8.4 7.5 7.3 7.3 7.3	1! 1! 1! 1! 1! 1!	.7 .2 .4 .4 .8 .4 .6 .7 .0 .4 .9	67879999.	
.10.7	1! 1! 1! 1! 1! 1! 1! 1! 1! 2! 2! 2! 2!	3 4 8 6 1 2 7 4 5 4 5 3 3 6 6 8 7 8	789999977777777777.	

1968-69

	Peyton Williams
BILL 3	E ME CALL
W.	1
	A A
(表記)	
	CAROLINA BASKETBALL
1	DOMESTICAL PROPERTY.

Tyler Hansbrough led Carolina in scoring, rebounding, field goal percentage and steals in 2005-06.

1978-79	Pete Budko	27
1979-80	Jeff Wolf	28
1980-81	Sam Perkins	67
1981-82	Sam Perkins	53
1982-83	Sam Perkins	65
1983-84	Sam Perkins	
1984-85	Warren Martin	81
1985-86	Warren Martin	81
1986-87	Dave Popson	27
	J.R. Reid	
	Scott Williams	
1987-88	Scott Williams	
1988-89	Scott Williams	
1989-90	Scott Williams	
1990-91	Pete Chilcutt	
1991-92	Kevin Salvadori	
1992-93	Eric Montross	
1993-94	Rasheed Wallace	
1994-95	Rasheed Wallace	
1995-96	Serge Zwikker	
1996-97	Serge Zwikker	
1997-98	Makhtar Ndiaye	
1998-99	Brendan Haywood	
1999-00	Brendan Haywood	91
2000-01	Brendan Haywood*	
2001-02	Kris Lang	
2002-03	Jawad Williams	
2003-04	Sean May	
2004-05	Sean May	
2005-06	Danny Green	32
ASSISTS		
Year	Player	Assists

Charles Scott ......108

1969-70	Eddie Fogler	92
1970-71	Steve Previs	90
1971-72	Steve Previs	151
1972-73	George Karl	192
1973-74	Darrell Elston	158
1974-75	Phil Ford	161
1975-76	Phil Ford*	203
1976-77	Phil Ford*	217
1977-78	Phil Ford*	172
1978-79	Mike O'Koren	99
1979-80	Mike O'Koren	104
1980-81	Jimmy Black	
1981-82	Jimmy Black*	213
1982-83	Matt Doherty	
1983-84	Matt Doherty	
1984-85	Kenny Smith	235
1985-86	Kenny Smith	210
1986-87	Kenny Smith	209
1987-88	Jeff Lebo	
1988-89	Steve Bucknall	196
1989-90	King Rice	217
1990-91	King Rice	207
1991-92	Derrick Phelps	207
1992-93	Derrick Phelps	196
1993-94	Derrick Phelps	
1994-95	Jeff McInnis	
1995-96	Jeff McInnis	
1996-97	Ed Cota*	
1997-98	Ed Cota*	
1998-99	Ed Cota*	
1999-00	Ed Cota*	
2000-01	Ronald Curry	
2001-02	Adam Boone	
2002-03	Raymond Felton	
2003-04	Raymond Felton*	
2004-05	Raymond Felton*	
2005-06	Bobby Frasor	136

STEALS		
Year	Player	Steals
1975-76	Walter Davis	71
1976-77	Walter Davis	
1977-78	Dudley Bradley	61
1978-79	Dudley Bradley*	97
1979-80	Mike O'Koren	43
1980-81	Jimmy Black	64
1981-82	Jimmy Black	58
1982-83	Michael Jordan	78
1983-84	Michael Jordan	50
1984-85	Kenny Smith	64
1985-86	Steve Hale	55
1986-87	Kenny Smith	
1987-88	Scott Williams	45
1988-89	Rick Fox	
1989-90	Rick Fox	
	King Rice	54
1990-91	Rick Fox	
1991-92	Derrick Phelps	
1992-93	George Lynch	
1993-94	Derrick Phelps	60
1994-95	Jerry Stackhouse	
1995-96	Jeff McInnis	38
1996-97	Ed Cota	57
1997-98	Ed Cota	
1998-99	Ademola Okulaja	
1999-00	Joseph Forte	
2000-01	Joseph Forte	
2001-02	Jason Capel	
2002-03	Raymond Felton	
2003-04	Raymond Felton	
2004-05	Raymond Felton	
2005-06	Tyler Hansbrough	38

\*Denotes ACC leader #Denotes NCAA leader

Mitch Kupchak ......32

Tommy LaGarde ......31

Jeff Wolf ......23

Player

Year

1975-76

1976-77

1977-78

## BESTS VS. THE ACC



### **BOSTON COLLEGE**

Most Points: 26 by Tyler Hansbrough, Jan. 25, 2006 at Chapel Hill Most Rebounds: 11 by Tyler Hansbrough, March 11, 2006 at

Greensboro (ACC Tournament)

Most Assists: 4 by Bobby Frasor, Jan. 25, 2006 at Chapel Hill; 4 by Bobby Frasor, March 11, 2006 at Greensboro (ACC Tournament)

Most Steals: 2 by four players

Most Blocked Shots: 3 by Reyshawn Terry, Jan. 25,

2006 at Chapel Hill

Most Three—Point Field Goals: 4 by David Noel, March 11, 2006 at Greensboro (ACC Tournament); 4 by Wes Miller, March 11, 2006 at Greensboro (ACC Tournament)

Most Points by BC vs. UNC: 23 by Craig Smith, March 11, 2006 at Greensboro (ACC Tournament) Most Rebounds by BC vs. UNC: 11 by Craig Smith, March 11, 2006 at Greensboro (ACC Tournament) Most Assists by BC vs. UNC: 11 by Louis Hinnant, March 11, 2006 at Greensboro (ACC Tournament)



### **CLEMSON**

Most Points: 45 by Lennie Rosenbluth, Jan. 14, 1956 at Clemson; 45 by Lennie Rosenbluth, March 7, 1957 at Raleigh (ACC Tournament)

Most Rebounds: 27 by Billy Cunningham, Feb. 16, 1963 at Charlotte (North–South Doubleheader)
Most Assists: 13 by Steve Hale, Feb. 23, 1985 at Chanel Hill

Most Steals: 6 by Dudley Bradley, Jan. 27, 1979 at Clemson

Most Blocked Shots: 6 by Brendan Haywood, Jan. 17, 2001 at Chapel Hill

Most Three-Point Field Goals: 8 by Jeff McInnis, Feb. 14, 1996 at Clemson; 8 by Rashad McCants, March 2, 2004 at Chapel Hill

Most Points by Clemson vs. UNC: 35 by Butch Zatezalo, Feb. 15, 1969

Most Rebounds by Clemson vs. UNC: 21 by Earle Maxwell, Feb. 18, 1961 and Dale Davis, Feb. 1, 1989 Most Assists by Clemson vs. UNC: 12 by Grayson Marshall, Jan. 28, 1987



## DUKE

Most Points: 40 by Lennie Rosenbluth, March 1, 1957 at Durham; 40 by Charles Scott, March 8, 1969 at

Charlotte (ACC Tournament)

Most Rebounds: 24 by Sean May, March 6, 2005 at Chapel Hill

Most Assists: 13 by Steve Hale, March 3, 1984 at Chapel Hill; 13 by Ed Cota, March 4, 2000 at Durham Most Steals: 7 by Dudley Bradley, March 3, 1979 at Greensboro (ACC Tournament)

Most Blocked Shots: 6 by Brendan Haywood, March 4, 2000 at Durham

Most Three-Point Field Goals: 6 by Hubert Davis, March 8, 1992 at Durham

**Most Points by Duke vs. UNC:** 40 by Art Heyman, Feb. 23, 1963

**Most Rebounds by Duke vs. UNC:** 24 by Art Heyman, Feb. 23, 1963

Most Assists by Duke vs. UNC: 14 by Kevin Billerman, March 2, 1974



## FLORIDA STATE

Most Points: 36 by Joseph Forte, Feb. 22, 2001 at Chapel Hill Most Rebounds: 16 by Rasheed Wallace, March 11, 1994 at Charlotte

Most Assists: 14 by Ed Cota, Jan. 24, 1998 at Chapel Hill

Most Steals: 7 by George Lynch, Jan. 27, 1993 at Chapel Hill

Most Blocked Shots: 7 by Brendan Haywood, Jan. 20. 2001 at Tallahassee

**Most Three–Point Field Goals:** 8 by Hubert Davis, Feb. 27, 1992 at Tallahassee; 8 by Dante Calabria, Jan. 25, 1995 at Chapel Hill

Most Points by FSU vs. UNC: 30 by Tim Pickett, Jan. 22, 2004 at Tallahassee

**Most Rebounds by FSU vs. UNC:** 12 on three occasions, most recently by Douglas Edwards, Feb. 27, 1993 at Tallahassee

Most Assists by FSU vs. UNC: 11 by Kerry Thompson, Jan. 22, 1997 at Tallahassee



## **GEORGIA TECH**

Most Points: 42 by Shammond Williams, Feb. 8, 1998, at Atlanta Most Rebounds: 17 by Eric Montross, March 14, 1993 at Charlotte (ACC

Tournament)

Most Assists: 12 by Ed Cota, Dec. 22, 1998 at Atlanta

Most Steals: 9 by Derrick Phelps, Feb. 2, 1992 at Atlanta

**Most Blocked Shots:** 5 by Warren Martin, Jan. 27, 1985 at Chapel Hill; 5 by Rasheed Wallace, Jan. 11, 1995 at Chapel Hill; 5 by Brendan Haywood, Feb. 3, 2001, at Chapel Hill

**Most Three–Point Field Goals:** 8 by Shammond Williams, Feb. 8, 1998 at Atlanta

Most Points by Georgia Tech vs. UNC: 37 by

Dennis Scott, Feb. 1, 1990 at Atlanta

Most Rebounds by Georgia Tech vs. UNC: 18 by

Alvin Jones, Feb. 3, 2001

Most Assists by Georgia Tech vs. UNC: 17 by Kenny Anderson, Feb. 1, 1990



### MARYLAND

Most Points: 40 by Billy Cunningham, Dec. 18, 1963 at Chapel Hill Most Rebounds: 30 by Rusty Clark, Feb. 21, 1968 at Chapel Hill

Most Assists: 11 by Steve Bucknall, Jan. 11, 1989 at Chapel Hill; 11 by Ed Cota, Jan. 13, 1999 at Chapel

Most Steals: 7 by Derrick Phelps, Feb. 10, 1994 at Chapel Hill

Most Blocked Shots: 6 by Kevin Salvadori, Jan. 9, 1993 at Chapel Hill

Most Three Point Field Goals: 6 by Rick Fox, Jan. 10, 1990 at College Park

Most Points by Maryland vs. UNC: 38 by Jim O'Brien, Jan. 27, 1973

Most Rebounds by Maryland vs. UNC: 21 by Len Elmore. Feb. 13. 1974

**Most Assists by Maryland vs. UNC:** 14 by Steve Blake, Jan. 9, 2002



## <u>MIAMI</u>

Most Points: 25 by Tyler Hansbrough, Jan. 14, 2006 at Chapel Hill and Feb. 12, 2006 at Coral Gables, Fla.

Most Rebounds: 15 by Sean May, Jan. 22, 2005 at Chapel Hill

Most Assists: 6 by Raymond Felton, Jan. 22, 2005 at Chapel Hill and Bobby Frasor, Jan. 14, 2006 at Chapel Hill

Most Steals: 3 by Jawad Williams, Jan. 22, 2005 at Chapel Hill

Most Blocked Shots: 3 by Sean May, Jan. 22, 2005 at Chapel Hill

Most Three-Point Field Goals: 3 by Reyshawn Terry, Jan. 14, 2006 at Chapel Hill

Most Points by Miami vs. UNC: 30 by Guillermo Diaz, Jan. 22, 2005 at Chapel Hill

Most Rebounds by Miami vs. UNC: 9 by Gary Hamilton, Jan. 14, 2006 at Chapel Hill

Most Assists by Miami vs. UNC: 6 by Anthony Harris, Jan. 14, 2006 at Chapel Hill



## NC STATE

Most Points: 36 by Antawn Jamison, Jan. 21, 1998 at Raleigh Most Rebounds: 18 by Billy Cunningham, Jan. 13, 1965 at Chapel

Hill

**Most Assists:** 14 by Phil Ford, Feb. 23, 1977 at Chapel Hill



Most Steals: 6 by Michael Jordan, Feb. 18, 1984 at Chapel Hill; 6 by George Lynch, Jan. 7, 1993 at Raleigh

Most Blocked Shots: 8 by Warren Martin, Jan. 16, 1985 at Chapel Hill

Most Three Point Field Goals: 8 by Raymond Felton, Jan. 26, 2003 at Raleigh

Most Points by NC State vs. UNC: 37 by Rodney Monroe, Feb. 6, 1991

Most Rebounds by NC State vs. UNC: 24 by Ronnie Shavlik, Dec. 31, 1955

Most Assists by NC State vs. UNC: 13 by Nate McMillan, Feb. 16, 1985



### **VIRGINIA**

Most Points: 41 by Charles Scott, March 5, 1970 at Charlotte (ACC Tournament)

Most Rebounds: 25 by Lennie Rosenbluth, Jan. 11, 1955 at Chapel Hill Most Assists: 10 by George Karl, Feb. 24, 1973 at

Most Assists: 10 by George Karl, Feb. 24, 1973 at Charlottesville; 10 by Ed Cota vs. Virginia, March 7, 1997 at Greensboro (ACC Tournament); 10 by Ed Cota, Jan. 18, 2000 at Charlottesville

Most Steals: 6 by Al Wood, Feb. 3, 1981 at Chapel Hill; 6 by Michael Jordan, Jan. 15, 1983 at Chapel Hill Most Blocked Shots: 6 by Rasheed Wallace, Feb. 19, 1994 at Chapel Hill; 6 by Rasheed Wallace Feb. 19, 1995 at Charlottesville

Most Three-Point Field Goals: 5 by Joe Wolf, March 7, 1987 at Landover, Md. (ACC Tournament); 5 by Rick Fox, March 9, 1990 at Charlotte (ACC Tournament); 5 by Donald Williams, Jan. 18, 1995 at Chapel Hill; 5 by David Noel, March 1, 2006 at Chapel Hill

Most Points by Virginia vs. UNC: 45 by Buzzy Wilkinson. Feb. 8. 1954

**Most Rebounds by Virginia vs. UNC:** 19 by Ralph Sampson, Jan. 9, 1982

Most Assists by Virginia vs. UNC: 12 by John Johnson, March 7, 1987



## **VIRGINIA TECH**

Most Points: 20 by Tyler Hansbrough, Jan. 10, 2006 at Blacksburg, Va. Most Rebounds: 9 by Tyler

Hansbrough, Jan. 10, 2006 at Blacksburg, Va. **Most Assists:** 6 by Bobby Frasor, Jan. 10, 2006 at Blacksburg, Va.

Most Steals: 2 by four players, most recently by Quentin Thomas, Jan. 10, 2006 at Blacksburg, Va. Most Blocked Shots: 5 by Jawad Williams, Dec. 19, 2004 at Blacksburg, Va.

Most Three–Point Field Goals: 3 by Raymond Felton, Dec. 19, 2004 at Blacksburg, Va.

Most Points by Virginia Tech vs. UNC: 21 by Zabian Dowdell, Dec. 19, 2004 at Blacksburg, Va. Most Rebounds by Virginia Tech vs. UNC: 6 by Jamon Gordon, Jan. 10, 2006 at Blacksburg, Va. Most Assists by Virginia Tech vs. UNC: 4 by Carlos Dixon, Dec. 19, 2004 at Blacksburg, Va. and Jamon



## **WAKE FOREST**

Gordon, Jan. 10, 2006 at Blacksburg, Va.

Most Points: 43 by Charles Scott, Jan. 17, 1970 at Chapel Hill Most Rebounds: 19 by Billy

Cunningham, Feb. 9, 1965 at Chapel Hill

Most Assists: 13 by Ed Cota, Feb. 12, 2000 at
Chapel Hill

Most Steals: 7 by Dudley Bradley, Dec. 1, 1978 at

Greensboro (Big Four Tournament)

Most Blocked Shots: 5 by Warren Martin, Feb. 8,
1986 at Chapel Hill

Most Three–Point Field Goals: 6 by Joseph Forte, Feb. 12, 2000 at Chapel Hill

Most Assists by Wake Forest vs. UNC: 17 by Tyrone Bogues, Feb. 8, 1986

**Note:** Single-game bests vs. ACC teams reflect stats only from ACC regular-season or Tournament games.



## 30 POINTS/15 REBOUNDS/10 ASSISTS

## **30-POINT GAMES**

Date and Site Dec. 16, 1965 at Chapel Hill

Dec. 10, 1964 at Chapel Hill

Dec. 4, 1956 at Chapel Hill


Points	Player
49	Bob Lewis
48 47	Billy Cunningham Lennie Rosenbluth
45	George Glamack
45	Lennie Rosenbluth
45 45*	Lennie Rosenbluth Lennie Rosenbluth
43	Bob Lewis
43	Charles Scott
42 41*	Shammond Williams Charles Scott
41	Kenny Smith
40 40	Lennie Rosenbluth Billy Cunningham
40*	Charles Scott
40	Tyler Hansbrough
39^ 39	Lennie Rosenbluth Dennis Wuycik
39^	Al Wood
39 38*	Michael Jordan Lennie Rosenbluth
38	Billy Cunningham
38	Larry Miller
38 37#	Joseph Forte York Larese
37	Bob Lewis
36#	Lennie Rosenbluth
36 36	York Larese Billy Cunningham
36	Bob Lewis
36	Charles Scott
36^ 36	Mitch Kupchak Sam Perkins
36	Antawn Jamison
36 36	Antawn Jamison Antawn Jamison
36	Joseph Forte
35	Lennie Rosenbluth
35 35	Billy Cunningham Bob Lewis
35	Billy Cunningham
35	Bob Lewis Bob Lewis
35 35^	Charles Scott
35	Charles Scott
35 35	Mitch Kupchak Hubert Davis
35	Antawn Jamison
34 34*	Lennie Rosenbluth
34	Billy Cunningham Bob Lewis
34	Bob Lewis
34 34	Bob Lewis Charles Scott
34	Charles Scott
34	Charles Scott
34~ 34	Bill Chamberlain Phil Ford
34	Al Wood
34 33	Hubert Davis Billy Cunningham
33	Billy Cunningham
33	Billy Cunningham
33 33	Billy Cunningham Billy Cunningham
33	Larry Miller
33	Larry Miller
33 33	Bob Lewis Bob Lewis
33	Bob Lewis
33 33	Charles Scott Al Wood
33	Al Wood
33	Brad Daugherty
33* 33	Rasheed Wallace Antawn Jamison
33	Joseph Forte
32#	Lennie Rosenbluth
32 32	York Larese Doug Moe
32	Billy Cunningham
32 32	Billy Cunningham Charlie Shaffer
32	Larry Miller
32	Bob Lewis
32* 32	Larry Miller Larry Miller
32^	Charles Scott
32	Charles Scott

Opponent Florida State Tulane Furman Clemson Clemson William & Mary Clemson Richmond Wake Forest Georgia Tech Virginia Clemson Duke Maryland Duke Georgia Tech Canisius Creighton Virginia Georgia Tech South Carolina Virginia Virginia Tulsa Duke Wake Forest Utah South Carolina Clemson N.C. State Tulane Boston College Virginia Pittsburgh N.C. State Maryland Florida State Duke Wake Forest Virginia Wake Forest Wake Forest Virginia Clemson Tulane Duke Duke Clemson South Carolina William & Mary Wake Forest NYU N.C. State Duke Oregon Georgia Tech Duke South Florida Florida State Virginia Maryland Wake Forest Clemson Virginia Ohio State Oregon State Vanderbilt Utah South Carolina N.C. State Virginia Tech Virginia Fordham Maryland Duke Virginia Duke Marvland Duke Wake Forest Kentucky Tulane Richmond

Feb. 10, 1941 at Chapel Hill Jan. 14, 1956 at Clemson, S.C. Feb. 7, 1956 at Chapel Hill Mar. 7, 1957 at Raleigh, N.C. Dec. 8, 1965 at Chapel Hill Jan. 17, 1970 at Chapel Hill Feb. 8, 1998 at Atlanta, Ga. Mar. 5, 1970 at Charlotte, N.C. Jan. 28, 1987 at Clemson, S.C. Mar. 1, 1957 at Durham, N.C. Jan. 13, 1964 at Chapel Hill Mar. 8, 1969 at Charlotte, N.C. Feb. 15, 2006 at Chapel Hill Mar. 15, 1957 at Philadelphia, Pa. Dec. 12, 1970 at Charlotte, N.C. Mar. 28, 1981 at Philadelphia, Pa. Jan. 29, 1983 at Greensboro, N.C. Mar. 9, 1957 at Raleigh, N.C. Feb. 23, 1965 at Chapel Hill Jan. 28, 1967 at Chapel Hill Nov. 11, 2000 at Chapel Hill Dec. 29, 1959 at Raleigh, N.C. Feb. 3, 1966 at Chapel Hill Dec. 27, 1956 at Raleigh, N.C. Feb. 8, 1961 at Columbia, S.C. Feb. 20, 1965 at Charlotte, N.C. Feb. 14, 1967 at Raleigh, N.C. Dec. 20, 1969 at New Orleans, La. Mar. 22, 1975 at Providence, R.I. Jan. 15, 1983 at Charlottesville, Va Nov. 29, 1996 at Chapel Hill Jan. 21, 1998 at Raleigh, N.C. Feb. 14, 1998 at Chapel Hill Feb. 22, 2001 at Chapel Hill Feb. 9, 1957 at Chapel Hill Jan. 6, 1965 at Winston-Salem, N.C. Jan. 16, 1965 at Charlottesville, Va Feb. 9, 1965 at Chapel Hill Feb. 9, 1965 at Chapel Hill Feb. 22, 1966 at Chapel Hill Mar. 22, 1969 at Louisville, Ky Jan. 15, 1970 at Clemson, S.C. Feb. 14, 1976 at New Orleans, La. Mar. 8, 1992 at Durham, N.C. Feb. 5, 1998 at Chapel Hill Jan. 11. 1957 at Chapel Hill Mar. 5, 1964 at Raleigh, N.C. Dec. 4, 1965 at Chapel Hill Jan. 5, 1966 at Winston-Salem, N.C. Feb. 9, 1966 at New York, N.Y. Feb. 12, 1968 at Chapel Hill Jan. 4, 1969 at Chapel Hill Dec. 2, 1969 at Greensboro, N.C. Mar. 27, 1971 at New York, N.Y. Feb. 25, 1978 at Chapel Hill Dec. 3, 1979 at Tampa, Fla. Feb. 27, 1992 at Tallahassee, Fla. Jan. 19, 1963 at Charlottesville, Va. Feb. 7, 1963 at Chapel Hill Feb. 8, 1964 at Chapel Hill Feb. 14, 1964 at Charlotte, N.C. Jan. 16, 1965 at Charlottesville, Va. Dec. 6, 1965 at Columbus, Ohio Dec. 30, 1967 at Portland, Ore. Dec. 11, 1965 at Nashville, Tenn. Dec. 30, 1965 at Raleigh, N.C. Feb. 19, 1966 at Charlotte, N.C. Feb. 9. 1970 at Chapel Hill Feb. 3, 1979 at Charlotte, N.C. Feb. 3, 1981 at Chapel Hill Jan. 9, 1986 at New York, N.Y. Mar. 11, 1995 at Greensboro, N.C. Mar. 2, 1997 at Chapel Hill Jan. 24, 2001 at Chapel Hill Dec. 28, 1956 at Raleigh, N.C. Feb. 4, 1959 at Chapel Hill Feb. 6, 1959 at Durham, N.C. Feb. 9, 1963 at Chapel Hill Dec. 9, 1963 at Lexington, Ky. Dec. 16, 1963 at New Orleans, La. Dec. 8, 1965 at Chapel Hill Dec. 27, 1965 at Greensboro, N.C. Mar. 11, 1967 at Greensboro, N.C. Feb. 10, 1968 at Blacksburg, Va. Mar. 15, 1969 at College Park, Md. Jan. 3, 1970 at Charlotte, N.C.

Feb. 13, 1970 at Charlotte, N.C.

Jan. 19, 1977 at Raleigh, N.C



**Bob Lewis (left) and Billy** Cunningham, teammates in 1964-65, posted a combined 36 30-point games.



Sean May had 10 career 15rebound games, including a career-high 24 in the win over Duke in 2004-05 in Chapel Hill.

Key to symbols:

\*ACC Tournament game ^NCAA Tournament game #Dixie Classic game ~NIT game

(Rold indicates active player)

(Bold	indicates active player	)
32	Al Wood	Niagara
32*	Al Wood	Duke
32	Michael Jordan	Duke
32	Michael Jordan	Duke
32	Michael Jordan	N.C. State
32^	Shammond Williams	UNC Charlotte
32	Sean May	Florida State
31^	Lennie Rosenbluth	Michigan State
31	York Larese	Kansas State
31	Billy Cunningham	Duke
31	Billy Cunningham	Maryland
31	Bob Lewis	Vanderbilt
31	Larry Miller	Princeton
31*	Larry Miller	Wake Forest
31^	Bob Lewis	Boston College
31*	Larry Miller	Wake Forest
31	Charles Scott	Wake Forest
31	Robert McAdoo	N.C. State
31	George Karl	Virginia
31	Walter Davis	Duke
31	Mitch Kupchak	Houston
31*	Walter Davis	Wake Forest
31^	Mike O'Koren	UNLV
31	Phil Ford	Brigham Young
31	Mike O'Koren	Virginia Tech
31	Sam Perkins	St. John's
31	Brad Daugherty	UCLA
31	Brad Daugherty	Wake Forest
31	J.R. Reid	N.C. State
31^	J.R. Reid	Notre Dame
31	Kevin Madden	UT-Chattanooga
31	Scott Williams	Virginia
31	Antawn Jamison	Maryland
31	Antawn Jamison	Georgia Tech
31	Rashad McCants	Georgia Tech
30	Lennie Rosenbluth	Dartmouth
30	Lennie Rosenbluth	Virginia
30	Lennie Rosenbluth	Wake Forest
30#	York Larese	Villanova
30	York Larese	Wake Forest
30	York Larese	South Carolina
30	Billy Cunningham	Virginia Tech
30	Billy Cunningham	Vanderbilt
30	Billy Cunningham	Maryland
30	Bob Lewis	Ohio State
30	Larry Miller	Virginia Tech
30	Larry Miller	Clemson
30	Bill Bunting	Virginia Tech
30	Charles Scott	Georgia Tech
30	Bill Bunting	Maryland
30	Charles Scott	Virginia
30	Dennis Wuycik	Virginia
30	Dennis Wuycik	N.C. State
30^	Robert McAdoo	Louisville
30	Mitch Kupchak	Utah
30	Phil Ford	Wake Forest
30	Phil Ford	Wake Forest
30	Mitch Kupchak	Detroit

Phil Ford

Phil Ford

30

N.C. State

Virginia

Dec. 29, 1978 at Rochester, N.Y. Feb. 29, 1980 at Greensboro, N.C. Jan. 22, 1983 at Chapel Hill Mar. 5, 1983 at Durham, N.C. Feb. 18, 1984 at Chapel Hill Mar. 14, 1998 at Hartford, Conn. Mar. 3, 2005 at Chapel Hill Mar. 22, 1957 at Kansas City, Mo. Dec. 16, 1960 at Manhattan, Kan. Feb. 23, 1963 at Durham, N.C. Feb. 18, 1964 at College Park, Md. Dec. 14, 1964 at Greensboro, N.C. Jan. 2, 1967 at Chapel Hill Mar. 10, 1967 at Greensboro, N.C. Mar. 18, 1967 at College Park, Md. Mar. 7, 1968 at Charlotte, N.C. Feb. 5, 1970 at Winston-Salem, N.C. Feb. 7, 1972 at Chapel Hill Jan. 25, 1973 at Chapel Hill Mar. 2, 1974 at Chapel Hill Dec. 7, 1974 at Houston, Texas Mar. 6, 1975 at Greensboro, N.C. Mar. 26, 1977 at Atlanta, Ga. Dec. 28, 1977 at Honolulu, Hawaii Feb. 4, 1978 at Charlotte, N.C. Dec. 29, 1983 at New York, N.Y. Nov. 24, 1985 at Chapel Hill Jan. 11, 1986 at Greensboro, N.C. Jan. 18, 1987 at Chapel Hill Mar. 19, 1987 at East Rutherford, N.J. Nov. 18, 1988 at Chapel Hill Jan. 13, 1990 at Chapel Hill Jan. 6, 1996 at College Park, Md. Feb. 8, 1998 at Atlanta, Ga. Feb. 10, 2004 at Atlanta, Ga Dec. 21, 1956 at Boston, Mass Jan. 12, 1957 at Chapel Hill Feb. 26, 1957 at Winston-Salem, N.C. Dec. 30, 1960 at Raleigh, N.C. Feb. 11, 1961 at Winston-Salem, N.C. Feb. 17, 1961 at Charlotte, N.C. Jan. 18, 1964 at Chapel Hill Dec. 14, 1964 at Greensboro, N.C. Jan. 30, 1965 at College Park, Md. Dec. 6, 1965 at Columbus, Ohio Dec. 2, 1967 at Chapel Hill Jan. 13, 1968 at Clemson, S.C. Jan. 11, 1969 at Chapel Hill Jan 14 1969 at Atlanta Ga Feb. 1, 1969 at Chapel Hill Feb. 3, 1970 at Chapel Hill Dec. 15, 1970 at Chapel Hill Feb. 8, 1971 at Raleigh, N.C. Mar. 25, 1972 at Los Angeles, Calif. Dec. 28, 1974 at Greensboro, N.C. Jan. 2, 1976 at Greensboro, N.C. Jan. 14, 1976 at Chapel Hill Feb. 4, 1976 at Detroit, Mich Dec. 3, 1977 at Greensboro, N.C.

Feb. 18, 1978 at Chapel Hill

Charles Scott

32

Princeton

Davidson

Clemson

Virginia Tech

Duke

Rice

## 30 POINTS/15 RÉBOUNDS/10 ASSISTS



30*	Phil Ford
30	Sam Perkins
30	Sam Perkins
30	Brad Daugherty
30	J.R. Reid
30	J.R. Reid
30	Steve Bucknall
30	Hubert Davis
30	Hubert Davis
30	Rasheed Wallace
30	Rashad McCants

Wake Forest Rutgers Clemson Wake Forest Illinois LaSalle Clemson Wake Forest N.C. State Pittsburgh Clemson

Mar. 2, 1978 at Greensboro, N.C Dec. 22, 1980 at Charlotte, N.C. Feb. 2, 1983 at Clemson, S.C. Feb. 20, 1985 at Chapel Hill Dec. 19, 1987 at Champaign, III. Jan. 9, 1988 at Chapel Hill Feb. 1, 1989 at Chapel Hill Feb. 8, 1992 at Chapel Hill Feb. 22, 1992 at Chapel Hill Nov. 29, 1994 at Chapel Hill March 2, 2004 at Chapel Hill

## 15-REBOUND GAMES

No. <u>Player</u> 30 28 Rusty Clark Billy Cunningham 27 25 Billy Cunningham Lennie Rosenbluth 25 25 25 Lennie Rosenbluth Billy Cunningham Billy Cunningham Billy Cunningham 25 24 24 23 22 Billy Cunningham Sean May Billy Cunningham Billy Cunningham 21 21 Doug Moe Doug Moe 21 Billy Cunningham 21 21 21 Billy Cunningham Bobby Jones Mitch Kupchak 21 21 20 Sean May Lee Shaffer 20 Jim Hudock 20 20 20 Billy Cunningham Billy Cunningham Mitch Kupchak 20 Mike O'Koren 20 20 19 Serge Zwikker Antawn Jamison Joe Quigg 19 Doug Moe 19 Doug Moe 19 Billy Cunningham 19 Rusty Clark 19^ Robert McAdoo 19 Mitch Kupchak 19 Sean May 18 Doug Moe 18 Dick Kepley 18 Doug Moe 18# Doug Moe 18 Billy Cunningham 18 Billy Cunningham Billy Cunningham 18 18 Billy Cunningham 18 Billy Cunningham 18 Billy Cunningham 18 Billy Cunningham Larry Miller 18 18′ Rusty Clark Rusty Clark 18 18 Lee Dedmon 18 Robert McAdoo 18 Mitch Kupchak 184 Mike O'Koren 18\* **Brad Daugherty** Antawn Jamison 18\* 18 Sean May Lennie Rosenbluth 17 17\* Doug Moe 17 Doug Moe 17# Doug Moe 17 Jim Hudock Billy Cunningham 17 Billy Cunningham Billy Cunningham 17 Billy Cunningham 17 Billy Cunningham 17 Larry Miller 17 Larry Miller 17 Larry Miller 17 Rusty Clark Rusty Clark 17 17 Lee Dedmon 17 Lee Dedmon 17 17 Lee Dedmon Bobby Jones

Opponent Maryland Clemson South Carolina Virginia Virginia Tech South Carolina Tulane Georgia Duke Virginia Maryland Clemson Virginia South Carolina South Carolina Duke Tulane Duke Notre Dame South Carolina Duke Kentucky Clemson Southern California Dec. Virginia Furman Clemson Clemson Wake Forest Tulane Louisville Wake Forest Kentucky South Carolina LSU Creighton Villanova Clemson Maryland Clemson Tulane Notre Dame Clemson N.C. State Boston College Princeton Bowling Green Princeton Virginia Texas A&M Wake Forest Duke Duke Furman Virginia LSÜ Duke South Carolina Kentucky Yale South Carolina Virginia Virginia N.C. State Clemson N.C. State Virginia Tech Davidson Wake Forest

Florida State

Nebraska

Virginia

Detroit

Date and Site Feb. 21, 1968 at Chapel Hill Jan. 13, 1964 at Chapel Hill Feb. 16, 1963 at Charlotte, N.C. Dec. 9, 1954 at Chapel Hill Jan. 11, 1955 at Chapel Hill Jan. 18, 1964 at Chapel Hill Feb. 15, 1964 at Charlotte, N.C Dec. 10, 1964 at Chapel Hill Dec. 3, 1964 at Athens, Ga. Mar. 6, 2005 at Chapel Hill Feb. 20, 1963 at Chapel Hill Feb. 18, 1964 at College Park, Md. Mar. 5, 1959 at Raleigh, N.C. Jan. 14, 1961 at Charlottesville, Va. Feb. 15, 1963 at Charlotte, N.C Feb. 19, 1965 at Charlotte, N.C. Jan. 20, 1973 at Chapel Hill Feb. 14, 1976 at New Orleans, La. Dec. 14, 2003 at Chapel Hill Feb. 5, 2004 at Chapel Hill Jan. 2, 1960 at Charlotte, N.C. Jan. 15, 1962 at Chapel Hill Feb. 2, 1963 at Durham, N.C. Dec. 9. 1963 at Lexington, Ky Jan. 9, 1975 at Chapel Hill 13, 1979 at Chapel Hill 7, 1996 at Charlotte, N.C. Jan. 17, 1996 at Charlottesville, Va. Dec. 4, 1956 at Chapel Hill Feb. 19, 1960 at Charlotte, N.C Jan. 31, 1961 at Chapel Hill Feb. 9, 1965 at Chapel Hill Dec. 9, 1966 at Chapel Hill Mar. 25, 1972 at Los Angeles, Calif. Jan. 14, 1976 at Chapel Hill Dec. 4, 2004 at Chapel Hill Feb. 20, 1960 at Charlotte, N.C. Dec. 5, 1960 at Chapel Hill Dec. 19, 1960 at Omaha, Neb. Dec. 30, 1960 at Raleigh, N.C. Dec. 5, 1962 at Chapel Hill Jan. 14, 1963 at College Park, Md. Dec. 3, 1963 at Clemson, S.C. Dec. 16, 1963 at New Orleans, La. Jan. 4, 1964 at Greensboro, N.C. Feb. 14 1964 at Charlotte, N.C. Jan. 13, 1965 at Chapel Hill Dec. 17, 1966 at Greensboro, N.C Mar. 18, 1967 at College Park, Md. Dec. 30, 1968 at New York, N.Y. Dec. 30, 1969 at Greensboro, N.C Dec. 6, 1971 at Princeton, N.J. Feb. 21, 1976 at Chapel Hill Mar. 9, 1980 at Denton, Texas Mar. 8, 1985 at Atlanta, Ga. Mar. 8, 1998 at Greensboro, N.C. Feb. 9, 2005 at Durham, N.C. Dec. 4, 1956 at Chapel Hill Mar. 3, 1960 at Raleigh, N.C. Dec. 5, 1960 at Chapel Hill Dec. 31, 1960 at Raleigh, N.C. Feb. 17, 1961 at Charlotte, N.C. Dec. 17, 1962 at Lexington, Ky. Jan. 2, 1963 at Chapel Hill Dec. 2, 1963 at Chapel Hill Feb. 3, 1964 at Chapel Hill Feb. 23, 1965 at Chapel Hill Jan. 13, 1966 at Chapel Hill Feb. 18, 1966 at Charlotte, N.C. Jan. 11, 1967 at Chapel Hill Dec. 2, 1967 at Chapel Hill Mar. 16, 1968 at College Park, Md. Jan. 18, 1969 at Winston-Salem, N.C. 3, 1970 at Charlotte, N.C. Feb. 22, 1971 at Chapel Hill Jan. 6. 1973 at Greensboro, N.C.

Feb. 22, 1975 at Charlottesville, Va.

Feb. 4, 1976 at Detroit, Mich.

Al Wood Al Wood 17 Sam Perkins Sam Perkins 17 Eric Montross 17 Antawn Jamison 17 Ademola Okulaja 17 Brendan Haywood 17^ Sean May 16 Dick Kepley 16 Doug Moe 16 Doug Moe 16 Jim Hudock 16 16 Doug Moe Billy Cunningham 16 Billy Cunningham 16 16 Billy Cunningham Billy Cunningham 16 Billy Cunningham 16 Billy Cunningham Billy Cunningham Larry Miller 16 16 16 Rusty Clark 16 Rusty Clark 16\* Rusty Clark 16' Larry Miller 16 Rusty Clark 16 Bill Bunting 16 Bobby Jones 16 Bobby Jones 16 Bobby Jones 16 Robert McAdoo 16 James Worthy 16 Brad Daugherty 16 Brad Daugherty 164 Joe Wolf 16 George Lynch George Lynch 16 16 Rasheed Wallace 16\* Rasheed Wallace 16′ Antawn Jamison 16 Antawn Jamison 16 Brendan Haywood Joseph Forte 16 16 Jason Capel Jason Capel 16 Sean May 16 Sean May 15# Lee Shaffer 15 Lee Shaffer 15# Ken McComb 15 Doug Moe 15 Doug Moe 15 Jim Hudock 15 Jim Hudock 15 Billy Cunningham 15 Billy Cunningham 15\* Billy Cunningham 15 Billy Cunningham 15 Billy Cunningham 15 15 Billy Cunningham Larry Miller 15 Rusty Clark Rusty Clark 15 15 Larry Miller 15 Rusty Clark 15 Charles Scott 15 Rusty Clark 15^ 15~ Robert McAdoo Bobby Jones 15-Bobby Jones 15 Mitch Kupchak 15 Mitch Kupchak 15\* Mitch Kupchak Tommy LaGarde 15 Mitch Kupchak 15 Jeff Wolf 15\* Sam Perkins Sam Perkins 15' **Brad Daugherty** 15 J.R. Reid 15\* Rick Fox 15\* George Lynch 15 Antawn Jamison Antawn Jamison 15 15 Antawn Jamison 15 Antawn Jamison 15 Antawn Jamison 15 Antawn Jamison 15 15′ Ademola Okulaja Brendan Havwood

Sean May

Sean May

15

Duke

Miami

Wake Forest Oklahoma LSU Georgia Tech Georgia Tech Fla Internationa Maryland Iowa State Virginia Wake Forest Virginia Virginia Clemson Indiana Wake Forest Wake Forest Duke Virginia Maryland Duke William & Mary Penn State Virginia South Carolina St. Bonaventure Kentucky Duke Biscayne Virginia Tech Maryland Detroit Clemson Duke Ala.-Birmingham Ohio State Michigan Marshall Florida State Colorado Maryland Virginia Duke St. Joseph's Texas A&M Miami Virginia Minnesota Virginia Villanova N.C. State South Carolina Virginia N.C. State Georgia Notre Dame South Carolina Alabama Wake Forest N.C. State Virginia Maryland South Carolina Duke Vanderbilt Vanderbilt The Citadel Florida State Oral Roberts Purdue Virginia Virginia Tech Clemson South Florida Duke Yale Wake Forest N.C. State Louisville Duke Loyola-Marymount Virginia Maryland Texas Wake Forest Pittsburgh LSU Florida State Hampton Louisville Missouri

Jan. 22, 1981 at Winston-Salem, N.C. Mar. 21, 1981 at Salt Lake City, Utah Dec. 29, 1982 at Honolulu, Hawaii Jan. 29, 1984 at Chapel Hill Mar. 14, 1993 at Charlotte, N.C Feb. 15, 1997 at Atlanta, Ga Nov 16 1998 at Chanel Hill Feb. 26, 2000 at College Park, Md. Mar. 20, 2005 at Charlotte, N.C. Dec. 8, 1958 at Chapel Hill Feb. 11, 1960 at Chapel Hill Dec. 6, 1960 at Chapel Hill Jan. 14, 1961 at Charlottesville, Va Feb. 18, 1961 at Charlotte, N.C. Dec. 15, 1962 at Bloomington, Ind. Jan. 9, 1963 at Winston-Salem, N.C. Feb. 9, 1963 at Chapel Hill Feb. 23, 1963 at Durham, N.C Jan. 16, 1965 at Charlottesville, Va. Jan. 30, 1965 at Chapel Hill Feb. 27, 1965 at Chapel Hill Dec. 4, 1965 at Chapel Hill Dec. 3, 1966 at Greensboro, N.C. Feb. 6, 1968 at Chapel Hill Mar. 8, 1968 at Charlotte, N.C. Mar. 15, 1968 at Raleigh, N.C. Dec. 7, 1968 at Lexington, Ky. Jan. 4, 1969 at Chapel Hill Nov. 25, 1972 at Chapel Hill Dec. 9, 1972 at Charlotte, N.C. see State Dec. 5, 1973 at Chapel Hill Feb. 16, 1972 at College Park, Md. Dec. 15, 1979 at Chapel Hill Feb. 23, 1985 at Chapel Hill Mar. 2, 1986 at Durham, N.C Mar. 15, 1986 at Ogden, Ore. Dec. 22, 1992 at Columbus, Ohio Dec. 29, 1992 at Honolulu, Hawaii Jan. 2, 1994 at Chapel Hill Mar. 11, 1994 at Charlotte, N.C Mar. 15, 1997 at Winston-Salem, N.C. Feb. 14, 1998 at Chapel Hill Jan. 21, 1999 at Chapel Hill Feb. 1, 2001 at Chapel Hill Dec. 22, 2001 at Charlotte, N.C. Dec. 30, 2001 at Chapel Hill Jan. 7, 2004 at Chapel Hill Feb. 16, 2005 at Chapel Hill Dec. 28, 1959 at Raleigh, N.C. Feb. 25, 1960 at Chapel Hill Dec. 30, 1960 at Raleigh, N.C Jan. 18, 1961 at Raleigh, N.C. Feb. 8, 1961 at Columbia, S.C. Dec. 2, 1961 at Chapel Hill Feb 14 1962 at Raleigh N.C. Dec. 1, 1962 at Chapel Hill Jan. 5, 1963 at South Bend, Ind. Mar. 5, 1964 at Raleigh, N.C. Dec. 19, 1964 at Blacksburg, Va Jan. 6, 1965 at Winston-Salem, N.C. Feb. 17, 1965 at Raleigh, N.C. Feb. 22. 1966 at Chapel Hill Feb. 22, 1967 at Chapel Hill Feb. 28, 1968 at Chapel Hill Mar. 2, 1968 at Durham, N.C Dec. 9, 1968 at Charlotte, N.C. Dec. 9, 1968 at Charlotte, N.C. Dec. 22, 1969 at Chapel Hill Mar. 23, 1972 at Los Angeles, Calif. Mar. 17, 1973 at New York, N.Y. Mar. 16, 1974 at New York, N.Y. Jan. 22, 1975 at Chapel Hill Feb. 17, 1975 at Blacksburg, Va. Mar. 7, 1975 at Greensboro, N.C. Dec. 22, 1975 at Tampa, Fla. Feb. 28, 1976 at Chapel Hill Feb. 4, 1980 at Chapel Hill Mar. 6, 1981 at Landover, Md Jan. 19, 1983 at Chapel Hill Mar. 20, 1986 at Houston, Texas Jan. 10, 1987 at Durham, N.C. Mar. 19, 1988 at Salt Lake City, Utah Mar. 9, 1991 at Charlotte, N.C Mar. 12, 1993 at Charlotte , N.C. Dec. 30, 1995 at Austin, Texas Jan. 27, 1996 at Chapel Hill Nov. 29, 1996 at Chapel Hill Dec. 18, 1996 at Greensboro, N.C. Feb. 6, 1997 at Chapel Hill Dec. 16, 1997 at Chapel Hill Dec. 17, 1998 at Chapel Hill Mar. 17, 2000 at Birmingham, Ala Mar. 6, 2004 at Durham, N.C

17

Mitch Kupchak

Mitch Kupchak

Jan. 22, 2005 at Chapel Hill



# 30 POINTS/15 REBOUNDS/10 ASSISTS

	10	)-ASSIST GA	AMES
Assists	Player	Opponent	Date and Site
18	Raymond Felton	George Mason	Dec. 7, 2003 at Chapel Hill
17 17	Jeff Lebo Ed Cota	UT-Chattanooga UNLV	Nov. 18, 1988 at Chapel Hill Dec. 4, 1999 at Charlotte, N.C.
14	Phil Ford	Howard	Nov. 29, 1975 at Chapel Hill
14	Phil Ford	Brigham Young	Dec. 20, 1976 at Chapel Hill
14 14	Phil Ford Ed Cota	N.C. State Appalachian State	Feb. 23, 1977 at Chapel Hill Jan. 17, 1998 at Chapel Hill
14	Ed Cota	Florida State	Jan. 24, 1998 at Chapel Hill
14~	Raymond Felton	Wyoming	March 24, 2003 at Chapel Hill
13* 13	Larry Brown Steve Hale	South Carolina Duke	Feb. 28, 1963 at Raleigh, N.C. Mar. 3, 1984 at Chapel Hill
13	Kenny Smith	Oral Roberts	Dec. 8, 1984 at Chapel Hill
13	Kenny Smith	SMU	Jan. 13, 1985 at Greensboro, N.C.
13 13	Kenny Smith Steve Hale	The Citadel Clemson	Feb. 1, 1985 at Charlotte, N.C. Feb. 23, 1985 at Chapel Hill
13	Kenny Smith	UCLA	Nov. 24, 1985 at Chapel Hill
13	Jeff Lebo	Manhattan	Dec. 27, 1985 at Miami, Fla.
13 13	Kenny Smith King Rice	Miami (Fla.) Kentucky	Dec. 6, 1986 at Chapel Hill Dec. 27, 1989 at Louisville, Ky.
13	Jeff McInnis	Florida State	Jan. 25, 1995 at Chapel Hill
13	Shammond Williams	Richmond	Nov. 19, 1997 at Richmond, Va.
13 13	Ed Cota Ed Cota	N.C. State Georgia Tech	Jan. 21, 1998 at Raleigh, N.C. Feb. 8, 1998 at Atlanta, Ga.
13	Ed Cota	Hampton	Nov. 23, 1998 at Hampton, Va.
13	Ed Cota	Wake Forest	Feb. 12, 2000 at Chapel Hill
13 12	Ed Cota Phil Ford	Duke Wake Forest	Mar. 4, 2000 at Durham, N.C. Jan. 15, 1978 at Chapel Hill
12^	Kenny Smith	Notre Dame	Mar. 19, 1987 at East Rutherford, N.J.
12	King Rice	N.C. State	Jan. 20, 1990 at Raleigh, N.C.
12 12	Derrick Phelps Ed Cota	Houston Southern California	Dec. 13, 1992 at Chapel Hill Dec. 6, 1996 at Charlotte, N.C.
12	Ed Cota	Florida State	Dec. 20, 1997 at Tallahassee, Fla.
12	Ed Cota		Dec. 29, 1997 at Daytona Beach, Fla.
12 12	Ed Cota Ed Cota	Duke Georgia Tech	Feb. 5, 1998 at Chapel Hill Dec. 22, 1998 at Atlanta, Ga.
12	Ed Cota	Howard	Jan. 2, 2000 at Chapel Hill
12	Raymond Felton	Davidson	Nov. 24, 2003 at Charlotte, N.C.
12 12	Raymond Felton Raymond Felton	William & Mary	Nov. 28, 2004 at Chapel Hill Jan. 2, 2005 at Chapel Hill
12	Bobby Frasor	Saint Louis	Dec. 7, 2005 at Chapel Hill
11 11	Darrell Elston Darrell Elston	Clemson Georgia Tech	Jan. 9, 1974 at Clemson, S.C. Feb. 9, 1974 at Charlotte, N.C.
11	Phil Ford	Wake Forest	Jan. 15, 1975 at Winston-Salem, N.C.
11	Phil Ford		Dec. 20, 1975 at Johnson City, Tenn.
11 11	Phil Ford Walter Davis	Yale Tulane	Jan. 5, 1976 at Chapel Hill Feb. 12, 1977 at Greensboro, N.C.
11	Steve Hale	Fordham	Nov. 25, 1984 at Charlotte, N.C.
11	Kenny Smith	Stetson	Jan. 3, 1985 at Orlando, Fla.
11^ 11	Kenny Smith Jeff Lebo	Pennsylvania UCLA	Mar. 12, 1987 at Charlotte, N.C. Jan. 2, 1988 at Los Angeles, Calif.
11	Steve Bucknall	Maryland	Jan. 11, 1989 at Chapel Hill
11^ 11*	Steve Bucknall	UCLA	Mar. 19, 1989 at Atlanta, Ga.
11	King Rice Derrick Phelps	Virginia Wake Forest	Mar. 9, 1990 at Charlotte, N.C. Jan. 16, 1992 at Winston-Salem, N.C.
11	Derrick Phelps	Georgia Tech	Feb. 2, 1992 at Atlanta, Ga.
11 11	Jeff McInnis Jeff McInnis	Marshall South Carolina	Jan. 2, 1994 at Chapel Hill Dec. 2, 1994 at Charlotte, N.C.
11	Jeff McInnis	Clemson	Feb. 16, 1995 at Chapel Hill
11	Jeff McInnis	VMI	Feb. 22, 1996 at Chapel Hill
11^ 11	Jeff McInnis Ed Cota	New Orleans Maryland	Mar. 15, 1996 at Richmond, Va. Jan. 8, 1997 at Chapel Hill
11	Ed Cota	Duke	Mar. 2, 1997 at Chapel Hill
11	Ed Cota	Georgia	Nov. 18, 1998 at Chapel Hill
11 11*	Ed Cota Ed Cota	Maryland Duke	Jan. 13, 1999 at Chapel Hill Mar. 7, 1999 at Charlotte, N.C.
11	Ed Cota	Michigan State	Dec. 1, 1999 at Chapel Hill
11	Ed Cota	Indiana	Dec. 21, 1999 at East Rutherford, N.J.
11 11	Ed Cota Ed Cota	N.C. State Georgia Tech	Feb. 9, 2000 at Raleigh, N.C. Mar. 1, 2000 at Chapel Hill
11	Raymond Felton	Florida State	Dec. 22, 2002 at Tallahassee, Fla.
11 11~	Raymond Felton	N.C. A & T	Feb. 18, 2003 at Chapel Hill
11~	Raymond Felton Raymond Felton	Georgetown Wake Forest	Mar. 26, 2003 at Chapel Hill Dec. 20, 2003 at Chapel Hill
10	Johnny Yokley	Wake Forest	Feb. 9, 1965 at Chapel Hill
10 10	Eddie Fogler Steve Previs	Clemson N.C. State	Dec. 16, 1968 at Chapel Hill Dec. 18, 1971 at Greensboro, N.C.
10	George Karl	Duke	Mar. 3, 1973 at Durham, N.C.
10	Brad Hoffman	Utah	Dec. 28, 1974 at Greensboro, N.C.
10 10	Phil Ford Phil Ford	Seton Hall Clemson	Dec. 4, 1975 at New York, N.Y. Jan. 7, 1976 at Clemson, S.C.
10	Phil Ford	Maryland	Jan. 25, 1976 at Chapel Hill
10	Phil Ford	Wake Forest	Jan. 28, 1976 at Winston-Salem, N.C.
10 10*	Phil Ford Phil Ford	Miami of Ohio Clemson	Feb. 18, 1976 at Oxford, Ohio Mar. 5, 1976 at Landover, Md.
10	Phil Ford	Maryland	Jan. 22, 1977 at College Park, Md.
10	Phil Ford	Furman	Feb. 5, 1977 at Charlotte, N.C.
10^ 10	Phil Ford Jimmy Black	UNLV Clemson	Mar. 26, 1977 at Atlanta, Ga. Jan. 27, 1982 at Chapel Hill
10^	Jimmy Black	Villanova	Mar. 21, 1982 at Raleigh, N.C.
10	Matt Doherty	Clemson	Feb. 27, 1983 at Chapel Hill

10 10 10 10 10 10 10 10 10 10 10 10 10 1	Kenny Smith Kenny Smith Kenny Smith Kenny Smith Kenny Smith Jeff Lebo Jeff Lebo Jeff Lebo Steve Bucknall Steve Bucknall King Rice Derrick Phelps Derrick Phelps Derrick Phelps Derrick Phelps Jeff McInnis Ed Cota Ed Cota Ed Cota Ed Cota Ed Cota
10	Ed Cota
10	Ed Cota
10^	Ed Cota
10^	Ed Cota
10	Jason Capel
10*	Ronald Curry
10	Raymond Felton
10	Raymond Felton
10*	Raymond Felton
10	Raymond Felton
	urnament game
	ournament game
	assic game
~NIT gar	
(Bold inc	licates active player)

Duke	Jan. 19, 1985 at Chapel Hill
N.C. State	Jan. 4, 1986 at Chapel Hill
Maryland	Jan. 14, 1986 at College Park, Md.
Georgia Tech	Jan. 25, 1986 at Chapel Hill
SMU	Dec. 30, 1986 at Dallas, Texas
Maryland	Jan. 8, 1987 at Chapel Hill
E. Tennessee State	Feb. 18, 1987 at Chapel Hill
Duke	Jan. 21, 1988 at Chapel Hill
Wake Forest	Feb. 17, 1988 at Chapel Hill
Michigan	Mar. 23, 1989 at Lexington, Ky.
N.C. State	Feb. 6, 1991 at Raleigh, N.C.
Duke	Mar. 15, 1992 at Charlotte, N.C.
Florida State	Feb. 27, 1993 at Tallahassee, Fla.
Florida State	Jan. 26, 1994 at Tallahassee, Fla.
Florida State	Feb. 26, 1994 at Chapel Hill
UNC-Asheville	Dec. 31, 1994 at Chapel Hill
Duke	Feb. 2, 1995 at Durham, N.C.
Dartmouth	Dec. 16, 1995 at Chapel Hill
Florida State	Feb. 24, 1996 at Chapel Hill
Florida State	Feb. 6, 1997 at Chapel Hill
Virginia	Mar. 7, 1997 at Greensboro, N.C.
Fairfield	Mar. 13, 1997 at Winston-Salem, N.C
UCLA	Nov. 27, 1997 at Anchorage, Alaska
Clemson	Jan. 3, 1998 at Clemson, S.C.
Weber State	Mar. 11, 1999 at Seattle, Wash.
Purdue	Nov. 22, 1999 at Maui, Hawaii
Virginia	Jan. 18, 2000 at Charlottesville, Va.
Missouri	Mar. 17, 2000 at Birmingham, Ala.
Stanford	Mar. 19, 2000 at Birmingham, Ala.
Buffalo	Dec. 17, 2000 at Chapel Hill
Clemson	March 9, 2001 at Atlanta, Ga.
Penn State	Nov. 18, 2002 at Chapel Hill
Duke	March 9, 2003 at Chapel Hill
Maryland	March 14, 2003 at Greensboro, N.C.
Coastal Carolina	Dec. 30, 2003 at Chapel Hill
UNC Wilmington	Dec. 28, 2004 at Chapel Hill
NC State	Feb. 3, 2005 at Chapel Hill
Connecticut	Feb. 13, 2005 at Hartford, Conn.
Maryland	Feb. 27, 2005 at College Park, Md.

## 30-POINT/15-REBOUND/10-ASSIST TOTALS

### **30-POINT GAMES** Billy Cunningham .. Bobby Lewis Charles Scott .16 Lennie Rosenbluth Larry Miller Phil Ford .. Antawn Jamison York Larese Al Wood . Mitch Kupchak Brad Daugherty Hubert Davis Michael Jordan Sam Perkins J.R. Reid... Joseph Forte. Dennis Wuycik Bill Bunting . Walter Davis Robert McAdoo. Mike O'Koren .. Rasheed Wallace . Shammond Williams Rashad McCants .... Steve Bucknall Bill Chamberlin George Glamack George Karl ... Kevin Madden Doug Moe Lee Shaffer Kenny Smith Scott Williams Sean May Tyler Hansbrough .....

15-REB. GAMES	
Billy Cunningham3	8
Doug Moe1	ļ
Rusty Clark1	
Antawn Jamison1	
Mitch Kupchak1	
Sean May1	
Larry Miller	
Bobby Jones	
Jim Hudock	
Brad Daugherty	
Lee Dedmon	4
Robert McAdoo	4
Sam Perkins	4
Brendan Haywood	
George Lynch	
Lennie Rosenbluth	
Lee Shaffer	
Dick Kepley	
Mike O'Koren	4
Ademola Okulaja	
J.R. Reid	
Rasheed Wallace	
Al Wood	
Jason Capel	
Bill Bunting	
Joseph Forte	•
Rick Fox	
Tommy LaGarde	
Ken McComb	
Eric Montross	
Joe Quigg	
Charles Scott	
Jeff Wolf	
Joe Wolf	

Serge Zwikker..

10-ASSIST GAMES
Ed Cota32
Raymond Felton17
Phil Ford16
Kenny Smith13
Jeff McInnis10
Derrick Phelps7
Jeff Lebo6
Steve Bucknall4
King Rice4
Steve Hale3
Jimmy Black2
Darrell Elston2
Shammond Williams2
Larry Brown1
Jason Capel1
Ronald Curry1
Walter Davis1
Matt Doherty1
Eddie Fogler1
Brad Hoffman1
George Karl1
Steve Previs1
Johnny Yokley1
Bobby Frasor1

# History & Record Book ANNUAL TEAM STATISTICS



					CA	AROLINA	1'S A	NNUAL	TEAM ST	TATS					
<b>Year</b> 1946-47	GP	Field Goals Made-Att.	Pct.	3Pt. Field Made-Att	l Goals	Free Thro	ows	Rebounds Off-Def		A	то	BLK	STL	PF-D	<b>Points-Avg.</b> 1433-53.1
1947-48 1948-49															1452-53.8 1486-59.4
1949-50 1950-51 1951-52	25 27 27	614 682-2025	.336			416 402-709	.668							526	1652-57.0 1767-65.1 1741-64.5
1952-53	27	659				423									2014-74.6
1953-54	21	499-1322	.377			441-701	.629		859-40.9					478	1439-68.5
1954-55 1955-56	21 23	549-1386 623-1515	.396 .411			494-722 593-862	.684 .688		794-37.8 1106-48.1					396-21 417	1592-75.8 1839-80.0
1956-57	32	860-1996	.431			817-1165			1495-46.7					586	2537-65.5
1957-58 1958-59	26 25	642-1621 648-1509	.396 .429			583-840 501-742	.694 .691		1157-44.5 1132-45.3					493 444	1867-71.8 1797-71.9
1000 00	20	0101000	. 120			001712	.001		1102 10.0						1707 71.0
1959-60 1960-61	24 23	606-1467 664-1497	.413 .444			542-715 437-651	.758 .671		1101-45.9 1148-49.9					563 429	1754-73.1 1765-76.7
1961-62	17	450-959	.469			330-495	.667		708-41.6					374	1230-72.4
1962-63 1963-64	21 24	628-1368 731-1625	.459 .450			352-520 399-607	.676 .657		918-43.7 1171-48.8					390 477	1608-76.6 1861-77.6
1963-64	24	757-1625	.473			400-605	.661		1092-45.5					438	1914-79.8
1965-66	27	838-1620	.517			508-693	.783		1007-37.3					453	2184-80.9
1966-67 1967-68	32 32	1016-2154 1028-2261	.472 .455			598-894 624-916	.669 .681		1505-47.0 1511-47.2					598 570	2630-82.2 2680-83.8
1968-69	32	1094-2228	.491			656-912	.717		1468-45.9	485				584	2844-88.9
1969-70	27	931-1936	.481			537-747	.719		1236-45.8	403				530	2399-88.9
1970-71	32	1010-1935	.522			686-923	.743		1382-43.2	586				654	2706-84.6
1971-72 1972-73	31 33	1031-1954 1150-2181	.528 .527			700-942 496-703	.743 .706		1378-44.5 1405-42.6	683 855				641 675	2762-89.1 2796-84.7
1973-74	28	1015-1952	.520			407-577	.705		1144-40.9	677				574	2437-87.0
1974-75	31	1037-1933	.536			549-556	.701		1090-35.2	391			070	699	2417-78.0
1975-76 1976-77	29 33	966-1838 1054-1961	.526 .537			537-715 651-873	.751 .746		1086-37.4 1124-34.1	598 656		74 93	279 356	567 684	2469-85.1 2759-83.6
1977-78	31	1008-1895	.532			497-756	.657		1111-35.8	595		93	294	633-18	2513-81.1
1978-79	29	861-1614	.533			496-688	.721		936-32.3	428		112	278	533-8	2218-76.5
1979-80	29	838-1603	.523			448-669	.670		994-32.6	462		110	225	559-18	2124-73.2
1980-81 1981-82	37 34	1028-1969 895-1668	.522 .537			604-826 477-689	.731 .692		1264-34.2 999-29.4	545 583	438	146 110	272 239	636-17 471-6	2660-71.9 2269-66.7
1982-83	36	1072-2082	.515			629-849	.741		1268-35.2	597	509	173	248	673-19	2905-80.7
1983-84	31	966-1779	.543			551-704	.783		1073-34.6	605	476	157	221	499-10	2483-80.1
1984-85 1985-86	36 34	1039-1925 1197-2140	.540 .559			569-748 551-747	.761 .738		1215-33.8 1272-37.4	702 800	556 522	159 152	220 271	604-24 642-20	2647-73.5 2945-86.6
1986-87	36	1238-2304	.537	213-488	.436	596-826	.722		1329-36.9	782	567	103	319	662-15	3285-91.3
1987-88 1988-89	34 37	1013-1892 1228-2328	.535 .527	169-393 186-478	.430 .389	596-820 689-950	.727 .725		1175-34.6 1418-38.3	618 788	581 634	105 122	252 285	574-15 645-17	2791-82.1 3331-90.0
1900-09	31	1220-2320	.521	100-476	.509	009-930	.125		1410-30.3	700	034	122	203	040-17	3331-90.0
1989-90	34	1044-2098	.498	206-565	.365	525-765	.686		1281-37.7	594	584	114	309	607-21	2808-82.6
1990-91	35	1134-2257	.502	192-483	.398	607-866	.701		1455-41.6	699	566	148	315	574-6	3067-87.6
1991-92 1992-93	33 38	1039-2080 1219-2407	.500 .506	232-599 168-452	.387 .372	534-746 666-943	.716 .706		1264-38.3 1561-41.1	616 698	538 581	142 145	283 357	598-15 602-10	2756-83.5 3272-86.1
1993-94	35	1091-2188	.499	144-437	.330	670-1008			1531-43.7	649	532	219	285	579-11	2996-85.6
1994-95	34	1044-2055	.508	266-648	.410	517-763	.678	400.000	1290-37.9	576	437	177	211	476-5	2871-84.4
1995-96 1996-97	32 35	919-1869 1018-2124	.492 .479	235-593 188-506	.396 .372	411-613 485-713	.670 .680	420-823 530-925	1243-38.8 1455-41.6	559 632	429 495	110 142	172 261	471-6 547-10	2484-77.6 2709-77.4
1997-98	38	1131-2184	.518	185-511	.362	666-937	.711	490-1022	1512-39.8	699	493	188	259	533-13	3113-81.9
1998-99	34	868-1841	.471	175-460	.380	517-720	.718	435-923	1358-39.9	541	530	134	192	505-8	2428-71.4
1999-00	36	1014-2066	.491	169-492	.343	518-740	.700	438-956	1394-38.7	609	536	178	210	580-11	2715-75.4
2000-01	33	945-1972	.479	189-519	.364	532-794	.670	411-952	1363-41.3	576	518 461	184	244 167	576-8 508 14	2611-79.1
2001-02 2002-03	28 35	707-1612 900-2062	.439 .436	212-606 290-822	.350 .353	396-534 434-655	.690 .663	305-666 400-796	971-34.7 1196-34.2	477 555	461 522	99 163	167 293	508-14 601-8	2022-72.2 2524-72.1
2003-04	30	877-1913	.458	195-555	.351	515-749	.688	460-731	1191-39.7	540	462	120	285	554-11	2464-82.1
2004-05 2005-06	37 31	1128-2260 863-1809	.499 .477	277-687 215-573	.403 .375	724-998 519-733	.725 .708	502-997 432-805	1499-40.5 1237-39.9	706 552	594 512	142 127	362 242	662-9 531-6	3257-88.0 2460-79.4
2000-00	01	300 1003	.777	210-010	.010	010-100	., 00	TUZ 1000	1201 00.0	002	012	121	4-74	001-0	2700 70.7



# ANNUAL OPPONENT STATISTICS

					OI	PPONEN	ITS'	ANNUA	L TEAM S	TATS					
Year 1953-54 1954-55 1955-56 1956-57 1957-58 1958-59	GP 21 21 23 32 26 25	Field Goals Made-Att. 422-1320 563-1542 569-1636 720-2043 605-1563 627-1606	Pct. .320 .365 .348 .352 .387 .390	3Pt. Field Made-Att		Free Three Made-Att 491-725 471-625 495-747 658-956 475-602 375-598		Rebounds Off-Def	Tot-Avg. 797-37.9 993-47.3 991-43.1 1151-35.9 106140.8 1113-44.5	A	то	BLK	STL	<b>PF-D</b> 452 422-20 487 761 565 500	Points-Avg. 1335-63.6 1599-76.1 1633-71.0 2098-65.5 1688-64.9 1629-65.2
1959-60 1960-61 1961-62 1962-63 1963-64 1964-65 1965-66 1966-67 1967-68 1968-69	24 23 17 21 24 24 27 32 32 32	531-1415 549-1381 472-1042 576-1316 723-1657 752-1681 818-1709 873-1854 912-2052 937-2076	.375 .398 .453 .438 .436 .447 .479 .471 .444			432-634 414-605 291-475 335-483 413-602 359-531 369-551 531-772 492-708 547-781	.681 .684 .613 .694 .686 .676 .669 .688 .695		1019-42.5 922-40.1 720-42.4 878-41.8 1054-44.0 1035-39.0 1392-43.5 1370-42.8 1295-40.5	319				471 450 381 404 477 463 533 701 684 672	1494-62.3 1512-65.7 1235-72.6 1487-70.8 1859-77.5 1863-77.6 2005-75.3 2277-71.2 2316-72.4 2421-75.7
1969-70 1970-71 1971-72 1972-73 1973-74 1974-75 1975-76 1976-77 1977-78 1978-79	27 16 31 33 28 31 29 33 31 29	798-1810 437-1020 808-1918 967-2161 870-1895 1014-2154 886-1886 978-2050 875-1769 761-1620	.441 .428 .421 .447 .459 .471 .470 .477 .495			532-742 248-378 597-853 469-679 368-521 389-556 382-541 440-626 442-618 376-508	.717 .656 .700 .691 .706 .700 .706 .703 .715		1201-44.5 611-38.2 1153-37.2 1237-37.5 1049-37.5 1090-35.2 1010-34.8 1078-32.7 935-30.2 847-29.2	255 368 419 354 391 403 417 453 336			170 218 216 171	567 322 695 725 594 699 762 710-40 619-27	2128-78.8 1122-70.1 2213-71.4 2403-72.8 2108-75.3 2417-78.0 2154-74.3 2396-72.6 2192-70.7 1898-65.4
1979-80 1980-81 1981-82 1982-83 1983-84 1984-85 1985-86 1986-87 1987-88 1988-89	29 37 34 36 31 36 34 36 34 37	798-1610 975-2128 811-1742 945-2130 851-1892 989-2197 942-2163 1043-2210 939-2063 1147-2530	.496 .458 .466 .444 .450 .450 .436 .472 .455 .453	130-342 195-519 216-637	.380 .376 .339	375-542 394-579 263-407 476-701 308-476 398-600 462-672 479-689 417-605 439-648	.692 .680 .646 .679 .647 .663 .688 .695		861-29.7 1065-28.8 873-25.7 1151-32.0 940-30.3 1085-30.1 1108-32.6 1125-31.3 1043-30.7 1338-36.2	401 467 418 489 455 534 523 589 490 603	302 493 569 524 453 561 660 536 654		182 302 188 233 203 285 255 236 260 343	584-29 752-30 641-22 779-33 631-28 607-23 697-25 742-31 687-21 808-21	1971-68.0 2344-63.4 1885-55.4 2469-68.6 2010-64.8 2376-66.0 2346-69.0 2695-74.9 2490-73.2 2949-79.7
1989-90 1990-91 1991-92 1992-93 1993-94 1994-95 1995-96 1996-97 1997-98 1998-99	34 35 33 38 35 34 32 35 38 34	996-2168 974-2329 909-2093 978-2370 923-2336 960-2326 826-2004 867-2154 923-2403 822-2091	.459 .418 .434 .431 .395 .413 .412 .403 .384 .393	206-565 197-622 232-599 235-716 273-802 299-879 308-857 275-849 282-879 246-752	.365 .317 .387 .328 .340 .340 .359 .324 .321	452-652 362-568 444-630 405-603 414-636 297-423 313-469 325-523 366-542 316-480	.693 .637 .705 .672 .651 .702 .667 .621 .675	401-642 447-680 525-703 426-628	1281-35.1 1225-35.0 1119-33.9 1222-32.2 1234-35.3 1230-36.2 1043-32.6 1127-32.2 1228-32.3 1054-31.0	555 519 526 536 498 503 462 453 472 434	581 635 566 581 549 434 369 479 503 378	118 138 134 95 80 98 81 121	293 270 252 273 261 226 224 256 230 267	697-18 708-21 614-19 750-20 791-34 652-22 603-9 644-19 758-26 615-13	2650-77.9 2507-71.6 2494-75.6 2596-68.3 2533-72.4 2516-74.0 2273-71.0 2334-66.7 2494-65.6 2206-64.9
1999-00 2000-01 2001-02 2002-03 2003-04 2004-05 2005-06	36 33 28 35 30 37 31	953-2338 859-2196 803-1776 920-2103 799-1798 913-2274 779-1894	.408 .391 .452 .437 .444 .401	229-744 243-749 216-596 225-651 229-650 284-834 200-605	.308 .324 .362 .346 .352 .341	393-569 380-578 386-546 427-618 416-597 490-689 370-522	.691 .657 .707 .691 .697 .711	510-735 469-758 362-685 472-877 364-697 452-770 377-609	1245-34.6 1227-37.2 1047-37.4 1349-38.5 1061-35.4 1222-33.0 986-31.8	516 461 394 489 452 500 406	419 447 357 581 541 658 465	117 108 99 153 125 173 114	298 298 259 288 247 328 282	662-12 669-16 534-13 637-15 625-22 808-30 639-10	2528-70.2 2341-70.9 2208-78.9 2492-71.2 2243-74.8 2600-70.3 2128-68.6

## **UNC TEAM AWARDS**



## BURGESS McSWAIN ATHLETIC DIRECTOR'S SCHOLAR-ATHLETE AWARD

(Presented annually to the varsity team member recommended by coaches as one who best exemplifies the term "studentathlete.")

1985-86	Steve Hale
1986-87	Jeff Lebo
1987-88	Jeff Lebo
1988-89	Jeff Lebo
1989-90	Scott Williams
1990-91	Henrik Rodl
1991-92	Henrik Rodl
1992-93	Henrik Rodl
1993-94	Eric Montross
1994-95	Pearce Landry
1995-96	Dante Calabria
1996-97	Charlie McNairy
1997-98	Brad Frederick
1998-99	Brad Frederick
1999-00	Brian Bersticker
2000-01	Michael Brooker
2001-02	Will Johnson
2002-03	Will Johnson
2003-04	Phillip McLamb
2004-05	Byron Sanders
2005-06	Byron Sanders

## **BUTCH BENNETT AWARD**

(Given to the freshman member of the varsity or junior varsity who exemplifies determination, sportsmanship and sacrifice for the good of the team. Given in memory of a member of the 1967-68 freshman team who died of leukemia. Winner is determined by a vote of his teammates.)

who died c	of leukemia. Winne
mined by a	a vote of his teamn
1967-68	Lee Dedmon
1968-69	Steve Previs
1969-70	Donn Johnston
1970-71	Bobby Jones
1971-72	Brad Hoffman
1972-73	Tony Shaver
1973-74	Woody Coley
1974-75	Phil Ford
1975-76	Ged Doughton
1976-77	Mike O'Koren
1977-78	Al Wood
1978-79	Jimmy Black
1979-80	James Worthy
1980-81	Matt Doherty
1981-82	Michael Jordan
1982-83	Brad Daugherty
1983-84	Kenny Smith
1984-85	Ranzino Smith
1985-86	Jeff Lebo
1986-87	J.R. Reid
1987-88	Rick Fox
1988-89	Hubert Davis
1989-90	George Lynch
1990-91	Pat Sullivan
1991-92	Donald Williams
1992-93	Dante Calabria

## **Statistical Awards**

Team statistical awards such as the Mary Frances Andrews Award (best field goal percentage), the Martha Jordan Award (best free throw percentage) and the Oscar Vatz Award (most rebounds) are listed on p. 160-161 with the yearly statistical leaders.


Team captains are listed on p. 177-178.

1993-94	Rasheed Wallace
1994-95	Shammond Williams
1995-96	Antawn Jamison
1996-97	Ed Cota
1997-98	Brian Bersticker
1998-99	Kris Lang
1999-00	Jonathan Holmes
2000-01	Brian Morrison
2001-02	Jawad Williams
2002-03	David Noel
2003-04	Reyshawn Terry
2004-05	Marvin Williams
2005-06	Tyler Hansbrough

## **CARMICHAEL-COBB AWARD**

(Given by Whit Cobb in memory of Cartwright Carmichael and Jack Cobb, Carolina's first All-Americas and stars on the first national championship team in 1924. Awarded to the outstanding defensive player according to coaches' game statistics.)

0101.01.00.	
1967-68	Rusty Clark & Dick Grubar
1968-69	Bill Bunting
1969-70	Charles Scott
1970-71	Steve Previs
1971-72	Steve Previs
1972-73	Bobby Jones
1973-74	Bobby Jones
1974-75	Mickey Bell
1975-76	John Kuester
1976-77	John Kuester
1977-78	Dudley Bradley
1978-79	Dudley Bradley
1979-80	Mike O'Koren
1980-81	Al Wood



Michael Jordan was UNC's co-MVP with Sam Perkins in both 1983 and '84.


1981-82	Jimmy Black
1982-83	Matt Doherty
1983-84	Michael Jordan
1984-85	Steve Hale
1985-86	Steve Hale
1986-87	Joe Wolf
1987-88	Steve Bucknall
1988-89	Jeff Lebo
1989-90	King Rice



Byron Sanders won the Burgess McSwain Athletic Director's Scholar-Athlete Award twice and was named to the All-ACC Academic Team in 2005-06.



# History & Record Book UNC TEAM AWARDS



**Derrick Phelps won the Carmichael-Cobb** Award three times.

1990-91	Rick Fox
1991-92	Derrick Phelps
1992-93	Derrick Phelps
1993-94	Derrick Phelps
1994-95	Rasheed Wallace
1995-96	Dante Calabria
1996-97	Ademola Okulaja
1997-98	Vince Carter, Makhtar Ndiaye
1998-99	Brendan Haywood
1999-00	Brendan Haywood
2000-01	Brendan Haywood
2001-02	Kris Lang
2002-03	Raymond Felton
2003-04	Jackie Manuel
2004-05	Jackie Manuel
2005-06	Wes Miller


## **MOST VALUABLE PLAYER**

(Winner determined by a vote of team members.) 1950-51 Hugo Kappler 1951-52 Al Lifson

1952-53 Vince Grimaldi Jerry Vayda 1953-54 Lennie Rosenbluth 1954-55 1955-56 Lennie Rosenbluth 1956-57 Lennie Rosenbluth 1957-58 Pete Brennan Harvey Salz 1958-59 Lee Shaffer 1959-60

Doug Moe

Jim Hudock



David Noel was named team MVP in 2006.

Billy Cunningham

Billy Cunningham

1962-63 1963-64

1000 04	Dilly Cultillingham
1964-65	Billy Cunningham
1965-66	Bob Lewis
1966-67	Bob Lewis, Larry Miller
1967-68	Larry Miller
1968-69	Charles Scott
1969-70	Charles Scott
1970-71	Dennis Wuycik
1971-72	Robert McAdoo, Dennis Wuycik
1972-73	Bobby Jones
1973-74	Bobby Jones
1974-75	Mitch Kupchak
1975-76	Mitch Kupchak
1976-77	Walter Davis
1977-78	Phil Ford
1978-79	Dudley Bradley
1979-80	Mike O'Koren
1980-81	Al Wood
1981-82	James Worthy
1982-83	Michael Jordan, Sam Perkins
1983-84	Michael Jordan, Sam Perkins
1984-85	Brad Daugherty
1985-86	Brad Daugherty
1986-87	Kenny Smith
1987-88	J.R. Reid
1988-89	Steve Bucknall
1989-90	Rick Fox
1990-91	Rick Fox
1991-92	Hubert Davis
1992-93	George Lynch
1993-94	Derrick Phelps

1994-95	Jerry Stackhouse
1995-96	Jeff McInnis
1996-97	Antawn Jamison
1997-98	Antawn Jamison
1998-99	Ademola Okulaja
1999-00	Ed Cota
2000-01	Joseph Forte
2001-02	Jason Capel, Kris Lang
2002-03	Raymond Felton
2003-04	Rashad McCants
2004-05	Raymond Felton, Sean May
2005-06	David Noel

## JIMMIE DEMPSEY AWARD

(Originally given to the team's overall statistical leader, the Jimmie Dempsey Award was given to the team's most improved player beginning in 2006.)

1971-72	Dennis Wuycik
1972-73	<b>Bobby Jones</b>
1973-74	Darrell Elston
1974-75	Mitch Kupchak
1975-76	Walter Davis
1976-77	Walter Davis
1977-78	Mike O'Koren
1978-79	Mike O'Koren
1979-80	Mike O'Koren
1980-81	Al Wood

1981-82	Sam	Pei	rkins,	James	Worthy
1000	_	_			

1982-83	Sam Perkins
1983-84	Sam Perkins
1984-85	Brad Daugherty
1985-86	Steve Hale
1986-87	Joe Wolf
1987-88	J.R. Reid
1988-89	J.R. Reid
1989-90	Rick Fox
1990-91	Rick Fox
1991-92	George Lynch
1992-93	George Lynch,
1000 01	D D

1992-93 George Lynch, Brian Ree	se
---------------------------------	----

1002 00	Coorgo Lymon, Di
1993-94	Derrick Phelps
1994-95	Jerry Stackhouse
1995-96	Ademola Okulaja
1996-97	Vince Carter
1997-98	Vince Carter
1998-99	Ademola Okulaja
1999-00	Joseph Forte
2000-01	Joseph Forte
2001-02	Jason Capel
2002-03	Rashad McCants
2003-04	Rashad McCants
2004-05	Sean May
2005-06	Wes Miller

## **FOY ROBERSON AWARD**

(Most Inspirational Player Award in memory of a former basketball player who was killed in World War II. Voted upon by

teammates and coaches.)	_	
1942-43 George McCachren		


1943-44	Jack Fitch
1944-45	Jim Jordan
1945-46	<b>Bob Paxton</b>

1960-61

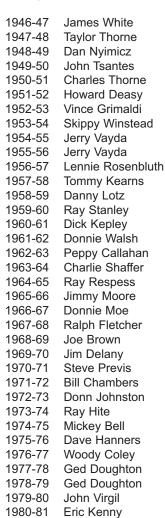
1961-62

## **UNC TEAM AWARDS**





2004-05 Outstanding Seniors Melvin Scott, Jackie Manuel and Jawad Williams





Dewey Burke won the Foy Roberson Award as UNC's most inspirational player in 2005-06.

1982-83	Cecil Exum
1983-84	Cecil Exum
1984-85	Steve Hale
1985-86	Steve Hale
1986-87	Dave Popson
1987-88	Jeff Lebo
1988-89	Steve Bucknall
1989-90	Jeff Denny
1990-91	King Rice
1991-92	George Lynch
1992-93	Derrick Phelps
1993-94	Brian Reese
1994-95	Pat Sullivan
1995-96	Webb Tyndall
1996-97	=
	Makhtar Ndiaye
1997-98	Ademola Okulaja
1998-99	Ademola Okulaja
1999-00	Jason Capel
2000-01	Jonathan Holmes
2001-02	Will Johnson
2002-03	Will Johnson
2003-04	Jackie Manuel
2004-05	Jackie Manuel
2005-06	Dewey Burke
	•

## RICK SHARP AWARD

(Award given in memory of Rick Sharp, the Emmy award-winning producer of CBS College Basketball and CBS Sports and a 1964 UNC graduate. Given to the player who contributed the most to the team in practice sessions and behind the scenes

ac actorninica by a vote or the team and		
coaches.	)	
1984-85	Cliff Morris	
1985-86	James Daye	
1986-87	Michael Norwood	
1987-88	Joe Jenkins	
1988-89	David May	
1989-90	Matt Wenstrom	
1990-91	Scott Cherry	
1991-92	Jason Burgess	
1992-93	Scott Cherry, Matt Wenstrom	
1993-94	Pat Sullivan	
1994-95	Charlie McNairy	
1995-96	David Neal	
1996-97	Charlie McNairy	
1997-98	Brad Frederick	
1998-99	Scott Williams	
1999-00	Michael Brooker	
2000-01	Jim Everett	
2001-02	Jonathan Holmes	
2002-03	Jonathan Holmes	

as determined by a vote of the team and

(Beginning in 2005-06, the Rick Sharp Award was given in conjunction with the Foy Roberson Award.)

Wes Miller

Wes Miller

2003-04

2004-05

1981-82

Cecil Exum



# History & Record Book HONOR ROLL

## NATIONAL PLAYERS OF THE YEAR

Jack Cobb: Helms Foundation, 1926

George Glamack: Helms Foundation, 1940, 1941

Lennie Rosenbluth: Helms Foundation, 1957

Phil Ford: USBWA, NABC, The Sporting News,

John Wooden Award, 1978

James Worthy: Helms Foundation, 1982 (co-win-

ner)

**Michael Jordan:** The Sporting News, 1983; The Sporting News, The Associated Press, United Press International, USBWA, NABC, Basketball Weekly,

John Wooden Award, Naismith Award, 1984

Kenny Smith: Basketball Times, 1987

Jerry Stackhouse: Sports Illustrated, 1995

Antawn Jamison: The Associated Press, John Wooden Award, Naismith Award, NABC, USBWA, The Sporting News, CBS/Chevrolet, Basketball America, Basketball Times, Basketball News, 1998



Frank J. McGuire: Coach

Dean Smith: Coach
Billy Cunningham: Player

Bernard Carnevale: Coach

Robert McAdoo: Player
Larry Brown: Coach
James Worthy: Player

ALL-AMERICAS

(All first-team selections unless otherwise noted)

Cartwright Carmichael: 1923, 1924

Jack Cobb: 1924, 1925, 1926 George Glamack: 1940, 1941

Jim Jordan: Helms Foundation, 1945 (2nd Team)

**John "Hook" Dillon:** The Sporting News, 1946; Maxwell, 1946; Converse, 1946

Maxwell, 1946; Converse,1946

Lennie Rosenbluth: Associated Press, 1956
(2nd Team), 1957; United Press International, 1956 (2nd Team), 1957; Helms Foundation

1956 (2nd Team), 1957; Helms Foundation, 1956, 1957; NEA, 1956 (3rd Team), 1957; Colliers, 1956 (3rd Team), 1957; Converse, 1956 (2nd Team), 1957; USBWA, 1957

**Tommy Kearns:** Converse, 1957 (2nd Team); Associated Press, 1958 (3rd Team)

Pete Brennan: Associated Press, 1958; The Sporting News, 1958; USBWA, 1958; Converse, 1958; United Press International, 1958 (2nd Team), Helms Foundation, 1958 (2nd Team)

Lee Shaffer: American Weekly, 1959 (3rd Team); USBWA, 1960

York Larese: Associated Press, 1959 (3rd Team); Coaches, 1960 (3rd Team), 1961 (2nd Team); The Sporting News, 1961 (2nd Team); NEA, 1961 (2nd Team); United Press International, 1961 (3rd Team); Converse, 1961 (2nd Team)

**Doug Moe:** The Sporting News, 1959 (2nd Team); USBWA, 1961, The Sporting News, 1961 (2nd Team)

**Billy Cunningham:** USBWA, 1964, 1965; Helms Foundation, 1965; The Sporting News, 1965 (2nd Team)



Phil Ford (center) won the Wooden Award and was the consensus National Player of the Year as a senior in 1978.

**Bob Lewis:** Helms Foundation, 1966, 1967; Associated Press, 1966 (2nd Team)

**Larry Miller:** USBWA, 1967, 1968; Helms Foundation, 1967, 1968;

Converse, 1967, 1968; Associated Press, 1968; United Press International, 1968; Coaches, 1968

Charles Scott: USBWA, 1969, 1970; Coaches, 1969, 1970; Helms Foundation, 1969, 1970; Converse, 1969, 1970; Basketball Weekly, 1969, 1970; NBA Coaches, 1970; Associated Press, 1970 (2nd Team); United Press International, 1970 (2nd Team); NEA, 1970

Bill Chamberlain: NBA Coaches, 1972 (2nd Team)
Robert McAdoo: NBA Coaches, 1972; Helms
Foundation, 1972; NEA, 1972; The Sporting News,
1972; Associated Press, 1972 (2nd Team)

Dennis Wuycik: Helms Foundation, 1972; Basketball

Weekly, 1972

Bobby Jones: USBWA, 1974; Coaches, 1974 (2nd Team); Associated Press, 1974 (2nd Team); United Press International, 1974 (2nd Team)

Mitch Kupchak: Citizen Savings (Helms Foundation), 1975, 1976; USBWA, 1976; Coaches, 1976; Converse, 1976; Associated Press, 1976 (2nd Team); United Press International, 1976 (2nd Team); Basketball Weekly, 1976 (3rd Team)

Phil Ford: Basketball Weekly, 1976, 1977, 1978; Coaches, 1976, 1977, 1978; Associated Press, 1976 (2nd Team), 1977, 1978; United Press International, 1976 (2nd Team), 1977 (2nd Team), 1978; Citizen Savings (Helms Foundation), 1976, 1977, 1978; Sporting News, 1976, 1977 (2nd Team), 1978; USBWA, 1977, 1978


**Tommy LaGarde:** The Sporting News, 1977 (2nd Team)

Mike O'Koren: Citizen Savings (Helms Foundation), 1978, 1979, 1980; Converse, 1978, 1979, 1980; Basketball Weekly, 1978 (2nd Team), 1979, 1980 (2nd Team); USBWA, 1979, 1980; The Sporting News, 1979, 1980; Coaches, 1979 (2nd Team), 1980 (2nd Team); United Press International, 1979 (2nd Team), 1980 (3rd Team)

Al Wood: Converse, 1980, 1981; USBWA, 1981; Citizen Savings (Helms Foundation), 1981; Associated Press, 1981 (2nd Team); NABC, 1981 (2nd Team)

James Worthy: USBWA, 1981, 1982; United Press International, 1982; NABC, 1982; The Sporting News, 1982; Basketball Weekly, 1982; Naismith, 1982; NBA Coaches, 1982; Converse, 1982; First Interstate Bank (Helms Foundation), 1982; Associated Press, 1982 (2nd Team)

Sam Perkins: USBWA, 1982, 1983, 1984; Converse, 1982, 1983, 1984; First Interstate Bank (Helms Foundation), 1982, 1983, 1984; United Press International, 1982 (2nd Team), 1983, 1984; Naismith, 1982 (2nd Team), 1983, 1984; The Sporting News, 1982 (2nd Team), 1983 (2nd Team), 1984 (2nd Team), 1982 (2nd Team), 1982 (2nd Team), 1982 (2nd Team), 1984 (2nd Team), 1984; NABC, 1982 (2nd Team), 1983 (2nd Team), 1984 (2nd Team), 1984; ABAUSA, 1983, 1984; Associated Press, 1983 (3rd Team), 1984; Basketball Times,



Raymond Felton, Sean May and Rashad McCants earned All-NCAA Final Four honors in 2005.

## HONOR ROLL



1983 (3rd Team), 1984; NBA Coaches, 1984

Michael Jordan: Associated Press, 1983, 1984; United Press International, 1983, 1984; The Sporting News, 1983, 1984; USBWA, 1983, 1984; NABC, 1983, 1984; Naismith, 1983, 1984; NBA Coaches, 1983, 1984; Basketball Weekly, 1983, 1984; ESPN, 1983, 1984; ABAUSA, 1983, 1984; Basketball Times, 1983, 1984; First Interstate Bank (Helms Foundation), 1983, 1984; Converse, 1983, 1984

Brad Daugherty: USBWA, 1986; Basketball Weekly, 1986; Associated Press, 1986 (2nd Team); United Press International, 1986 (2nd Team); NABC, 1986 (2nd Team); The Sporting News, 1986 (2nd Team)

Kenny Smith: Associated Press, 1987; United Press International, 1987; USBWA, 1987; NABC, 1987; Basketball Times, 1987; Basketball Weekly, 1987; The Sporting News, 1987; Naismith Board, 1987; First Interstate Bank (Helms Foundation), 1987; Converse, 1987

J.R. Reid: Associated Press, 1988; Basketball Weekly, 1988; USBWA, 1988; United Press International, 1988 (2nd Team); The Sporting News, 1988 (2nd Team); Basketball Times, 1988, 1989 (3rd Team); NABC, 1988, 1989 (3rd Team)

Rick Fox: Sporting News, 1991 (3rd Team)

Eric Montross: Naismith, 1994; Classic Games John R. Wooden All-America Team, 1993, 1994; Associated Press, 1993 (2nd Team), 1994 (2nd Team); NABC, 1993 (2nd Team), 1994; The Sporting News, 1993 (2nd Team), 1994 (2nd Team); Basketball Weekly, 1993 (2nd Team), 1994; United Press International, 1993 (3rd Team); Basketball Times, 1993 (3rd Team), 1994; USBWA, 1994 (Honorable Mention)

**George Lynch:** United Press International, 1993 (Honorable Mention)

**Derrick Phelps:** Associated Press, 1994 (Honorable Mention)

Jerry Stackhouse: Associated Press, 1995; United Press International, 1995; USBWA, 1995; NABC, 1995; John Wooden Team, 1995; The Sporting News, 1995 (2nd Team); Basketball Times, 1995 (2nd Team) Rasheed Wallace: The Sporting News, 1995; Basketball Times, 1995; John Wooden Team, 1995; Associated Press, 1995; John Wooden Team, 1995; John Wood

Associated Press, 1995 (2nd Team); United Press International, 1995 (2nd Team); USBWA, 1995 (2nd Team); NABC, 1995 (2nd Team)

Antawn Jamison: Basketball Weekly, 1996 (Honorable Mention); John Wooden Team, 1997; Associated Press, 1997 (2nd Team); NABC, 1997 (2nd Team); The Sporting News, 1997 (2nd Team); Basketball Weekly, 1997 (2nd Team); Basketball Times, 1997 (3rd Team); Associated Press, 1998; NABC, 1998; USBWA, 1998; John Wooden Team, 1998; The Sporting News, 1998; Basketball Times, 1998; Basketball Weekly, 1998; Basketball America, 1998; Basketball News, 1998

Vince Carter: John Wooden Team, 1998; Associated Press, 1998 (2nd Team); The Sporting News, 1998 (2nd Team); Basketball Times, 1998 (2nd Team); Basketball Weekly, 1998 (3rd Team); Basketball News, 1998 (2nd Team); USBWA, 1998 (2nd Team)

Shammond Williams: Basketball News, 1998 (3rd Team); Associated Press, 1998 (Honorable Mention); The Sporting News, 1998 (Honorable Mention); Basketball Weekly, 1998 (Honorable Mention)

Ed Cota: Basketball Weekly, 1998 (Honorable Mention); USBWA, 1999 (Honorable Mention); Basketball Times, 1999 (Honorable Mention); The Sporting News (Honorable Mention), 2000

Ademola Okulaja: USBWA, 1999 (Honorable Mention)
Brendan Haywood: The Sporting News, 2001 (2nd
Team); NABC (3rd Team)

Joseph Forte: Associated Press, 2001; NABC, 2001; USBWA, 2001; The Sporting News, 2001; Basketball Times, 2001; CBS Sportsline, 2001; ESPN, 2001



Dean Smith was named National Coach of the Year four times.

Sean May: Associated Press, 2004 (Honorable Mention); ESPN, 2004 (3rd Team); John Wooden Team, 2005; ESPN, 2005; Rupp, 2005; Associated Press, 2005 (2nd Team); Sports Illustrated, 2005 (2nd Team); USBWA, 2005 (2nd Team); The Sporting News (2nd Team); Basketball Times (2nd Team)

Rashad McCants: Associated Press, 2004 (3rd Team); Basketball Times, 2004 (2nd Team); CBS, 2004 (2nd Team); Sports Illustrated, 2004 (2nd Team); NABC, 2005 (3rd Team)

Raymond Felton: Associated Press, 2005 (3rd Team)
Tyler Hansbrough: The Sporting News, 2006; Rupp
Award, 2006; Associated Press, 2006 (3rd Team);
NABC (3rd Team), Basketball Times (3rd Team)

## FRESHMAN ALL-AMERICAS

Phil Ford: Basketball Weekly, 1975

Michael Jordan: Basketball Weekly, 1982; NBC,

1982

Brad Daugherty: Basketball Weekly, 1983 (2nd Team)

J.R. Reid: Basketball Times, 1987; Basketball

Weekly, 1987

Jerry Stackhouse: Basketball Weekly, 1994; Basketball Times, 1994

Rasheed Wallace: Basketball Weekly, 1994 (4th Team)

**Antawn Jamison:** Basketball Weekly, 1996 (2nd Team); Basketball Times, 1996 (2nd Team)

Ed Cota: Basketball Weekly, 1997; Basketball Times, 1997 (2nd Team)

Kris Lang: College Hoops Insider, 1999

Joseph Forte: The Sporting News, 2000; Basketball Times, 2000 (2nd Team)

**Marvin Williams:** Basketball Times, 2005; The Sporting News, 2005

Tyler Hansbrough: The Sporting News, 2006; Basketball Times, 2006

## NATIONAL COACHES OF THE YEAR

Frank McGuire: United Press International, 1957

Dean Smith: National Association of Basketball
Coaches, 1977; U.S. Basketball Writers Association,
Basketball Weekly, 1979; Medalist, 1982; Naismith,
1993

Bill Guthridge: National Association of Basketball

Coaches, Naismith Award, The Sporting News, CBS/Chevrolet, 1998

Matt Doherty: Associated Press, 2001

Roy Williams: Associated Press, USBWA, Rupp

Award, SportsIllustrated.com, 2006

## U.S. BASKETBALL WRITERS ASSOCIATION DISTRICT COACH OF THE YEAR

Dean Smith: 1993 Matt Doherty: 2001 Roy Williams: 2006

## JOE LAPCHICK TROPHY

(Top senior college basketball player)

Sam Perkins: 1984

## **BOB COUSY AWARD**

(Top college point guard)
Raymond Felton: 2005

## MOST VALUABLE PLAYERS OF REGULAR-SEASON TOURNAMENTS

Pete Brennan: Dixie Classic, 1957

Doug Moe: Dixie Classic, 1960

Bob Lewis: Tampa Invitational, 1966 (Co-Winner)

Larry Miller: Tampa Invitational, 1966 (Co-Winner);

Far West Classic, 1967

Al Wood: Kodak Classic, 1978

Jimmy Black: Cable Car Classic, 1981

Michael Jordan: Greece Invitational, 1983
Sam Perkins: Stanford Invitational, 1983; ECAC

Holiday Festival, 1983

Brad Daugherty: Great Alaska Shootout, 1985 Jeff Lebo: Central Fidelity Holiday Classic, 1987

Rick Fox: Diet Pepsi Tournament of Champions,

1988; Red Lobster Classic, 1990

**George Lynch:** Diet Pepsi Tournament of Champions, 1992

Eric Montross: Diet Pepsi Tournament of Champions,

1993

Jerry Stackhouse: Diet Pepsi Tournament of

Champions, 1994

Jeff McInnis: Diet Pepsi Tournament of Champions,

1995

Antawn Jamison: Harris Teeter Pepsi Challenge,





# History & Record Book HONOR ROLL

1996; Carrs Great Alaska Shootout, 1997; Harris

Teeter Pepsi Challenge, 1997

Ed Cota: Chase Preseason NIT, 1998

Jason Capel: Food Lion MVP Classic, 1998; Orange

Bowl Classic, 1999

Joseph Forte: Maui Classic, 1999; NABC Classic, 2000; Hardee's Tournament of Champions, 2000

Kris Lang: Food Lion MVP Classic, 1999

Kris Lang: Food Lion MVP Classic, 1999 Rashad McCants: Preseason NIT, 2002 Raymond Felton: Maui Invitational, 2004

## MOST VALUABLE PLAYERS OF POSTSEASON TOURNAMENTS

Lennie Rosenbluth: NCAA East Regional, 1957 Bob Lewis: NCAA East Regional, 1967

Rusty Clark: NCAA East Regional, 1968 Charles Scott: NCAA East Regional, 1969

Bill Chamberlain: NIT, 1971

Dennis Wuycik: NCAA East Regional, 1972
John Kuester: NCAA East Regional, 1977

Al Wood: NCAA West Regional, 197

James Worthy: NCAA East Regional, 1982; NCAA

Final Four, 1982

Brad Daugherty: NCAA Southeast Regional, 1985

George Lynch: NCAA East Regional, 1993

Donald Williams: NCAA Final Four, 1993

Jerry Stackhouse: NCAA Southeast Regional, 1995
Shammond Williams: NCAA East Regional, 1997
Antawn Jamison: NCAA East Regional, 1998

Joseph Forte: NCAA South Regional, 2000 Sean May: NCAA Syracuse Regional, 2005; NCAA

Final Four, 2005

### **ALL-SOUTHERN CONFERENCE TEAMS**

Cartwright Carmichael: 1922, 1923, 1924

Monk McDonald: 1922, 1924 Jack Cobb: 1924, 1925, 1926

**Bill Dodderer:** 1924, 1925, 1926 **Artie Newcombe:** 1926

Tom Alexander: 1932 Virgil Weathers: 1932 Jim McCachren: 1934 19

Jim McCachren: 1934, 1935, 1936 Stewart "Snooks" Aitken: 1935

Ivan "Jack" Glace: 1935

Earl Ruth: 1937 Paul Severin: 1940

George Glamack: 1940, 1941

Bob Rose: 1941, 1942

Boyce Box: 1944



Tyler Hansbrough was named a first-team All-America in 2006.

Bob Paxton: 1947, 1948
Coy Carson: 1949
Hugo Kappler: 1949

ALL-SOUTHERN CONFERENCE
TOURNAMENT TEAMS
(All first-team selections unless otherwise noted)
Cartwright Carmichael: 1924
Monk McDonald: 1924

Jack Cobb: 1925, 1926

Bunn Hackney: 1926, 1927 (2nd Team)

Artie Newcombe: 1926

Bill Dodderer: 1926 (2nd Team) John Purser: 1927 (2nd Team) Tom Alexander: 1932

Bernie Mock: 1944

Jim Jordan: 1945

Jim White: 1947

Manny Alvarez: 1945

John "Hook" Dillon: 1946

Virgil Weathers: 1932, 1933 (2nd Team), 1934
Wilmer Hines: 1932 (2nd Team), 1933 (2nd Team)
Stewart "Snooks" Aitken: 1934, 1935

Ivan "Jack" Glace: 1934, 1935 Jim McCachren: 1934, 1935, 1936 Melvin Nelson: 1935 (2nd Team)

Andy Bershak: 1936 (2nd Team), 1937 (2nd Team)
Earl Ruth: 1936 (2nd Team), 1937, 1938 (2nd Team)
Ramsay Potts: 1937 (2nd Team)

George Glamack: 1940, 1941 (2nd Team) Jimmy Howard: 1940 (2nd Team)

Bob Rose: 1941 Bernie Mock: 1944 Boyce Box: 1944

John Dewell: 1944 (2nd Team) Jack Fitch: 1944 (2nd Team) Manny Alvarez: 1945

Jim Jordan: 1945, 1946 (2nd Team) John Dillon: 1945 (2nd Team), 1946 (2nd Team)

Bob Paxton: 1945 (2nd Team), 1947, 1948

Horace "Bones" McKinney: 1946 (2nd Team)

Jim White: 1947

Jim Hamilton: 1947 (2nd Team)

## U.S. BASKETBALL WRITERS ASSOCIATION (USBWA) ALL-DISTRICT TEAMS

Lennie Rosenbluth: 1956, 1957

Pete Brennan: 1958 Lee Shaffer: 1960 York Larese: 1961

**Doug Moe:** 1961 **Billy Cunningham:** 1963, 1964, 1965

Bob Lewis: 1966 Larry Miller: 1967, 1968 Charles Scott: 1969, 1970 Dennis Wuycik: 1971, 1972 Robert McAdoo: 1972

George Karl: 1973 Bobby Jones: 1974 Mitch Kupchak: 1976 Phil Ford: 1976, 1977, 1978

Mike O'Koren: 1979, 1980 Al Wood: 1979, 1981 James Worthy: 1981, 1982 Sam Perkins: 1982, 1983, 1984

Michael Jordan: 1983, 1984 Brad Daugherty: 1985, 1986 Kenny Smith: 1985, 1986, 1987

Steve Hale: 1986
Joe Wolf: 1987

J.R. Reid: 1987, 1988, 1989

Jeff Lebo: 1988 Rick Fox: 1990, 1991 Hubert Davis: 1992 George Lynch: 1993 Eric Montross: 1993, 1994 Derrick Phelps: 1994

Jerry Stackhouse: 1995 Rasheed Wallace: 1995

**Antawn Jamison:** 1996, 1997, 1998

Jeff McInnis: 1996 Vince Carter: 1998

Ed Cota: 1998, 1999, 2000 (2nd Team)

Ademola Okulaja: 1999 Brendan Haywood: 2001 Joseph Forte: 2001

Sean May: 2004 (2nd Team), 2005 Rashad McCants: 2004, 2005 Raymond Felton: 2005

David Noel: 2006 Tyler Hansbrough: 2006

## NATIONAL ASSOCIATION OF BASKETBALL COACHES (NABC) ALL-DISTRICT TEAMS

(All first-team selections unless otherwise noted)

**Al Wood:** 1981

James Worthy: 1981 (2nd Team), 1982
Sam Perkins: 1982, 1983, 1984
Michael Jordan: 1983, 1984
Eric Montross: 1993, 1994

George Lynch: 1993 Derrick Phelps: 1994 (2nd Team) Jerry Stackhouse: 1995 Rasheed Wallace: 1995

Jeff McInnis: 1996 Dante Calabria: 1996 (2nd Team)

Antawn Jamison: 1996 (2nd Team), 1997, 1998 Vince Carter: 1998

Shammond Williams: 1998 (2nd Team)

Brendan Haywood: 2001

Joseph Forte: 2001

Rashad McCants: 2003 (2nd Team); 2004 (2nd

Team), 2005

Raymond Felton: 2004, 2005

Sean May: 2004 (2nd Team), 2005 (2nd Team)

Tyler Hansbrough: 2006

## REGULAR-SEASON ALL-TOURNAMENT TEAMS

(All first-team selections unless otherwise noted)

Lennie Rosenbluth: Dixie Classic, 1954, 1955, 1956

Pete Brennan: Dixie Classic, 1956, 1957; Kentucky

Invitational, 1957

Dick Kepley: Blue Grass Festival, 1958

Lee Shaffer: Dixie Classic, 1958, 1959; Kentucky Invitational, 1959

York Larese: Kentucky Invitational, 1959; Dixie

Classic, 1959, 1960

Doug Moe: Dixie Classic, 1960

Bob Lewis: Tampa Invitational, 1966

Larry Miller: Tampa Invitational, 1966; Far West

Classic, 1967

Charles Scott: Far West Classic, 1967; ECAC Holiday Festival, 1968; Carolina Classic, 1969

Bill Bunting: ECAC Holiday Festival, 1968
Bill Chamberlain: Carolina Classic, 1969; Big Four

Tournament, 1970

Dennis Wuycik: Big Four Tournament, 1971; Sugar

Dennis Wuycik: Big Four Tournament, 1971; Sugar Bowl Tournament, 1971

**Robert McAdoo:** Big Four Tournament, 1971; Sugar Bowl Tournament, 1971

George Karl: Big Four Tournament, 1971; Rainbow Classic. 1972

**Bobby Jones:** Big Four Tournament, 1972; Rainbow Classic. 1972

Ed Stahl: Big Four Tournament, 1972

Mitch Kupchak: International Christmas Tournament,

**Phil Ford:** International Christmas Tournament, 1974; Big Four Tournament, January 1976, November 1976

# History & Record Book HONOR ROLL

(2nd Team), 1977; Far West Classic, 1976; Rainbow Classic, 1977

Tommy LaGarde: Big Four Tournament, January 1976, November 1976 (2nd Team); Far West Classic, 1976

Walter Davis: Big Four Tournament, November 1976 (2nd Team); Far West Classic, 1976

**Mike O'Koren:** Big Four Tournament, November 1976 (2nd Team), 1977, 1978, 1979; Rainbow Classic,

1977; Kodak Classic, 1978 **Dudley Bradley:** Kodak Classic, 1978

Al Wood: Big Four Tournament, 1978, 1979; Kodak Classic, 1978; Great Alaska Shootout, 1980

James Worthy: Great Alaska Shootout, 1980; Big Four Tournament, 1980; Cable Car Classic, 1981

Sam Perkins: Great Alaska Shootout, 1980; Big Four Tournament, 1980 (2nd Team); Rainbow Classic, 1982; Greece Invitational, 1983; Stanford Invitational, 1983; ECAC Holiday Festival, 1983

Jimmy Black: Cable Car Classic, 1981

Michael Jordan: Rainbow Classic, 1982; Greece Invitational, 1983

**Buzz Peterson:** Greece Invitational, 1983; Stanford Invitational, 1983

Matt Doherty: Stanford Invitational, 1983; ECAC Holiday Festival, 1983

Brad Daugherty: ECAC Holiday Festival, 1983; Great Alaska Shootout, 1985; Orange Bowl Classic, 1985 Kenny Smith: Great Alaska Shootout, 1985; Dallas

Morning News Classic, 1986

Jeff Lebo: Orange Bowl Classic, 1985; Central Fidelity Holiday Classic, 1987

Joe Wolf: Dallas Morning News Classic, 1986 Scott Williams: Central Fidelity Holiday Classic, 1987;

Diet Pepsi Tournament of Champions, 1988

Rick Fox: Diet Pepsi Tournament of Champions,
1988; Maui Classic, 1989; Mile High Classic, 1989;
Red Lobster Classic, 1990

George Lynch: Diet Pepsi Tournament of Champions, 1990 & 1992; Red Lobster Classic, 1990; Kraft Rainbow Classic, 1992

Pete Chilcutt: Red Lobster Classic, 1990

**Eric Montross:** Diet Pepsi Tournament of Champions, 1991, 1992; Kraft Rainbow Classic, 1992

**Donald Williams:** Diet Pepsi Tournament of Champions, 1992, 1993; Preseason NIT, 1993

Jerry Stackhouse: Diet Pepsi Tournament of Champions, 1994

Rasheed Wallace: Diet Pepsi Tournament of Champions,

1994 **Jeff McInnis:** Diet Pepsi Tournament of Champions,

1994, 1995; Maui Classic, 1995

**Dante Calabria:** Diet Pepsi Tournament of Champions, 1995

Antawn Jamison: Diet Pepsi Tournament of Champions, 1995; Harris Teeter Pepsi Challenge, 1996; Carrs Great Alaska Shootout, 1997

Serge Zwikker: Harris Teeter Pepsi Challenge, 1996 Vince Carter: Carrs Great Alaska Shootout, 1997

**Ed Cota:** Carrs Great Alaska Shootout, 1997; Chase Preseason NIT, 1998; Harris Teeter Pepsi Challenge, 1998; Maui Invitational, 1999; Food Lion MVP Classic, 1999

Brendan Haywood: Chase Preseason NIT, 1998; Maui Invitational, 1999; NABC Classic, 2000

**Jason Capel:** Harris Teeter Pepsi Challenge, 1998; Food Lion MVP Classic, 1999

**Kris Lang:** Food Lion MVP Classic, 1999; Hardee's Tournament of Champions, 2000

Joseph Forte: Maui Invitational, 1999; NABC Classic, 2000; Hardee's Tournament of Champions, 2000

Raymond Felton: Preseason NIT, 2002; Maui

Invitational, 2004

Jackie Manuel: Preseason NIT, 2002
Rashad McCants: Preseason NIT, 2002; Maui

Invitational, 2004

### **POSTSEASON ALL-TOURNAMENT TEAMS**

(All first–team selections unless otherwise noted)
Lennie Rosenbluth: NCAA Final Four, 1957

Pete Brennan: NCAA Final Four, 1957 Bob Lewis: NCAA East Regional, 1967

Rusty Clark: NCAA East Regional, 1967, 1968; NCAA Final Four, 1967 (2nd Team)

Larry Miller: NCAA East Regional, 1967, 1968; NCAA Final Four, 1968

Charles Scott: NCAA East Regional, 1968, 1969;

NCAA Final Four, 1968 (2nd Team)

Bill Bunting: NCAA East Regional, 1969

Bill Chamberlain: NIT, 1971

Dennis Wuycik: NCAA East Regional, 1972 Robert McAdoo: NCAA East Regional, 1972; NCAA

Final Four, 1972 George Karl: NCAA East Regional, 1972; NIT, 1973

Bobby Jones: NIT, 1973 Brad Hoffman: NCAA East Regional, 1975

Mitch Kupchak: NCAA East Regional, 1975
Phil Ford: NCAA East Regional, 1975 (2nd Team)
Walter Davis: NCAA East Regional, 1977
John Kuester: NCAA East Regional, 1977
Mike O'Koren: NCAA Final Four, 1977

Al Wood: NCAA West Regional, 1981; NCAA Final Four, 1981

James Worthy: NCAA West Regional, 1981; NCAA East Regional, 1982; NCAA Final Four, 1982 Sam Perkins: NCAA West Regional, 1981; NCAA East Regional, 1982; NCAA Final Four, 1982 Jimmy Black: NCAA East Regional, 1982

Michael Jordan: NCAA Final Four, 1982; NCAA East Regional, 1983

**Brad Daugherty:** NCAA Southeast Sub-Regional, 1985; NCAA Southeast Regional, 1985; NCAA West Regional, 1986

**Kenny Smith:** NCAA Southeast Sub-Regional, 1985; NCAA Southeast Regional, 1985

J.R. Reid: NCAA East Regional, 1987; NCAA West Regional, 1988; NCAA Southeast Regional, 1989 Rick Fox: NCAA East Regional, 1991

Hubert Davis: NCAA East Regional, 1991

Eric Montross: NCAA Southeast Regional, 1992;
NCAA East Regional, 1993; NCAA Final Four, 1993

**George Lynch:** NCAA East Regional, 1993; NCAA Final Four, 1993

Donald Williams: NCAA East Regional, 1993; NCAA Final Four, 1993; NCAA Southeast Regional, 1995

Jerry Stackhouse: NCAA Southeast Regional, 1995

Rasheed Wallace: NCAA Southeast Regional, 1995

Shammond Williams: NCAA East Regional, 1997;

NCAA East Regional, 1998

Antawn Jamison: NCAA East Regional, 1997; NCAA
East Regional, 1998

Vince Carter: NCAA East Regional, 1997; NCAA East Regional, 1998

Regional, 1998; NCAA East Regional, 1997; NCAA East Regional, 1998; NCAA South Regional, 2000

Jason Capel: NCAA South Regional, 2000

Joseph Forte: NCAA South Regional, 2000 Sean May: NCAA Syracuse Regional, 2005; NCAA Final Four, 2005

Rashad McCants: NCAA Syracuse Regional, 2005; NCAA Final Four, 2005

Raymond Felton: NCAA Final Four, 2005

## COLLEGE SPORTS INFORMATION DIRECTORS OF AMERICA (CoSIDA) ACADEMIC ALL-AMERICA TEAMS

(All first-team selections unless otherwise noted)

Billy Cunningham: 1965
Charles Scott: 1970
Steve Previs: 1972
Dennis Wuycik: 1972
Kim Huband: 1972 (3rd Team)

Brad Hoffman: 1975



Ed Stahl: 1975

Tommy LaGarde: 1975, 1976 Bruce Buckley: 1976 (2nd Team)

Steve Hale: 1986 Henrik Rodl: 1993 (3rd Team)

Eric Montross: 1994

NCAA POST-GRADUATE

SCHOLARSHIP WINNERS
Bob Bennett: 1966

John O'Donnell: 1974 Bruce Buckley: 1977 Steve Hale: 1986 Pearce Landry: 1995

### ACADEMIC ALL-ACC TEAM

Billy Cunningham: 1965
Tom Gauntlett: 1967
Charles Scott: 1970
Dave Chadwick: 1971
Kim Huband: 1972
Steve Previs: 1972

Charlie Shaffer: 1963, 1964

Dennis Wuycik: 1972
John O'Donnell: 1973, 1974
Brad Hoffman: 1975
Ed Stahl: 1975

Tommy LaGarde: 1975, 1976, 1977 Bruce Buckley: 1976, 1977 Eric Kenny: 1981

Matt Doherty: 1984
Steve Hale: 1984, 1985, 1986
James Daye: 1986

Jeff Lebo: 1988 David May: 1988, 1989 Henrik Rodl: 1990, 1991, 1992, 1993 Jason Burgess: 1992

Eric Montross: 1993, 1994 Matt Wenstrom: 1993 Pearce Landry: 1994, 1995 Pat Sullivan: 1995 Will Johnson: 2001, 2003

Jason Capel: 2002 Kris Lang: 2002 Byron Sanders: 2004, 2006

Melvin Scott: 2005



Charles Scott was a first-team academic All-America in 1970.





## **History & Record Book ACC HÓNOR ROLL**

### ACC 50TH ANNIVERSARY TEAM

Lennie Rosenbluth: 1955-57 Billy Cunningham: 1963-65 Larry Miller: 1966-68 Charles Scott: 1968-70 Bobby Jones: 1972-74 Walter Davis: 1974-77 Phil Ford: 1974-78 James Worthy: 1980-82 Sam Perkins: 1981-84 Michael Jordan: 1982-84 Brad Daugherty: 1983-86 Antawn Jamison: 1996-98

### ACC PLAYERS OF THE YEAR

Lennie Rosenbluth: 1957 Pete Brennan: 1958 Lee Shaffer: 1960 Billy Cunningham: 1965 Larry Miller: 1967, 1968 Mitch Kupchak: 1976 Phil Ford: 1978 Michael Jordan: 1984 Antawn Jamison: 1998 Joseph Forte: 2001 (co-winner)

## ACC COACHES OF THE YEAR

Frank McGuire: 1957 Dean Smith: 1967, 1968, 1971, 1976, 1977, 1979, 1988, 1993 Bill Guthridge: 1998 Roy Williams: 2006

## ACC ATHLETES OF THE YEAR

(The Anthony J. McKevlin Award) Lennie Rosenbluth: 1957 Larry Miller: 1967 Charles Scott: 1970 (co-Winner) Phil Ford: 1977, 1978 James Worthy: 1982 Michael Jordan: 1984 Antawn Jamison: 1998 Sean May: 2005

## ACC ROOKIES OF THE YEAR

Sam Perkins: 1981 Michael Jordan: 1982 J.R. Reid: 1987 Ed Cota: 1997 Joseph Forte: 2000 Marvin Williams: 2005 Tyler Hansbrough: 2006



ACC commissioner John Swofford with Lennie Rosenbluth (right) in 2003.

### **ACC TOURNAMENT MVPs**

Lennie Rosenbluth: 1957 Larry Miller: 1967, 1968 Charles Scott: 1969 Lee Dedmon: 1971 (co-Winner) Robert McAdoo: 1972 Phil Ford: 1975 John Kuester: 1977 **Dudley Bradley: 1979** Sam Perkins: 1981 James Worthy: 1982 J.R. Reid: 1989 Rick Fox: 1991 Jerry Stackhouse: 1994 Shammond Williams: 1997 Antawn Jamison: 1998

### ALL-ACC TEAMS

(All first-team selections unless otherwise noted)

Jerry Vayda: 1954 (2nd Team) Lennie Rosenbluth: 1955, 1956, 1957 Tommy Kearns: 1957, 1958 Pete Brennan: 1957 (2nd Team), 1958 Doug Moe: 1959, 1961 Lee Shaffer: 1959 (2nd Team), 1960 York Larese: 1959, 1960, 1961 Larry Brown: 1962 (2nd Team), 1963 Jim Hudock: 1962 (2nd Team) Billy Cunningham: 1963, 1964, 1965 Bob Lewis: 1965 (2nd Team), 1966, Larry Miller: 1966 (2nd Team), 1967,

Rusty Clark: 1968 (2nd Team)

Charles Scott: 1968, 1969, 1970 Bill Bunting: 1969 Dick Grubar: 1969 (2nd Team) **Dennis Wuycik:** 1971, 1972 George Karl: 1971 (2nd Team), 1972

(2nd Team), 1973

Robert McAdoo: 1972 Bill Chamberlain: 1972 (2nd Team) Bobby Jones: 1973 (2nd Team), 1974 Darrell Elston: 1974 (2nd Team) Mitch Kupchak: 1975, 1976

Walter Davis: 1976 (2nd Team), 1977 Phil Ford: 1976, 1977, 1978 Tommy LaGarde: 1977 (2nd Team) Mike O'Koren: 1978, 1979 (2nd Team),

Al Wood: 1979, 1980 (2nd Team), 1981 James Worthy: 1981 (2nd Team), 1982 Sam Perkins: 1982, 1983, 1984

Michael Jordan: 1983, 1984 Brad Daugherty: 1985, 1986 Kenny Smith: 1985 (2nd Team), 1986 (2nd Team), 1987

Steve Hale: 1986 (2nd Team) Joe Wolf: 1987

J.R. Reid: 1987 (2nd Team), 1988 Jeff Lebo: 1988 (2nd Team) Steve Bucknall: 1989 (2nd Team)

Kevin Madden: 1989 (2nd Team) Rick Fox: 1990 (3rd Team), 1991 Pete Chilcutt: 1991 (3rd Team) Hubert Davis: 1992 (2nd Team)

George Lynch: 1992 (3rd Team), 1993 Eric Montross: 1993, 1994 (2nd

Team) Derrick Phelps: 1994 (2nd Team) Rasheed Wallace: 1995

Jerry Stackhouse: 1995 Dante Calabria: 1996 (3rd Team) Jeff McInnis: 1995 (3rd Team), 1996

Antawn Jamison: 1996, 1997, 1998 Serge Zwikker: 1997 (3rd Team) Vince Carter: 1997 (3rd Team), 1998

Shammond Williams: 1997 (3rd Team), 1998 (2nd Team)

Ed Cota: 1998 (2nd Team), 1999 (2nd Team), 2000 (2nd Team)

Ademola Okulaja: 1999

Brendan Haywood: 2000 (3rd Team), 2001 (2nd Team)

Joseph Forte: 2000 (2nd Team), 2001 Jason Capel: 2001 (3rd Team), 2002 (3rd Team)

Raymond Felton: 2003 (3rd Team), 2004 (3rd Team), 2005

Sean May: 2004 (2nd Team), 2005 Rashad McCants: 2004, 2005 (3rd Team)

Jawad Williams: 2005 (3rd Team) David Noel: 2006 (2nd Team) Reyshawn Terry: 2006 (3rd Team) Tyler Hansbrough: 2006

## ALL-ACC TOURNAMENT TEAMS

(All first-team selections unless otherwise noted)

Skippy Winstead: 1954 Lennie Rosenbluth: 1956, 1957 Tommy Kearns: 1957 (2nd Team),

Joe Quigg: 1957 (2nd Team) Bob Cunningham: 1957 (2nd Team) Pete Brennan: 1957, 1958 Ray Stanley: 1958 (2nd Team)

Lee Shaffer: 1959, 1960 Doug Moe: 1959 (2nd Team) York Larese: 1959 (2nd Team), 1960 Larry Brown: 1963 (2nd Team) Billy Cunningham: 1963, 1964

Bob Lewis: 1966 (2nd Team), 1967 Larry Miller: 1966 (2nd Team), 1967,

Rusty Clark: 1967 (2nd Team), 1968 (2nd Team)

Dick Grubar: 1967 (2nd Team), 1968, 1969 (2nd Team)

Charles Scott: 1968, 1969, 1970 (2nd Team)

Bill Bunting: 1969 (2nd Team)

Lee Dedmon: 1971 George Karl: 1971 (2nd Team), 1972

Robert McAdoo: 1972 Steve Previs: 1972 (2nd Team) Dennis Wuycik: 1972 Mitch Kupchak: 1975, 1976

Walter Davis: 1975 (2nd Team), 1976 (2nd Team), 1977 (2nd Team)

Phil Ford: 1975, 1976, 1977, 1978 (2nd Team) John Kuester: 1977

Mike O'Koren: 1977, 1979 **Dudley Bradley: 1979** Dave Colescott: 1979

Al Wood: 1979 (2nd Team), 1980, 1981

Jimmy Black: 1981 (2nd Team) James Worthy: 1981, 1982 Sam Perkins: 1981, 1982, 1983 (2nd

Michael Jordan: 1982, 1983 (2nd Team), 1984 (2nd Team)

Matt Doherty: 1982 (2nd Team), 1983 (2nd Team), 1984

Brad Daugherty: 1985 Kenny Smith: 1985, 1987 (2nd Team) Joe Wolf: 1987

Jeff Lebo: 1987, 1988 (2nd Team), 1989

J.R. Reid: 1987 (2nd Team), 1988,

Scott Williams: 1988

Steve Bucknall: 1989 (2nd Team) Rick Fox: 1989 (2nd Team), 1991

Pete Chilcutt: 1991 (2nd Team) King Rice: 1991 (2nd Team) George Lynch: 1992, 1993 (2nd Team) Eric Montross: 1993, 1994 (2nd Team) Brian Reese: 1993 Donald Williams: 1993 (2nd Team), 1995 (2nd Team) Derrick Phelps: 1994 Jerry Stackhouse: 1994, 1995 Rasheed Wallace: 1994 (2nd Team), Dante Calabria: 1995 (2nd Team) Jeff McInnis: 1995 (2nd Team) Antawn Jamison: 1997, 1998 Shammond Williams: 1997, 1998 Ed Cota: 1997 (2nd Team), 1998 (2nd Team), 1999 (2nd Team) Serge Zwikker: 1997 (2nd Team) Vince Carter: 1998 (2nd Team) Ademola Okulaja: 1998 (2nd Team), Kris Lang: 1999 (2nd Team) Max Owens: 1999 Joseph Forte: 2001 Brendan Haywood: 2001 (2nd Team) Jason Capel: 2001 (2nd Team) Raymond Felton: 2003, 2005 Jawad Williams: 2003 (2nd Team) Reyshawn Terry: 2006 (2nd Team)

Hubert Davis: 1991, 1992

## ALL-ACC FRESHMAN TEAMS

(All first-team selections unless otherwise noted)

Dante Calabria: 1993 (2nd Team) Jerry Stackhouse: 1994 Rasheed Wallace: 1994 Jeff McInnis: 1994 (Honorable

Tyler Hansbrough: 2006

Mention) Antawn Jamison: 1996 Ed Cota: 1997 Kris Lang: 1999

Joseph Forte: 2000 Jawad Williams: 2002 Raymond Felton: 2003 Rashad McCants: 2003 Marvin Williams: 2005

Tyler Hansbrough: 2006 **Bobby Frasor: 2006** 

**Brendan Haywood: 2001** Jackie Manuel: 2004, 2005

**ALL-ACC DEFENSIVE TEAMS** 



**Bobby Frasor was named to the** 2006 ACC All-Freshman Team.



# WINNING & LOSING STREAKS



### ALL-TIME WINNING STREAK

Game	es Started	Ended
37	12/4/56 vs. Furman	12/21/57 by West Virginia (64-75)
34	12/15/23 vs. Durham Elks	2/2/25 by Harvard (22-23)
21	11/26/83 vs. Missouri	2/12/84 by Arkansas (64-65)
21	11/24/85 vs. UCLA	1/30/86 by Virginia (73-86)
20	12/12/67 vs. Kentucky	2/28/68 by South Carolina (86-87)
18	12/18/82 vs. Texas Pan American	2/13/83 by Villanova (53-56)
18	12/4/2000 vs. Miami (Fla.)	2/18/2001 by Clemson (65-75)
17	1/11/46 vs. Virginia	2/23/46 by Little Creek A.B. (46-60)
17	11/14/97 vs. Middle Tennessee St	1/14/98 by Maryland (83-89) OT
16	2/5/82 vs. Furman	11/20/83 by St. John's (74-78) OT
16	12/3/86 vs. Stetson	2/1/87 by Notre Dame (58-60)
16	2/1/97 vs. Middle Tennessee St	3/29/97 by Arizona (58-66)

## ALL-TIME LOSING STREAK

Game	es Started	Ended
8	12/20/50 by Eastern Kentucky	1/11/51 vs. Wake Forest (65-56)
6	2/3/21 by VMI	2/10/21 vs. Lynchburg Elks (38-15)
6	1/5/02 by Wake Forest	1/27/02 vs. Clemson (87-69)
5	1/17/39 by Wake Forest	1/31/39 vs. Wake Forest (56-54)
5	2/12/52 by South Carolina	12/1/53 vs. The Citadel (70-50)
5	1/31/02 by Duke	2/17/02 vs. Florida State (95-85)
5	1/22/03 by Maryland	2/8/03 vs. Florida State (61-60)
4	on 14 occasions (latest: 3/18/200	1-11/28/2001)

### **HOME WINNING STREAK**

Game	es Started	Ended
32	1/12/26 vs. Durham YMCA	1/17/29 by South Carolina (25-28)
26	2/2/22 vs. Wofford	2/12/25 by South Carolina (27-28)
25	2/9/77 vs. Maryland	1/20/80 by Maryland (86-92)
25	3/4/92 vs. Georgia Tech	2/12/94 by Georgia Tech (89-96)
23	12/3/55 vs. Clemson	1/15/58 by NC State (57-58)
23	2/25/70 vs. Virginia Tech	1/25/73 by Virginia (78-84)
21	2/15/04 vs. Maryland	11/29/05 by Illinois (64-68)
19	1/26/37 vs. Virginia	1/3/39 by Princeton (20-30)
19	1/15/97 vs. NC State	2/21/98 by NC State (72-86)
18	2/26/86 vs. Virginia	1/21/88 by Duke (69-70)

## **HOME LOSING STREAK**

Games	Started	Ended
5	1/5/02 by Wake Forest	2/17/02 vs. Florida State (95-85)
4	2/1/30 by Duke	2/21/30 vs. Virginia Tech (41-23)
4	12/4/43 by Cherry Point M.A.S.	1/11/44 vs. Florence A.A.B. (41-19)
4	3/4/01 by Duke	12/2/01 vs. Georgia Tech (83-77)
3	1/17/39 by Wake Forest	2/4/39 vs. VMI (43-41)
3	1/6/45 by South Carolina	1/24/45 vs. Virginia Tech (60-28)
3	1/26/52 by NC State	2/8/52 vs. The Citadel (80-62)
3	2/6/53 by Duke	12/11/53 vs. William & Mary (71-61)

## **SMITH CENTER WINNING STREAK**

Games	s Started	Ended
25	3/4/92 vs. Georgia Tech	2/12/94 by Georgia Tech (89-96)
21	2/15/04 vs. Maryland	11/29/05 by Illinois (64-68)
19	1/15/97 vs. NC State	2/21/98 by NC State (72-86)
18	2/26/86 vs. Virginia	1/21/88 by Duke (69-70)

## SMITH CENTER LOSING STREAK

Games	Started	Ended		
5	1/5/02 by Wake Forest	2/17/02 vs. Florida State (95-85)		
4	3/4/01 by Duke	12/2/01 vs. Georgia Tech (83-77)		
2	2/7/90 by NC State	2/28/90 vs. Georgia Tech (81-79)		
2	2/6/96 by Maryland	2/17/96 vs. Virginia (71-66)		
2	2/27/99 by Duke	12/12/99 vs. Tennessee Tech (85-59)		
2	1/22/00 by UCLA	1/27/2000 vs. Maryland (75-63)		
2	1/22/03 by Maryland	2/8/03 vs. Florida State (61-60)		

## CARMICHAEL AUDITORIUM WINNING STREAK

Gailles Staiteu	Lilueu
25 2/9/77 vs. Maryland	1/20/80 by Maryland (86-92)
23 2/25/70 vs. Virginia Tech	1/25/73 by Virginia (78-84)

## CARMICHAEL AUDITORIUM LOSING STREAK

Guille	3 Otal toa	Lilaca
2	2/21/73 by Miami (Ohio)	12/5/73 vs. California (74-70)
2	2/3/81 by Virginia	2/21/81 vs. Clemson (75-61)
2	1/19/85 by Duke	2/7/85 vs. Virginia (82-73)

### **ROAD WINNING STREAK**

Gam	es Started	Ended
23	3/7/22 vs. Duke	2/2/25 by Harvard (22-23)
15	3/1/75 vs. Duke	1/19/77 by NC State (73-75)
14	12/27/45 vs. NYU	2/23/45 by Little Creek A.B. (46-60)
11	3/2/83 vs. Georgia Tech	2/12/84 by Arkansas (64-65)
10	1/16/37 vs. St. Joseph's (Pa.)	1/18/38 by Wake Forest (34-44)
10	12/15/56 vs. South Carolina	1/11/58 by Maryland (61-74)

### **ROAD LOSING STREAK**

Gam	es Started	Ended
8	3/1/11 by Virginia	12/29/13 vs. Charlotte YMCA (43-32)
8	1/4/03 by Miami (Fla.)	11/24/03 vs. Davidson (91-68)
7	1/9/64 by Wake Forest	12/5/64 vs. South Carolina (82-71)
6	2/3/21 by VMI	2/10/21 vs. Lynchburg Elks (38-15)
6	1/16/43 by Washington & Lee	12/20/43 vs. Seymour Johnson Field
		(48-42)
6	2/18/01 by Clemson	1/27/02 vs. Clemson (87-69)


on eight occasions (latest: 2/2/02-3/4/02)

## WINNING STREAK VS. ACC OPPONENTS

Games Started		Ended
25	12/8/56 vs. Clemson	1/11/58 by Maryland (61-74)
17	3/4/67 vs. Duke	2/28/68 by South Carolina (86-87)
17	2/11/82 vs. Maryland	2/16/83 by Maryland (94-106)
16	1/8/86 vs. Maryland	3/8/87 by NC State (67-68)
15	1/7/84 vs. NC State	3/10/84 by Duke (75-77)
15	2/6/97 vs. Florida State	1/14/98 by Maryland (83-89) OT

## LOSING STREAK VS. ACC OPPONENTS

	LUGING STREAK VS. ACC OFFUNENTS						
Gam	es Started	Ended					
5	1/5/02 by Wake Forest	1/27/02 vs. Clemson (87-69)					
5	1/31/02 by Duke	2/17/02 vs. Florida State (95-85)					
5	1/22/03 by Maryland	2/8/03 vs. Florida State (61-60)					
4	1/19/54 by NC State	2/13/54 vs. Clemson (72-56)					
4	2/3/62 by Duke	2/16/62 vs. Clemson (69-59)					
4	2/18/64 by Maryland	3/5/64 vs. South Carolina (80-63)					
4	2/19/92 by Virginia	3/4/92 vs. Georgia Tech (79-75)					
4	3/8/96 by Clemson	1/15/97 vs. NC State (59-56)					



Michael Jordan and Sam Perkins led the Tar Heels to a 21-game winning streak to begin the 1983-84 season.



# History & Record Book YEAR-BY-YEAR RECORDS

		Southern						
	Overall	Conference	SC Tournament	Writers	Coaches	Postseason		
'ear	W–L	W–L	Finish	Poll	Poll	Results	Head Coach	Captains
910–11	7–4						Nat Cartmell	Marvin Ritch
1911–12	4–5						Nat Cartmell	Junius Smith
1912–13	4–7						Nat Cartmell	Ben Edwards
1913–14	10–8						Nat Cartmell	Meb Long
1914–15	6–10						Charles Doak	Meb Long
1915–16	12–6						Charles Doak	John Johnson
1916–17	5–4						Howell Peacock	George Tennent
1917–18	9–3						Howell Peacock	George Tennent
1918–19	9–7						Howell Peacock	Reynolds Cuthbertson
1919–20	7–9						Fred Boye	Billy Carmichael
1920–21	12–8						Fred Boye	Carlyle Shepard
1921–22	15–6	3-3, Tied 7th	Champion				No Coach	Cartwright Carmichael
1922–23	15–1	5–0, Tied 1st	Second Round				No Coach	Monk McDonald
1923–24	26–0	7–0, Tied 1st	Champion				Norman Shepard	Winton Green
1924–25	20-5	8–0. 1st	Champion				Monk McDonald	Jack Cobb
192 <del>4</del> –25 1925–26	20–5	7–0, Tied 1st	Champion				Harlan Sanborn	Bill Dodderer
1926–27	17–7	7–3, 8th	Semifinalist				James Ashmore	Bunn Hackney
1927–28	17–2	8–1, Tied 3rd	Round of 16				James Ashmore	Billy Morris
1927–28 1928–29	17–2	12–2, 2nd	Quarterfinalist				James Ashmore	Rufus Hackney
1929–30	14–11		Round of 16				James Ashmore	•
		4–7, 16th	Quarterfinalist					Puny Harper
1930–31	15–9	6–6, Tied 9th					James Ashmore	Artie Marpet
1931–32	16–5	6–3, Tied 5th	Finalist				George Shepard	Tom Alexander
1932–33	12–5	5–3, Tied 5th	Semifinalist				George Shepard	Wilmer Hines
1933–34	18–4	12–2, Tied 2nd	Semifinalist				George Shepard	Dave McCachren
1934–35	23–2	12–1, 1st	Champion				George Shepard	Stewart Aitken
1935–36	21–4	13–3, 2nd	Champion				Walter Skidmore	Jim McCachren
1936–37	18–5	14–3, 2nd	Finalist				Walter Skidmore	Earl Ruth
1937–38	16–5	13–3, 1st	Quarterfinalist				Walter Skidmore	Earl Ruth
1938–39	10–11	8–7, 7th	First Round				Walter Skidmore	Bill McCachren
1939–40	23–3	11–2, 2nd	Champion				Bill Lange	Ben Dilworth
1940–41	19–9	14–1, 1st	Quarterfinalist			NCAA Final 8	Bill Lange	George Glamack
1941–42	14–9	9–5, 7th	Quarterfinalist				Bill Lange	Bob Rose
1942–43	12–10	8–9, 11th	Did Not Compete				Bill Lange	George McCachren,
								George Payne
1943–44	17–10	9–1, 1st	Finalist				Bill Lange	Game Captains
1944–45	22–6	11-3, 4th	Champion				Ben Carnevale	Game Captains
1945–46	30–5	13-1, 1st	Semifinalist			NCAA Finalist	Ben Carnevale	Jim Hayworth
1946–47	19–8	10-2, 2nd	Finalist				Tom Scott	Jim Hamilton, Jim White
1947–48	20–7	11-4, 3rd	Semifinalist				Tom Scott	Bob Paxton
1948–49	20–8	13–5, 3rd	Semifinalist				Tom Scott	Dan Nyimicz
1949–50	17–12	13–6, 5th	Quarterfinalist				Tom Scott	Nemo Nearman
1950–51	12–15	9–8, 9th	Did Not Compete				Tom Scott	Hugo Kappler,
		-,						Charlie Thorne
1951–52	12–15	8–11, 11th	Did Not Compete				Tom Scott	Howard Deasy
1952–53	17–10	15–6, 8th	Quarterfinalist				Frank McGuire	Vince Grimaldi,
.502 00	10	.0 0, 001	saartoriii aliot				Traint Midduire	Jack Wallace

SOUTHERN CONFERENCE TOTALS:

43 seasons 304-111 (.733)

9 Regular-Season Titles, 8 Tournament Championships

	Overall	ACC	ACC Tournament	Writers	Coache	s Postseason		
Year	W-L	W-L	Finish	Poll	Poll	Results	Head Coach	Captains
1953-54	11–10	5-6, 5th	Quarterfinalist				Frank McGuire	Game Captains
1954-55	10–11	8-6, Tied 4th	Quarterfinalist				Frank McGuire	Al Lifson, Paul Likins
1955-56	18–5	11-3, Tied 1st	Semifinalist	13th	11th		Frank McGuire	Jerry Vayda
1956–57	32-0	14-0, 1st	Champion	1st	1st	NCAA Champs	Frank McGuire	Lennie Rosenbluth
1957-58	19–7	10-4, Tied 2nd	Finalist	13th	12th		Frank McGuire	Pete Brennan
1958-59	20–5	12-2, Tied 1st	Finalist	9th	6th	NCAA 1st Rd.	Frank McGuire	Danny Lotz
1959-60	18–6	12-2, Tied 1st	Semifinalist		14th		Frank McGuire	Harvey Salz
1960–61	19–4	12–2, 1st	Did Not Compete	5th	6th		Frank McGuire	Doug Moe, York Larese, Dick Kepley
1961-62	8–9	7-7, Tied 4th	Quarterfinalist				Dean Smith	Jim Hudock
1962-63	15–6	10-4, 3rd	Semifinalist				Dean Smith	Larry Brown, Yogi Poteet
1963–64	12–12	6–8, 5th	Semifinalist				Dean Smith	Mike Cooke, Charlie Shaffer

2006-07 CAROLINA BASKETBALL

# YEAR-BY-YEAR RECORDS



.,	Overall	ACC	ACC Tournament	Writers		Postseason		•
Year	W-L	W-L	Finish	Poll	Poll	Results	Head Coach	Captains
1964–65	15–9	10–4, Tied 2nd	Quarterfinalist				Dean Smith	Billy Cunningham
<u>1965–66</u>	16–11	8–6, Tied 3rd	Semifinalist	411		NOAA 411 DI	Dean Smith	Bob Bennett, John Yokley
<u>1966–67</u>	26–6	12–2, 1st	Champion	4th	3rd	NCAA 4th Place	Dean Smith	Tom Gauntlett, Bob Lewis
1967–68	28–4	12–2, 1st	Champion	4th	4th	NCAA Finalist	Dean Smith	Larry Miller
1968–69	27–5	12–2, 1st	Champion	4th	2nd	NCAA 4th Place	Dean Smith	Joe Brown, Bill Bunting, Rusty Clark, Dick Grubar, Gerald Tuttle
1969–70	18–9	9-5, Tied 2nd	Quarterfinalist			NIT First Round	Dean Smith	Jim Delany, Eddie Fogler, Charles Scott
1970–71	26–6	11–3, 1st	Finalist	13th	13th	NIT Champion	Dean Smith	Lee Dedmon, Dale Gipple
1971–72	26–5	9–3, 1st	Champion	2nd		NCAA 3rd Place	Dean Smith	Steve Previs, Dennis Wuycik
1972–73	25–8	8–4, 2nd	First Round	11th	12th	NIT 3rd Place	Dean Smith	Donn Johnston, George Karl
1973–74	22–6	9-3, Tied 2nd	Semifinalist	12th	8th	NIT First Round	Dean Smith	Darrell Elston, Bobby Jones
1974–75	23–8	8-4, Tied 2nd	Champion	9th	10th	NCAA Final 16	Dean Smith	Mickey Bell, Brad Hoffman,
		, 						Ed Stahl
1975–76	25–4	11–1, 1st	Finalist	8th	6th	NCAA 1st Rd.	Dean Smith	Bill Chambers, Dave Hanners, Mitch Kupchak
1976–77	28–5	9–3, 1st	Champion	5th	3rd	NCAA Finalist	Dean Smith	Bruce Buckley, Woody Coley, Walter Davis, John
1077 70	23 0	0_3 1ct	Samifinalist	16th	10th	NCAA 1et Dd	Dean Smith	Kuester, Tommy LaGarde
1977–78 1978–79	23–8 23–6	9–3, 1st 9–3, Tied 1st	Semifinalist	16th 9th	10th 3rd	NCAA 1st Rd. NCAA 2nd Rd.	Dean Smith Dean Smith	Phil Ford, Tom Zaliagiris
1970-79	23-0	9–3, fied ist	Champion	9111	SIU	NCAA ZIIQ RQ.	Dean Smith	Dudley Bradley, Ged Doughton
1979–80	21–8	9–5, Tied 2nd	Semifinalist	15th	15th	NCAA 2nd Rd.	Dean Smith	Dave Colescott, Mike O'Koren,
1980–81	29–8	10–4, 2nd	Champion	6th	6th	NCAA Finalist	Dean Smith	John Virgil, Jeff Wolf, Rich Yonakor Pete Budko, Eric Kenny, Mike Pepper, Al Wood
1981–82	32–2	12–2, Tied 1st	Champion	1st	1st	NCAA Champion	Dean Smith	Jeb Barlow, Jimmy Black, Chris Brust
1982–83	28–8	12–2, Tied 1st	Semifinalist	8th	8th	NCAA Final 8	Dean Smith	Jim Braddock
1983–84	28–3	14–0, 1st	Semifinalist	1st	1st	NCAA Final 16	Dean Smith	Matt Doherty, Cecil Exum, Sam Perkins
1984–85	27–9	9-5, Tied 1st	Finalist	7th	7th	NCAA Final 8	Dean Smith	Buzz Peterson
1985–86	28–6	10–4, 3rd	Quarterfinalist	8th	8th	NCAA Final 16	Dean Smith	Brad Daugherty, Steve Hale
1986–87	32–4	14–0, 1st	Finalist	2nd	3rd	NCAA Final 8	Dean Smith	Kenny Smith, Joe Wolf
1987–88	27–7	11–3, 1st	Finalist	7th	8th	NCAA Final 8	Dean Smith	Joe Jenkins, Ranzino Smith
1988–89	29–8	9-5, Tied 2nd	Champion	5th	4th	NCAA Final 16	Dean Smith	Steve Bucknall, Jeff Lebo
1989–90	21–13	8–6, Tied 3rd	Quarterfinalist	Out	701	NCAA Final 16	Dean Smith	Kevin Madden, Scott Williams
1990–91	29–6	10–4, 2nd	Champion	4th	4th	NCAA Final 4	Dean Smith	Pete Chilcutt, Rick Fox, King Rice
1991–92	23–10	9–7, 3rd	Finalist	18th	12th	NCAA Final 16	Dean Smith	Hubert Davis
1992–93	34–4	14–2, 1st	Finalist	4th	1st	NCAA Champion	Dean Smith	George Lynch, Henrik Rodl
1993–94	28-7	11-5, 2nd	Champion	1st	9th	NCAA 2nd Rd.	Dean Smith	Eric Montross, Derrick Phelps
1994–95	28-6	12-4, Tied 1st	Finalist	4th	3rd	NCAA Final 4	Dean Smith	Pearce Landry, Pat Sullivan, Donald Williams
1995-96	21-11	10-6, 3rd	Quarterfinalist	25th	24th	NCAA 2nd Rd.	Dean Smith	Dante Calabria
1996-97	28-7	11-5, Tied 2nd	Champion	4th	4th	NCAA Final 4	Dean Smith	Serge Zwikker
1997-98	34-4	13-3, 2nd	Champion	1st	3rd	NCAA Final 4	Bill Guthridge	Shammond Williams Shammond Williams,
1000.00	04.40	10.6 Ord	Finalist	104-	104-	NCAA 4at Dd	Dill Couttant deser	Makhtar Ndiaye
1998-99	24-10	10-6, 3rd	Finalist	13th	18th	NCAA Final 4	Bill Guthridge	Ademola Okulaja
<u>1999-00</u> <u>2000-01</u>	22-14 26-7	9-7, Tied 3rd 13-3, Tied 1st	Quarterfinalist Finalist	6th	11th 10th	NCAA Final 4 NCAA 2nd Rd.	Bill Guthridge  Matt Doherty	Ed Cota  Brendan Haywood
2000-01	8-20	4-12, Tied 7th	Quarterfinalist	Out	1001	INOMA ZIIU KU.	Matt Doherty  Matt Doherty	Jason Capel, Kris Lang
2001-02	19-16	6-10, Tied 6th	Semifinalist			NIT Quarterfinalist	Matt Doherty  Matt Doherty	Jonathan Holmes, Will Johnson
				19th	22nd	NCAA 2nd Rd.	•	
<u>2003-04</u> 2004-05	19-11 33-4	8-8, 5th 14-2, 1st	Quarterfinalist Semifinalist	18th 2nd	22nd 1st	NCAA 2nd Rd. NCAA Champion	Roy Williams Roy Williams	(no captains selected)  Jackie Manuel, Melvin Scott,
2005-06	23-8	12-4, 2nd	Semifinalist	10th	14th	NCAA 2nd Rd.	Roy Williams	Jawad Williams David Noel, Byron Sanders
OVERALL	& ACC TOTA	LS 9 537_216	24 ACC Regular-		40 Top-2	_	42 Top-25	38 NCAA 5 NIT Annearances

95

seasons (.732)(.713)

1,883-689 537-216 24 ACC Regular-Season Titles

40 Top-25 Media Poll **Finishes** 

42 Top-25 **Coaches Poll Finishes** 

38 NCAA, 5 NIT Appearances

15 ACC Tournament Championships

Four NCAA Championships





## **History & Record Book SCORES SINCE 1953-54**

## 1953-54

### Record: 11-10: H: 7-3. A: 4-3. N: 1-4 ACC 5-6, 5th Place Coach: Frank McGuire

D11	William & Mary	Н	W	71-61
D12	South Carolina	Н	W	82-56
D19	Clemson	Н	W	85-48
Dixie	Classic			
D28	Navy	RAL	L	62-86
D29	Seton Hall	RAL	L	63-73
D30	Oregon State (-/4)	RAL	L	53-65
J8	The Citadel	Н	W	83-42
J9	Wake Forest	Α	W	66-65
J11	Davidson	Α	W	70-54
J16	Virginia	Н	W	78-66
J19	NC State	Н	L	77-84
F2	Washington & Lee	LY	W	69-60
F4	Duke (-/8)	Α	L	47-63
F8	Virginia	Α	L	69-83
F11	Wake Forest	Н	L	62-76
F13	Clemson (-/14)	Α	W	72-56
F16	Davidson	Н	W	89-69
F20	Duke (-/14)	Н	L	63-67
F24	NC State	Α	L	48-57
F27	The Citadel	Α	W	79-52
ACC	Tournament			
M4	NC State (-/18)	RAL	L	51-52

Monogram Winners: Dick Kocornik, Al Lifson, Paul Likins, Albert Long, Bud Maddie, Gerry McCabe, Tony Radovich, Cooper Taylor, Jerry Vayda, Skippy Winstead.

## 1954-55 Record: 10-11; H: 3-3, A: 4-5, N: 3-3 ACC 8-6, Tied 4th Place Coach: Frank McGuire


D4	Clemson	Н	W	99-66
D9	South Carolina	Н	W	88-69
D11	William & Mary	Α	L	76-79
D18	Maryland	Н	L	60-70
Dixie	Classic			
D27	S. California (-/13)	RAL	W	67-58
D28	NC State (-/2)	RAL	L	44-47
D29	Duke (-/18)	RAL	W	65-52
J3	LSU	Α	L	77-84
J4	Alabama (-/13)	Α	L	55-77
J8	Wake Forest	Н	W	95-78
J11	Virginia	Н	W	96-87
J14	South Carolina	Α	W	73-64
J15	Clemson	Α	W	95-87
J18	NC State (-/2)	Α	W	84-80
F4	Duke	Н	L	68-91
F11	Virginia	GR	L	73-98
F12	Maryland (-/11)	Α	L	61-63
F16	Wake Forest	Α	W	83-79
F22	NC State (-/6)	Н	L	75-79
F25	Duke	Α	L	74-96
ACC	Tournament			
M3	Wake Forest	RAL	L	82-95

Monogram Winners: Buddy Clark, Frank Goodwin, Hilliard Greene, Willis Henderson, Al Lifson, Paul Likins, Gerry McCabe, Tony Radovich, Lennie Rosenbluth, Ed Sutton, Jerry Vayda, Bob Young.

## 1955-56 Record: 18-5; H: 11-0, A: 3-3, N: 5-2 ACC 11-3, Regular-Season Champion Coach: Frank McGuire

Clemson

D9	Georgia Tech	CH	W	88-76	
D10	South Carolina	Н	W	92-75	
D14	Alabama (16/5)	Н	W	99-77	
D17	Maryland (16/-)	Α	W	68-62	
Dixie	Classic				
D29	Villanova (4/-)	RAL	W	86-63	
D30	Duke (4/8)	RAL	W	74-64	
D31	NC State (4/3)	RAL	L	60-82	
J3	LSU (4/-)	Н	W	95-69	
J7	Wake Forest (5/-)	Α	L	71-76	
J10	Virginia (5/-)	Н	W	101-65	
J13	S. Carolina (9/-)	CH	W	75-73	
J14	Clemson (9/-)	Α	W	103-99	
J16	Maryland (9/-)	Н	W	64-55	
J18	NC State (9/3)	Н	W	73-69	
F4	Duke (9/10)	Α	L	59-64	
F7	Wm & Mary (9/-)	Н	W	115-63	
F11	Virginia (12/-)	Α	W	83-72	
F15	Wake Forest (10/-)	Н	W	77-73	



## Tommy Kearns (left) and Lennie Rosenbluth were two of four double-figure scorers on Carolina's 1957 NCAA championship team.

F21	NC State (10/6)	Α	L	73-79
F24	Duke (9/11)	Н	W	73-65
ACC	Tournament			
M1	Virginia (8/-)	RAL	W	81-77
M2	Wake Forest (8/20)	RAL	L	56-77

Monogram Winners: Pete Brennan, Bob Cunningham, Hilliard Greene, Tommy Kearns, Gerry McCabe, Joe Quigg, Tony Radovich, Ken Rosemond, Lennie Rosenbluth, Roy Searcy, Jerry Vayda, Bob Young.

Record: 32-0; H: 8-0, A: 8-0, N: 16-0 ACC 14-0, Regular-Season & Tournament Champion NCAA CHAMPION

Coach: Frank McGuire				
D4	Furman	Н	W	94-66
D8	Clemson	СН	W	94-75
D12	G. Washington (6/-)	NOR	W	82-55
D15	S. Carolina (6/-)	Α	W*	90-86
D17	Maryland (6/-)	Н	W	70-61
D20	NYU (3/-)	MSG	W	64-59
D21	Dartmouth (3/-)	BG	W	89-61
D22	Holy Cross (3/-)	BG	W	83-70
Dixie	Classic			
D27	Utah (2/-)	RAL	W	97-76
D28	Duke (2/9)	RAL	W	87-71
D29	Wake Forest	RAL	W	63-55
J8	Wm. & Mary (2/-)	Α	W	71-61
J11	Clemson (2/-)	Н	W	86-54
J12	Virginia (2/-)	Н	W	102-90
J15	NC State (2/-)	Α	W	83-57
J30	W. Carolina (1/-)	Α	W	77-59
F5	Maryland (1/-)	Α	W**	65-61
F9	Duke (1/-)	Н	W	75-73
F11	Virginia (1/-)	Α	W	68-59
F13	Wake Forest (1/11)	Н	W	72-69
F19	NC State (1/-)	Н	W	86-57
F22	S. Carolina (1/-)	Н	W	75-62
F26	Wake Forest (1/13)	Α	W	69-64
M1	Duke (1/-)	Α	W	86-72
	Tournament			
M7	Clemson (1/-)	RAL	W	81-61
M8	Wake Forest (1/20)	RAL	W	61-59
M9	S. Carolina (1/-)	RAL	W	95-75
	A East Regional			
M12	Yale (1/-)	MSG		90-74
M15	Canisius (1/20)	PH	W	87-75
M16	Syracuse (1/-)	PH	W	67-58
	A Final Four			
M22	Michigan St. (1/11)	KCM	W***	
M23	Kansas (1/2)	KCM	W***	54-53

Monogram Winners: Pete Brennan, Bob Cunningham, Gehrmann Holland, Tommy Kearns, Danny Lotz, Joe Quigg, Tony Radovich, Ken Rosemond, Lennie Rosenbluth, Roy Searcy, Bob Young.

## 1957-58

Record: 19-7; H: 6-2, A: 6-2, N: 7-3 ACC 10-4, Tied 2nd Place Coach: Frank McGuire

D7	Clemson	Н	W	79-55
D10	Geo. Washington	Α	W	86-59
D12	Furman (1/-)	CH	W	91-74
D14	S. Carolina (1/-)	Н	W	70-58
Unive	ersity of Kentucky Ir	ıvitati	onal	
D20	Minnesota (1/10)	LX	W	73-67
D21	W. Virginia (1/8)	LX	L	64-75
Dixie	Classic			
D26	St. Louis (4/18)	RAL	W	63-48
D27	Duke (4/-)	RAL	W	76-62
D28	NC State (4/13)	RAL	W	39-30
J4	Wake Forest (4/-)	Н	W	71-45
J7	Wm. & Mary (4/-)	Н	W	79-63
J9	Virginia (3/-)	Н	W	82-66
J11	Maryland (3/11)	Α	L	61-74
J15	NC State (6/20)	Н	L	57-58
J18	Clemson (6/-)	Α	W	90-81
F1	S. Carolina (7/-)	Α	W	115-88
F8	Duke (7/13)	Н	L	75-91
F11	Virginia (7/-)	Α	W	73-66
F13	Wake Forest (11/-)	Α	W	60-57
F15	Notre Dame (11/-)	CS	L	70-89
F18	NC State (11/9)	Α	W	81-69
F22	Maryland (16/14)	Н	W	66-59
F28	Duke (9/6)	Α	L	46-59
ACC	Tournament			
M6	Clemson (13/-)	RAL	W	62-51
M7	NC State (13/14)	RAL	W	64-58
M8	Maryland (13/17)	RAL	L	74-86

Monogram Winners: Pete Brennan, John Crotty, Bob Cunningham, Tommy Kearns, Dick Kepley, Danny Lotz, Grey Poole, Harvey Salz, Roy Searcy, Lee Shaffer, Ray Stanley.

## 1958-59

Record: 20-5; H: 6-0, A: 5-2, N: 9-3 ACC 12-2, Regular-Season Champion NCAA 1st Round Coach: Frank McGuire

	Oodon. 1 Tanis	WIOCC			
D3	Clemson	Н	W	83-67	
D8	Virginia	Н	W	83-61	
D16	S. Carolina (13/-)	Α	W	70-57	
Blue	Grass Festival				
D19	Notre Dame (10/-)	LV	W	81-77	
D20	N'Western (10/6)	LV	W	78-64	
Dixie	Classic				
D29	Yale (3/-)	RAL	W	92-65	
D30	Michigan St. (3/7)	RAL	L	58-75	
D31	Cincinnati (4/2)	RAL	W	90-88	
J3	Notre Dame (3/-)	CH	W	69-54	
J8	Wake Forest (3/-)	Н	W	44-34	
J14	NC State (3/1)	Α	W	72-68	
North-South Doubleheader					

СН W 60-46

CH W

> W 89-80

62-50 64-57

J30

Clemson (2/-)

Duke (2/-)

S. Carolina (2/-) Maryland (2/-)

	vvalle i dicot (Z/ )	, ,	* *	1000	
F14	Loyola (III.) (2/-)	Α	W	76-57	
F18	NC State (1/6)	Н	W	74-67	
F21	Maryland (1/-)	Α	L	51-69	
F25	Virginia (3/-)	Α	L	68-69	
F28	Duke (3/-)	Н	W	72-62	
ACC	Tournament				
M5	Clemson (5/-)	RAL	W	93-69	
M6	Duke (5/-)	RAL	W	74-71	
M7	NC State (5/10)	RAL	L	56-80	
NCA	A East Regional				
M10	Navy (9/-)	MSG	L	63-76	

Wake Forest (2/-)

Monogram Winners: Lou Brown, John Crotty, Hugh Donohue, Gehrmann Holland, Dick Kepley, York Larese, Danny Lotz, Doug Moe, Grey Poole, Harvey Salz, Lee Shaffer, Ray

Record: 18-6; H: 5-1, A: 4-0, N: 9-5 ACC 12-2, Regular-Season Champion Coach: Frank McGuire

D5	South Carolina	Н	W	93-56
D11	Kansas	RAL	W	60-49
D12	Kansas State	RAL	W	68-52
Univ	ersity of Kentucky I	nvitati	onal	
D18	Kentucky (-/13)	LX	L	70-76
D19	St. Louis (-/7)	LX	L	52-68
Dixie	Classic			
D28	Minnesota	RAL	W	72-65
D29	Duke (-/18)	RAL	W	75-53
D30	Wake Forest (-/19)	RAL	L	50-53
J2	Notre Dame	CH	W	75-65
J9	Wake Forest (19/8)	GR	W	62-59
J13	NC State (16/-)	Н	W	62-51
J16	Virginia (16/-)	GR	W	76-57
F3	Maryland (17/-)	Α	W	75-66
F8	Clemson (17/-)	Α	W	73-54
F11	Wake Forest (13/-)	Н	L	69-80
F13	Duke (13/-)	Н	W	84-57
F17	NC State (19/-)	Α	W	66-62
North	n-South Doublehead	ler		
F19	Clemson (19/-)	CH	W	85-80
F20	S. Carolina (19/-)	CH	L	81-85
F23	Maryland	Н	W	81-64
F25	Virginia	Н	W	97-58
F27	Duke	Α	W	75-50
ACC	Tournament			
M3	Virginia (16/-)	RAL	W	84-63
M4	Duke (16/-)	RAL	L	69-71

Monogram Winners: Lou Brown, John Crotty, Hugh Donohue, Jim Hudock, York Larese, Doug Moe, Grey Poole, Yogi Poteet, Harvey Salz, Lee Shaffer, Ray Stanley, Donnie Walsh.

**1960-61 Record:** 19-4; **H:** 7-0, **A:** 6-3, **N:** 6-1
ACC 12-2, Regular-Season Champion Coach: Frank McGuire

D5	LSU	Н	W	77-61
D6	Virginia	Н	W	81-47
D13	Kentucky (5/20)	GR	L	65-70
D16	Kansas St. (5/20)	Α	L	69-77
D17	Kansas (5/16)	Α	W	78-70
D19	Creighton (5/-)	Α	W	72-64
Dixie	Classic			
D29	Maryland (11/-)	RAL	W	81-57
D30	Villanova (11/-)	RAL	W	87-67
D31	Duke (11/6)	RAL	W	76-71
J7	Notre Dame (6/-)	CH	W	73-71
J10	Wake Forest (6/-)	Н	W	83-74
J14	Virginia (7/-)	Α	W	92-70
J16	Maryland (7/-)	Α	W	58-52
J18	NC State (6/-)	Α	W	97-66
J31	Clemson (4/-)	Н	W	77-46
F2	Maryland (5/-)	Н	W	63-56
F4	Duke (5/4)	Α	L	77-81
F8	S. Carolina (6/-)	Α	L	82-89
F11	Wake Forest (6/-)	Α	W	93-78
F15	NC State (7/-)	Н	W	62-56
North	-South Doublehead	er		
F17	S. Carolina (7/-)	CH	W	92-68
F18	Clemson (7/-)	CH	W	61-55
F25	Duke (7/6)	Н	W*	69-66
	. ,			

Monogram Winners: Larry Brown, Martin Conlon, Jim Hudock, Harry Jones, Dick Kepley, Dieter Krause, York Larese, Ken McComb, Doug Moe, Yogi Poteet, Donnie

## **SCORES SINCE 1953-54**



Record: 8-9: H: 4-2. A: 1-4. N: 3-3 ACC 7-7, Tied 4th Place Coach: Dean Smith

D2	Virginia	Н	W	80-46
D5	Clemson	Α	W	54-52
D11	Indiana	GR	L	70-76
J6	Notre Dame	CH	W	99-80
J10	Wake Forest	Α	L	72-91
J13	Virginia	GR	W	100-71
J15	South Carolina	Н	W	81-73
J17	NC State	Н	W	66-56
F3	Duke (-/6)	Α	L	57-79
F6	Maryland	Α	L	62-79
F10	Wake Forest	Н	L	80-87
F14	NC State	Α	L	57-85
North	-South Doublehead	er		
F16	Clemson	CH	W	69-59
F17	South Carolina	CH	L	82-97
F19	Maryland	Н	W	70-67
F24	Duke (-/8)	Н	L	74-82
ACC	Tournament			
M1	South Carolina	RAL	L	55-57

Monogram Winners: Bruce Bowers, Larry Brown, Charlie Burns, Peppy Callahan, Mike Cooke, Hugh Donohue, Jim Hudock, Harry Jones, Art Katz, Dieter Krause, Bryan McSweeney, Charlie Shaffer, Richard Vinroot, Donnie Walsh.

Record: 15-6; H: 6-2, A: 6-3, N: 3-1 ACC 10-4, 3rd Place Coach: Dean Smith

D1	Georgia	Н	W	89-65
D5	Clemson	Н	W	64-48
D8	South Carolina	Α	W	75-65
D15	Indiana	Α	L	76-90
D17	Kentucky	Α	W	68-66
J2	Yale	Н	W	86-77
J5	Notre Dame	Α	W*	76-68
J9	Wake Forest (10/-)	Α	L	70-78
J14	Maryland (10/-)	Α	W	78-56
J16	NC State	Н	W*	67-65
J19	Virginia	Α	W	86-81
F2	Duke (-/3)	Н	L	69-77
F7	Maryland	Н	W	82-68
F9	Wake Forest	Н	L	71-72
F12	NC State	Α	W	68-63
North	-South Doublehead	er		
F15	South Carolina	CH	W	78-74
F16	Clemson	CH	W	79-63
F20	Virginia	Н	W	85-73
F23	Duke (-/2)	Α	L	93-106
ACC	Tournament			
F28	South Carolina	RAL	W	93-76
M1	Wake Forest	RAL	L	55-56

Monogram Winners: Bill Brown, Larry Brown, Charlie Burns, Peppy Callahan, Mike Cooke, Billy Cunningham, Bill Galantai, Art Katz, Dieter Krause, Bryan McSweeney, Yogi Poteet, Ray Respess, Charlie Shaffer.

Record: 12-12; H: 6-2, A: 2-8, N: 4-2 ACC 6-8, 5th Place Coach: Dean Smith

D2	South Carolina	Н	W	92-87
D3	Clemson	Α	L**	64-66
D7	Indiana	CH	W	77-70
D9	Kentucky (-/9)	Α	L	80-100
D14	LSU	Α	W	76-71
D16	Tulane	Α	W	109-81
D18	Georgia	Н	W	99-71
J4	Notre Dame	GR	W	78-68
J9	Wake Forest	Α	L	71-80
J11	Duke (-/9)	Α	L	64-84
J13	Maryland	Н	W	97-88
J15	NC State	Н	W	79-71
J18	Virginia Tech	Н	L**	88-90
F3	Virginia	Н	W	89-76
F8	Wake Forest	Н	W	81-73
F12	NYU	Α	L	68-69
North	-South Doublehead	ler		
F14	Clemson	CH	L**	90-97
F15	South Carolina	CH	W	84-81
F18	Maryland	Α	L	64-74
F22	NC State	Α	L	49-51
F24	Virginia	Α	L	64-79
E20	Duko ( /4)	ш	1	60 101



The 1961-62 team was Dean Smith's first as Carolina's head coach. New York Knicks head coach Larry Brown (kneeling, third from right) was a member of that squad.

**ACC Tournament** 

South Carolina RAL W 80-63 M6 Duke (-/4) RAL L 49-65

Monogram Winners: Bob Bennett, Bill Brown, Mike Cooke, Billy Cunningham, Bill Galantai, Billy Harrison, Pud Hassel, Ray Hassel, Art Katz, Bryan McSweeney, Ray Respess, Charlie Shaffer, John Yokley.

## 1964-65

Record: 15-9; H: 5-2, A: 4-5, N: 6-2 ACC 10-4, Tied 2nd Place Coach: Dean Smith

	Ooacii. Deai	Ollin		
D1	Clemson (13/-)	Н	W	77-59
D3	Georgia (13/-)	Α	L	61-64
D5	S. Carolina (13/-)	Α	W	82-71
D7	Kentucky (13/11)	CH	W	82-67
D10	Tulane	Н	W	111-74
D12	Indiana	Α	L	81-107
D14	Vanderbilt (-/3)	GR	W	84-78
Virgir	nia Tech Tournamen	t		
D18	Mississippi State	BL	W	84-80
D19	Alabama	BL	L	61-66
D21	Florida	Α	L	54-73
J4	Maryland	Α	L	68-76
J6	Wake Forest	Α	L	85-107
J9	Duke (-/8)	Α	W	65-62
J13	NC State	Н	L	62-65
J16	Virginia	Α	W	87-80
J30	Maryland	Н	L	81-90
F6	NYU	GR	W	100-78
F9	Wake Forest	Н	W	107-91
F17	NC State	Α	W	69-68
	-South Doublehead			
F19	South Carolina	CH	W	76-63
F20	Clemson	CH	W	86-84
F23	Virginia	Н	W**	105-101
F27	Duke (-/5)	Н	W	71-66
	Tournament			
M4	Wake Forest	RAL	L	76-92

Monogram Winners: Bob Bennett, Bill Brown. Billy Cunningham, Tom Gauntlett, Pud Hassel, Ray Hassel, Bob Lewis, Mark Mirken, Ian Morrison, Ray Respess, Jim Smithwick, John Yokley.

1965-66 Record: 16-11; H: 8-2, A: 2-7, N: 6-2 ACC 8-6, Tied 3rd Place Coach: Dean Smith

01	Clemson	Α	L	74-84
)4	William & Mary	Н	W	82-68
06	Ohio State	Α	W	82-72
80	Richmond	Н	W	127-76



"The Kangaroo Kid" Billy Cunningham was an Academic All-America at Carolina before being inducted into the Hall of Fame.

D11	Vanderbilt (-/4)	Α	L	72-81
D16	Florida State	Н	W	115-80
D18	Florida	CH	W	66-59
D27	Princeton	GR	W	75-61
Trian	gle Doubleheader			
D30	Utah	RAL	W	90-85
D31	West Virginia	RAL	L	97-102
J3	Maryland	Н	W	67-52
J5	Wake Forest	Α	W	99-83
J8	Duke (-/1)	Н	L	77-88
J13	NC State	Н	W	83-75
J15	Virginia	Α	L	69-70
F3	Wake Forest	Н	W	115-87
F5	Maryland	Α	L	66-77
F7	South Carolina	Н	W	104-70
F9	NYU	Α	L	78-83
F12	Virginia Tech	Н	L	75-81
F15	NC State	Α	L	77-87
North	n-South Doublehead	er		
F18	Clemson	CH	W	70-66

F19	South Carolina	СН	W	83-71
F22	Virginia	Н	W	81-79
F26	Duke (-/2)	Α	L	63-77
ACC	Tournament			
M3	Maryland	RAL	W	77-70
M4	Duke (-/2)	RAL	L	20-21

Monogram Winners: Bob Bennett, Greg Campbell, Ralph Fletcher, Jim Frye, Tom Gauntlett, Dickson Gribble, Ray Hassell, Bob Lewis, Larry Miller, Mark Mirkin, Donnie Moe, Jim Moore, Mike Smith, Jim Smithwick, John



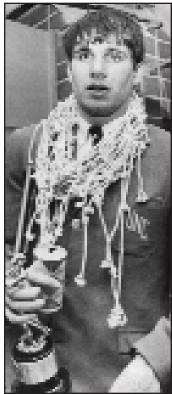
## **SCORES SINCE 1953-54**

## 1966-67

Record: 26-6; H: 8-1, A: 6-2, N: 12-3 ACC 12-2, Regular-Season & Tournament Champion, NCAA Final Four Coach: Dean Smith

D1	Clemson (9/-)	Н	W	76-65		
D3	Penn State (9/-)	GR	W	93-63		
D9	Tulane (8/-)	Н	W	92-69		
D13	Kentucky (8/4)	Α	W	64-55		
D17	NYU (6/-)	GR	W	95-58		
Tamp	Tampa Invitational Tournament					
D19	Columbia (6/-)	TAM	W	98-66		
D20	Florida State (6/-)	TAM	W	81-54		
D27	Furman (3/-)	GR	W	101-56		
D30	Ohio State (3/-)	CH	W	105-82		
J2	Princeton (3/-)	Н	L	81-91		
J4	Wake Forest (3/-)	Α	W	76-74		
J7	Duke (3/-)	Α	W	59-56		
J11	NC State (5/-)	Н	W	79-78		
J28	Virginia (2/-)	Н	W	103-76		
F4	Maryland (2/-)	Н	W	85-77		
F7	Virginia (2/-)	Α	W	79-75		
F9	Wake Forest (2/-)	Н	W	75-73		
F11	Ga. Tech (2/-)	Α	L	80-82		
F14	NC State (2/-)	Α	W	77-60		
	n-South Doublehead					
F17	S. Carolina (4/-)	CH	W	80-55		
F18	Clemson (4/-)	CH	L	88-92		
F22	Maryland (5/-)	Α	W	79-78		
F25	Virginia Tech (5/-)	Н	W	110-78		
M1	S. Carolina (3/-)	Α	L	57-70		
M4	Duke (3/-)	Н	W	92-79		
	Tournament					
M9	NC State (4/-)	GR	W	56-53		
M10	Wake Forest (4/-)	GR	W	89-79		
M11	Duke (4/-)	GR	W	82-73		
	A East Regional					
M17	Princeton (4/5)	CP	W	78-70		
M18	Boston Coll. (4/9)	CP	W	96-80		
	A Final Four					
M24	Dayton (4/-)	LV	L	62-76		
M25	Houston (4/7)	LV	L	62-84		

Monogram Winners: Jim Bostick, Joe Brown, Bill Bunting, Rusty Clark, Ralph Fletcher, Jim Frye, Tom Gauntlett, Dick Grubar, Bob Lewis, Larry Miller, Mark Mirken, Donnie Moe, Gerald



Larry Miller was named ACC Player of the Year in 1967 and

## Record: 28-4; H: 8-1, A: 6-2, N: 14-1 ACC 12-2, Regular-Season & Tournament Champion, NCAA Finalist Coach: Dean Smith

D2	Virginia Tech (4/-)	Н	W	89-76
D6	Kent (5/-)	Н	W	107-83
D9	Vanderbilt (5/8)	Α	L	76-89
D12	Kentucky (5/4)	GR	W	84-77
D16	Princeton (7/10)	GR	W	71-63
Far W	lest Classic			
D28	Stanford (5/-)	PO	W	87-78
D29	Utah (5/7)	PO	W	86-84
D30	Oregon St. (5/-)	PO	W	68-61
J3	Wake Forest (3/-)	Н	W	74-62
J6	Duke (3/-)	Н	W	75-72
J10	NC State (3/-)	Α	W	68-66
J13	Clemson (3/-)	Α	W	115-83
J27	Ga. Tech (3/-)	CH	W	82-54
F1	Florida State (3/-)	Н	W	86-80
F3	Maryland (3/-)	Α	W	73-67
F6	Virginia (3/-)	Н	W	108-64
F8	Wake Forest (3/-)	Α	W	80-60
F10	Virginia Tech (3/-)	Α	W	80-70
F12	NC State (3/-)	Н	W	96-84
	-South Doublehead			
F16	Clemson (3/-)	CH	W	96-74
F17	S. Carolina (3/-)	CH	W	84-80
F21	Maryland (3/-)	Н	W	83-60
F24	Virginia (3/-)	Α	W	92-74
F28	S. Carolina (3/-)	Н	L	86-87
M2	Duke (3/10)	Α	L***	86-87
	Tournament			
M7	Wake Forest (5/-)	CH	W	83-70
M8	S. Carolina (5/-)	CH	W*	82-79
M9	NC State (5/-)	CH	W	87-50
	A East Regional			
M15	St. Bonaventure (4/3)	RAL	W	91-72
M16	Davidson (4/8)	RAL	W	70-66
	A Final Four		14/	00.00
M22	Ohio State (4/-)	LA LA	W	80-66 55-78
M23	UCLA (4/2)	LA	L	55-78

Monogram Winners: Joe Brown, Bill Bunting, Rusty Clark, Jim Delany, Ralph Fletcher, Eddie Fogler, Jim Frye, Dick Grubar, Larry Miller, Charlie Scott, Gerald Tuttle, Ricky Webb, Gra

1968-69
Record: 27-5; H: 9-0, A: 7-1, N: 11-4
ACC 12-2, Regular-Season & Tournament Champion, NCAA Final Four Coach: Dean Smith

Coach: Dean Smith					
D2	Oregon (2/-)	GR	W	89-78	
D3	Oregon (2/-)	Н	W	106-73	
D7	Kentucky (2/3)	Α	W	87-77	
D9	Vanderbilt (2/12)	CH	W	100-78	
D16	Clemson (2/-)	Н	W	90-69	
D17	Virginia (2/-)	Н	W	94-67	
ECA	C Holiday Festival				
D27	Villanova (2/8)	MSG	W	69-61	
D28	St. John's (N.Y.) (2/-)	MSG	L :	70-72	
D30	Princeton (2/-)	MSG	W	103-76	
J4	Duke (4/-)	Н	W	94-70	
J8	NC State (2/-)	Н	W	83-63	
J11	Virginia Tech (2/-)	Н	W	99-77	
J14	Ga. Tech (2/-)	Α	W	101-70	
J18	Wake Forest (2/-)	Α	W	94-89	
F1	Maryland (2/-)	Н	W	107-87	
F4	Virginia (2/-)	Α	W	99-76	
F6	Wake Forest (2/-)	Н	W	84-76	
F8	Florida State (2/-)	GR	W	100-82	
F10	NC State (2/-)	Α	W	85-62	
	n-South Doublehead				
F14	S. Carolina (2/-)	CH	L	66-68	
F15	Clemson (2/-)	CH	W	107-81	
F19	Maryland (3/-)	Α	W	88-86	
F22	The Citadel (3/-)	Н	W	106-59	
F26	S. Carolina (2/8)	Α	W	68-62	
M1	Duke (2/-)	Α	L	81-87	
	Tournament				
M6	Clemson (4/-)	CH	W	94-70	
M7	Wake Forest (4/-)	CH	W	80-72	
M8	Duke (4/-)	CH	W	85-74	
	A East Regional				
M13	Duquesne (4/9)	CP	W	79-78	
M15	Davidson (4/5)	CP	W	87-85	
	A Final Four			05.00	
M20	Purdue (4/6)	LV	L	65-92	
M22	Drake (4/11)	LV	L	84-104	



1970 ACC Athlete of the Year Charles Scott was the first black scholarship athlete in any sport at Carolina.

Monogram Winners: Joe Brown, Bill Bunting, Dave Chadwick, Rusty Clark, Lee Dedmon, Jim Delany, Don Eggleston, Eddie Fogler, Dale Gipple, Dick Grubar, Charlie Scott, Gerald Tuttle, Richard Tuttle, Ricky Webb.

### 1969-70

Record: 18-9; H: 7-2, A: 6-3, N: 5-4 ACC 9-5, Tied 2nd Place; NIT Participant Coach: Dean Smith

D1	Fla. Southern (7/-)	Н	W	112-47	
D3	Mercer (7/-)	Н	W	100-52	
D8	Kentucky (7/2)	CH	L	87-94	
D13	Florida State (5/-)	GR	W	86-75	
D16	Virginia (5/-)	Α	W	80-76	
D20	Tulane (7/-)	Α	W	96-87	
D22	Rice (7/-)	Α	W	99-87	
Caro	lina Classic				
D29	Harvard (4/-)	GR	W	92-74	
D30	Bowling Green (4/-)	GR	W	89-72	
J3	Rice (4/-)	CH	W	98-72	
J5	S. Carolina (4/3)	Α	L	52-65	
J7	NC State (4/10)	Α	W	78-69	
J10	Duke (4/19)	Н	W	86-78	
J15	Clemson (7/-)	Α	W	96-91	
J17	Wake Forest (7/-)	Н	L	90-91	
J31	Maryland (9/-)	Α	W	77-69	
F3	Virginia (9/-)	Н	W	87-72	
F5	Wake Forest (7/-)	Α	L	85-88	
F9	NC State (7/5)	Н	W	88-86	
	n-South Doublehead				
F13	Clemson (10/-)	CH	W	110-66	
F14	Ga. Tech (10/-)	CH	L	95-104	
F18	Maryland (13/-)	Н	W	90-83	
F21	S. Carolina (13/4)	Н	L	62-79	
F25	Va. Tech (19/-)	Н	W	98-70	
F28	Duke (19/-)	Α	L	83-91	
ACC	Tournament				
M5	Virginia	CH	L	93-95	
Natio	nal Invitation Tourn				
M14	Manhattan	MSG	i L	90-95	
Mond	Monogram Winners: Dave Chadwick, Bill				

Chamberlain, Bill L. Chambers, Craig Corson, Lee Dedmon, Jim Delany, Mike Earey, Don Eggleston, Eddie Fogler, Dale Gipple, Kim Huband, Steve Previs, Charlie Scott, Richard Tuttle, Dennis Wuycik.

Record: 26-6; H: 9-0, A: 4-4, N: 13-2 ACC 11-3, Regular-Season Champion NIT Champion

## Coach: Dean Smith

D1	East Tenn. State	Н	W	109-79
D5	William & Mary	Α	W	101-72
D12	Creighton	CH	W	106-86
D15	Virginia	Н	W	80-75
Big F	our Tournament			
D18	NC State (20/-)	GR	L	70-82

D19	Duke (20/-)	GR	W	83-81
D22	Utah (20/-)	Α	L	86-105
D29	Penn State (17/-)	GR	W	73-57
D30	Northwestern	GR	W	98-74
J2	Tulane	CH	W	101-79
J4	S. Carolina (-/2)	Н	W	79-64
J9	Duke (20/-)	Н	W	79-74
J14	Clemson (15/-)	Н	W	92-72
J16	Wake Forest (15/-)	Α	L	84-96
J30	Maryland (20/-)	Н	W	105-79
F4	Wake Forest (16/-)	Н	W	93-75
F8	NC State (16/-)	Α	W	65-63
North-South Doubleheader				
F12	Ga. Tech (11/-)	CH	W	87-58
F13	Clemson (11/-)	CH	W	86-48
F17	Maryland (8/-)	Α	W	100-76
F20	S. Carolina (8/7)	Α	L	66-72
F22	Florida State (8/-)	Н	W	70-61
F27	Virginia (13/-)	Α	W	75-74
M3	NC State (12/-)	Н	W	97-81
M6	Duke (12/-)	Α	L	83-92
	Tournament			
M11	Clemson (13/-)	GR	W	76-41
M12	Virginia (13/-)	GR	W	78-68
M13	S. Carolina (13/6)	GR	L	51-52
	nal Invitation Tourn			
M20	Massachusetts (13/-)	MSG		90-49
M22	Providence (13/-)	MSG		86-79
M25	Duke (13/-)	MSG		73-67
M27	Ga. Tech (13/-)	MSG	W	84-66

Monogram Winners: John Austin, Dave Chadwick, Bill Chamberlain, Bill L. Chambers, Craig Corson, John Cox, Lee Dedmon, Don Eggleston, Dale Gipple, Kim Huband, Donn Johnston, George Karl, Steve Previs, Richard Tuttle, Dennis Wuycik.

Record: 26-5; H: 9-0, A: 4-4, N: 13-1 ACC 9-3, Regular-Season & Tournament Champion, NCAA Final Four Coach: Dean Smith

	(-1)			
D2	Rice (2/-)	Н	W	127-69
D4	Pittsburgh (2/-)	Α	W	90-75
D6	Princeton (2/-)	Α	L	73-89
D11	Virginia Tech (3/-)	Н	W	93-60
Big F	our Tournament			
D17	Wake Forest (4/-)	GR	W	99-76
D18	NC State (4/-)	GR	W	99-68
D27	Harvard (4/-)	CH	W	96-78
Suga	r Bowl Tournament			
D29	St. Joseph's (Pa.) (4/-)	NOM	W	93-77
D29 D30	St. Joseph's (Pa.) (4/-) Bradley (4/-)	NOM NOM	W	93-77 75-69
			• • •	
D30	Bradley (4/-)	NOM	W	75-69
D30 J8	Bradley (4/-) Furman (3/-)	NOM H	W	75-69 118-66
D30 J8 J12	Bradley (4/-) Furman (3/-) Clemson (3/-)	NOM H A	W W W	75-69 118-66 81-61
D30 J8 J12 J15	Furman (3/-) Clemson (3/-) Virginia (3/8)	NOM H A A	W W W	75-69 118-66 81-61 85-79
D30 J8 J12 J15 J19	Bradley (4/-) Furman (3/-) Clemson (3/-) Virginia (3/8) Wake Forest (3/-)	NOM H A A H	W W W W	75-69 118-66 81-61 85-79 92-77

## **SCORES SINCE 1953-54**



Monogram Winners: Bill Chamberlain, Bill L. Chambers, Craig Corson, Darrell Elston, Ray Hite, Kim Huband, Donn Johnston, Bobby Jones, George Karl, Robert McAdoo, John O'Donnell, Steve Previs, Dennis Wuycik.

### 1972-73

Record: 25-8; H: 6-3, A: 5-2, N: 14-3 ACC 8-4, 2nd Place; NIT Semifinalist Coach: Dean Smith

N25 St. Thomas (Fla.) H W 107-62

NZ5	St. Thomas (Fla.)	Н	VV	107-62
D2	Pittsburgh	Н	W	99-70
D5	Dartmouth	GR	W	128-86
D9	Va. Tech (13/-)	CH	W	96-82
D11	Kentucky (13/8)	LV	W	78-70
	our Tournament			
D15	Duke (11/-)	GR	W	91-86
D16	NC State (11/6)	GR	L	61-68
D22	California (13/-)	Α	W	64-61
	oow Classic			
D28	Utah (11/-)	HON		73-61
D29	Washington (11/-)	HON	W	89-72
D30	Louisville (11/-)	HON	W	89-86
J4	Furman (9/-)	CH	W	100-67
J6	Nebraska (9/-)	GR	W	79-62
J10	Clemson (7/-)	Н	W	92-58
J17	Wake Forest (4/-)	A-GR		99-80
J20	Duke (4/-)	Н	W	82-71
J25	Virginia (3/-)	Н	L	78-84
J27	Maryland (3/4)	Α	L	88-94
J31	Wake Forest (8/-)	Н	W	69-51
F5	NC State (8/2)	Α	L	73-76
	n-South Doublehead			
F9	Ga. Tech (6/-)	CH	W	107-72
F10	Clemson (6/-)	CH	W	84-69
F14	Maryland (6/10)	Н	W	95-85
F17	Florida State (6/-)	MSG	W	91-79
F21	Miami (Ohio) (6/-)	Н	L	92-102
F24	Virginia (6/-)	Α	W	76-68
F27	NC State (6/2)	Н	L	78-82
M3	Duke (7/-)	Α	W	72-70
ACC	Tournament			
M8	Wake Forest (8/-)	GR	L*	52-54
Natio	nal Invitation Tourn			
M17	Oral Roberts (11/-)	MSG	W	82-65
M20	Massachusetts (11/-)	MSG		73-63
M24	Notre Dame (11/-)	MSG	L	71-78
M25	Alabama (11/-)	MSG	W	88-69

Monogram Winners: Mickey Bell, Bill B. Chambers, Darrell Elston, Ray Harrison, Ray Hite, Brad Hoffman, Donn Johnston, Bobby Jones, George Karl, Mitch Kupchak, John O'Donnell, Ed Stahl, Charles Waddell, Donald Washington.

## 1973-74

Record: 22-6; H: 9-1, A: 5-2, N: 8-3 ACC 9-3, Tied 2nd Place; NIT Participant Coach: Dean Smith

D1 D5	Houston (5/14) California (5/-)	GR H	W W	97-74 74-70
D8	Vermont (5/-)	Н	W	103-48
D10	Kentucky (5/10)	GR	W	101-84
D15	E. Tennessee St. (5/-)	Н	W	81-63
D20	Virginia Tech (4/-)	CH	W	83-78
D28	St. Thomas (Fla.) (4/-)	Α	W	112-72
Big F	our Tournament			
J4	NC State (4/5)	GR	L	77-78
J5	Duke (4/-)	GR	W	84-75
J9	Clemson (5/-)	Α	W	102-90
J12	Virginia (5/-)	Α	W	87-75
J16	Wake Forest (5/-)	Н	W	95-78
J19	Duke (5/-)	Α	W	73-71



Walter Davis was a six-time NBA All-Star with Phoenix.

J22	NC State (5/3)	Н	L	80-83
J26	Maryland (4/5)	Н	W	82-73
J30	Wake Forest (4/-)	Α	W	77-67
F2	Clemson (4/-)	Н	W	61-60
North	-South Doublehead	er		
F8	Furman (4/-)	CH	W	95-69
F9	Ga. Tech (4/-)	CH	W	112-70
F13	Maryland (4/6)	Α	L	80-91
F16	Florida State (4/-)	GR	W	104-85
F20	Miami (Ohio) (6/-)	Н	W	83-69
F23	Virginia (6/-)	Н	W	94-61
F26	NC State (6/1)	Α	L	72-83
M2	Duke (4/-)	Н	W*	96-92
ACC	Tournament			
M7	Wake Forest (6/-)	GR	W	76-62
M8	Maryland (6/4)	GR	L	85-105
Natio	nal Invitation Tourn	amen	t	
M16	Purdue (8/-)	MSG	L	71-82

Monogram Winners: Mickey Bell, Bruce Buckley, Bill B. Chambers, Geff Crompton, Walter Davis, Darrell Elston, Dave Hanners, Ray Harrison, Ray Hite, Brad Hoffman, Bobby Jones, John Kuester, Mitch Kupchak, Tommy LaGarde, John O'Donnell, Tony Shaver, James Smith, Ed Stahl, Charles Waddell.

## 1974-75

Record: 23-8; H: 9-1, A: 6-3, N: 0-4 ACC 8-4, Tied 2nd Place, Tournament Champion; NCAA Final 16 Coach: Dean Smith

N30	St. Thomas (Fla.) (11/-)	Н	W	101-74
D4	E. Tennessee St. (9/-)	Н	W	93-71
D7	Houston (9/20)	Α	W	96-87
D9	Kentucky (9/15)	LV	L	78-90
D21	Yale (10/-)	Α	W	70-53
D28	Utah (8/-)	GR	W	94-91
Big F	our Tournament			
J3	Duke (8/-)	GR	L*	96-99
J4	NC State (8/1)	GR	L	67-82
J9	Clemson (15/-)	Н	W	74-72
J11	Howard (15/-)	Н	W	109-67
J15	Wake Forest (14/-)	Α	W	80-78
J18	NC State (14/4)	Α	L*	85-88
J22	Virginia (14/-)	Н	W	85-70
J25	Maryland (14/2)	Α	W	69-66
J29	Wake Forest (10/-)	Н	W	101-91
F1	Clemson (10/-)	Α	L	72-80
F3	S. Florida (10/-)	Н	W	79-72
North	n-South Doublehead	ler		
F7	Furman (12/-)	CH	W	86-81
F8	Ga. Tech (12/-)	CH	W	111-81
F12	Duke (11/-)	Н	W	78-70
F15	Maryland (11/3)	Н	L	74-96
F17	Va. Tech (11/-)	Α	W	87-75
F22	Virginia (13/-)	Α	L	62-65
F25	NC State (13/7)	Н	W	76-74
M1	Duke (14/-)	Α	W	74-70
ACC	Tournament			
M6	Wake Forest (12/-)	GR	W*	101-100

M7 M8	Clemson (12/14) NC State (12/8)	GR GR	W* W	76-71 70-66
NCA	A East Regional			
M15	New Mexico St. (7/-)	CH	W	93-69
M20	Syracuse (6/20)	PR	L	76-78
M22	Boston Coll. (6/-)	PR	W	110-90

Monogram Winners: Mickey Bell, Bruce Buckley, Bill B. Chambers, Woody Coley, Walter Davis, Phil Ford, Dave Hanners, Eric Harry, Brad Hoffman, John Kuester, Mitch Kupchak, Tommy LaGarde, Ed Stahl, Tom Zaliagiris.

### 1975-76

Record: 25-4; H: 8-1, A: 2-0, N: 6-3 ACC 11-1, Regular-Season Champion NCAA Tournament Participant Coach: Dean Smith

N29	Howard (5/-)	Н	W	115-75
D4	Seton Hall (4/-)	MSG	W	75-63
D6	Virginia Tech (4/-)	Н	W	88-75
D8	Kentucky (4/7)	CH	W	90-77
D20	E. Tennessee St. (4/-)	Α	W	104-67
D22	South Florida (4/-)	Α	W	70-64
Big F	our Tournament			
J2	Wake Forest (3/-)	GR	L	88-95
J3	Duke (3/-)	GR	W	77-74
J5	Yale (3/-)	Н	W	81-42
J7	Clemson (6/-)	Α	W	83-64
J10	Virginia (6/-)	Α	W	85-82
J14	Wake Forest (7/5)	Н	W	99-75
J17	Duke (7/-)	Α	W	89-87
J18	NC State (7/13)	Н	L	67-68
J25	Maryland (5/2)	Н	W*	95-93
J28	Wake Forest (4/-)	Α	W*	88-85
J31	Clemson (4/-)	Н	W	79-64
F4	Detroit Mercy (4/-)	Α	W	91-76
North	-South Doublehead	er		
F6	Ga. Tech (4/-)	CH	W	79-74
F7	Furman (4/-)	CH	W	97-64
F11	Maryland (3/4)	Α	W	81-69
F14	Tulane (3/-)	A V	V****	113-106
F18	Miami (Ohio) (3/-)	Α	W	77-75
F21	Virginia (3/-)	Н	W	73-71
F24	NC State (3/15)	Α	W	91-79
F28	Duke (4/-)	Н	W	91-71
ACC '	Tournament			
M5	Clemson (4/-)	CC	W	82-74
M6	Virginia (4/-)	CC	L	62-67
NCAA	A Mideast Regional			
M13	Alabama (5/8)	DT	L	64-79

Monogram Winners: Dudley Bradley, Bruce Buckley, Bill B. Chambers, Woody Coley, Walter Davis, Phil Ford, Dave Hanners, Eric

Sally Sather



Phil Ford is Carolina's all-time leading scorer.



Harry, John Kuester, Mitch Kupchak, Tommy LaGarde, Loren Lutz, Keith Valentine, Randy Wiel, Tom Zaliagiris.

### 1976-77

Record: 28-5; H: 7-1, A: 5-2, N: 16-2 ACC 9-3, Regular-Season & Tournament Champion; NCAA Finalist Coach: Dean Smith

Big Four Tournament				
N26	NC State (3/15)	GR	W	78-66
N27	Wake Forest (3/-)	GR	L*	96-97
D1	Marshall (9/-)	Н	W	90-70
D6	Michigan St. (9/-)	Α	W	81-58
D11	Va. Tech (12/-)	RN	W	81-77
D20	BYU (11/-)	Н	W 1	13-93
	Vest Classic			
D27	Oral Roberts (10/-)	PO	W	100-84
D29	Oregon (9/-)	PO	W	86-60
D30	Weber State (9/-)	PO	W	75-54
J5	Clemson (6/16)	GR	W	91-63
J8	Virginia (6/-)	Н	W	91-67
J13	Wake Forest (5/7)	Α	W	77-75
J15	Duke (5/-)	Н	W	77-68
J19	NC State (4/-)	Α	L	73-75
J22	Maryland (4/13)	Α	W	71-68
J26	Wake Forest (4/10)	Н	L	66-67
J29	Clemson (4/19)	Α	L	73-93
	n-South Doublehead			
F4	Ga. Tech (13/-)	CH	W	98-74
F5	Furman (13/-)	CH	W	88-71
F9	Maryland (14/-)	Н	W	97-70
F12	Tulane (14/-)	GR	W	106-94
F16	S. Florida (13/-)	Н	W	100-65
F20	Virginia (13/-)	Α	W	66-64
F23	NC State (9/-)	Н	W	90-73
F26	Duke (9/-)	Α	W	84-71
F27	Louisville (9/10)	CH	W	96-89
ACC	Tournament			
M4	NC State (6/-)	GR	W	70-56
M5	Virginia (6/-)	GR	W	75-69
	A East Regional			
M12	Purdue (4/-)	RAL	W	69-66
M17	Notre Dame (5/10)	CP	W	79-77
M19	Kentucky (5/13)	CP	W	79-72
	A Final Four			
M26	UNLV (5/4)	OM	W	84-83
M28	Marquette (5/7)	OM	L	59-67

Monogram Winners: Dudley Bradley, Bruce Buckley, Dave Colescott, Woody Coley, Walter Davis, Ged Doughton, Phil Ford, Steve Krafcisin, John Kuester, Tommy LaGarde, Mike O'Koren, John Virgil, Randy Wiel, Jeff Wolf, Rich Yonakor, Tom Zaliagiris.

## 1977-78

Record: 23-8; H: 10-0, A: 4-5, N: 9-3 ACC 9-3, Regular-Season Champion; NCAA Tournament Participant Coach: Dean Smith

N28	Oregon St. (1/-)	CH	W	94-63
N30	Oregon St. (2/-)	Н	W	90-64
Big F	our Tournament			
D2	Duke (2/-)	GR	W	79-66
D3	NC State (2/-)	GR	W	87-82
D7	Wm. & Mary (2/-)	Α	L	75-78
D10	Rochester (2/-)	Н	W	101-43
D17	Cincinnati (5/6)	GR	W	67-59
D23	Tulane (3/-)	Α	W	108-103
Rain	bow Classic			
D28	Brigham Young (2/-)	HON	W	94-81
D29	Texas Tech (2/-)	HON	W	88-76
D30	Stanford (2/-)	HON	W	92-61
J4	Clemson (2/-)	Α	W*	79-77
J7	Virginia (2/13)	Α	W	76-61
J14	Duke (2/-)	Α	L	84-92
J15	Wake Forest (2/-)	Н	W	71-69
J18	NC State (5/-)	Н	W	69-64
J21	Maryland (5/-)	Н	W	85-71
J26	Wake Forest (3/-)	Α	L	62-71
J28	Clemson (3/-)	Н	W	98-64
J30	Mercer (3/-)	Н	W	73-70
Norti	n-South Doublehead	ler		
F3	Furman (6/-)	CH	L	83-89
F4	Va. Tech (6/-)	CH	W	101-88
F8	Maryland (7/-)	Α	W	66-64
F11	Rutgers (7/-)	MSG	W	74-57
F12	Providence (7/20)	Α	L	59-61
F15	Kent (11/-)	Н	W	92-59
F18	Virginia (11/-)	Н	W	71-54
F23	NC State (8/-)	Α	L	67-72
F25	Duke (8/13)	Н	W	87-83



## **SCORES SINCE 1953-54**



Mike O'Koren was a threetime first-team All-America in 1978, 1979 and 1980.

**ACC Tournament** Wake Forest (10/-) GR L 1978 NCAA West Regional M11 San Francisco (11/20) TP

Monogram Winners: Dudley Bradley, Pete Budko, Dave Colescott, Geff Crompton, Ged Doughton, Phil Ford, Mike O'Koren, Mike Pepper, John Virgil, Randy Wiel, Jeff Wolf, Al Wood, Rich Yonakor, Tom Zaliagiris.

1978-79 Record: 23-6; H: 9-0, A: 5-3, N: 9-3 ACC 9-3, Regular-Season & Tournament Champion; NCAA Tournament Participant Coach: Dean Smith

N29	Northwestern	Α	W	97-67		
Big F	our Tournament					
D1	Wake Forest (14/-)	GR	W	73-55		
D2	Duke (14/1)	GR	L	68-78		
D4	Detroit Mercy (14/-)	Н	W	93-76		
D9	Jacksonville (14/-)	Н	W	85-56		
D16	Michigan St. (13/3)	Н	W	70-69		
D22	Cincinnati (6/-)	Α	W	62-59		
Koda	Kodak Classic					
D29	Dartmouth (5/-)	RO	W	86-67		
D30	Niagara (5/-)	RO	W	121-69		
J3	Clemson (5/-)	GR	W	90-68		
J6	Virginia (3/-)	Н	W**	86-74		
J10	Wake Forest (3/-)	Α	L	56-59		
J13	Duke (3/7)	Н	W	74-68		
J14	Arkansas (3/10)	GR	W	63-57		
J17	NC State (2/14)	Α	W	70-69		
J20	Maryland (2/19)	Α	W	54-53		
J25	Wake Forest (2/-)	Н	W	76-69		
J27	Clemson (2/-)	Α	L	61-66		
North	n-South Doublehead	ler				
F2	Furman (4/-)	CH	L	70-83		
F3	Virginia Tech (4/-)	CH	W*	92-80		
F7	Maryland (6/-)	Н	W	76-67		
F10	Providence (6/-)	CH	W	89-55		
F14	Wm. & Mary (4/-)	Н	W	85-60		
F17	Virginia (4/-)	Α	W	66-57		
F22	NC State (4/-)	Н	W	71-56		
F24	Duke (4/6)	Α	L	40-47		
ACC	Tournament					
M2	Maryland (7/-)	GR	W	102-79		
M3	Duke (7/5)	GR	W	71-63		
NCA	A East Regional					
M11	Pennsylvania (3/-)	RAL	L	71-72		

Monogram Winners: Jimmy Black, Dudley Bradley, Chris Brust, Pete Budko, Dave Colescott, Ged Doughton, Eric Kenny, Mike O'Koren, Mike Pepper, John Virgil, Randy Wiel, Jeff Wolf, Al Wood, Rich Yonakor.

Record: 21-8; H: 8-1, A: 5-4, N: 8-3 ACC 9-5, Tied 2nd Place; NCAA Tournament Participant Coach: Dean Smith

	<b></b>			
Big F	our Tournament			
N30	NC State (6/-)	GR	W	97-84
D1	Duke (6/3)	GR	L	74-86
D3	South Florida (6/-)	SP	W	93-62
D8	Cincinnati (8/-)	GR	W	68-63
D15	Detroit Mercy (8/-)	Н	W	90-72
D22	Indiana (8/5)	Α	W	61-57
J2	Clemson (6/-)	Α	L	76-93
J5	Virginia (6/13)	Α	L	82-88
J7	Mercer (6/-)	Α	W	81-63
J9	Wake Forest (15/-)	Н	W	72-68
J12	Duke (15/1)	Α	W	82-67
J14	Ga. Tech (15/-)	GR	W	54-53
J16	NC State (9/16)	Н	W	67-64
J20	Maryland (9/16)	Н	L	86-92
J23	Wake Forest (13/-)	Α	W	73-61
J26	Clemson (13/12)	Н	W	73-70
J29	Wm. & Mary (13/-)	Н	W	71-61
North	n-South Doublehead	er		
F1	The Citadel (11/-)	CH	W	51-40
F2	Furman (11/-)	CH	W	75-63
F4	Yale (11/-)	Н	W	85-74
F7	Maryland (11/7)	Α	L	69-70
F11	Ga. Tech (11/-)	Α	W	60-50
F14	Rutgers (11/-)	MSG	W*	73-70
F16	Virginia (11/-)	Н	W	68-51
F20	NC State (8/-)	Α	L	50-63
F23	Duke (8/17)	Н	W	96-71
	Tournament			
F28	Wake Forest (10/-)	GR	W	75-62
F29	Duke (10/-)	GR	L	61-75
NCA	A Midwest Regional			
M9	Texas A&M (15/-)	DN	L**	61-78

Monogram Winners: Jimmy Black, Jim Braddock, Chris Brust, Pete Budko, Dave Colescott, Eric Kenny, Mike O'Koren, Mike Pepper, John Virgil, Jeff Wolf, Al Wood, James Worthy, Rich Yonakor.

1980-81

Record: 29-8; H: 7-2, A: 8-2, N: 14-4


ACC 10-4, 2nd Place, Tournament Champion; **NCAA** Finalist Coach: Dean Smith

**Great Alaska Shootout** 

AK-Anchorage (13/-) \/\ 69-50 Georgetown (13/16) AN W 83-71

N30	Arkansas (13/20)	AN	W	64-58
D2	Mercer (13/-)	Н	W	89-74
Big F	our Tournament			
D5	Duke (10/-)	GR	W	78-76
D6	Wake Forest (10/-)	GR	L	71-82
D13	S. Florida (10/-)	GR	W	73-64
D20	Indiana (8/11)	Н	W	65-56
D22	Rutgers (8/-)	CH	W	71-64
Winst	on Tire Holiday Cla	ssic		
D29	Louisville (6/-)	LA	W	86-64
D30	Minnesota (6/-)	LA	L	60-76
J3	Kansas (6/-)	KC	L	55-56
J7	Maryland (16/8)	Н	W	75-66
J10	Virginia (16/3)	Α	L	57-63
J14	NC State (17/-)	Н	W	73-70
J17	Duke (17/-)	Н	W	80-65
J22	Wake Forest (17/3)	Α	W	74-60
J24	Ga. Tech (17/-)	Н	W	100-60
J28	Clemson (12/-)	Α	W	61-47
J31	NC State (12/-)	Α	W	57-54
F3	Virginia (12/1)	Н	L*	79-80
North	-South Doublehead	er		
F6	St. Joseph's (Pa.) (11/-)	CH	W	87-64
F7	Furman (11/-)	CH	W	79-64
F11	Wake Forest (10/7)	Н	L	68-84
F15	Maryland (10/19)	Α	W	76-63
F18	Wm. & Mary (13/-)	Α	W	81-55
F21	Clemson (13/-)	Н	W	75-61
F25	Georgia Tech (11/-)	Α	W	76-51
F28	Duke (11/-)	Α	L*	65-66
ACC	Tournament			
M5	NC State (12/-)	CC	W	69-54
M6	Wake Forest (12/11)	CC	W	58-57
M7	Maryland (12/20)	CC	W	61-60
NCAA	West Regional			
M15	Pittsburgh (6/-)	EP	W	74-57
M19	Utah (6/14)	Α	W	61-56
M21	Kansas State (6/-)	SLC	W	82-68
	Final Four			
M28	Virginia (6/5)	PS	W	78-65
M30	Indiana (6/9)	PS	L	50-63

NC State (12/-)	Α	W	57-54	
		L*		
		_		
	CH	W	87-64	
	CH	W	79-64	
	Н	L	68-84	_
Maryland (10/19)	Α	W	76-63	
	Α	W	81-55	
	Н	W	75-61	
	Α	W	76-51	
Duke (11/-)	Α	L*	65-66	
Tournament				
NC State (12/-)	CC	W	69-54	
Wake Forest (12/11)	CC	W	58-57	
Maryland (12/20)	CC	W	61-60	
	EP	W	74-57	
	020	••	02 00	
	PS	W	78-65	
		_		
			15, Dean	
		Sally	Sather	
6	- Age			
	NC State (12/-) Virginia (12/1) Virginia (12/1) N-South Doublehean St Joseph's (Pa.) (11/-) Furman (11/-) Wake Forest (10/7) Maryland (10/19) Wm. & Mary (13/-) Clemson (13/-) Georgia Tech (11/-) Duke (11/-) Tournament NC State (12/-) Wake Forest (12/11) Maryland (12/20) A West Regional Pittsburgh (6/-) Utah (6/14) Kansas State (6/-) A Final Four Virginia (6/5) Indiana (6/9) Doparm Winners: Jebs, Jim Braddock, Chri Doherty, Cecil Exum. Insonen, Mike Pepper,	NC State (12/-) A Virginia (12/1) H  N-South Doubleheader  St Joseph's (Pa.) (11/-) CH  Furman (11/-) CH  Wake Forest (10/7) H  Maryland (10/19) A  Wm. & Mary (13/-) A  Clemson (13/-) A  Clemson (13/-) A  Clemson (13/-) A  Tournament  NC State (12/-) CC  Wake Forest (12/11) CC  Wake Forest (12/11) CC  Maryland (12/20) CC  A West Regional  Pittsburgh (6/-) EP  Utah (6/14) A  Kansas State (6/-) SLC  A Final Four  Virginia (6/5) PS  Indiana (6/9) PS  Dogram Winners: Jeb Barlov  st, Jim Braddock, Chris Brus  Doherty, Cecil Exum, Eric k  stonen, Mike Pepper, Sam P	NC State (12/-) A W Virginia (12/1) H L* h-South Doubleheader St Joseph's (Pa) (11/-) CH W Furman (11/-) CH W Wake Forest (10/7) H L Maryland (10/19) A W Wm. & Mary (13/-) A W Clemson (13/-) H W Georgia Tech (11/-) A L* Tournament NC State (12/-) CC W Wake Forest (12/11) CC W Wake Forest (12/11) CC W Maryland (12/20) CC W A West Regional Pittsburgh (6/-) EP W Utah (6/14) A W Kansas State (6/-) SLC W A Final Four Virginia (6/5) PS W Indiana (6/9) PS L Dogram Winners: Jeb Barlow, Jia, Jim Braddock, Chris Brust, Pe Doherty, Cecil Exum, Eric Kenn Conen, Mike Pepper, Sam Perkir Fer, Al Wood, James Worthy.	NC State (12/-) A W 57-54 Virginia (12/1) H L* 79-80  N-South Doubleheader St Joseph's (Pa.) (11/-) CH W 87-64 Furman (11/-) CH W 79-64 Wake Forest (10/7) H L 68-84 Maryland (10/19) A W 76-63 Wm. & Mary (13/-) A W 81-55 Clemson (13/-) H W 75-61 Georgia Tech (11/-) A L* 65-66 Tournament NC State (12/-) CC W 69-54 Wake Forest (12/11) CC W 58-57 Maryland (12/20) CC W 61-60 A West Regional Pittsburgh (6/-) EP W 74-57 Utah (6/14) A W 61-56 Kansas State (6/-) SLC W 82-68 A Final Four Virginia (6/5) PS W 78-65 Indiana (6/9) PS L 50-63 orgram Winners: Jeb Barlow, Jimmy st, Jim Braddock, Chris Brust, Pete Budku Doherty, Cecil Exum, Eric Kenny, Timo sonen, Mike Pepper, Sam Perkins, Dean



Sam Perkins and James Worthy celebrate the 1982 NCAA championship in New Orleans.

Record: 32-2; H: 9-1, A: 7-1, N: 16-0 ACC 12-2, Regular-Season & Tournament Champion NCAA Champion Coach: Dean Smith


N28	Kansas (1/-)	CH	W	74-67
N30	S. California (1/-)	GR	W	73-62
D3	Tulsa (1/9)	Н	W	78-70
D12	South Florida (1/-)	Н	W	75-39
D19	Rutgers (1/-)	MSG	W	59-36
D26	Kentucky (1/2)	ML	W	82-69
Cable	e Car Classic			
D28	Penn State (1/-)	SC	W*	56-50
D29	Santa Clara (1/-)	Α	W	76-57
J4	Wm. & Mary (1/-)	Н	W	64-40
J6	Maryland (1/-)	Α	W	66-50
J9	Virginia (1/2)	Н	W	65-60
J13	NC State (1/12)	Α	W	61-41
J16	Duke (1/-)	Α	W	73-63
J21	Wake Forest (1/-)	Н	L	48-55
J23	Ga. Tech (1/-)	Α	W	66-54
J27	Clemson (2/-)	Н	W	77-72
J30	NC State (2/17)	Н	W	58-44
F3	Virginia (2/3)	Α	L	58-74
North	n-South Doublehead	ler		
F5	Furman (2/-)	CH	W	96-69
F5 F6	Furman (2/-) The Citadel (2/-)	CH CH	W	96-69 67-46
			• •	
F6	The Citadel (2/-)	СН	W	67-46
F6 F11	The Citadel (2/-) Maryland (2/-)	CH	W W W	67-46 59-56
F6 F11 F14	The Citadel (2/-) Maryland (2/-) Georgia (2/-)	CH H GR	W W W	67-46 59-56 66-57
F6 F11 F14 F17	The Citadel (2/-) Maryland (2/-) Georgia (2/-) Wake Forest (2/14)	CH H GR A-GR	W W W	67-46 59-56 66-57 69-51
F6 F11 F14 F17 F20	The Citadel (2/-) Maryland (2/-) Georgia (2/-) Wake Forest (2/14) Clemson (2/-)	CH H GR A-GR	W W W W	67-46 59-56 66-57 69-51 55-49
F6 F11 F14 F17 F20 F24 F27	The Citadel (2/-) Maryland (2/-) Georgia (2/-) Wake Forest (2/14) Clemson (2/-) Ga. Tech (2/-) Duke (2/-) Tournament	CH H GR A-GR A	W W W W W	67-46 59-56 66-57 69-51 55-49 77-54
F6 F11 F14 F17 F20 F24 F27	The Citadel (2/-) Maryland (2/-) Georgia (2/-) Wake Forest (2/14) Clemson (2/-) Ga. Tech (2/-) Duke (2/-)	CH H GR A-GR A	W W W W W	67-46 59-56 66-57 69-51 55-49 77-54
F6 F11 F14 F17 F20 F24 F27 ACC	The Citadel (2/-) Maryland (2/-) Georgia (2/-) Wake Forest (2/14) Clemson (2/-) Ga. Tech (2/-) Duke (2/-) Tournament	CH H GR A-GR A H H	W W W W W W	67-46 59-56 66-57 69-51 55-49 77-54 84-66
F6 F11 F14 F17 F20 F24 F27 ACC M5	The Citadel (2/-) Maryland (2/-) Georgia (2/-) Wake Forest (2/14) Clemson (2/-) Ga. Tech (2/-) Duke (2/-) Tournament Ga. Tech (1/-)	CH H GR A-GR A H H	W W W W W W	67-46 59-56 66-57 69-51 55-49 77-54 84-66
F6 F11 F14 F17 F20 F24 F27 <b>ACC</b> M5 M6 M7	The Citadel (2/-) Maryland (2/-) Georgia (2/-) Wake Forest (2/14) Clemson (2/-) Ga. Tech (2/-) Duke (2/-) Tournament Ga. Tech (1/-) NC State (1/-)	CH H GR A-GR A H H GR GR	W W W W W W W	59-56 66-57 69-51 55-49 77-54 84-66 55-39 58-46
F6 F11 F14 F17 F20 F24 F27 <b>ACC</b> M5 M6 M7	The Citadel (2/-) Maryland (2/-) Georgia (2/-) Wake Forest (2/14) Clemson (2/-) Ga. Tech (2/-) Duke (2/-) Tournament Ga. Tech (1/-) NC State (1/-) Virginia (1/3)	CH H GR A-GR A H H GR GR	W W W W W W W	59-56 66-57 69-51 55-49 77-54 84-66 55-39 58-46
F6 F11 F14 F17 F20 F24 F27 ACC M5 M6 M7 NCA	The Citadel (2/-) Maryland (2/-) Georgia (2/-) Wake Forest (2/14) Clemson (2/-) Ga. Tech (2/-) Duke (2/-) Tournament Ga. Tech (1/-) NC State (1/-) Virginia (1/3) A East Regional	CH H GR A-GR A H H GR GR GR	W W W W W W W W	67-46 59-56 66-57 69-51 55-49 77-54 84-66 55-39 58-46 47-45
F6 F11 F14 F17 F20 F24 F27 ACC M5 M6 M7 NCA	The Citadel (2/-) Maryland (2/-) Georgia (2/-) Wake Forest (2/14) Clemson (2/-) Ga. Tech (2/-) Duke (2/-) Tournament Ga. Tech (1/-) NC State (1/-) Virginia (1/3) A East Regional James Madison (1/-)	CH H GR A-GR A H H GR GR GR CH	W W W W W W W W	59-56 66-57 69-51 55-49 77-54 84-66 55-39 58-46 47-45
F6 F11 F14 F17 F20 F24 F27 ACC M5 M6 M7 NCA M13 M19 M21	The Citadel (2/-) Maryland (2/-) Georgia (2/-) Wake Forest (2/14) Clemson (2/-) Ga. Tech (2/-) Duke (2/-) Tournament Ga. Tech (1/-) NC State (1/-) Virginia (1/3) A East Regional James Madison (1/-) Alabama (1/13)	CH H GR A-GR A H H GR GR GR CH RAL	W W W W W W W W W	67-46 59-56 66-57 69-51 55-49 77-54 84-66 55-39 58-46 47-45 52-50 74-69
F6 F11 F14 F17 F20 F24 F27 ACC M5 M6 M7 NCA M13 M19 M21	The Citadel (2/-) Maryland (2/-) Georgia (2/-) Wake Forest (2/14) Clemson (2/-) Ga. Tech (2/-) Duke (2/-) Tournament Ga. Tech (1/-) NC State (1/-) Virginia (1/3) A East Regional James Madison (1/-) Alabama (1/13) Villanova (1/-)	CH H GR A-GR A H H GR GR GR CH RAL	W W W W W W W W W	67-46 59-56 66-57 69-51 55-49 77-54 84-66 55-39 58-46 47-45 52-50 74-69
F6 F11 F14 F17 F20 F24 F27 ACC M5 M6 M7 NCA M13 M19 M21 NCA	The Citadel (2/-) Maryland (2/-) Georgia (2/-) Wake Forest (2/14) Clemson (2/-) Ga. Tech (2/-) Duke (2/-) Tournament Ga. Tech (1/-) NC State (1/-) NC State (1/-) Virginia (1/3) A East Regional James Madison (1/-) Alabama (1/13) Villanova (1/-) A Final Four	CH H GR A-GR A H H GR GR GR CH RAL	W W W W W W W W W W W W W W W W W W W	67-46 59-56 66-57 69-51 55-49 77-54 84-66 55-39 58-46 47-45 52-50 74-69 70-60

Monogram Winners: Jeb Barlow, Jimmy Black, Jim Braddock, John Brownlee, Chris Brust, Matt Doherty, Cecil Exum, Michael Jordan, Timo Makkonen, Warren Martin, Sam Perkins, Buzz Peterson, Lynwood Robinson, Dean Shaffer, James Worthy.

Record: 28-8; H: 8-1, A: 6-3, N: 14-4 ACC 12-2, Regular-Season Champion; NCAA Final Eight

Coach: Dean Smith					
N20	St. John's (N.Y.) (3/19)	SF	L*	74-78	
N27	Missouri (3/15)	SL	L	60-64	
N30	Tulane (3/-)		N***	70-68	
D4	LSU (15/-)	ML	W	47-43	
D11	Santa Clara (17/-)	GR	W	79-56	
	ty Classic				
D17	Tulsa (17/-)	Α	L	74-84	
D18	Texas-Pan Am. (17/-)	TUL	W	106-50	
D21	Chattanooga (17/-)	Α	W	73-66	
	ow Classic				
D28	Texas Tech		W	79-47	
D29	Oklahoma	HON	W	77-69	
D30	Missouri (-/12)	HON	W	73-58	
J5	Rutgers (18/-)	GR	W	86-69	
J8	Syracuse (18/9)	CH	W	87-64	
J12	Maryland (11/-)	Н	W	72-71	
J15	Virginia (11/2)	Α	W	101-95	
J19	NC State (3/-)	Н	W	99-81	
J22	Duke (3/-)	Н	W	103-82	
J24	Ga. State (3/-)	Н	W	99-55	
J27	Wake Forest (3/19)	A-GR		80-78	
J29	Ga. Tech (3/-)	GR	W	72-65	
F2	Clemson (1/-)	Α	W	84-81	
	-South Doublehead				
F4	The Citadel (1/-)	CH	W	81-36	
F5	Furman (1/-)	CH	W	78-43	
F10	Virginia (1/3)	Н	W	64-63	
F13	Villanova (1/12)	Н	L	53-56	
F16	Maryland (3/-)	Α	L	94-106	
F19	NC State (3/-)	Α	L	63-70	
F24	Wake Forest (11/-)	Н	W	100-85	
F27	Clemson (11/-)	Н	W	93-80	
M2	Ga. Tech (8/-)	Α	W	85-73	
M5	Duke (8/-)	Α	W	105-81	

## **SCORES SINCE 1953-54**



Two-time National Player of the Year Michael Jordan hit the game-winning shot in the 1982 NCAA championship game.

1983	ACC Tournament			
M11	Clemson (5/-)	OM	W	105-79
M12	NC State (5/-)	OM	L*	84-91
NCA	A East Regional			
M19	James Madison (8/-)	GR	W	68-49
M25	Ohio State (8/-)	SY	W	64-51
M27	Georgia (8/18)	SY	L	77-82

Monogram Winners: Jim Braddock. John Brownlee, Brad Daugherty, Matt Doherty, Cecil Exum, Steve Hale, Curtis Hunter, Michael Jordan, Timo Makkonen, Warren Martin, Sam Perkins, Buzz Peterson.

Record: 28-3; H: 9-0, A: 9-0, N: 10-3 ACC 14-0, Regular-Season Champion; NCAA Final 16

## Coach: Dean Smith

N26	Missouri (1/-)	GR	W	64-57
N28	Chattanooga (1/-)	Н	W	85-63
Stanf	ord Invitational			
D2	Fordham (2/-)	ST	W	73-56
D3	Stanford (2/-)	Α	W	88-75
D10	Syracuse (1/-)	Α	W	87-64
D21	Dartmouth (1/-)	Н	W	103-58
ECAC	Holiday Festival			
D27	Iona (1/-)	MSG		74-61
D29	St. John's (N.Y.) (1/8)		W	64-51
J5	Boston Univ. (1/-)	CH	W	87-54
J7	NC State (1/12)	Α	W	81-60
J12	Maryland (1/5)	Α	W	74-62
J14	Wake Forest (1/12)	A-GR	W	70-62
J18	Virginia (1/-)	Н	W	69-66
J21	Duke (1/-)	Α	W	78-73
J25	Wake Forest (1/17)	Н	W	100-63
J28	Ga. Tech (1/-)	Н	W	73-61
J29	LSU (1/10)	Н	W	90-79
F1	Clemson (1/-)	GR	W	97-75
North	-South Doublehead	er		
F3	Furman (1/-)	CH	W	83-48
F4	The Citadel (1/-)	CH	W	76-60
F9	Virginia (1/-)	Α	W	85-72
F12	Arkansas (1/-)	PB	L	64-65
F18	NC State (1/-)	Н	W	95-71
F19	Maryland (1/-)	Н	W	78-63
F26	Clemson (1/-)	Α	W	82-71
F29	Ga. Tech (1/-)	Α	W	69-56
M3	Duke (1/15)	Н	W**	96-83
	Tournament			
M9	Clemson (1/-)	GR	W	78-66
M10	Duke (1/16)	GR	L	75-77
	Least Regional			
M17	Temple (1/20)	CH	W	77-66
M22	Indiana (1/-)	OM	L	68-72

Monogram Winners: Brad Daugherty, Matt Doherty, Cecil Exum, Steve Hale, Michael Jordan, Timo Makkonen, Cliff Morris, Sam Perkins, Buzz Peterson, Dave Popson, Kenny Smith, Joe Wolf,

Record: 27-9; H: 7-2, A: 8-3, N: 12-4 ACC 9-5, Regular-Season Champion; NCAA Final Eight Coach: Dean Smith

N25	Fordham	CH	W	81-65	
D2	Boston Univ. (19/-)	Α	W	89-72	
D3	Howard (19/-)	Н	W	77-63	
D8	Oral Roberts (16/-)	Н	W	87-65	
D15	Wake Forest (13/-)	A-GR	W	79-73	
Suntory Bowl					
D21	Wichita St. (10/-)	OS	W	80-69	
D23	Arizona St. (10/-)	TOK	W	85-66	
Hawaii Pacific Invitational					
D29	Hawaii Pacific (7/-)	Α	W	88-69	
D30	Missouri (7/-)	HON	L	76-81	
J3	Stetson (9/-)	OR	W	85-71	
	D2 D3 D8 D15 <b>Sunto</b> D21 D23 <b>Hawa</b> D29 D30	D2 Boston Univ. (19/-) D3 Howard (19/-) D8 Oral Roberts (16/-) D15 Wake Forest (13/-) Suntory Bowl D21 Wichita St. (10/-) D23 Arizona St. (10/-) Hawaii Pacific Invitationa D29 Hawaii Pacific (7/-) D30 Missouri (7/-)	D2         Boston Univ. (19/-)         A           D3         Howard (19/-)         H           D8         Oral Roberts (16/-)         H           D15         Wake Forest (13/-)         AGR           Suntory Bowl           D21         Wichita St. (10/-)         OS           D23         Arizona St. (10/-)         TOK           Hawaii Pacific Invitational         D29         Hawaii Pacific (7/-)         A           D30         Missouri (7/-)         HON	D2         Boston Univ. (19/-)         A         W           D3         Howard (19/-)         H         W           D8         Oral Roberts (16/-)         H         W           D15         Wake Forest (13/-)         AGR         W           Suntory Bowl           D21         Wichita St. (10/-)         OS         W           D23         Arizona St. (10/-)         TOK         W           Hawaii Pacific Invitational         D29         Hawaii Pacific (7/-)         A         W           D30         Missouri (7/-)         HON         L	



**All-America Brad Daugherty** was the first overall pick in the 1986 NBA Draft.

J5	Florida State (9/-)	MI	W	78-69
J9	Maryland (5/-)	Н	W	75-74
J12	Virginia (5/-)	Α	W	65-61
J13	SMU (5/4)	GR	L	82-84
J16	NC State (6/-)	Н	W	86-76
J19	Duke (6/2)	Н	L	77-93
J21	Jacksonville (6/-)	GR	W	74-68
J27	Ga. Tech (8/16)	Н	L	62-66
J30	Clemson (11/-)	Α	L	50-52
North	n-South Doublehead	ler		
F1	The Citadel (11/-)	CH	W	83-62
F2	Furman (11/-)	CH	W	77-55
F7	Virginia (15/-)	Н	W	82-73
F10	LSU (15/-)	Α	W	75-70
F13	Maryland (13/20)	Α	W	60-54
F16	NC State (13/-)	Α	L	76-85
F20	Wake Forest (13/-)	Н	W	69-59
F23	Clemson (13/-)	Н	W	84-50
F27	Ga. Tech (8/10)	Α	L	62-67
M2	Duke (8/5)	Α	W	78-68
ACC	Tournament			
M8	Wake Forest (6/-)	OM	W*	72-61
M9	NC State (6/18)	OM	W	57-51
M10	Ga. Tech (6/9)	OM	L	54-57
	A Southeast Region			
M14	Middle Tenn. St. (7/-)	ND	W	76-57
M16	Notre Dame (7/-)	Α	W	60-58
M22	Auburn (7/-)	BIR	W	62-56
M24	Villanova (7/-)	BIR	L	44-56

Monogram Winners: Brad Daugherty, James Daye, Steve Hale, Curtis Hunter, Warren Martin, Cliff Morris, Buzz Peterson, Dave Popson, Gary Roper, Kenny Smith, Ranzino Smith, Joe Wolf.

1985-86 Record: 28-6; H: 11-1, A: 6-3, N: 11-2 ACC 10-4, 3rd Place; NCAA Final 16
Coach: Dean Smith

N24	UCLA (2/-)	н	W	107-70
N26	lona (2/-)	Н	W	110-67
	t Alaska Shootout		* *	110-07
N29	Missouri (1/-)	AN	W	84-63
N30	Purdue (1/-)	AN	W	73-62
D1	UNLV (1/16)	AN	w	65-60
D7	Rutgers (1/-)	GR	W	114-71
D14	Ohio Univ. (1/-)	Н	W	99-57
D17	Jacksonville (1/-)	Α	W	69-65
D20	Stanford (1/-)	Н	W	89-55
D22	The Citadel (1/-)	CH	W	104-51
Oran	ge Bowl Classic			
D27	Manhattan (1/-)	MI	W	129-45
D28	Brown (1/-)	MI	W	115-63
D31	Florida State (1/-)	CH	W	109-64
J4	NC State (1/-)	Н	W	90-79
J9	Fordham (1/-)	MSG		92-68
J11	Wake Forest (1/-)	A-GR		89-65
J14	Maryland (1/-)	Α	W	71-67
J18	Duke (1/3)	Н	W	95-92
J19	Marquette (1/-)	Α	W	66-64
J25	Ga. Tech (1/4)	Н	W	85-77
J26	Notre Dame (1/16)	Н	W	73-61
J30	Virginia (1/-)	Α	L	73-86
F1	Clemson (1/-)	Н	W	85-67
F4	Ga. Tech (1/2)	Α	W*	78-77
F8	Wake Forest (1/-)	Н	W	91-62
F12	Clemson (1/-)	Α	W	79-64
F20	Maryland (1/-)	Н	L*	72-77
F23	NC State (1/20)	Α	L	65-76
F26	Virginia (3/-)	Н	W	85-79
M2	Duke (3/1)	Α	L	74-82
	Tournament			
M7	Maryland (4/-)	GR	L	75-85
	A West Regional			
M13	Utah (8/-)	OG	W	84-72
M15	AlaBirm. (8/-)	OG	W	77-59
M20	Louisville (8/7)	HOU	L	79-94

Monogram Winners: Steve Bucknall, Brad Daugherty, James Daye, Steve Hale, Curtis Hunter, Jeff Lebo, Kevin Madden, Warren Martin, Michael Norwood, Dave Popson, Kenny Smith, Ranzino Smith, Joe Wolf.



1986-87

Record: 32-4; H: 13-0, A: 11-2, N: 8-2 ACC 14-0, Regular-Season Champion; NCAA Final Eight

Hawaii Thanksgiving Festival				
N28	Hawaii (1/-)	Α	W	98-78
N29	Hawaii Loa (1/-)	Α	W	118-80
D1	UCLA (1/-)	Α	L	84-89
D3	Stetson (1/-)	Н	W	100-64
D6	Miami (1/-)	Н	W	122-77
D13	Jacksonville (5/-)	Н	W	98-69
D20	Illinois (4/5)	Н	W	90-77
D22	Furman (4/-)	CH	W	95-65
D27	Kansas State (4/-)	KC	W	81-62
	s Morning News Cla	ıssic		
D29	Purdue (4/2)	DAL	W	94-81
D30	SMU (4/-)	Α	W*	88-86
J3	La Salle (4/-)	Α	W	79-72
J8	Maryland (3/-)	Н	W	98-65
J10	Duke (3/17)	Α	W	85-77
J14	Virginia (3/-)	Α	W	95-80
J18	NC State (3/-)	Н	W	96-78
J22	Wake Forest (2/-)	A-GR		79-53
J24	Ga. Tech (2/-)	Н	W	92-55
J28	Clemson (1/14)	Α	W	108-99
F1	Notre Dame (1/-)	Α	L	58-60
F5	NC State (3/-)	Α	W	96-79
F8	Virginia (3/-)	Н	W*	74-73
F11	Wake Forest (3/-)	Н	W	94-85
F14	Maryland (3/-)	Α	W	93-86
F15	Marquette (3/-)	Н	W	83-74
F18	East Tenn. St. (3/-)	Н	W	118-65
F21	Clemson (3/10)	Н	W	96-80
F26	Duke (2/17)	Н	W	77-71
M1	Ga. Tech (2/-)	Α	W	92-76
ACC	Tournament			
M6	Maryland (2/-)	CC	W	82-63
M7	Virginia (2/-)	CC	W**	84-82
M8	NC State (2/-)	CC	L	67-68
NCA	A East Regional			
M12	Pennsylvania (2/-)	CH	W	113-82
M14	Michigan (2/-)	CH	W	109-97
M19	Notre Dame (2/18)	ML	W	74-68
M21	Syracuse (2/10)	ML	L	75-79
	. ,			

Monogram Winners: Steve Bucknall, Jeff Denny, Marty Hensley, Curtis Hunter, Rodney Hyatt, Jeff Lebo, Michael Norwood, Dave Popson, J.R. Reid, Kenny Smith, Ranzino Smith, Scott Williams, Joe Wolf.



Point guard Kenny Smith and **UNC** went undefeated in the ACC in 1983-84 and 1986-87.



## **SCORES SINCE 1953-54**

### 1987-88

Record: 27-7; H: 9-2, A: 9-3, N: 9-2 ACC 11-3, Regular-Season Champion; NCAA Final Eight

Coach: Dean Smith

Hall	Hall of Fame Game				
N21	Syracuse (3/1)	SF	W*	96-93	
	ral Fidelity Holiday (				
N27	S. California (3/-)	RI	W	82-77	
N28	Richmond (3/-)	Α	W	87-76	
D3	Stetson (1/-)	Н	W	86-74	
D5	Vanderbilt (1/-)	Α	L	76-78	
D12	SMU (5/-)	Н	W	90-74	
D17	The Citadel (4/-)	CH	W	98-74	
D19	Illinois (4/-)	Α	W	85-74	
D30	Nevada (4/-)	Α	W	115-91	
J2	UCLA (4/-)	Α	W	80-73	
J6	Fordham (4/-)	GR	W*	76-67	
J9	La Salle (4/-)	Н	W	96-82	
J14	Maryland (2/-)	Α	W	71-65	
J16	Virginia (2/-)	Н	W	87-62	
J21	Duke (2/9)	Н	L	69-70	
J24	NC State (2/20)	Α	W	77-73	
J28	Wake Forest (3/-)	A-GR		80-83	
J30	Ga. Tech (3/-)	Н	W	73-71	
F4	Clemson (8/-)	Α	W	88-64	
F11	NC State (6/16)	Н	W*	75-73	
F14	Virginia (6/-)	Α	W	64-58	
F17	Wake Forest (5/-)	Н	W	80-62	
F20	Maryland (5/-)	Н	W	74-73	
F21	Temple (5/1)	Н	L	66-83	
F28	Clemson (9/-)	Н	W	88-52	
M2	Ga. Tech (6/13)	Α	W	97-80	
M6	Duke (6/9)	Α	L	81-96	
	Tournament				
M11	Wake Forest (9/-)	GR	W	83-62	
M12	Maryland (9/-)	GR	W	74-64	
M13	Duke (9/8)	GR	L	61-65	
	A West Regional				
M17	North Texas (7/-)	SLC	W	83-65	
M19	Loyola Mary. (7/15)	SLC	W	123-97	
M25	Michigan (7/10)	SE	W	78-69	
M27	Arizona (7/2)	SE	L	52-70	

Monogram Winners: Steve Bucknall, Pete Chilcutt, Jeff Denny, Doug Elstun, Rick Fox, Rodney Hyatt, Joe Jenkins, Jeff Lebo, Kevin Madden, David May, J.R. Reid, King Rice, Ranzino Smith, Scott Williams.



Scott Williams won three NBA title rings with Chicago.

Record: 29-8; H: 12-2, A: 7-4, N: 10-2 ACC 9-5, Tied 2nd Place, Tournament Champion; NCAA Final 16 Coach: Dean Smith

Dodge Preseason NIT					
N18	Chattanooga (6/-)	Н	W	111-84	
N20	Georgia (6/-)	Н	W	99-91	
N23	Missouri (5/13)	MSG	L	81-91	
N25	Indiana (5/20)	MSG	W	106-92	
N28	Stanford (5/-)	Н	W	87-76	
Diet I	Pepsi Tournament C				
D2	Arizona (10/11)	CH	W	79-72	
D3	Missouri (10/8)	CH	W	76-60	
D7	Vanderbilt (8/-)	Н	W	89-77	
D10	Richmond (8/-)	GR	W	76-68	
D19	UCLA (8/20)	Н	W	104-78	
D22	Towson State (8/-)	HP	W	102-74	
D29	San Diego St. (7/-)	Α	W	103-92	
J3	Pepperdine (7/-)	Α	W	102-80	
J5	DePaul (6/-)	Α	W	87-67	
J7	Iowa (6/-)	Н	L	97-98	
J11	Maryland (8/-)	Н	W	88-72	
J15	Virginia (8/-)	Α	L	83-106	
J18	Duke (13/1)	Α	W	91-71	
J21	NC State (13/15)	Н	W	84-81	
J25	Wake Forest (7/-)	A-GR		88-74	
J28	Ga. Tech (7/-)	Н	W	92-85	
F1	Clemson (3/-)	Α	L	82-85	
F9	NC State (6/17)	Α	L	88-98	
F12	Virginia (6/-)	Н	W	85-67	
F14	Old Dominion (6/-)	Α	W	87-77	
F16	Wake Forest (8/-)	Н	W	99-76	
F19	Maryland (8/-)	Α	W	86-75	
F21	Nevada (8/-)	Н	W	109-86	
F25	Clemson (5/-)	Н	W	100-86	
M1	Ga. Tech (5/-)	Α	L	74-76	
M5	Duke (5/9)	Н	L	86-88	
	Tournament				
M10	Ga. Tech (9/-)	OM	W	77-62	
M11	Maryland (9/-)	OM	W	88-58	
M12	Duke (9/7)	OM	W	77-74	
	A Southeast Region				
M17	Southern (5/-)	OM	W	93-79	
M19	UCLA (5/-)	OM	W	88-81	
M23	Michigan (5/10)	RA	L	87-92	

Monogram Winners: Steve Bucknall, Pete Chilcutt, Hubert Davis, Jeff Denny, Rick Fox, John Greene, Marty Hensley, Jeff Lebo, Kevin Madden, David May, J.R. Reid, King Rice, Scott Williams.

Record: 21-13, H: 11-2, A: 3-6, N: 7-5 ACC 8-6, Tied 3rd Place; NCAA Final 16 Coach: Dean Smith

Maui	Maui Classic					
N24	James Madison (7/-)	LH	W	80-79		
N25	Villanova (7/-)	LH	W	78-68		
N26	Missouri (7/11)	LH	L	73-80		
N30	Alabama (12/-)	Α	L	93-101		
D2	Central Fla. (12/-)	Н	W	92-42		
D3	Towson St. (12/-)	Н	W	87-70		
ACC-	BIG EAST Challeng	je				
D7	Georgetown (17/3)	ML	L	81-93		
D9	lowa (17/-)	Α	L	74-87		
D16	DePaul	Н	W	70-51		
D23	Kansas State	CH	W	79-63		
D27	Kentucky (24/-)	LV	W	121-110		
Mile	High Classic					
D29	Colorado St. (24/-)	DE	L	67-78		
D30	Colorado (24/-)	DE	W	106-101		
J3	Old Dominion	Н	W	90-78		
J6	Pepperdine	Н	W	95-69		
J10	Maryland	Α	L	88-98		
J13	Virginia	Н	W	92-70		
J17	Duke (-/8)	Н	W	79-60		
J20	NC State (-/19)	Α	W	91-81		
J22	Wake Forest	Н	W	73-61		
J27	Clemson	Н	W	83-60		
F1	Ga. Tech (25/13)	Α	L	75-102		
F5	Miami (25/-)	Н	W	87-74		
F7	NC State	Н	L	77-88		
F11	Wake Forest	Α	W	72-67		
F14	Virginia	Α	L	80-81		
F17	Maryland	Н	L	76-80		
F24	Clemson (-/23)	Α	L	61-69		
F28	Ga. Tech (-/11)	Н	W	81-79		
M4	Duke (-/5)	Α	W	87-75		
ACC	ACC Tournament					

Virginia

CH L\* 85-92



Jeff Lebo starred at guard at Carolina from 1985-89.

**NCAA Midwest Regional** 

M15	SW Missouri State	ΑU	W	83-70
M17	Oklahoma (-/1)	ΑU	W	79-77
M22	Arkansas (-/7)	DAL	L	73-96

**Monogram Winners**: Scott Cherry, Pete Chilcutt, Hubert Davis, Jeff Denny, Rick Fox, John Greene, Kenny Harris, Marty Hensley, George Lynch, Kevin Madden, King Rice, Henrik Rodl, Matt Wenstrom, Scott Williams.

1990-91 Record: 29-6; H: 11-2 A: 7-2 N: 11-2 ACC 10-4, Tournament Champion; NCAA Final Four Coach: Dean Smith

W 99-63

104-61

N24 San Diego St. (5/-) H W N27 Jacksonville (5/-) H W

**Diet Pepsi Tournament Of Champions** 

N30	S. Carolina (4/-)	CH	L	74-76
D1	Iowa State (4/-)	CH	W	118-93
ACC-	BIG EAST Challeng	je		
D6	Connecticut (10/14)	Н	W	79-64
D10	Kentucky (10/25)	Н	W	84-81
D15	Alabama (9/20)	Н	W	95-79
D22	Purdue (8/-)	Α	W	86-74
Red I	Lobster Classic			
D29	DePaul (7/-)	OR	W	90-75
D30	Stanford (7/-)	OR	W	71-60
J3	Cornell (7/-)	Α	W	108-64
J5	Notre Dame (7/-)	ML	W	82-47
J9	Maryland (5/-)	Н	W	105-73
J12	Virginia (5/13)	Α	W**	89-86
J19	Duke (5/12)	Α	L	60-74
J23	Wake Forest (7/-)	Α	W	91-81
J27	Ga. Tech (7/-)	Н	L	86-88
J31	Clemson (9/-)	Α	W	90-77
F6	NC State (9/-)	Α	L	91-97
F7	NC State (9/-)	Н	W	92-70
F9	Virginia (9/11)	Н	W	77-58
F13	Wake Forest (8/-)	Н	W	85-70
F16	Maryland (8/-)	Α	W	87-75
F18	The Citadel (8/-)	Н	W	118-50
F23	Clemson (6/-)	Н	W	73-57
F28	Ga. Tech (4/-)	Α	W	91-74
M3	Duke (4/8)	Н	L	77-83
	Tournament			
M8	Clemson (7/-)	CH	W	67-59
M9	Virginia (7/-)	CH	W	76-71
M10	Duke (7/6)	CH	W	96-74
	A East Regional			
M15	Northeastern (4/-)	SY	W	101-66
M17	Villanova (4/-)	SY	W	84-69
M22	E. Michigan (4/-)	ML	W	93-67
M24	Temple (4/-)	ML	W	75-72
	A Final Four			
M30	Kansas (4/12)	IN	L	73-79
Monogram Winners: Scott Cherry, Pete				

Chilcutt, Hubert Davis, Rick Fox, Kenny Harris, George Lynch, Eric Montross, Derrick Phelps, Brian Reese, King Rice, Henrik Rodl, Clifford Rozier, Kevin Salvadori, Pat Sullivan, Matt Wenstrom

Record: 23-10; H: 13-2 A: 5-5 N: 5-3 ACC 9-7, 3rd Place; NCAA Final 16 Coach: Dean Smith

N24	The Citadel (8/-)	Н	W	97-58
N27	Houston (6/-)	Α	W	68-65
N30	Towson State (6/-)	Н	W	98-88
D1	Cornell (6/-)	Н	W	109-66
ACC.	BIG EAST Challeng	je		
D4	Seton Hall (5/6)	ML	W	83-54
D7	Central Fla. (5/-)	Н	W	101-72
D15	Florida State (5/-)	Н	L	74-86
D17	Jacksonville (9/-)	Α	W	98-87
J2	Purdue (8/-)	Н	W	78-50
J4	Colorado (8/-)	Н	W	85-64
J9	Clemson (8/-)	Н	W	103-69
J11	Notre Dame (8/-)	MSC		76-88
J13	Maryland (8/-)	Н	W	96-76
J16	Wake Forest (14/-)	Α	W	90-79
J19	Villanova (14/-)	Н	W	76-64
J22	NC State (10/-)	Α	L	88-99
J25	Virginia (10/-)	Н	W	77-56
F2	Ga. Tech (11/20)	Α	W	86-76
F5	Duke (9/1)	Н	W	75-73
F8	Wake Forest (9/-)	Н	W	80-78
F15	Clemson (6/-)	Α	W	80-72
F19	Virginia (4/-)	Α	L	73-86
F22	NC State (4/-)	Н	L	94-99
F27	Florida St. (10/22)	Α	L	96-110
M1	Maryland (10/-)	Α	L	80-82
M4	Ga. Tech (16/-)	Н	W	79-75
M8	Duke (16/1)	Α	L	77-89
	Tournament			
M13	Wake Forest (20/-)	CH	W	80-65
M14	Florida St. (20/18)	CH	W	80-76
M15	Duke (20/1)	CH	L	74-94
	A Southeast Region			
M19	Miami (Ohio) (18/-)	CI	W	68-63
M21	Alabama (18/13)	CI	W	64-55
M27	Ohio State (18/3)	RA	L	73-80

**Monogram Winners**: Jason Burgess, Scott Cherry, Hubert Davis, George Lynch, Eric Montross, Derrick Phelps, Brian Reese, Henrik Rodl, Kevin Salvadori, Larry Smith, Travis Stephenson, Pat Sullivan, Matt Wenstrom, Donald Williams.

**1992-93 Record:** 34-4; **H:** 12-0 **A:** 10-2 **N:** 12-2 ACC 14-2, Regular-Season Champion; NCAA CHAMPION Coach: Dean Smith

	<b></b>			
D1	Old Dominion (7/-)	Н	W	119-82
Diet I	Pepsi Tournament C	of Cha	mpic	ns
D4	S. Carolina (7/-)	CH	W	108-67
D5	Texas (7/-)	CH	W	104-68
D9	Virginia Tech (5/-)	RN	W	78-62
D13	Houston (5/-)	Н	W	84-76
D20	Butler (5/-)	Α	W	103-56
D22	Ohio State (5/-)	Α	W	84-64
	oow Classic			
D28	SW Louisiana (5/-)	HON	W	80-59
D29	Michigan (5/6)	HON	L	78-79
D30	Hawaii (5/-)	Α	W	101-84
J4	Cornell (5/-)	Н	W	98-60
J7	NC State (6/-)	Α	W	100-67
J9	Maryland (6/-)	Н	W	101-73
J13	Ga. Tech (5/8)	Н	W	80-67
J16	Clemson (5/-)	Α	W	82-72
J20	Virginia (3/17)	Н	W	80-58
J24	Seton Hall (3/10)	Α	W	70-66
J27	Florida St. (3/19)	Н	W	82-77
J30	Wake Forest (3/-)	Α	L	62-88
F3	Duke (6/5)	Α	L	67-81
F6	NC State (6/-)	Н	W	104-58
F9	Maryland (6/-)	Α	W	77-63
F14	Ga. Tech (6/-)	Α	W	77-66
F17	Clemson (3/-)	Н	W	80-67
F21	Virginia (3/23)	Α	W	78-58
F23	Notre Dame (3/-)	Н	W	85-56
F27	Florida St. (3/6)	Α	W	86-76
M3	Wake Forest (1/14)	Н	W	83-65
M7	Duke (1/6)	Н	W	83-69
	Tournament			
M12	Maryland (1/-)	CH	W	102-66
M13	Virginia (1/-)	CH	W	74-56
M14	Ga. Tech (1/-)	CH	L	75-77
	A East Regional			
M18	E. Carolina (4/-)	LJ	W	85-65
M20	Rhode Island (4/-)	LJ	W	112-67
M26	Arkansas (4/12)	ML	W	80-74
M28	Cincinnati (4/7)	ML	W*	75-68

## **SCORES SINCE 1953-54**





**Donald Williams led Carolina** to the NCAA title in 1993.

1993 NCAA Final Four

A3 Kansas (4/9) Michigan (4/3) NO W 78-68 A5 NO W 77-71

Monogram Winners: Dante Calabria, Scott Cherry, Larry Davis, Ed Geth, George Lynch, Eric Montross, Derrick Phelps, Brian Reese, Henrik Rodl, Kevin Salvadori, Travis Stephenson, Pat Sullivan, Matt Wenstrom, Donald Williams

1993-94

Record: 28-7; H: 14-1 A: 6-4 N: 8-2

ACC 11-5, 2nd Place, Tournament Champion; NCAA 2nd Round Coach: Dean Smith

## Preseason NIT

N17	W. Kentucky (1/-)	Н	W	101-87
N19	Cincinnati (1/22)	Н	W	90-63
N24	Massachusetts (1/18)	MSG	L*	86-91
N26	Minnesota (1/9)	MSG	W	90-76
D1	Hawaii (4/-)	Н	W	92-77
	Pepsi Tournament C			
D3	Geo. Washington (4/22)	CH	W	87-62
D4	BYU (4/-)	CH	W	97-65
D9	Colorado St. (2/-)	Н	W	89-66
D18	Ohio State (2/-)	Н	W	81-68
D20	Pittsburgh (2/-)	Α	W	106-93
J2	Marshall (2/-)	Н	W	116-62
J5	NC State (2/-)	Н	W	88-58
J8	Maryland (2/-)	Α	W	75-70
J12	Ga. Tech (1/17)	Α	L	69-89
J15	Clemson (1/-)	Н	W	106-62
J19	Virginia (4/-)	Α	L	77-81
J22	Louisiana St. (4/-)	NO	W	88-65
J24	Butler (4/-)	Н	W	104-64
J26	Florida State (4/-)	Α	W	90-77
J30	Wake Forest (4/-)	Н	W	85-61
F3	Duke (2/1)	Н	W	89-78
F5	NC State (2/-)	Α	W	77-64
F10	Maryland (1/-)	Н	W	95-89
F12	Ga. Tech (1/-)	Н	L	89-96
F17	Clemson (2/-)	Α	L	69-77
F19	Virginia (2/-)	Н	W	69-56
F23	Notre Dame (4/-)	Α	W	80-71
F26	Florida State (4/-)	Н	W	78-75
M2	Wake Forest (5/-)	Α	L	61-68
M5	Duke (5/2)	Α	W	87-77
	Tournament			
M11	Florida State (4/-)	CH	W	83-69
M12	Wake Forest (4/-)	CH	W*	86-84
M13	Virginia (4/-)	CH	W	73-66
	A East Regional			
M18	Liberty (1/-)	CC	W	71-51

Monogram Winners: Dante Calabria, Larry Davis, Pearce Landry, Jeff McInnis, Eric Montross, Derrick Phelps, Brian Reese, Kevin Salvadori, Jerry Stackhouse, Rasheed Wallace, Donald Williams, Serge Zwikker.

1994-95
Record: 28-6; H: 12-1 A: 7-3 N: 8-2
ACC 12-4, Tied 1st Place, Tournament Finalist; NCAA Final Four Coach: Dean Smith

N26	Texas (2/-)	Н	W	96-92
N29	Pittsburgh (2/-)	Н	W	90-67
Diet I	Pepsi Tournament (	Of Cha	ampio	ons
D2	S. Carolina (2/-)	CH	W	95-58
D3	Cincinnati (2/10)	CH	W	86-76
D8	Villanova (1/24)	Н	W	75-66
D17	VMI (1/-)	Н	W	129-89
D22	Hawaii (1/-)	Α	W	88-76
D29	Old Dominion (1/-)	Α	W	98-79
D31	UNC Asheville (1/-)	Н	W	95-77
J4	NC State (1/-)	Α	L	70-80
J7	Maryland (1/7)	Н	W	100-90
J11	Ga. Tech (4/22)	Н	W	86-75
J14	Clemson (4/18)	Α	W	83-66
J18	Virginia (3/18)	Н	W	79-76
J21	Virginia Tech (3/-)	GR	W	87-76
J25	Florida State (3/-)	Н	W	100-70
J28	Wake Forest (3/16)	Α	W	62-61
F2	Duke (2/-)	Α	W**	102-100
F4	NC State (2/-)	Н	W	82-63
F7	Maryland (1/8)	Α	L	73-86
F12	Ga. Tech (1/18)	Α	W	85-81
F16	Clemson (2/-)	Н	W	66-39
F19	Virginia (2/16)	Α	L	71-73
F25	Florida State (3/-)	Α	W	80-78
F28	Wake Forest (2/9)	Н	L	70-79
M4	Duke (2/-)	Н	W	99-86
ACC	Tournament			
M10	Clemson (4/-)	GR	W	78-62
M11	Maryland (4/10)	GR	W*	97-92
M12	Wake Forest (4/7)	GR	L *	80-82
NCA/	A Southeast Region	ıal		
M17	Murray State (4/-)	TL	W	80-70
M19	Iowa State (4/24)	TL	W	73-51
M23	Georgetown (4/22)	BIR	W	74-64
M25	Kentucky (4/2)	BIR	W	74-61
NCA	A Final Four			
A1	Arkansas (4/6)	SE	L	68-75

**Monogram Winners**: Octavus Barnes, Dante Calabria, Ed Geth, Pearce Landry, Clyde Lynn, Jeff McInnis, Charles McNairy, David Neal, Jerry Stackhouse, Patrick Sullivan, Rasheed Wallace, Donald Williams, Shammond Williams, Serge Zwikker.

Record: 21-11; H: 9-3, A: 7-5 N: 5-3 ACC 10-6, 3rd Place; NCAA 2nd Round

Maui	Cla	ssi	С		

N20	Vanderbilt (20/-)	LH	W	71-63
N21	Michigan St. (20/-)	LH	W	92-70
N22	Villanova (20/3)	LH	L	75-77
N28	Richmond (17/-)	Н	W	83-76
Diet F	Pepsi Tournament O		mpio	
D1	Tulane (17/-)	CH	W	89-71
D2	Stanford (17/16)	CH	W	87-63
D7	Georgia (13/-)	Н	W	85-74
D16	Dartmouth (10/-)	Н	W	96-66
D20	Pittsburgh (11/-)	Α	W	66-49
D28	UNC Asheville (11/-)	Α	W	66-49
D30	Texas (11/-)	Α	L	72-74
J4	NC State (16/-)	Н	W	96-72
J6	Maryland (16/-)	Α	W*	88-86
J10	Ga. Tech (10/-)	Α	L	77-80
J14	Clemson (10/16)	Н	W	86-53
J17	Virginia (10/-)	Α	W	67-53
J20	Villanova (10/7)	Α	L	56-76
J24	Florida St. (11/-)	Α	W	82-71
J27	Wake Forest (11/9)	Н	W	65-59
J31	Duke (8/-)	Н	W	73-72
F3	NC State (8/-)	Α	L	75-78
F6	Maryland (12/-)	Н	L	78-84
F10	Ga. Tech (12/-)	Н	L*	83-92
F14	Clemson (17/-)	Α	W	53-48
F17	Virginia (17/-)	Н	W	71-66
F22	VMI (17/-)	Н	W	99-76
F24	Florida St. (17/-)	Н	L	80-84
F27	Wake Forest (19/13)	Α	L	60-84
M3	Duke (19/-)	Α	W	84-78
ACC	Tournament			
M8	Clemson (20/-)	GR	L	73-75
	Least Regional			
M15	New Orleans (25/-)	RICH		83-62
M17	Texas Tech (25/8)	RICH	L	73-92


Jeff McInnis, Charlie McNairy, David Neal, Ademola Okulaja, Ryan Sullivan, Webb Tyndall, Shammond Williams, Serge Zwikker.

Coach: Dean Smith

## Hall Of Fame Tip-Off Classic

N22	Arizona (7/19)	SF	L	72-83	
N25	Richmond (7/-)	Н	W	86-75	
N29	Pittsburgh (14/-)	Н	W	82-61	
D2	BethCookman (14/-)	Н	W	106-62	

Hugh Morton



Current NBA players Jerry Stackhouse, Rasheed Wallace and Jeff McInnis were freshmen at Carolina together in 1993-94.

Coach: Dean Smith

laui	C	lass	sic

120	Vanderbilt (20/-)	LH	W	71-63				
121	Michigan St. (20/-)	LH	W	92-70				
122	Villanova (20/3)	LH	L	75-77				
128	Richmond (17/-)	Н	W	83-76				
iet F	liet Pepsi Tournament Of Champions							
1	Tulane (17/-)	CH	W	89-71				
2	Stanford (17/16)	CH	W	87-63				
7	Georgia (13/-)	Н	W	85-74				
116	Dartmouth (10/-)	Н	W	96-66				
20	Pittsburgh (11/-)	Α	W	66-49				
28	UNC Asheville (11/-)	Α	W	66-49				
30	Texas (11/-)	Α	L	72-74				
4	NC State (16/-)	Н	W	96-72				
6	Maryland (16/-)	Α	W*	88-86				
10	Ga. Tech (10/-)	Α	L	77-80				
14	Clemson (10/16)	Н	W	86-53				
17	Virginia (10/-)	Α	W	67-53				
20	Villanova (10/7)	Α	L	56-76				
24	Florida St. (11/-)	Α	W	82-71				
27	Wake Forest (11/9)	Н	W	65-59				
31	Duke (8/-)	Н	W	73-72				
3	NC State (8/-)	Α	L	75-78				
6	Maryland (12/-)	Н	L	78-84				
10	Ga. Tech (12/-)	Н	L*	83-92				
14	Clemson (17/-)	Α	W	53-48				
17	Virginia (17/-)	Н	W	71-66				
22	VMI (17/-)	Н	W	99-76				
24	Florida St. (17/-)	Н	L	80-84				
27	Wake Forest (19/13)	Α	L	60-84				
13	Duke (19/-)	Α	W	84-78				
CC.	Tournament							
18	Clemson (20/-)	GR	L	73-75				
	East Regional							
115	New Orleans (25/-)	RICH	W	83-62				
117	Texas Tech (25/8)	RICH	L	73-92				

Monogram Winners: Dante Calabria, Vince Carter, Ed Geth, Antawn Jamison, Clyde Lynn,

Record: 28-7; H: 11-1 A: 6-4 N: 11-2 ACC 11-5, Tied 2nd Place, Tournament Champion; NCAA Final Four

N22	Arizona (7/19)	SF	L	72-83
N25	Richmond (7/-)	Н	W	86-75
N29	Pittsburgh (14/-)	Н	W	82-61
D2	BethCookman (14/-)	Н	W	106-62

Harris Teeter Pepsi Challenge						
D6	S. California (14/-)	CH	W	99-84		
D7	S. Carolina (14/-)	CH	W	86-75		
D15	VMI (11/-)	Α	W	105-61		
D18	Louisiana St. (12/-)	GR	W	67-48		
	ny V Classic					
D20	Massachusetts (12/-)	ML	W	83-69		
D22	Princeton (12/-)	Α	W	69-60		
J4	Wake Forest (11/2)	Α	L	57-81		
J8	Maryland (13/19)	Н	L	75-85		
J11	Virginia (13/-)	Α	L	63-75		
J15	NC State (22/-)	Н	W	59-56		
J18	Ga. Tech (22/-)	Н	W	73-50		
J22	Florida St. (19/-)	Α	L	71-84		
J26	Clemson (19/2)	Н	W	61-48		
J29	Duke (19/12)	Α	L	73-80		
F1	Mid. Tenn. St. (19/-)	Н	W	99-49		
F6	Florida St. (20/-)	Н	W	90-62		
F8	Virginia (20/-)	Н	W	81-57		
F12	NC State (16/-)	Α	W	45-44		
F15	Ga. Tech (16/-)	Α	W	72-68		
F19	Wake Forest (12/4)	Н	W	74-60		
F22	Maryland (12/14)	Α	W	93-81		
F26	Clemson (8/12)	Α	W	76-69		
M2	Duke (8/7)	Н	W	91-85		
ACC	Tournament					
M7	Virginia (5/-)	GR	W	78-68		
M8	Wake Forest (5/8)	GR	W	86-73		
M9	NC State (5/-)	GR	W	64-54		
NCA	A East Regional					
M13	Fairfield (4/-)	LJ	W	82-74		
M15	Colorado (4/24)	LJ	W	73-56		
M21	California (4/-)	SY	W	63-57		
M23	Louisville (4/25)	SY	W	97-74		
NCA	A Final Four					
M29	Arizona (4/15)	IN	L	58-66		

Monogram Winners: Vince Carter, Ed Cota, Vasco Evtimov, Brad Frederick, Antawn Jamison, Charlie McNairy, Makhtar Ndiaye, Terrence Newby, Ademola Okulaja, Ryan Sullivan, Webb Tyndall, Shammond Williams, Serge Zwikker.


## 1997-98

Record: 34-4; H: 12-1 A: 9-2 N: 13-1 ACC 13-3, 2nd Place, Tournament Champion;
NCAA Final Four Coach: Bill Guthridge

N14	Mid. Tenn. St. (4/-)	Н	W	84-56
N19	Richmond (4/-)	Α	W	84-65
N22	California (4/-)	Н	W	71-47
Carrs	Great Alaska Shoo	tout		
N27	UCLA (4/7)	AN	W	109-68
N28	Seton Hall (4/-)	AN	W	95-65
N29	Purdue (4/6)	AN	W	73-69
Direc	TV Great Eight Clas	sic		
D3	Louisville (3/-)	UC	W	81-72
Harri	s Teeter Pepsi Chall	enge		
D5	Chattanooga (3/-)	CH	W	68-38
D6	Virginia Tech (3/-)	CH	W	78-57
D13	Princeton (2/22)	Н	W	50-42
D16	Hampton (1/-)	Н	W	92-69
D20	Florida St. (1/17)	Α	W	81-73
D27	Georgia (1/-)	Α	W*	82-80
D29	Bethune-Cookman (1/-)	Α	W	97-46
J3	Clemson (1/21)	Α	W	73-70
J8	Ga. Tech (1/-)	Н	W	96-75
J10	Virginia (1/-)	Н	W	81-73
J14	Maryland (1/-)	Α	L*	83-89
J17	Appalachian St. (1/-)	Н	W	96-63
J21	NC State (2/-)	Α	W	74-60
J24	Florida St. (2/20)	Н	W	103-55
J28	Clemson (2/-)	Н	W	88-79
J31	Wake Forest (2/-)	Α	W	79-73
F5	Duke (2/1)	Н	W	97-73
F8	Ga. Tech (2/-)	Α	W**	107-100
F11	Virginia (1/-)	Α	W	60-45
F14	Maryland (1/24)	Н	W	85-67
F21	NC State (1/-)	Н	L	72-86
F24	Wake Forest (3/-)	Н	W	72-53
F28	Duke (3/1)	Α	L	75-77
1998	ACC Tournament			
M6	NC State (4/-)	GR	W	73-46
M7	Maryland (4/20)	GR	W*	83-73
M8	Duke (4/1)	GR	W	83-68
NCA	A East Regional			
M12	Navy (1/-)	HTF	W	88-52
M14	UNC Charlotte (1/-)	HTF	W*	93-83
M19		GR	W	73-58
M21	Connecticut (1/6)	GR	W	75-64
NCA	A Final Four			
M28	Utah (1/7)	SA	L	59-65



## **SCORES SINCE 1953-54**



Antawn Jamison was the unanimous National Player of the Year in 1997-98.

Maui Invitational

Monogram Winners: Brian Bersticker, Michael Brooker, Vince Carter, Ed Cota, Brad Frederick, Brendan Haywood, Antawn Jamison, Makhtar Ndiaye, Terrence Newby, Ademola Okulaja, Max Owens, Scott Williams, Shammond Williams.

### 1998-99

Record: 24-10; H: 12-2; A: 7-5; N: 5-3 ACC 10-6, 3rd Place, Tournament Finalist; NCAA West 1st Round Coach: Bill Guthridge

Preseason NIT           N16         Fla. Internat'l (10/-)         H         W         65-58           N18         Georgia (10/-)         H         W         65-58           N23         Hampton (9/-)         A         W         86-75           Preseason NIT         N25         Purduc (9/14)         MSG         W         57-49           N30         Mid. Tenn. St. (3/-)         A         W         75-54           Food Lion MVP Classic         CH         W         63-61           D5         Coll. Charleston (3/-)         CH         W         63-61           D8         Buffalo (7/-)         H         W         98-49           D12         UNC Charlotte (7/-)         H         W         75-73           D17         Louisville (7/-)         H         W         77-72           D19         Dartmouth (7/-)         A         L         64-66           D22         Ga. Tech (7/-)         A         L         71-78           D12         UNC Charlotte (7/-)         H         W         75-73           D12         Dartmouth (7/-)         A         L         71-72           D19         Dartmouth (7/-)	N13	Appalachian St. (11/-)	Н	W	87-64
N18         Georgia (10/-)         H         W         65-58           N23         Hampton (9/-)         A         W         86-75           Pressason NIT         N25         Purdue (9/14)         MSG         W         54-47           N27         Stanford (9/3)         MSG         W         57-49           N30         Mid. Tenn. St. (3/-)         A         W         75-54           Food         Lion MVP Classic         CH         W         63-61           D5         Coll. Charleston (3/-)         CH         W         63-61           D5         Coll. Charleston (3/-)         CH         W         63-61           D8         Buffalo (7/-)         H         W         75-73           D12         UNC Charlotte (7/-)         H         W         75-73           D17         Louisville (7/-)         H         W         77-72           D19         Dartmouth (7/-)         A         W         82-68           D22         Ga. Tech (7/-)         A         L         64-66           D29         California (9/-)         A         L         71-78           J2         California (9/-)         A         L         7		eason NIT			
N23         Hampton (9/-)         A         W         86-75           Preseason NIT         N25         Purdue (9/14)         MSG         W         54-47           N27         Stanford (9/3)         MSG         W         57-49           N30         Mid. Tenn. St. (3/-)         A         W         75-54           Food         Lion MVP Classic         CH         W         63-61           D5         Coll. Charleston (3/-)         CH         L         64-66           D8         Buffalo (7/-)         H         W         98-49           D12         UNC Charlotte (7/-)         H         W         82-68           D2         Qa. Each (7/-)         A         L         64-66           D29         California (9/-)         A         L         71-78           D2         G. Each (7/-)         A         L         64-66           D29         California (9/-)         A         L         71-78           J2         Clemson (9/14)         H         W         69-53           J6         Florida St. (11/-)         A         W         72-54           J16         NC State (9/-)         A         W         75-73					
Press=son NIT           N25         Purdue (9/14)         MSG W         54-47           N27         Stanford (9/3)         MSG W         57-49           N30         Mid. Tenn. St. (3/-)         A         W         75-54           Food Lion MVP Classic         CH         W         63-61           D4         Old Dominion (3/-)         CH         W         63-61           D8         Buffalo (7/-)         H         W         98-49           D12         UNC Charlotte (7/-)         H         W         75-73           D17         Louiswille (7/-)         A         W         82-68           D22         Ga. Tech (7/-)         A         L         64-66           D29         California (9/-)         A         L         71-78           J2         Clemson (9/14)         H         W         72-54           J3         Mayland (9/5)         H         L         76-89           J4         Virginia (10/-)         A         W         72-54           J31         Maryland (9/5)         H         W         77-89           J4         Virginia (10/-)         H         W         77-89			Н		
N25         Purdue (9/14)         MSG W         54-47           N27         Stanford (9/3)         MSG W         57-49           N30         Mid. Tenn. St. (3/-)         A         W         75-54           Food Lion MVP Classic         V         64-66         8-66         64-66         64-66         64-66         64-66         64-66         64-66         64-66         64-66         64-66         64-66         64-66         64-66         64-66         64-66         64-66         64-66         64-66         02         8 graph         8-77-72         10         10         75-73         77-72         77-72         10         10         75-73         77-72         77-			Α	W	86-75
N27         Stanford (9/3)         MSG W         57-49           N30 Mid. Tenn. St. (3/-)         A         W         75-54           Food Lom MVP Classic         C         W         63-61           D5         Coll. Charleston (3/-)         CH         L         64-66           D8         Buffalo (7/-)         H         W         98-49           D12         UNC Charlotte (7/-)         H         W         75-73           D17         Louisville (7/-)         H         W         77-72           D19         Dartmouth (7/-)         A         W         82-68           D22         Ga. Tech (7/-)         A         L         64-66           D29         California (9/-)         A         L         71-78           J2         Clemson (9/14)         H         W         69-53           J6         Florida St. (11/-)         A         W         72-54           J13         Maryland (9/5)         H         L         76-89           J21         Virginia (10/-)         A         W         59-56           J21         Virginia (10/-)         A         W         52-40           J22         Duke (10/2) <t< td=""><td></td><td></td><td></td><td></td><td></td></t<>					
N30         Mid. Tenn. St. (3/-)         A         W         75-54           Food Lion MVP Classic         CH         W         63-61           D5         Coll. Charleston (3/-)         CH         W         63-61           D5         Coll. Charleston (3/-)         CH         W         98-49           D12         UNC Charlotte (7/-)         H         W         98-49           D17         Louisville (7/-)         H         W         75-72           D19         Dartmouth (7/-)         A         W         82-68           D22         Ga. Tech (7/-)         A         L         64-66           D29         California (9/-)         A         L         71-78           J2         Clemson (9/14)         H         W         69-53           J6         Florida St. (11/-)         A         W         72-54           J31         Maryland (9/5)         H         L         76-89           J21         Virginia (10/-)         A         W         52-40           J21         Virginia (10/-)         A         L         77-89           J31         Ga. Tech (10/-)         A         L         63-78           F7<					
Provided   Provided   Provided   Provided   Provided			MSG		
D4         Old Dominion (3/-)         CH         W         63-61           D5         Coll. Charleston (3/-)         CH         L         64-66           D8         Buffalo (7/-)         H         W         98-49           D12         UNC Charlotte (7/-)         H         W         75-73           D17         Louisville (7/-)         H         W         77-72           D19         Dartmouth (7/-)         A         L         82-68           D22         Ga. Tech (7/-)         A         L         64-66           D29         California (9/-)         A         L         71-78           J2         Clemson (9/14)         H         W         95-53           J6         Florida St. (11/-)         H         W         72-54           J16         NC State (9/-)         A         W         79-56           J11         NC State (9/-)         A         W         59-56           J12         Virginia (10/-)         H         W         77-49           J21         Virginia (10/-)         A         W         52-40           J27         Duke (10/2)         A         L         77-66           F4 <td></td> <td></td> <td>Α</td> <td>W</td> <td>75-54</td>			Α	W	75-54
D5         Coll. Charleston (3/-)         CH         L         64-6e           D8         Buffalo (7/-)         H         W         98-49           D12         UNC Charlotte (7/-)         H         W         75-73           D17         Louisville (7/-)         H         W         72-72           D19         Dartmouth (7/-)         A         L         64-6e           D22         Ga. Tech (7/-)         A         L         64-6e           D29         California (9/-)         A         L         71-78           J2         Clemson (9/14)         H         W         69-53           J6         Florida St. (11/-)         A         W         72-54           J31         Maryland (9/5)         H         L         76-89           J16         NC State (9/-)         A         W         59-56           J21         Virginia (10/-)         H         W         71-47           J23         Wake Forest (10/-)         A         L         77-89           J31         Ga. Tech (10/-)         H         W         75-66           F4         Clemson (12/-)         A         L         63-78           F7 </td <td></td> <td></td> <td></td> <td></td> <td></td>					
D8         Buffalo (7/-)         H         W         98-49           D12         UNC Charlotte (7/-)         H         W* 75-73           D17         Louisville (7/-)         H         W 77-72           D19         Dartmouth (7/-)         A         W 82-68           D22         Ga. Tech (7/-)         A         L         64-66           D29         California (9/-)         A         L         71-78           J2         Clemson (9/14)         H         W 69-53           J6         Florida St. (11/-)         A         W 72-54           J13         Maryland (9/5)         H         L 76-89           J16         NC State (9/-)         A         W 59-56           J21         Virginia (10/-)         H         W 71-47           J23         Wake Forest (10/-)         A         W 52-40           J27         Duke (10/2)         A         L 77-89           J31         Ga. Tech (10/-)         H         W 75-66           F4         Clemson (12/-)         A         L 63-78           F7         Florida St. (12/-)         H         W 98-64           F13         Maryland (12/7)         A         L 64-81				W	
D12 UNC Charlotte (7/-) H W* 75-73 D17 Louisville (7/-) H W 77-72 D19 Dartmouth (7/-) A W 82-68 D22 Ga. Tech (7/-) A L 64-66 D29 California (9/-) A L 71-78 J2 Clemson (9/14) H W 69-53 J6 Florida St. (11/-) A W 59-56 J16 NC State (9/-) A W 59-56 J17 Virginia (10/-) H W 71-47 J21 Virginia (10/-) H W 71-47 J22 Wake Forest (10/-) A W 59-56 J27 Duke (10/2) A L 77-89 J31 Ga. Tech (10/-) H W 77-66 F4 Clemson (12/-) H W 75-66 F4 Clemson (12/-) H W 98-64 F13 Maryland (12/7) A L 64-81 F7 Florida St. (12/-) H W 98-64 F13 Maryland (12/7) A L 64-81 F17 NC State (14/-) H W 62-53 F20 Virginia (14/-) A W 67-66 F23 Wake Forest (14/-) H W 68-65 F27 Duke (14/1) H C 61-81 ACC Tournament M5 Ga. Tech (15/-) CH W 78-49 M6 Maryland (15/5) CH W 86-79 M7 Duke (15/1) NCAA West Regional	D5				
D17         Louisville (7/-)         H         W         77-72           D19         Dartmouth (7/-)         A         W         82-68           D22         Ga. Tech (7/-)         A         L         64-66           D29         California (9/-)         A         L         71-78           J2         Clemson (9/14)         H         W         69-53           J6         Florida St. (11/-)         A         W         72-54           J13         Maryland (9/5)         H         L         76-89           J16         NC State (9/-)         A         W         59-56           J21         Virginia (10/-)         H         W         71-47           J23         Wake Forest (10/-)         A         L         77-89           J31         Ga. Tech (10/-)         H         W         75-66           F4         Clemson (12/-)         H         W         78-61           F7         Florida St. (12/-)         H         W         98-64           F13         Maryland (12/7)         A         L         64-81           F17         NC State (14/-)         H         W         62-53           F20	D8	Buffalo (7/-)	Н	W	98-49
D19         Dartmouth (7/-)         A         W         82-68           D22         Ga. Tech (7/-)         A         L         64-66           D29         California (9/-)         A         L         71-78           J2         Clemson (9/14)         H         W         69-53           J6         Florida St. (11/-)         A         W         72-54           J13         Maryland (9/5)         H         L         76-89           J14         NC State (9/-)         A         W         59-56           J21         Virginia (10/-)         H         W         71-47           J23         Wake Forest (10/-)         A         L         77-89           J31         Ga. Tech (10/-)         H         W         75-66           F4         Clemson (12/-)         A         L         63-78           F7         Florida St. (12/-)         H         W         98-64           F13         Maryland (12/7)         A         L         64-81           F17         N C State (14/-)         H         W         62-53           F20         Virginia (14/-)         A         W         67-66           F23	D12	UNC Charlotte (7/-)	Н	W*	
D22         Ga. Tech (7/-)         A         L         64-66           D29         California (9/-)         A         L         71-78           J2         Clemson (9/14)         H         W         69-53           J6         Florida St. (11/-)         A         W         72-54           J13         Maryland (9/5)         H         L         76-89           J16         NC State (9/-)         A         W         59-56           J21         Virginia (10/-)         H         W         71-47           J23         Wake Forest (10/-)         A         L         77-89           J31         Ga. Tech (10/-)         H         W         75-89           J31         Ga. Tech (10/-)         H         W         77-89           J31         Ga. Tech (10/-)         H         W         98-64           F4         Clemson (12/-)         A         L         63-78           F7         Florida St. (12/-)         H         W         62-53           F13         Maryland (12/7)         A         L         64-81           F17         NC State (14/-)         H         W         62-66           F23	D17	Louisville (7/-)	Н	W	
D29         California (9/-)         A         L         71-78           J2         Clemson (9/14)         H         W         99-53           J6         Florida St. (11/-)         A         W         72-54           J13         Maryland (9/5)         H         L         76-89           J16         NC State (9/-)         A         W         59-56           J21         Virginia (10/-)         A         W         71-47           J23         Wake Forest (10/-)         A         L         77-89           J31         Ga. Tech (10/-)         H         W         75-66           F4         Clemson (12/-)         H         W         98-64           F13         Maryland (12/7)         A         L         63-78           F7         Florida St. (12/-)         H         W         62-53           F20         Virginia (14/-)         A         W         67-66           F23         Wake Forest (14/-)         H         W         68-65           F27         Duke (14/1)         H         W         68-65           F27         Duke (14/1)         H         W         68-65           F27	D19	Dartmouth (7/-)	Α	W	
J2         Clemson (9/14)         H         W         69-53           J6         Florida St. (11/-)         A         W         72-54           J13         Maryland (9/5)         H         L         76-89           J16         NC State (9/-)         A         W         59-56           J21         Virginia (10/-)         H         W         71-47           J23         Wake Forest (10/-)         A         L         77-89           J31         Ga. Tech (10/-)         H         W         75-66           F4         Clemson (12/-)         A         L         63-78           F7         Florida St. (12/-)         H         W         98-64           F13         Maryland (12/7)         A         L         64-81           F17         NC State (14/-)         H         W         62-53           F20         Uriginia (14/-)         A         W         67-66           F23         Wake Forest (14/-)         H         W*         68-65           F27         Duke (14/1)         H         W*         68-65           F27         Duke (14/1)         H         W*         68-65           F27					
J6         Florida St. (11/-)         A         W         72-54           J13         Maryland (9/5)         H         L         76-89           J16         NC State (9/-)         H         W         59-56           J21         Virginia (10/-)         H         W         71-47           J23         Wake Forest (10/-)         A         L         77-89           J31         Ga. Tech (10/-)         H         W         75-66           F4         Clemson (12/-)         A         L         63-78           F7         Florida St. (12/-)         H         W         98-64           F13         Maryland (12/7)         A         L         64-81           F17         NC State (14/-)         H         W         62-53           F20         Virginia (14/-)         A         W         67-66           F23         Wake Forest (14/-)         H         L         68-81           F27         Duke (14/1)         H         L         68-65           F27         Duke (14/1)         H         L         68-79           M6         Maryland (15/5)         CH         W         86-79           M7	D29	California (9/-)	Α	L	71-78
J13 Maryland (9/5) H L 76-89 J16 NC State (9/-) A W 59-56 J21 Virginia (10/-) H W 71-47 J23 Wake Forest (10/-) A W 52-40 J27 Duke (10/2) A L 77-89 J31 Ga. Tech (10/-) H W 75-66 F4 Clemson (12/-) A L 63-78 F7 Florida St. (12/-) H W 98-64 F13 Maryland (12/7) A L 64-81 F17 NC State (14/-) H W 62-53 F20 Virginia (14/-) A W 67-66 F23 Wake Forest (14/-) H W 68-65 F27 Duke (14/1) H L 61-81 ACC Tournament M5 Ga. Tech (15/-) CH W 78-49 M6 Maryland (15/5) CH W 86-79 M7 Duke (15/1) NCAA West Regional	J2	Clemson (9/14)	Н	W	69-53
J16         NC State (9/-)         A         W         59-56           J21         Virginia (10/-)         H         W         71-47           J23         Wake Forest (10/-)         A         W         52-40           J27         Duke (10/2)         A         L         77-89           J31         Ga. Tech (10/-)         H         W         75-66           F4         Clemson (12/-)         A         L         63-78           F7         Florida St. (12/-)         H         W         98-64           F13         Maryland (12/7)         A         L         64-81           F17         NC State (14/-)         H         W         67-66           F23         Wake Forest (14/-)         H         W         68-65           F27         Duke (14/1)         H         L         61-81           ACC Tournament         M         K         68-65           M6         Maryland (15/5)         CH         W         78-49           M6         Maryland (15/5)         CH         W         86-79           M7         Duke (15/1)         CH         L         73-96           NCAA West Regional         L	J6	Florida St. (11/-)	Α	W	72-54
J21         Virginia (10/-)         H         W         71-47           J23         Wake Forest (10/-)         A         W         52-40           J27         Duke (10/2)         A         L         77-89           J31         Ga. Tech (10/-)         H         W         75-66           F4         Clemson (12/-)         A         L         63-78           F7         Florida St. (12/-)         H         W         98-64           F13         Maryland (12/7)         A         L         64-81           F17         NC State (14/-)         H         W         62-53           F20         Virginia (14/-)         A         W         67-66           F23         Wake Forest (14/-)         H         L         68-65           F27         Duke (14/1)         H         L         68-61           ACC Tournament         H         W         78-49           M6         Maryland (15/5)         CH         W         86-79           M7         Duke (15/1)         CH         L         73-96           NCAA West Regional         H         W         86-79	J13		Н	L	76-89
J23         Wake Forest (10/-)         A         W         52-40           J27         Duke (10/2)         A         L         77-89           J31         Ga. Tech (10/-)         A         L         75-66           F4         Clemson (12/-)         A         L         63-78           F7         Florida St. (12/-)         H         W         98-64           F13         Maryland (12/7)         A         L         64-81           F17         NC State (14/-)         H         W         62-53           F20         Virginia (14/-)         A         W         67-66           F23         Wake Forest (14/-)         H         L         68-65           F27         Duke (14/1)         H         L         61-81           ACC Tournament         M         M         78-49           M6         Maryland (15/5)         CH         W         86-79           M7         Duke (15/1)         CH         L         73-96           NCAA West Regional         CH         L         73-96	J16	NC State (9/-)	Α	W	59-56
J27         Duke (10/2)         A         L         77-89           J31         Ga. Tech (10/-)         H         W         75-66           F4         Clemson (12/-)         A         L         63-78           F7         Florida St. (12/-)         H         W         98-64           F13         Maryland (12/7)         A         L         64-81           F17         NC State (14/-)         H         W         62-53           F20         Virginia (14/-)         A         W         67-66           F23         Wake Forest (14/-)         H         W*         68-65           F27         Duke (14/1)         H         L         61-81           ACC Tournament         M6         Maryland (15/5)         CH         W         78-49           M6         Maryland (15/5)         CH         W         86-79           M7         Duke (15/1)         CH         L         73-96           NCAA West Regional         L         1         73-96	J21	Virginia (10/-)	Н	W	71-47
J31         Ga. Tech (10/-)         H         W         75-66           F4         Clemson (12/-)         A         L         63-78           F7         Florida St. (12/-)         H         W         98-64           F13         Maryland (12/7)         A         L         64-81           F17         NC State (14/-)         H         W         62-53           F20         Virginia (14/-)         A         W         67-66           F23         Wake Forest (14/-)         H         W*         68-65           F27         Duke (14/1)         H         L         61-81           ACC Tournament         M6         Maryland (15/5)         CH         W         78-49           M6         Maryland (15/5)         CH         W         86-79           M7         Duke (15/1)         CH         L         73-96           NCAA West Regional         L         L         73-96	J23		Α	W	
F4 Clemson (12/-) A L 63-78 F7 Florida St. (12/-) H W 98-64 F13 Maryland (12/7) A L 64-81 F17 NC State (14/-) H W 62-53 F20 Virginia (14/-) A W 67-66 F23 Wake Forest (14/-) H W* 68-65 F27 Duke (14/1) H L 61-81 ACC Tournament M5 Ga. Tech (15/-) CH W 78-49 M6 Maryland (15/5) CH W 86-79 M7 Duke (15/1) NCAA West Regional	J27	Duke (10/2)	Α		77-89
F7 Florida St. (12/-) H W 98-64 F13 Maryland (12/7) A L 64-81 F17 NC State (14/-) H W 62-53 F20 Virginia (14/-) A W 67-66 F23 Wake Forest (14/-) H W 68-65 F27 Duke (14/1) H L 61-81 MCC Tournament M5 Ga. Tech (15/-) CH W 78-49 M6 Maryland (15/5) CH W 86-79 NCAH West Regional	J31	Ga. Tech (10/-)	Н	W	75-66
F13 Maryland (1277) A L 64-81 F17 NC State (14/-) H W 62-53 F20 Virginia (14/-) A W 67-66 F23 Wake Forest (14/-) H W 68-65 F27 Duke (14/1) H L 61-81 ACC Tournament M5 Ga. Tech (15/-) CH W 78-49 M6 Maryland (15/5) CH W 86-79 M7 Duke (15/1) CH U 73-96 NCAA West Regional	F4		Α	L	63-78
F17 NC State (14/-) H W 62-53 F20 Virginia (14/-) A W 67-66 F23 Wake Forest (14/-) H W 68-65 F27 Duke (14/1) H L 61-81 ACC Tournament M5 Ga. Tech (15/-) CH W 78-49 M6 Maryland (15/5) CH W 86-79 M7 Duke (15/1) CH U 73-96	F7	Florida St. (12/-)	Н	W	98-64
F20 Virginia (14/-) A W 67-66 F23 Wake Forest (14/-) H W* 68-65 F27 Duke (14/1) H L 61-81 ACC Tournament M5 Ga. Tech (15/-) CH W 78-49 M6 Maryland (15/5) CH W 86-79 M7 Duke (15/1) CH L 73-96 NCAA West Regional	F13		Α		64-81
F23 Wake Forest (14/-) H W* 68-65 F27 Duke (14/1) H L 61-81 ACC Tournament M5 Ga. Tech (15/-) CH W 78-49 M6 Maryland (15/5) CH W 86-79 M7 Duke (15/1) CH L 73-96 NCAA West Regional	F17	NC State (14/-)	Н	W	
F27 Duke (14/1) H L 61-81  ACC Tournament  M5 Ga. Tech (15/-) CH W 78-49  M6 Maryland (15/5) CH W 86-79  M7 Duke (15/1) CH L 73-96  NCAA West Regional	F20	Virginia (14/-)	Α	W	67-66
ACC Tournament M5 Ga. Tech (15/-) CH W 78-49 M6 Maryland (15/5) CH W 86-79 M7 Duke (15/1) CH L 73-96 NCAA West Regional	F23	Wake Forest (14/-)	Н	W*	68-65
M5       Ga. Tech (15/-)       CH       W       78-49         M6       Maryland (15/5)       CH       W       86-79         M7       Duke (15/1)       CH       L       73-96         NCAA West Regional	F27	Duke (14/1)	Н	L	61-81
M6 Maryland (15/5) CH W 86-79 M7 Duke (15/1) CH L 73-96 NCAA West Regional	ACC	Tournament			
M7 Duke (15/1) CH L 73-96 NCAA West Regional	M5	Ga. Tech (15/-)	CH	W	78-49
NCAA West Regional	M6	Maryland (15/5)	CH	W	86-79
			CH	L	73-96
M11 Weber St. (13/-) SK L 74-76	NCA	A West Regional			
	M11	Weber St. (13/-)	SK	L	74-76

Monogram Winners: Brian Bersticker, Michael Brooker, Jason Capel, Ed Cota, Ronald Curry, Vasco Evtimov, Brad Frederick, Brendan Haywood, Kris Lang, Orlando Melendez, Terrence Newby, Ademola Okulaja, Max Owens, Scott Williams.

# 1999-2000 Record: 22-14; H: 7-5; A: 6-5; N: 9-4 ACC 9-7, Tied 3rd Place; NCAA Final Four Coach: Bill Guthridge

S. California (5/-) LH 82-65 Georgetown (4/-) Purdue (4/24) 90-75 ACC-Big Ten Challenge D1 Michigan St. (2/8) 76-86 Lion MVP Classic 72-54 Coll. of Charleston (2/-) D4 UNLV (2/-) СН W 102-78 Buffalo (7/-) 91-67 Great 8 Basketball Challenge Cincinnati (7/1) Tenn. Tech (7/-) 68-77 85-59 Orange Bowl Classic D18 Miami (7/-) SUN W 78-68 Jimmy V Classic D21 Indiana (6/20) 73-82 Louisville (6/-) W .12 Howard (13/-) 86-53 J6 65-45 Clemson (14/-) Н W J8 NC State (14/-) 83-75 J12 Wake Forest (13/-) 57-66 J15 UCLA (13/-) 68-71 J18 Virginia (20/-) 85-87 Florida St. (21/-) 71-76 J27 J29 Maryland (-/22) W 75-63 70-53 Georgia Tech W F3 Duke (-/3) 86-90 F6 Clemson W 73-60 F9 NC State W 70-62 87-64 F12 Wake Forest W 76-90 Virginia F23 Florida State W 70-67 Maryland (-/19) F26 73-81 M1 Georgia Tech W\* 74-72 Duke (-/4) 76-90 **ACC Tournament** M10 Wake Forest CH L 52-58 NCAA South Regional Missouri BIR W 84-70 M19 Stanford (-/3) BIR W 60-53 74-69 Tennessee (-/11) W M24 ΑU Tulsa (-/18) W ΑU 59-55 **NCAA Final Four** IN 1 Florida (-/13) 59-71

Monogram Winners: Michael Brooker, Jason Capel, Ed Cota, Jim Everett, Joseph Forte, Brendan Haywood, Jonathan Holmes, Will Johnson, Matt Laczkowski, Kris Lang, Orlando Melendez, Terrence Newby, Max Owens, Julius Peppers, Kenny White.



Future NFL star Julius Peppers played on the hardwood at Carolina in 1999-2000 and 2000-01.

### 2000-01

Record: 26-7; H: 12-2; A: 8-3; N: 6-2 ACC 13-3, Tied 1st Place, Tournament Finalist; NCAA 2nd Round Coach: Matt Doherty

	Classic								
N10	Winthrop (6/-)	Н	W	66-61					
N11	Tulsa (6/-)	Н	W	91-81					
N17	Appalachian St. (7/-)	Α	W	99-69					
	Big Ten Challenge								
N29	Michigan St. (6/3)	Α	L	64-77					
D2	Kentucky (6/-)	Н	L	76-93					
D4	Miami (14/-)	Н	W	67-45					
D9	Texas A&M (14/-)	HOU	W	82-60					
D17	Buffalo (15/-)	Н	W	95-74					
D23	UCLA (15/-)	Α	W	80-70					
Food	Lion MVP Classic								
D29	Massachusetts (14/-)	CH	W	91-60					
D30	Coll. of Charleston (14/-)	CH	W	64-60					
J2	Ga. Tech (13/-)	Α	W	70-69					
J6	Wake Forest (13/4)	Н	W	70-69					
J10	Maryland (9/6)	Α	W	86-83					
J13	Marquette (9/-)	Н	W	84-54					
J17	Clemson (6/-)	Н	W	92-65					
J20	Florida State (6/-)	Α	W	80-70					
J24	Virginia (5/13)	Н	W	88-81					
J28	NC State (5/-)	Α	W	60-52					
F1	Duke (4/2)	Α	W	85-83					
F3	Ga. Tech (4/-)	Н	W	82-69					
F6	Wake Forest (1/19)	Α	W	80-74					
F10	Maryland (1/13)	Н	W	96-82					
F18	Clemson (1/-)	Α	L	65-75					
F22	Florida State (2/-)	Н	W	95-67					
F25	Virginia (2/9)	Α	L	66-86					
F28	NC State (4/-)	Н	W	76-63					
M4	Duke (4/2)	Н	L	81-95					
ACC	Tournament								
M9	Clemson (6/-)	GD	W	99-81					
M10	Ga. Tech (6/-)	GD	W	70-63					
M11	Duke (6/3)	GD	L	53-79					
	South Regional	-							
M16	Princeton (6/-)	NO	W	70-48					
M18	Penn State (6/-)	NO	Ĺ	74-82					
	` '								

Monogram Winners: Brian Bersticker, Adam Boone, Michael Brooker, Jason Capel, Ronald Curry, Jim Everett, Joseph Forte, Brendan Haywood, Jonathan Holmes, Will Johnson, Kris Lang, Orlando Melendez, Brian Morrison, Max Owens, Julius Peppers.

### 2001-02

Record: 8-20; H: 6-9; A: 1-9; N: 1-2 ACC 4-12, Tied 7th Place Coach: Matt Doherty

N16	Hampton	н	L	69-77
N20	Davidson	Н	Ī	54-58
	Big Ten Challenge	П	L	34-36
N28	Indiana (-/24))	Н	L	76-86
D2	Georgia Tech	H	W	83-77
D8	Kentucky (-/11)	A	L	59-79
D16	Binghamton	Ĥ	W	61-60
	nament of Champio		vv	01-00
D21	Coll. of Charleston	CH	L	60-66
D22	St. Joseph's (-/15)	CH	W	92-76
D27	NC A&T	Н	W	104-66
D30	Texas A&M	H	W	92-62
J5	Wake Forest (-/23)	H	Ľ	62-84
J9	Maryland (-/4)	A	Ĺ	79-112
J12	Virginia (-/7)	Ĥ	Ĺ	67-71
J16	Florida State	Α	Ĺ	71-81
J19	Connecticut	A	Ĺ	54-86
J23	NC State	Н	Ĺ	59-77
J27	Clemson	A	w	87-69
J31	Duke (-/1)	Н	Ĺ	58-87
F2	Georgia Tech	Α	L	74-86
F6	Wake Forest (-/19)	Α	Ē	66-90
F10	Maryland (-/3)	Н	Ĺ	77-92
F12	Virginia (-/10)	Α	L	63-73
F17	Florida State	Н	W	95-85
F20	Ohio	Н	L	78-86
F24	NC State	Α	L	76-98
F27	Clemson	Н	W	96-78
M3	Duke (-/3)	Α	L	68-93
ACC	Tournament			
M8	Duke (-/3)	CH	L	48-60

Monogram Winners: Brian Bersticker, Adam Boone, Jason Capel, Joe Everett, Jonathan Holmes, Will Johnson, Kris Lang, Jackie Manuel, Phillip McLamb, Orlando Melendez, Brian Morrison, Damien Price, Melvin Scott, Jawad Williams.

## 2002-03

Record: 19-16; H: 13-5; A: 3-9; N: 3-2 ACC 6-10, Tied 6th Place Coach: Matt Doherty

			-	
Pres	eason NIT			
N18	Penn State	Н	W	85-55
N20	Rutgers	Н	W	71-67
N24	Old Dominion	Α	W	67-59
Pres	eason NIT			
N27	Kansas (-/2)	MSG		67-56
N29	Stanford	MSC	W &	74-57
	Big Ten Challenge			
D3	Illinois (12/25)	Α	L	65-92
D7	Kentucky (12/18)	Н	L	81-98
D19	Vermont (23/-)	Н	W	80-54
D22	Florida State (23/-)	Α	W	69-48
	C Holiday Classic			
D27	Iona (22/-)	MSC	-	56-65
D28	St. John's (22/-)	Α	W	63-59
J4	Miami	Α	L*	61-64
J8	Davidson	Н	W	79-64
J11	Virginia	Α	L	72-79
J14	Clemson	Н	W	68-66
J18	Connecticut (-/6)	Н	W	68-65
J22	Maryland (-/12)	Н	L	66-81
J26	NC State	Α	L	77-86
J29	Georgia Tech	Α	L	68-88
F2	Wake Forest (-/17)	Н	L	75-79
F5	Duke (-/9)	Α	L	74-83
F8	Florida State	Н	W	61-60
F12	Virginia	Н	W	81-67
F15	Clemson	Α	L	77-80
F18	NC A&T	Н	W	93-57
F22	Maryland (-/13)	Α	L	56-96
F25	NC State	Н	L*	67-75
M1	Georgia Tech	Н	W	67-66
M5	Wake Forest (-/9)	Α	L	60-75
M9	Duke (-/10)	Н	W	82-79
	Tournament			
M14	Maryland (-/14)	GR	W	84-72
M15	Duke (-/12)	GR	L	63-75
Natio	nal Invitation Tourn			
M18	DePaul	Н	W	83-72
M24	Wyoming	Н	W	90-74
M26	Georgetown	Н	L	74-79

Monogram Winners: Raymond Felton, Damion Grant, Jonathan Holmes, Will Johnson, Jackie Manuel, Sean May, Rashad McCants. Phillip McLamb. Jonathan Miller.

## **SCORES SINCE 1953-54**



David Noel, Damien Price, Byron Sanders, Melvin Scott, Jawad Williams

Record: 19-11; H: 12-2; A: 4-7; N: 3-2 ACC 8-8, 5th Place Coach: Roy Williams

N22	Old Dominion (9/-)	Н	W	90-64
N24	at Davidson (9/-)	CH	W	91-68
N29	at Cleveland St. (9/-)	Α	W	82-76
ACC-	Big Ten Challenge			
D2	Illinois (10/11)	GR	W	88-81
D7	George Mason (10/-)	Н	W	115-81
D14	Akron (7/-)	Н	W	64-53
D20	Wake Forest (4/14)	Н	L***	114-119
D28	UNC Wilmington (9/-)	MB	W	71-54
D30	Coastal Carolina (9/-)	Н	W	105-72
J3	at Kentucky (9/8)	Α	L	56-61
J7	Miami (12/-)	Н	W	89-64
J11	Georgia Tech (12/8)	Н	W	103-88
J14	at Maryland (9/-)	Α	L	84-90
J17	Connecticut (9/1)	Н	W	86-83
J22	at Florida State (7/-)		L*	81-90
J24	Virginia (7/-)	Н	W	96-77
J28	NC State (12/-)	Н	W	68-66
J31	at Clemson (12/-)	Α	L	72-81
F5	Duke (17/1)	Н	L*	81-83
F7	at Wake Forest (17/16)		W	79-73
F10	at Georgia Tech (14/15)	Α	L	77-88
F15	Maryland (14/-)	Н	W	97-86
F21	Florida State (16/-)	Н	W	78-71
F24	at Virginia (12/-)	Α	L	72-74
F29	at NC State (12/14)	Α	W	71-64
M2	Clemson (14/-)	Н	W	69-53
M6	at Duke (14/3)	Α	L	65-70
	Tournament			
M12	Georgia Tech (16/14)	GR	L	82-83
	Atlanta Regional			
M18	Air Force (18/-)	DEN		63-52
M20	Texas (18/12)	DEN	L	75-78

Monogram Winners: Justin Bohlander, Raymond Felton, Damion Grant, Jesse Holley, C.J. Hooker, Jackie Manuel, Sean May, Rashad McCants, Phillip McLamb, Jonathan Miller, David Noel, Damien Price, Byron Sanders, Melvin Scott, Reyshawn Terry, Jawad

2004-05 Record: 33-4; H: 15-0 A: 8-2 N: 10-2 ACC 14-2, Regular-Season Champion; NCAA CHAMPION Coach: Roy Williams

	,			
N19	Santa Clara (4/-)	OAK	L	66-77
Maui	Invitational			
N22	BYU (11/-)	LH	W	86-50
N23	Tennessee (11/-)	LH	W	94-81
N24	lowa (11/-)	LH	W	106-92
N28	S. California (11/-)	Н	W	97-65
ACC-	Big Ten Challenge			
D1	Indiana (9/-)	Α	W	70-63
D4	Kentucky (9/8)	Н	W	91-78
D12	Loyola (8/-)	Н	W	109-60
D19	Virginia Tech (5/-)	Α	W	85-51
D21	Vermont (4/-)	Н	W	93-65
D28	UNC Wilmington (9/-)	Н	W	96-75
D30	Cleveland State (4/-)	Н	W	107-64
J2	Wm. & Mary (4/-)	Н	W	105-66
J8	Maryland (3/22)	Н	W	109-75
J12	Georgia Tech (3/8)	Н	W	91-69
J15	Wake Forest (3/4)	Α	L	82-95
J19	Clemson (6/-)	Α	W	77-58
J22	Miami (6/-)	Н	W	87-67
J29	Virginia (3/-)	Α	W	110-76
F3	NC State (2/-)	Н	W	95-71
F6	Florida State (2/-)	Α	W	81-60
F9	Duke (2/7)	Α	L	70-71
F13	Connecticut (2/19)	HTF	W	77-70
F16	Virginia (4/-)	Н	W	85-61
F19	Clemson (4/-)	Н	W	88-56
F22	NC State (2/-)	Α	W	81-71
F27	Maryland (2/-)	Α	W	85-83
M3	Florida State (2/-)	Н	W	91-76
M6	Duke (2/6)	Н	W	75-73
	Tournament			
M11	Clemson (2/-)	MCI	W	88-81
M12	Georgia Tech (2/-)	MCI	L	75-78
	Syracuse Regional			
M18	Oakland (2/-)	CH	W	96-68
M20	Iowa State (2/-)	CH	W	92-65
M25	Villanova (2/19)	SY	W	67-66

M27	Wisconsin (2/20)	SY	W	88-82
NCA	A Final Four			
A2	Michigan St. (2/15)	EJ	W	87-71
A4	Illinois (2/1)	EJ	W	75-70

Monogram Winners: Charlie Everett, Raymond Felton, Brooks Foster, Damion Grant, Jesse Holley, C.J. Hooker, Jackie Manuel, Sean May, Rashad McCants, Wes Miller, David Noel, Byron Sanders, Melvin Scott, Revshawn Terry, Quentin Thomas, Jawad Williams, Marvin Williams.

### 2005-06

Record: 23-8; H: 13-4; A: 8-2; N: 2-2 ACC 12-4, 2nd Place Coach: Roy Williams

N19	Gardner-Webb (-/-)	Н	W	83-80
N22	Cleveland State (-/-)	Н	W	112-55
N25	UC Santa Barbara (-/-)	Н	W	83-66
ACC-	Big Ten Challenge			
N29	Illinois (-/13)	Н	L	64-68
D3	at Kentucky (-/10)	Α	W	83-79
D7	Saint Louis (23/-)	Н	W	75-63
D17	Santa Clara (17/-)	Н	W	75-58
D21	at S. California (17/-)	Α	L	59-74
D28	UNC Asheville (23/-)	Н	W	89-47
J3	Davidson (25/-)	Н	W	82-58
J7	NC State (25/13)	Н	W	82-69
J10	Virginia Tech (20/-)	Α	W	64-61
J14	Miami (20/-)	Н	L	70-81
J19	Virginia (24/-)	Α	L	68-72
J22	Florida State (24/-)	Α	W	81-80
J25	Boston Coll. (-/20)	Н	L	74-81
J28	Arizona (-/-)	Н	W	86-69
F2	Maryland (-/-)	Α	W	77-62
F4	Clemson (-/-)	Н	W	76-61
F7	Duke (23/2)	Н	L	83-87
F12	Miami (23/-)	Α	W	80-70
F15	Georgia Tech (23/-)	Н	W	82-75
F19	Wake Forest (23/-)	Α	W	83-72
F22	NC State (21/15)	Α	W	95-71
F26	Maryland (21/-)	Н	W	81-57
M1	Virginia (13/-)	Н	W	99-54
M4	Duke (13/1)	Α	W	83-76
ACC .	Tournament			
M10	Virginia (10/-)	GR	W	79-67
M11	Boston Coll. (10/11)	GR	L	82-85
NCAA	Washington, D.C. F	Regio	nal	
M17	Murray State (10/-)	DAY	W	69-65
M19	George Mason (10-)	DAY	L	60-65

Monogram Winners: Dewey Burke, Mike Copeland, Bobby Frasor, Marcus Ginyard, Danny Green, Tyler Hansbrough, Wes Miller, David Noel, Will Robinson, Byron Sanders, Reyshawn Terry, Quentin Thomas, Thomas Wilkins, Surry Wood.

Note: \* indicates one overtime, \*\* indicates two overtimes, etc.

## LEGEND FOR NEUTRAL SITES

The following abbreviations are used in the year-by-year results and series records sections of this media guide.

AN=Sullivan Center, Anchorage,

ASH=Asheville, N.C. ATL=Atlanta, Ga.

AU=Erwin Center, Austin, Texas BG=Boston Garden, Boston

BIR=Birmingham (Ala.) Jefferson

BL=Blacksburg, Va.

CC/MD=Capital Centre/US Air

Arena, Landover, Md.

CH=Charlotte, N.C.

CI=Riverfront Coliseum, Cincinnati

CP=Cole Field House, College

CS=Chicago Stadium, Chicago

DAL=Reunion Arena, Dallas

DAN=Danville Va

DAY=Dayton (Ohio) Arena

DEN=Denver, Colo. Pepsi Center

DN=Denton, Texas

DU=Duke University, Durham, N.C.

EJ=Edward Jones Dome, St. Louis, Mο

EL=Elkin, N.C.

EP=Special Events Center, El Paso,

GD=Georgia Dome, Atlanta

GR=Greensboro Coliseum

HON=Blaisdell Center, Honolulu

HOU=Houston Summit/Compac

HTF=Hartford (Conn.) Civic Center HP=Hershey Park, Pa.

IN=RCA (Hoosier) Dome,

Indianapolis

KC=Kemper Arena, Kansas City,

KCM=Memorial Auditorium, Kansas City. Mo.

LA=Sports Arena, Los Angeles LF=Camelia Bowl, Lafayette, La.

LH=Lahaina Civic Center, Maui

LV=Freedom Hall, Louisville, Ky.

LEX=Memorial Coliseum,

Lexington, Ky.

LJ=Lawrence Joel Coliseum,

Winston-Salem

LY=Lynchburg, Va.

MA=Madison, Wis.

MCI=MCI Center, Washington, D.C.

MI=Knight Center, Miami

ML=Meadowlands, N.J.

MB=Myrtle Beach, S.C.

MO=Morgantown, W.Va.

ND=Joyce Center, South Bend, Ind.

NO=Louisiana Superdome, New

NOM=Municipal Auditorium, New Orleans

NOR=Norfolk, Va.

OG=Dee Events Center, Ogden,

OM=Omni, Atlanta, Ga.

OAK=The Arena, Oakland, Calif.

OC=Orlando (Fla.) CC

OR=Orlando (Fla.) Arena

OS=Osakajo Hall, Osaka, Japan

PB=Pine Bluff (Ark.) Convention

PH=Palestra, Philadelphia

PK=Pikeville, Ky.

PO=Portland, Ore.

PR=Providence (R.I.) CC

PS=Philadelphia Spectrum

RA=Rupp Arena, Lexington, Ky.

RAL=Reynolds Coliseum, Raleigh,

RI=Robins Center, Richmond

RICH=Richmond, Va.

RM=Memorial Auditorium, Raleigh

RN=Roanoke, Va.

RO=Rochester (N.Y.) War Memorial

Coliseum

SA=Alamodome, San Antonio

SC=Toso Pavilion, Santa Clara,

Calif.

SE=Kingdome, Seattle

SF= Hall of Fame Game,

Springfield, Mass.

SK=Key Arena, Seattle

SL=Checkerdome, St. Louis, Mo.

SLC=Hunstsman Center, Salt Lake

SP=Bayfront Arena, St. Petersburg,

ST=Maples Pavilion, Stanford, Calif. STA=Statesville, N.C.

SUN=National Car Rental Center,

Sunrise, Fla.

SY=Carrier Dome, Syracuse, N.Y. TAM=Tampa, Fla.

TEM=University Activity Center, Tempe, Ariz.

TL=Leon County CC, Tallahassee,

TOK=Aoyoma Gaukin Hall, Tokyo,

TUL=Mabee Center, Tulsa, Okla. UC=United Center, Chicago

WS=Winston-Salem, N.C. WV=Morgantown, W. Va.





A Toron MCAA Character		2000 07 011	
4-Time NCAA Champs	1 12 16 69 W 00 60 (b)	2-6-00 W 73 60 (a)	2-13-32 L
ARIZONA Tar Heels Won 3 Lost 3	12-16-68 W 90 69 (h) 2-15-69 W 107 81 (c-NS)		(.,
Date W-L NC UA site	3-6-69 W 94 70 (c-ACC)	( )	, ,
12-28-48 W 60 49 (If)	1-15-70 W 96 91 (a)	2-18-01 L 65 75 (a) 3-9-01 W 99 81 (GD-ACC)	2-11-33 L 24 31 (h) 2-3-34 W 25 21 (h)
3-27-88 L 52 70 (se-NCAAw)	2-13-70 W 110 66 (c-NS)	1-27-02 W 87 69 (a)	2-16-34 W 30 25 (a)
12-2-88 W 79 72 (ch-DP)	1-14-71 W 92 72 (h)	2-27-02 W 96 78 (h)	3-2-34 L 18 22 (r-SCTm)
11-22-96 L 72 83 (sf-HOF)	2-13-71 W 86 48 (c-NS)	1-14-03 W 68 66 (h)	2-5-35 L 27 33 (a)
3-29-97 L 58 66 (in-FF)	3-11-71 W 76 41 (g-ACC)	2-15-03 L 77 80 (a)	2-16-35 W 24 20 (h)
1-28-06 W 86 69 (h)	1-12-72 W 81 61 (a)	1-31-04 L 72 81 (a)	2-6-36 L (ot) 34 36 (h)
. ,	2-11-72 W 73 50 (c-NS)	3-2-04 W 69 53 (h)	2-21-36 W 30 28 (a)
BOSTON COLLEGE	1-10-73 W 92 58 (h)	1-19-05 W 77 58 (a)	2-12-37 W 41 35 (a)
Tar Heels Won 2 Lost 3	2-10-73 W 84 69 (c-NS)	2-19-05 W 88 56 (h)	2-25-37 W 37 32 (h)
Date W-L NC BC site	1-9-74 W 102 90 (a)	3-11-05 W 88 81 (MCI-ACC)	3-4-37 W 34 30 (r-SCTm)
3-18-67 W 96 80 (cp-NCAAe)	2-2-74 W 61 60 (h)	2-4-06 W 76 61 (h)	2-12-38 W 34 24 (h)
3-22-75 W 110 90 (pr-NCAAe)	1-9-75 W 74 72 (h)		2-25-38 L 33 39 (a)
3-20-94 L 72 75 (md-NCAAe)	2-1-75 L 72 80 (a)	UNC-Clemson Series Notes	2-10-39 W 37 32 (h)
1-25-06 L 74 81 (h)	3-7-75 W (ot) 76 71 (g-ACC)	UNC at Smith Center: 21-0	2-24-39 L 38 41 (a)
3-11-06 L 82 85 (g-ACC)	1-7-76 W 83 64 (a)	UNC at Littlejohn Coliseum: 22-12	2-10-40 L 44 50 (h)
OI FMCON	1-31-76 W 79 64 (h)	UNC at home: 52-0	2-23-40 W 31 27 (a)
CLEMSON Tar Heels Won 117 Lost 19	3-5-76 W 82 74 (cc-ACC)	UNC on the road: 33-15	3-2-40 W 39 23 (r-SCTm)
Date W-L NC CU site	1-5-77 W 91 63 (g) 1-29-77 L 73 93 (a)	UNC at neutral sites: 31-4  Dean Smith vs. Clemson: 68-13	2-7-41 W 51 33 (h) 2-20-41 L 33 35 (a)
1-15-26 W 50 20 (h)	1-29-77 L 73 93 (a) 1-4-78 W (ot) 79 77 (a)	Bill Guthridge vs. Clemson: 5-1	2-20-41 L 33 35 (a) 2-27-41 L 37 38 (r-SCTm)
2-26-26 W 52 21 (atl-SCT)	1-28-78 W 98 64 (h)	Matt Doherty vs. Clemson: 5-2	2-7-42 L 40 52 (h)
1-3-34 W 38 26 (h)	1-3-79 W 90 68 (g)	Roy Williams vs. Clemson: 5-1	2-27-42 L 40 41 (a)
1-3-36 W 24 23 (h)	1-27-79 L 61 66 (a)	UNC By Decades:	2-6-43 L 39 51 (h)
2-24-36 W (ot) 35 34 (a)	1-2-80 L 76 93 (a)	<b>20s:</b> 2-0 <b>70s:</b> 20-3	2-26-43 L 24 43 (a)
2-1-38 W 44 34 (h)	1-26-80 W 73 70 (h)	<b>30s</b> : 4-1 <b>80s</b> : 19-3	1-18-44 W 37 33 (a)
3-1-39 L 43 44 (r-SCTm)	1-28-81 W 61 47 (a)	<b>40s</b> : 6-0 <b>90s</b> : 19-4	2-5-44 L 40 41 (h)
2-3-40 W 39 31 (a)	2-21-81 W 75 61 (h)	<b>50s:</b> 18-1 <b>00s:</b> 12-3	2-10-44 W 39 30 (a)
2-19-40 W 47 30 (h)	1-27-82 W 77 72 (h)	<b>60s</b> : 17-4	2-26-44 L 27 43 (r-SCTm)
2-29-40 W 50 41 (r-SCTm)	2-20-82 W 55 49 (a)	UNC in Overtime: 3-2	1-20-45 L 41 50 (h)
2-10-41 W 76 53 (h)	2-2-83 W 84 81 (a)	UNC Biggest Win: 44 (110-66, 1969-70;	2-15-45 W 50 38 (a)
1-16-42 W 54 34 (a)	2-27-83 W 93 80 (h)	106-62, 1993-94)	2-24-45 W 49 38 (r-SCTm)
2-2-43 W 52 32 (h)	3-11-83 W 105 79 (om-ACC)	UNC Biggest Loss: 20 (73-93, 1976-77)	1-9-46 L (ot) 46 51 (h)
1-5-52 W 65 59 (h)	2-1-84 W 97 75 (g)	UNC Most Points: 115 (1967-68)	2-16-46 W 54 44 (a)
2-16-52 L 69 77 (a)	2-26-84 W 82 71 (a)		2-11-47 W 49 28 (h)
12-10-52 W 82 55 (h)	3-9-84 W 78 66 (g-ACC)	DAYTON	2-28-47 W 57 47 (a)
1-31-53 W 91 80 (a) 12-19-53 W 85 48 (h)	1-30-85 L 50 52 (a) 2-23-85 W 84 50 (h)	Tar Heels Won 0 Lost 1 Date W-L NC UD site	2-7-48 W 48 42 (h)
12-19-53 W 85 48 (h) 2-13-53 W 72 56 (a)	2-23-85 W 84 50 (h) 2-1-86 W 85 67 (h)	Date W-L NC UD site 3-24-67 L 62 76 (IV-FF)	2-27-48 L 45 56 (a) 2-5-49 W 64 34 (h)
12-4-54 W 99 66 (h)	2-1-66 W 79 64 (a)	3-24-07 L 02 70 (IV-IT)	2-25-49 W 64 40 (a)
1-15-55 W 95 87 (a)	1-28-87 W 108 99 (a)	DUKE	12-27-49 W 59 52 (rd)
12-3-55 W 73 58 (h)	2-21-87 W 96 80 (h)	Tar Heels Won 125 Lost 96	2-17-50 W 58 55 (h)
1-14-56 W 103 99 (a)	2-4-88 W 88 64 (a)	Date W-L NC DU site	2-24-50 W 63 46 (a)
12-8-56 W 94 75 (c)	2-28-88 W 88 52 (h)	1-24-20 W 36 25 (a)	12-29-50 L 63 71 (rd)
1-11-57 W 86 54 (h)	2-1-89 L 82 85 (a)	3-1-20 L 18 19 (h)	2-2-51 W 71 68 (h)
3-7-57 W 81 61 (r-ACC)	2-25-89 W 100 86 (h)	1-26-21 L 22 25 (a)	2-23-51 L 72 84 (a)
12-7-57 W 79 55 (h)	1-27-90 W 83 60 (h)	2-23-21 W 41 19 (h)	12-5-51 L 59 77 (a)
1-18-58 W 90 81 (a)	2-24-90 L 61 69 (a)	3-5-21 W 55 18 (h)	2-2-52 L 66 73 (h)
3-6-58 W 62 51 (r-ACC)	1-31-91 W 90 77 (a)	2-4-22 W 38 22 (h)	2-29-52 L 64 94 (a)
12-3-58 W 83 67 (h)	2-23-91 W 73 57 (h)	3-7-22 W 29 23 (a)	2-6-53 L 89 95 (h)
1-30-59 W 60 46 (c-NS)	3-8-91 W 67 59 (c-ACC)	2-3-23 W 20 19 (a)	2-27-53 L 58 83 (a)
3-5-59 W 93 69 (r-ACC)	1-9-92 W 103 69 (h)	2-17-23 W 36 22 (h)	2-4-54 L 47 63 (a)
2-8-60 W 73 54 (a)	2-15-92 W 80 72 (a)	1-31-24 W 31 20 (h)	2-20-54 L 63 67 (h)
2-19-60 W 85 80 (c-NS)	1-16-93 W 82 72 (a)	2-19-24 W 23 20 (a)	12-29-54 W 65 52 (rd)
1-31-61 W 77 46 (h)	2-17-93 W 80 67 (h)	1-24-25 W 25 21 (a)	2-4-55 L 68 91 (h)
2-18-61 W 61 55 (c-NS) 12-5-61 W 54 52 (a)	1-15-94 W 106 62 (h) 2-17-94 L 69 77 (a)	2-14-25 W 34 18 (h) 1-13-26 W 38 20 (h)	2-25-55 L 74 96 (a) 12-30-55 W 74 64 (rd)
2-16-62 W 69 59 (c-NS)	2-17-94 L 69 77 (a) 1-14-95 W 83 66 (a)	1-13-26 W 38 20 (h) 2-20-26 W 44 21 (a)	12-30-55 W 74 64 (rd) 2-4-56 L 59 64 (a)
12-5-62 W 64 48 (h)	2-16-95 W 66 39 (h)	1-31-27 W 40 33 (a)	2-24-56 W 73 65 (h)
2-16-63 W 79 63 (c-NS)	3-10-95 W 78 62 (g-ACC)	2-22-27 W 37 21 (h)	12-28-56 W 87 71 (rd)
12-3-63 L (2ot) 64 66 (a)	1-14-96 W 86 53 (h)	2-4-28 W 27 23 (h)	2-9-57 W 75 73 (h)
2-14-64 L (2ot) 90 97 (c-NS)	2-14-96 W 53 48 (a)	2-11-28 W 32 23 (a)	3-1-57 W 86 72 (a)
12-1-64 W 77 59 (h)	3-8-96 L 73 75 (g-ACC)	2-2-29 L 20 36 (a)	12-27-57 W 76 62 (rd)
2-20-65 W 86 84 (c-NS)	1-26-97 W 61 48 (h)	2-16-29 W 27 24 (h)	2-8-58 L 75 91 (h)
12-1-65 L 74 84 (a)	2-26-97 W 76 69 (a)	3-2-29 L 17 34 (atl-SCT)	2-28-58 L 46 59 (a)
2-18-66 W 70 66 (c-NS)	1-3-98 W 73 70 (a)	2-1-30 L 14 36 (h)	2-6-59 W 89 80 (a)
12-1-66 W 76 65 (h)	1-28-98 W 88 79 (h)	2-15-30 L 36 37 (a)	2-28-59 W 72 62 (h)
2-18-67 L 88 92 (c-NS)	1-2-99 W 69 53 (h)	1-31-31 L 18 30 (a)	3-6-59 W 74 71 (r-ACC)
1-13-68 W 115 83 (a)	2-4-99 L 63 78 (a)	2-14-31 L 23 34 (h)	12-29-59 W 75 53 (rd)
2-16-68 W 96 74 (c-NS)	1_6_00 W 65 45 (b)	1-30-32 W 37 20 (h)	2-13-60 W 84 57 (b)

37 20 (h)

1-30-32 W

1-6-00

65 45 (h)

96 74 (c-NS)

2-16-68 W

84 57 (h)

2-13-60 W



														Control	4-Tim	e NCAA	Champs
2-27-60 W	75 5	50	(a)	3-2-86 L	74	82	(a)		FLORI	DA ATI	LAN	TIC					
3-4-60 L		71	(r-ACC)	1-10-87 W	85	77	(a)	(first mee	ting)					GEO			
12-31-60 W			(rd)	2-26-87 W	77	71	(h)					_	Tar Heels				-
2-4-61 L	77 8		(a)	1-21-88 L	69		(h)	Toulland		RIDA S			Date	W-L		GT	
2-25-61 W (ot) 2-3-62 L			(h)	3-6-88 L 3-13-88 L	81	96 65	(a)	Tar Heels	W-L	MC F			2-28-25 2-14-47	W W	34 58	26	(atl-SCT)
2-3-62 L 2-24-62 L			(a) (h)	3-13-88 L 1-18-89 W	61 91	65 71	(g-ACC) (a)	<b>Date</b> 12-16-65	W-L	115 8		(h)	12-9-55	W		48 76	(h) (c)
2-2-63 L			(h)	3-5-89 L	86		(h)	12-10-03	W			(ta-TIT)	2-11-67	L		82	(a)
2-23-63 L			(a)	3-12-89 W	77		(om-ACC)	2-1-68	W			(h)	1-27-68	W		54	(c)
1-11-64 L	64 8		(a)	1-17-90 W	79	60	(h)	2-8-69	W	100 8		(g)	1-14-69	W	101	70	(a)
2-29-64 L	69 1	104	(h)	3-4-90 W	87	75	(a)	12-13-69	W	86 7	75	(g)	2-14-70	L	95	104	(c-NS)
3-6-64 L	49 6	35	(r-ACC)	1-19-91 L	60	74	(a)	2-22-71	W			(h)	2-12-71	W	87	58	(c-NS)
1-9-65 W			(a)	3-3-91 L	77		(h)	3-23-72	L			(LA-FF)	3-27-71	W		66	(msg-NIT)
2-27-65 W			(h)	3-10-91 W	96		(c-ACC)	2-17-73	W			(msg)	2-12-72	W	118		(c-NS)
1-8-66 L 2-26-66 L			(h)	2-5-92 W 3-8-92 L	75 77		(h)	2-16-74	W	104 8		(g)	2-23-72 2-9-73	W W		66	(h)
3-4-66 L			(a) (r-ACC)	3-0-92 L 3-15-92 L	74		(a) (c-ACC)	1-5-85 12-31-85	W			(mi) (c)	2-9-73	W	107 112		(c-NS) (c-NS)
1-7-67 W			(a)	2-3-93 L	67	81	(a)	12-15-91	L			(b)	2-8-75	W	111		(c-NS)
3-4-67 W			(h)	3-7-93 W	83		(h)	2-27-92	L			(a)	2-6-76	W		74	(c-NS)
3-11-67 W			(g-ACC)	2-3-94 W	89		(h)	3-14-92	W			(c-ACC)	2-4-77	W		74	(c-NS)
1-6-68 W	75 7	72	(h)	3-5-94 W	87	77	(a)	1-27-93	W	82 7	77	(h)	1-14-80	W	54	53	(g)
3-2-68 L (3ot)	86 8	37	(a)	2-2-95 W (	2ot) 10	2 100	(a)	2-27-93	W	86 7	76	(a)	2-11-80	W	60	50	(a)
1-4-69 W		70	(h)	3-4-95 W	99		(h)	1-26-94	W			(a)	1-24-81	W	100		(h)
3-1-69 L			(a)	1-31-96 W	73		(h)	2-26-94	W			(h)	2-25-81	W		51	(a)
3-8-69 W			(c-ACC)	3-3-96 W	84		(a)	3-11-94	W			(c-ACC)	1-23-82	W		54	(a)
1-10-70 W			(h)	1-29-97 L 3-2-97 W	73 91		(a)	1-25-95	W	100 7 80 7		(h)	2-24-82	W W		54	(h)
2-28-70 L 12-19-70 W			(a) (g-BF)	3-2-97 W 2-5-98 W	91	85 73	(h) (h)	2-25-95 1-24-96	W			(a) (a)	3-5-82 1-24-83	W	55 72	39 65	(g-ACC)
1-9-71 W			(h)	2-28-98 L	75		(ii) (a)	2-24-96	L			(a) (h)	1-29-83	W		73	(g) (a)
3-6-71 L			(a)	3-8-98 W	83		(g-ACC)	1-22-97	L			(a)	1-28-84	W		61	(h)
3-25-71 W	73 6	67	(msg-NIT)	1-27-99 L	77		(a)	2-6-97	W			(h)	2-29-84	W		56	(a)
1-22-72 L	74 7	76	(a)	2-27-99 L	61	81	(h)	12-20-97	W	81 7	73	(a)	1-27-85	L	62	66	(h)
3-4-72 W	93 6		(h)	3-7-99 L	73	96	(c-ACC)	1-24-98	W	103 5	55	(h)	2-27-85	L	62	67	(a)
3-10-72 W			(g-ACC)	2-3-00 L (o	,		(h)	1-6-99	W			(a)	3-10-85	L	54	57	(om-ACC)
12-15-72 W			(g-BF)	3-4-00 L	76		(a)	2-7-99	W			(h)	1-25-86	W		77	(h)
1-20-73 W 3-3-73 W	82 7		(h)	2-1-01 W	85		(a)	1-22-00	L W			(h)	2-4-86	W (ot) W		77 55	(a)
3-3-73 W 1-5-74 W		70 75	(a) (g-BF)	3-4-01 L 3-11-01 L	81 53	95 79	(h) (gd-ACC)	2-23-00 1-20-01	W			(a) (a)	1-24-87 3-1-87	W		55 76	(h) (a)
1-19-74 W			(g-bi ) (a)	1-31-02 L	58		(gu-ACC) (h)	2-22-01	W			(a) (h)	1-30-88	W		71	(h)
3-2-74 W (ot)			(h)	3-3-02 L	68		(a)	1-16-02	L			(a)	3-2-88	W		80	(a)
1-3-75 L (ot)			(g-BF)	3-8-02 L	48	60	(c-ACC)	2-17-02	W			(h)	1-28-89	W		85	(h)
2-12-75 W	78 7	70	(h)	2-5-03 L	74	83	(a)	12-22-02	W	69 4	18	(a)	3-1-89	L	74	76	(a)
3-1-75 W	74 7		(a)	3-9-03 W	82		(h)	2-8-03	W		60	(h)	3-10-89	W	77	62	(om-ACC)
1-3-76 W			(g-BF)	3-15-03 L	63		(g-ACC)	1-22-04	L (ot)			(a)	2-1-90	L		102	
1-17-76 W			(a)	2-5-04 L (o	,		(h)	2-21-04	W			(h)	2-28-90	W	81	79	(h)
2-28-76 W 1-15-77 W	91 7 77 6		(h)	3-6-04 L 2-9-05 L	65 70		(a)	2-6-05 3-3-05	W			(a) (b)	1-27-91 2-28-91	L W		88 74	(h)
2-26-77 W	84 7		(h) (a)	3-6-05 W	75		(a) (h)	1-22-06	W			(h) (a)	2-2-92	W		76	(a) (a)
12-2-77 W			(g-BF)	2-7-06 L	83		(h)	1 22 00	••	01 0	,,,	(u)	3-4-92	W		75	(h)
1-14-78 L	84 9		(a)	3-4-06 W	83		(a)	UNC	-Florida	State	Seri	es Notes	1-13-93	W		67	(h)
2-25-78 W	87 8	33	(h)					UNC at S	mith Ce	nter:	11-3		2-14-93	W	77	66	(a)
12-2-78 L	68 7		(g-BF)				Notes .			ee-Le	on C	County Civic	3-14-93	L		77	(c-ACC)
1-13-79 W	74 6		(h)	UNC at Smith				Center:					1-12-94	L		89	(a)
2-24-79 L	40 4		(a)				tadium: 31-38	UNC at h					2-12-94	L		96 75	(h)
3-3-79 W 12-1-79 L	71 6 74 8		(g-ACC) (g-BF)	UNC at home UNC on the ro				UNC on t			_1		1-11-95 2-12-95	W W	86 85	75 81	(h) (a)
1-12-80 W	82 6		(g-br) (a)	UNC on the ro			a	Dean Sm				to: 20-5	1-10-96	L		80	(a)
2-23-80 W	96 7		(h)	Dean Smith v				Bill Guth					2-10-96	L (ot)		92	(h)
2-29-80 L	61 7		(g-ACC)	Bill Guthridge				Matt Doh	-				1-18-97	W		50	(h)
12-5-80 W	78 7		(g-BF)	Matt Doherty				Roy Willi	-				2-15-97	W		68	(a)
1-17-81 W	80 6	35	(h)	Roy Williams	vs. Du	ke: 2-	4	UNC By I	Decades	<u>:</u> :			1-8-98	W	96	75	(h)
2-28-81 L (ot)	65 6	66	(a)	UNC By Deca	des:			<b>60s:</b> 4-0		90s: 1	14-4		2-8-98	W (2 o	t)107	100	(a)
1-16-82 W	73 6		(a)	<b>20s:</b> 18-4		<b>s</b> : 23-		<b>70s</b> : 4-1		00s: 1	10-3					66	(a)
2-27-82 W	84 6		(h)	<b>30s:</b> 10-12		s: 16-9		80s: 2-0		40 (	100 .	FF 4007.00\	1-31-99	W		66	(h)
1-22-83 W	103 8		(h)	<b>40s</b> : 14-12		s: 14-			-	•		55, 1997-98)	3-5-99	W		49	(c-ACC)
3-5-83 W 1-21-84 W	105 8 78 7		(a) (a)	<b>50s</b> : 14-14 <b>60s</b> : 12-14	00	s: 4-1	3	UNC Bigg			•	110, 1991-92) 5-86)	1-29-00 3-1-00	W W (ot)		53 72	(a) (h)
3-3-84 W (20			(a) (h)	UNC in Overti	me: 4-	7		0110 11105	. i Jiila	. 100 (	(100	30)	1-2-01	W (OI)		70	(ii) (a)
3-10-84 L	75 7		(g-ACC)	UNC Biggest			18, 1920-21)		GARL	NER-I	WEB	ВВ	2-3-01	W	82		(h)
1-19-85 L	77 9		(h)			•	-104, 1963-64)	Tar Heels					3-10-01	W		63	(gd-ACC)
3-2-85 W	78 6		(a)	UNC Most Po				Date	W-L	NC C	GW	site	12-2-01	W	83	77	(h)
1-18-86 W	95 9	92	(h)					11-19-05	W	83 8	30	(h)	2-2-02	L	74	86	(a)
	_	_									_						



				) <b>4</b> ).	ZU	<b>70</b> -	V	OPI	PUNE	717	)
4-Time NCAA Champs											
1-29-03 L 68 88 (a)	3-25-95	W	74 61	(bir-NCAAse)	2-2-61	W	63 5	6 (h)	l 1-9-93 W	101 7	'3 (h)
3-1-03 W 67 66 (h)	12-2-00	L	76 93	(h)	2-6-62	L	62 7	- ( )	2-9-93 W	77 6	` '
1-11-04 W 103 88 (h)	12-8-01	Ĺ	59 79	(a)	2-19-62	W	70 6	. (-)	3-12-93 W	102 6	` '
2-10-04 L 77 88 (a)	12-7-02	L	81 98	(h)	1-14-63	W	78 5	` '	1-8-94 W	75 7	,
3-12-04 L 82 83 (g-ACC)	1-3-04	L	56 61	(a)	2-7-63	W	82 6	. ,	2-10-94 W	95 8	` '
1-12-05 W 91 69 (h)	12-4-04	W	91 78	(h)	1-13-64	W	97 8	` '	1-7-95 W	100 9	٠,
3-12-05 L 75 78 (mci-ACC)	12-3-05	W	83 79	(a)	2-18-64	L	64 7	` '	2-7-95 L	73 8	` '
2-15-06 W 82 75 (h)				(-)	1-4-65	L	68 7	` '	3-11-95 W (		` '
(,		М	ARYLANI	)	1-30-65	L	81 9	- (-)	1-6-96 W (	,	86 (a)
UNC-Georgia Tech Series Notes	Tar Heels		113 Lost !		1-3-66	W	67 5	` '	2-6-96 L	78 8	` '
UNC at Smith Center: 18-3	Date	W-L	NC UM	site	2-5-66	L	66 7	7 (a)	1-8-97 L	75 8	35 (h)
UNC at Alexander Memorial Coliseum:	2-5-24	W	26 20	(a)	3-3-66	W	77 7	. ,	2-22-97 W	93 8	. ,
11-9	1-31-25	W	21 16	(a)	2-4-67	W	85 7	. ,	1-14-98 L (c	t) 83 8	
UNC at home: 23-4	2-9-26	L	22 23	(a)	2-22-67	W	79 7	. ,	2-14-98 W	85 6	
UNC on the road: 17-10	2-7-27	L	20 28	(a)	2-3-68	W	73 6	. ,	3-7-98 W (	ot) 83 7	. ,
UNC at neutral sites: 17-5	2-8-27	W	32 23	(a)	2-21-68	W	83 6	0 (h)	1-13-99 L	76 8	
Dean Smith vs. Georgia Tech: 40-13	2-19-27	L	19 23	(h)	2-1-69	W	107 8	7 (h)	2-13-99 L	64 8	31 (a)
Bill Guthridge vs. Georgia Tech: 6-1	2-8-29	W	28 22	(a)	2-19-69	W	88 8	6 (a)	3-6-99 W	86 7	. ,
Matt Doherty vs. Georgia Tech: 5-2	2-8-30	L	33 36	(a)	1-31-70	W	77 6	9 (a)	1-27-00 W	75 6	3 (h)
Roy Williams vs. Georgia Tech: 3-3	2-19-30	L	22 29	(h)	2-18-70	W	90 8	3 (h)	2-26-00 L	73 8	31 (a)
UNC by Decades:	2-10-31	L	31 33	(a)	1-30-71	W	105 7	9 (h)	1-10-01 W	86 8	3 (a)
<b>20s</b> : 1-0 <b>70s</b> : 9-1	2-28-31	L	18 19	(atl-SCT)	2-17-71	W	100 7	6 (a)	2-10-01 W	96 8	32 (h)
<b>40s:</b> 1-0 <b>80s:</b> 19-4	2-6-32	L	25 26	(a)	1-29-72	W	92 7	2 (h)	1-9-02 L	79 1	12 (a)
<b>50s</b> : 1-0 <b>90s</b> : 14-8	2-19-32	W	32 26	(h)	2-16-72	L (ot)	77 7	9 (a)	2-10-02 L	77 9	92 (h)
<b>60s</b> : 2-1 <b>00s</b> : 10-5	2-3-33	L	29 42	(a)	3-11-72	W	73 6	4 (g-ACC)	1-22-03 L	66 8	31 (h)
UNC in Overtime: 3-1	1-30-34	W	28 24	(a)	1-27-73	L	88 9	4 (a)	2-22-03 L	56 9	96 (a)
UNC Biggest Win: 45 (118-73, 1971-72)	1-18-35	W	39 31	(a)	2-14-73	W	95 8	5 (h)	3-14-03 W	84 7	'2 (g-A
UNC Biggest Loss: 27 (75-102, 1989-90)	1-25-36	W	44 32	(a)	1-26-74	W	82 7	3 (h)	1-14-04 L	84 9	90 (a)
UNC Most Points: 118 (1971-72)	1-29-37	W	41 24	(h)	2-13-74	L	80 9	1 (a)	2-15-04 W	97 8	86 (h)
	2-6-37	W	44 35	(a)	3-8-74	L	85 1	05 (g-ACC)	1-8-05 W	109 7	'5 (h)
HIGH POINT	1-28-38	W	43 24	(h)	1-25-75	W	69 6	6 (a)	2-27-05 W	85 8	33 (a)
Tar Heels Won 7 Lost 0	1-20-39	L	32 34	(a)	2-15-75	L	74 9	6 (h)	2-2-06 W	77 6	62 (a)
Date W-L NC HP site	2-3-39	L	41 66	(h)	1-25-76	W (ot)	95 9	3 (h)	2-26006 W	81 5	57 (h)
1-6-43 W 56 27 (a)	1-24-41	W	55 36	(a)	2-11-76	W	81 6	9 (a)			
12-13-44 W 75 18 (h)	2-3-41	W	44 29	(h)	1-22-77	W	71 6	8 (a)	UNC-M	aryland Se	eries Not
1-27-45 W 76 25 (a)	2-20-42	W	34 30	(a)	2-9-77	W	97 7	0 (h)	UNC at Smith	Center: 1	4-7
1-18-46 W 65 34 (a)	1-1-43	L	40 47	(a)	1-21-78	W	85 7	1 (h)	UNC at Cole I	ield Hous	<b>se:</b> 29-19
1-25-46 W 57 16 (h)	2-16-43	L	31 40	(h)	2-8-78	W	66 6	4 (a)	UNC at ComC	ast Cente	r: 2-2
12-11-46 W 44 41 (h)	1-5-45	W	53 28	(h)	1-20-79	W	54 5	3 (a)	UNC at home	53-16	
12-10-47 W 54 36 (h)	1-7-46	W	64 28	(h)	2-7-79	W	76 6	7 (h)	UNC on the re	ad: 45-33	<b>,</b>
	2-8-46	W	33 31	(a)	3-2-79	W	102 7	9 (g-ACC)	UNC at neutra	l sites: 15	5-4
IONA	2-28-46	W	54 27	(r-SCTm)	1-20-80	L	86 9	2 (h)	Dean Smith v	s. Marylar	<b>id</b> : 62-2
Tar Heels Won 2 Lost 1	1-4-47	W	58 42	(h)	2-7-80	L	69 7	0 (a)	Bill Guthridge	vs. Maryl	land: 4-4
Date W-L NC IC site	1-24-47	L	57 61	(a)	1-7-81	W	75 6	6 (h)	Matt Doherty	vs. Maryla	and: 3-4
12-27-83 W 74 61 (msg)	1-3-48	W	70 46	(h)	2-15-81	W	76 6	3 (a)	Roy Williams	vs. Maryla	and: 5-1
11-26-85 W 110 67 (h)	2-13-48	W	51 47	(a)	3-7-81	W	61 6	0 (cc-ACC)	UNC By Deca	des:	
12-27-02 L 56 65 (msg)	1-3-49	W	55 47	(h)	1-6-82	W	66 5	0 (a)	<b>20s:</b> 4-3	70s:	18-5

## KENTLICKY

KENTUCKY								
Won 1	18 L	ost 1	10					
W-L	NC	UK	site					
W	41	20	(atl-SCT)					
W	26	15	(a)					
W	43	42	(r-SCTm)					
L	44	86	(a)					
L	70	76	(a-lex)					
L	65	70	(g)					
W	68	66	(a)					
L	80	100	(a)					
W	82	67	(c)					
W	64	55	(a)					
W	84	77	(g)					
W	87	77	(a)					
L	87	94	(c)					
W	78	70	(lv)					
W	101	84	(g)					
L	78	90	(lv)					
W	90	77	(c)					
W	79	72	(cfh-NCAAe)					
W	82	69	(bba)					
W	121	110	(lv)					
W	84	81	(h)					
	Won ' W-L W W L L W W W W W W W W W W W W W W	Won 18 L W-L W 41 W 26 W 43 L 44 L 70 L 65 W 68 L 80 W 82 W 64 W 84 W 87 L 87 W 78 W 78 W 78 W 101 L 78 W 90 W 79 W 82 W 121	Won 18 Lost 2 W-L NC UK W 41 20 W 26 15 W 43 42 L 44 86 L 70 76 L 65 70 W 68 66 L 80 100 W 82 67 W 64 55 W 84 77 W 87 77 L 87 94 W 78 70 W 101 84 L 78 90 W 90 77 W 90 77 W 79 72 W 82 69					

- 1	12771	_	01	01	(u)
	1-3-48	W	70	46	(h)
	2-13-48	W	51	47	(a)
	1-3-49	W	55	47	(h)
	2-11-49	W	66	52	(a)
	3-3-49	W	79	61	(d-SCT)
	1-2-50	W	55	53	(h)
	2-3-50	W	69	56	(a)
	1-2-51	L	59	67	(h)
	1-20-51	L	55	56	(a)
	1-3-52	W	51	47	(h)
	1-18-52	L	51	71	(a)
	1-3-53	W	59	49	(h)
	1-17-53	L	66	68	(a)
	12-18-54	L	60	70	(h)
	2-12-55	L	61	63	(a)
	12-17-55	W	68	62	(a)
	1-16-56	W	64	55	(h)
	12-17-56	W	70	61	(h)
	2-5-57	W (2ot)	65	61	(a)
	1-11-58	L	61	74	(a)
	2-22-58	W	66	59	(h)

(r-ACC)

(h)

(a)

(a)

(h)

(rd)

74 86

64 57

51 69

75 66

81 64

81 57

58 52 (a)

3-8-58

2-4-59

2-3-60

2-21-59 L

2-23-60 W

12-29-60 W

1-16-61 W

W

2-7-80	L	69	70	(a)
1-7-81	W	75	66	(h)
2-15-81	W	76	63	(a)
3-7-81	W	61	60	(cc-ACC)
1-6-82	W	66	50	(a)
2-11-82	W	59	56	(h)
1-12-83	W	72	71	(h)
2-16-83	L	94	106	(a)
1-12-84	W	74	62	(a)
2-19-84	W	78	63	(h)
1-9-85	W	75	74	(h)
2-13-85	W	60	54	(a)
1-14-86	W	71	67	(a)
2-20-86	L (ot)	72	77	(h)
3-7-86	L	75	85	(g-ACC)
1-8-87	W	98	65	(h)
2-14-87	W	93	86	(a)
3-6-87	W	82	63	(cc-ACC)
1-14-88	W	71	65	(a)
2-20-88	W	74	73	(h)
3-12-88	W	74	64	(g-ACC)
1-11-89	W	88	72	(h)
2-19-89	W	86	75	(a)
3-11-89	W	88	58	(om-ACC)
1-10-90	L	88	98	(a)
2-17-90	L	76	80	(h)
1-9-91	W	105	73	(h)
2-16-91	W	87	75	(a)

96 76 (h)

80 82 (a)

1-13-92 W

3-1-92

3-12-93	W	102	66	(c-ACC)
1-8-94	W	75	70	(a)
2-10-94	W	95	89	(h)
1-7-95	W	100	90	(h)
2-7-95	L	73	86	(a)
3-11-95	W (ot)	97	92	(g-ACC)
1-6-96	W (ot)	88	86	(a)
2-6-96	L	78	84	(h)
1-8-97	L	75	85	(h)
2-22-97	W	93	81	(a)
1-14-98	L (ot)	83	89	(a)
2-14-98	W	85	67	(h)
3-7-98	W (ot)	83	73	(g-ACC)
1-13-99	L	76	89	(h)
2-13-99	L	64	81	(a)
3-6-99	W	86	79	(c-ACC)
1-27-00	W	75	63	(h)
2-26-00	L	73	81	(a)
1-10-01	W	86	83	(a)
2-10-01	W	96	82	(h)
1-9-02	L	79	112	(a)
2-10-02	L	77	92	(h)
1-22-03	L	66	81	(h)
2-22-03	L	56	96	(a)
3-14-03	W	84	72	(g-ACC)
1-14-04	L	84	90	(a)
2-15-04	W	97	86	(h)
1-8-05	W	109	75	(h)
2-27-05	W	85	83	(a)
2-2-06	W	77	62	(a)
2-26006	W	81	57	(h)

## eries Notes

**70s**: 18-5 **20s**: 4-3 **80s:** 20-5 **30s**: 7-8 **90s**: 15-9 **40s**: 13-3 **50s**: 10-9 **00s**: 9-6 **60s:** 17-5

UNC in Overtime: 5-3

UNC Biggest Win: 36 (64-28, 1945-46;

102-66, 1992-93)

UNC Biggest Loss: 40 (56-96, 2002-03) **UNC Most Points:** 109 (2004-05)

## MIAMI

	IVIIIAIVII						
Tar Heels	Won 9	Lo	st 2				
Year	W-L	NC	UM	site			
1-13-50	W	55	53	(a)			
1-14-50	W	65	51	(a)			
12-6-86	W	122	77	(h)			
2-5-90	W	87	74	(h)			
12-18-99	W	78	68	(obc, sun)			
12-4-00	W	67	45	(h)			
1-4-03	L (ot)	61	64	(a)			
1-7-04	W	89	64	(h)			
1-22-05	W	87	67	(h)			
1-14-06	L	70	81	(h)			
2-12-06	W	80	70	(a)			

## 2006-07 ODDONENTS CEDIEC VC



<b>2FKIF2</b>	<b>V3.</b> 20	<b>06</b> -	-07 C	PPONENTS	
UNC-Miami Series Notes	2-12-41 W	60 30	(h)	12-18-70 L	4-Time NCAA Champs  3-6-98 W 73 46 (g-ACC)
UNC at Smith Center: 5-1	1-20-42 W	41 28	(h)	2-8-71 W 65 63 (a)	1-16-99 W 59 56 (a)
UNC at Convocation Center: 2-0	2-12-42 L	30 32	(ii) (a)	3-3-71 W 97 81 (h)	2-17-99 W 62 53 (h)
UNC at home: 5-1	1-20-43 L	36 47	(a)	12-18-71 W 99 68 (g-BF)	1-8-00 W 83 75 (h)
UNC on the road: 3-1	2-9-43 W	45 36	(h)	2-7-72 W 101 78 (h)	2-9-00 W 70 62 (a)
UNC at neutral sites: 1-0	1-15-44 W	52 24	(h)	2-29-72 V 101 76 (II) 2-29-72 L 84 85 (a)	1-28-01 W 60 52 (a)
Roy Williams vs. Miami: 3-1	1-26-44 W	42 27	(ii) (a)	12-16-72 L 61 68 (g-BF)	2-28-01 W 76 63 (h)
UNC By Decades:	1-26-45 W	61 46	(h)	2-5-73 L 73 76 (a)	1-23-02 L 59 77 (h)
<b>50s</b> : 2-0 <b>90s</b> : 2-0	2-12-45 W	43 35	(ii) (a)	2-27-73 L 78 82 (h)	2-24-02 L 76 98 (a)
80s: 1-0 00s: 4-2	2-22-45 W	55 28	(r-SCTm)	1-4-74 L 77 78 (g-BF)	1-26-03 L 78 86 (a)
UNC in Overtime: 0-1	1-23-46 W	71 34	(h)	1-22-74 L 80 83 (h)	2-25-03 L (ot) 67 75 (h)
UNC Biggest Win: 55 (122-77, 1986-87)	2-11-46 W	55 44	(ii) (a)	2-26-74 L 72 83 (a)	1-28-04 W 68 66 (h)
UNC Biggest Loss: 11 (70-81, 2005-06)	2-1-47 L (ot)	46 48	(h)	1-4-75 L 67 82 (g-BF)	2-29-04 W 71 64 (a)
UNC Most Points: 122 (1986-87)	3-8-47 L	48 50	(d-SCT)	1-18-75 L (ot) 85 88 (a)	2-3-05 W 95 71 (h)
0110 most 1 omts. 122 (1000 07)	2-3-48 L	42 81	(a 001)	2-25-75 W 76 74 (h)	2-22-05 W 81 71 (a)
UNC ASHEVILLE	2-21-48 L	45 69	(a) (h)	3-8-75 W 70 66 (g-ACC)	1-7-06 W 82 69 (h)
Tar Heels Won 3 Lost 0	3-5-48 L	50 55	(d-SCT)	1-18-76 L 67 68 (h)	2-22-06 W 95 71 (a)
Date W-L NC A site	1-22-49 L	36 67	,	2-24-76 W 91 79 (a)	2-22-00 W 93 / 1 (a)
12-31-94 W 95 77 (h)	1-22-49 L 2-19-49 L	39 79	(a) (b)		UNC-NC State Series Notes
. ,	2-19-49 L 3-4-49 L	40 43	(h) (d-SCT)	,	UNC at Smith Center: 15-5
. ,			(d-SCT)		UNC at Smith Center: 15-5 UNC at Reynolds Coliseum: 29-29
12-28-05 W 89 47 (h)	1-21-50 L	57 61	(h)		
NO STATE	2-21-50 L	44 70	(a)	3-4-77 W 70 56 (g-ACC)	UNC at RBC Center: 5-2
NC STATE	1-27-51 L	58 71	(a)	12-3-77 W 87 82 (g-BF)	UNC at home: 65-22
Tar Heels Won 134 Lost 74	2-17-51 L	53 68	(h)	1-18-78 W 69 64 (h)	UNC on the road: 53-43
Year W-L NC NCS site	12-28-51 L	51 58	(rd)	2-23-78 L 67 72 (a)	UNC at neutral sites: 16-9
2-22-13 L 18 26 (a)	1-26-52 L	53 58	(h)	1-17-79 W 70 69 (a)	Dean Smith vs. NC State: 60-30
3-16-19 L 29 39 (a)	2-23-52 L	52 71	(a)	2-22-79 W 71 56 (h)	Bill Guthridge vs. NC State: 6-1
2-17-20 W 32 12 (h)	1-24-53 W	70 69	(a)	11-30-79 W 97 84 (g-BF)	Matt Doherty vs. NC State: 2-4
3-6-20 L 21 32 (a)	2-21-53 L	66 87	(h)	1-16-80 W 67 64 (h)	Roy Williams vs. NC State: 6-0
2-19-21 W 62 10 (h)	3-5-53 L	54 86	(r-SCTr)	2-20-80 L 50 63 (a)	UNC By Decades:
3-2-21 L 31 32 (a)	1-19-54 L	77 84	(h)	1-14-81 W 73 70 (h)	<b>10s</b> : 0-2 <b>60s</b> : 18-4
1-13-22 W 30 17 (a)	2-24-54 L	48 57	(a)	1-31-81 W 57 54 (a)	<b>20s</b> : 17-3 <b>70s</b> : 17-13
2-6-22 W 49 19 (h)	3-4-54 L	51 52	(r-ACC)	3-5-81 W 69 54 (cc-ACC)	<b>30s</b> : 16-6 <b>80s</b> : 18-7
2-19-23 W 39 9 (a)	12-28-54 L	44 47	(rd)	1-13-82 W 61 41 (a)	<b>40s</b> : 13-10 <b>90s</b> : 15-7
2-21-23 W 45 26 (h)	1-18-55 W	84 80	(a)	1-30-82 W 58 44 (h)	<b>50s</b> : 10-18 <b>00s</b> : 10-4
2-18-24 W 44 9 (h)	2-22-55 L	75 79	(h)	3-6-82 W 58 46 (g-ACC)	UNC in Overtime: 2-4
2-23-24 W 41 24 (a)	12-31-55 L	60 82	(rd)	1-19-83 W 99 81 (h)	UNC Biggest Win: 52 (62-10, 1920-21)
2-10-25 W 27 17 (a)	1-18-56 W	73 69	(h)	2-19-83 L 63 70 (a)	UNC Biggest Loss: 40 (39-79, 1948-49)
2-19-25 W 27 10 (h)	2-21-56 L	73 79	(a)	3-12-83 L (ot) 84 91 (om-ACC)	UNC Most Points: 104 (1992-93)
2-2-26 W 31 21 (h)	1-15-57 W	83 57	(a)	1-7-84 W 81 60 (a)	
2-18-26 L 8 17 (a)	2-19-57 W	86 57	(h)	2-18-84 W 95 71 (h)	OHIO STATE
1-19-27 W 40 20 (h)	12-28-57 W	39 30	(rd)	1-16-85 W 86 76 (h)	Tar Heels Won 7 Lost 2
2-12-27 W 19 13 (a)	1-15-58 L	57 58	(h)	2-16-85 L 76 85 (a)	Date W-L NC OSU site
2-1-28 W 31 21 (a)	2-18-58 W	81 69	(a)	3-9-85 W 57 51 (om-ACC)	1-2-29 L 30 43 (a)
2-17-28 W 31 21 (h)	3-7-58 W	64 58	(r-ACC)	1-4-86 W 90 79 (h)	3-23-46 W 60 57 (msg-NCAAe
1-22-29 W 41 32 (h)	1-14-59 W	72 68	(a)	2-23-86 L 65 76 (a)	12-6-65 W 82 72 (a)
2-13-29 W 35 34 (a)	2-18-59 W	74 67	(h)	1-18-87 W 96 78 (h)	12-30-66 W 105 82 (c)
1-28-30 W 27 25 (a)	3-7-59 L	56 80	(r-ACC)	2-5-87 W 96 79 (a)	3-22-68 W 80 66 (la-FF)
2-11-30 L 26 28 (h)	1-13-60 W	62 51	(h)	3-8-87 L 67 68 (cc-ACC)	3-25-83 W 64 51 (sy-NCAAe)
1-27-31 W 22 18 (h)	2-17-60 W	66 62	(a)	1-24-88 W 77 73 (a)	3-27-92 L 73 80 (ra-NCAAse)
2-3-31 L 20 23 (a)	1-18-61 W	97 66	(a)	2-11-88 W (ot) 75 73 (h)	12-22-92 W 84 64 (a)
1-26-32 L 18 19 (a)	2-15-61 W	62 56	(h)	1-21-89 W 84 81 (h)	12-18-93 W 81 68 (h)
2-23-32 L 17 36 (h)	1-17-62 W	66 56	(h)	2-9-89 L 88 98 (a)	.2 .0 00 11 01 00 (11)
1-18-33 W 32 23 (h)	2-14-62 L	57 85	(a)	1-20-90 W 91 81 (a)	PENNSYLVANIA
2-20-33 W 35 28 (a)	1-16-63 W (ot)		(h)		Tar Heels Won 3 Lost 2
1-24-34 L 30 34 (a)	2-12-63 W	68 63	(ii) (a)	2-7-90 L 77 88 (h) 2-6-91 L 91 97 (a)	Date W-L NC UP site
2-10-34 W 45 24 (h)	1-15-64 W	79 71	(a) (h)	2-7-91 W 92 70 (h)	1-24-48 W 52 46 (a)
1-30-35 W 33 27 (h)	2-22-64 L	49 51			12-31-52 L 62 70 (ral)
			(a) (b)		` '
. ,	1-13-65 L	62 65	(h)	l	3-18-72 W 73 59 (mo-NCAAe)
3-1-35 W 30 28 (r-SCTm)	2-17-65 W	69 68	(a)	1-7-93 W 100 67 (a)	3-11-79 L 71 72 (ral-NCAAe)
1-18-36 W 37 35 (h)	1-13-66 W	83 75	(h)	2-6-93 W 104 58 (h)	3-12-87 W 113 82 (c-NCAAe)
2-14-36 W 31 29 (a)	2-15-66 L	77 87	(a)	1-5-94 W 88 58 (h)	DUTOEDO
3-6-36 W 31 28 (r-SCTm)	1-11-67 W	79 78	(h)	2-5-94 W 77 64 (a)	RUTGERS
1-19-37 W 41 35 (a)	2-14-67 W	77 60	(a)	1-4-95 L 70 80 (a)	Tar Heels Won 7 Lost 1
2-1-37 W 34 31 (h)	3-9-67 W	56 53	(g-ACC)	2-4-95 W 82 63 (h)	Date W-L NC RU site
1-25-38 W 39 31 (h)	1-10-68 W	68 66	(a)	1-4-96 W 96 72 (h)	2-7-21 L 22 25 (a)

96 84 (h)

83 63 (h)

85 62 (a)

78 69 (a)

88 86 (h)

87 50 (c-ACC)

2-3-96 L

1-15-97 W

2-12-97 W

3-9-97 W

1-21-98 W

2-21-98 L

75 78 (a)

59 56 (h)

45 44 (a)

74 60 (a)

72 86 (h)

64 54 (g-ACC)

2-12-68 W

2-10-69 W

1-7-70 W

2-9-70 W

W

W

3-9-68

1-8-69

2-22-38 W

1-22-39 L

2-17-39 W

1-13-40 W

2-16-40 W

1-21-41 W

41 32 (a)

22 35 (a)

52 41 (h)

60 36 (a)

47 26 (a)

(h)

40 25

73 70

74 57 (msg)

71 64 (c)

86 69 (g)

59 36 (msg)

(msg)

2-11-78 W 2-14-80 W

12-22-80 W

12-19-81 W

1-5-83 W

12-7-85 W



11-20-02 W 71 67 (h)

SAINT LOUIS						
Tar Heels	Won	3 Lo	ost 0			
Date	W-L	NC	SL	site		
12-26-57	W	63	48	(ral)		
12-19-59	L	52	68	(lex)		
12-7-05	W	75	63	(h)		

	••			()
	V	IRGII	NIA	
Tar Heels	Won '		Lost	48
Date	W-L	NC	Va	site
2-24-11	L	15	18	(h)
3-1-11	L	16	24	(a)
2-10-13	L	19	30	(rnc)
2-9-14	L	27	67	(rnc)
3-4-14	L	23	56	(a)
2-8-15	L	29	30	(rnc)
2-18-15	L	26	43	(a)
2-7-16	L	25	29	(rch)
2-24-17	W	35	24	(lyn)
2-19-18	L	35	45	(a)
2-15-19	L	29	40	(a)
2-27-19	L	21	31	(rnc)
2-8-20	L	26	39	(a)
2-27-20	L	31	37	(rnc)
2-1-21	W	28	26	(a)
2-26-21	W	43	12	(h)
2-20-22	L	29	31	(a)
2-24-23	W	39	16	(h)
2-9-24	W	33	20	(a)
2-21-25	W	26	15	(h)
2-4-26	W	47	16	(a)
2-27-26	W	25	23	(atl-SCT)
2-4-27	W	42	13	(h)
1-23-28	W	37	21	(h)
2-6-28	W	26	22	(a)
1-29-29	W	28	20	(h)
2-7-29	W	40	25	(a)
2-7-30	W	40	37	(a)
2-7-31	W	28	24	(a)
2-8-32	W (ot)	26	24	(a)
1-19-34	W	44	35	(h)
1-29-34	W	24	23	(a)
3-1-34	W	27	18	(r-SCTm)
1-15-35	W	36	20	(h)
1-13-36	W	38	25	(h)
1-24-36	L (ot)	30	33	(a)
3-5-36	W	39	21	(r-SCTm)
1-26-37	W	33	15	(h)
2-5-37	W	45	22	(a)
1-12-39	L	29	37	(a)
2-13-39	W	48	37	(h)
2-5-40	L	25	44	(dan)
1-2-43	L	45	50	(lyn)
1-5-44	L	36	39	(a)
1-13-45	W	42	35	(lyn)
1-11-46	W	44	32	(a)
1-21-47	W	63	38	(h)
1-16-54	W	78	66	(h)
2-8-54	L	69	83	(a)
1-11-55	W	96	87	(h)
2-11-55	L	73	98	(g)
1-10-56	W	101	65	(h)
2-11-56	W	83	72	(a)
3-1-56	W	81	77	(r-ACC)
1-12-57	W	102	90	(h)
2-11-57	W	68	59	(a)
1-9-58	W	82	66	(h)
2-11-58	W	73	66	(a)
12-8-58	W	83	61	(h)

1-16-60	W	78	57	(g)
2-25-60	W	97	58	(h)
3-3-60	W	84	63	(r-ACC)
12-6-60	W	81	47	(h)
1-14-61	W	92	70	(a)
12-2-61	W	80	46	(h)
1-13-62 1-19-63	W	100	71	(g)
2-20-63	W	86 85	81 73	(a) (h)
2-3-64	W	89	76	(h)
2-24-64	L	64	79	(a)
1-16-65	W	87	80	(a)
2-23-65	W (2ot)	105	101	(h)
1-15-66	L	69	70	(a)
2-22-66	W	81	79 70	(h)
1-28-67 2-7-67	W	103 79	76 75	(h)
2-6-68	W	108	64	(a) (h)
2-24-68	W	92	74	(a)
12-17-68	W	94	67	(h)
2-4-69	W	99	76	(a)
12-16-69	W	80	76	(a)
2-3-70	W	87	72	(h)
3-5-70	L	93	95	(c-ACC)
12-15-70 2-27-71	W	80 75	75 74	(h)
3-12-71	W	78	68	(a) (g-ACC)
1-15-72	W	85	79	(g / (o o )
2-26-72	W	91	78	(h)
1-25-73	L	78	84	(h)
2-24-73	W	76	68	(a)
1-12-74	W	87	75	(a)
2-23-74	W	94	61	(h)
1-22-75 2-22-75	W L	85 62	70 65	(h) (a)
1-10-76	W	85	82	(a)
2-21-76	W	73	71	(h)
3-6-76	L	62	67	(cc-ACC)
1-8-77	W	91	67	(h)
2-20-77	W	66	64	(a)
3-5-77 1-7-78	W	75 76	69 61	(g-ACC) (a)
2-18-78	W	71	54	(h)
1-6-79	W (2ot)		74	(h)
2-17-79	W	66	57	(a)
1-5-80	L	82	88	(a)
2-16-80	W	68	51	(h)
1-10-81	L (at)	57	63	(a)
2-3-81 3-28-81	L (ot) W	79 78	80 65	(h) (ph-FF)
1-9-82	W	65	60	(h)
2-3-82	L	58	74	(a)
3-7-82	W	47	45	(g-ACC)
1-15-83	W	101	95	(a)
2-10-83	W	64	63	(h)
1-18-84	W	69	66	(h)
2-9-84 1-12-85	W	85 65	72 61	(a) (a)
2-7-85	W	82	73	(h)
1-30-86	Ĺ	73	86	(a)
2-26-86	W	85	79	(h)
1-14-87	W	95	80	(a)
2-8-87	W (ot)	74	73	(h)
3-7-87	W (2ot)		82	(cc-ACC)
1-16-88 2-14-88	W	87 64	62 58	(h) (a)
1-15-89	L V	83	106	(a) (a)
2-12-89	W	85	67	(h)
1-13-90	W	92	70	(h)
2-14-90	L	80	81	(a)
3-9-90	L (ot)	85	92	(c-ACC)

2-9-91	W	77	58	(h)
3-9-91	W	76	71	(c-ACC)
1-25-92	W	77	56	(h)
2-19-92	L	73	86	(a)
1-20-93	W	80	58	(h)
2-21-93	W	78	58	(a)
3-13-93	W	74	56	(c-ACC)
1-19-94	L	77	81	(a)
2-19-94	W	69	56	(h)
3-13-94	W	73	66	(c-ACC)
1-18-95	W	79	76	(h)
2-19-95	L	71	73	(a)
1-17-96	W	67	53	(a)
2-17-96	W	71	66	(h)
1-11-97	L	63	75	(a)
2-8-97	W	81	57	(h)
3-7-97	W	78	68	(g-ACC)
1-10-98	W	81	73	(h)
2-11-98	W	60	45	(a)
1-21-99	W	71	47	(h)
2-20-99	W	67	66	(a)
1-18-00	L	85	87	(a)
2-20-00	L	76	90	(h)
1-24-01	W	88	81	(h)
2-25-01	L	66	86	(a)
1-12-02	L	67	71	(h)
2-12-02	L	63	73	(a)
1-11-03	L	72	79	(a)
2-12-03	W	81	67	(h)
1-26-04	W	96	77	(h)
2-24-04	L	72	74	(a)
1-29-05	W	110	76	(a)
2-16-05	W		61	(h)
1-19-06	L	68	72	(a)
3-1-06	W	99	54	(h)
3-10-06	W	79	67	(g-ACC)

## UNC-Virginia Series Notes

UNC at Smith Center: 19-2 UNC at University Hall: 23-18 UNC at home: 61-5 UNC on the road: 40-31 UNC at neutral sites: 19-12 Dean Smith vs. Virginia: 66-18 Bill Guthridge vs. Virginia: 4-2 Matt Doherty vs. Virginia: 2-4 Roy Williams vs. Virginia: 5-2

## **UNC By Decades**:

**10s**: 1-11 **60s**: 20-2 **20s**: 12-3 **70s**: 19-4 **30s**: 12-2 **80s**: 17-6 **40s**: 3-3 **90s**: 19-6 **50s**: 10-3 **00s:** 7-8 **UNC in Overtime:** 6-3

**UNC Biggest Win:** 45 (99-54, 2005-06)

UNC Biggest Loss: 40 (27-67, 1913-14) **UNC Most Points:** 110 (2004-05)

## VIRGINIA TECH

Tar Heels Won 55 Lost 10						
Date	W-L	NC	VT	site		
2-16-12	L	28	37	(h)		
2-25-13	W	29	9	(h)		
2-8-16	L	27	44	(a)		
2-13-17	W	31	23	(h)		
2-28-17	L	22	30	(a)		
2-19-19	L	14	37	(a)		
2-20-19	L	22	28	(a)		
2-26-25	W	23	13	(atl-SCT)		
2-3-27	W	36	22	(h)		
1-31-29	W	33	27	(h)		
2-5-30	W	30	21	(a)		

2-21-30	W	41	23	(h)
1-23-31	L	28	31	(h)
2-5-31	W	30	24	(a)
1-15-32	W	38	26	(h)
2-5-32	W	31	20	(a)
1-13-33	W	58	26	(h)
2-24-33	W	32	27	(rm-SCT)
				, ,
1-11-34	W	31	14	(a)
1-26-34	W	42	21	(h)
1-12-35	W	29	9	(a)
1-28-35	W	29	13	(h)
1-10-36	W	40	21	(a)
1-28-36	W	34	26	(h)
1-12-37	W	38	26	(a)
2-16-37	W	41	25	(h)
1-13-38	W	38	32	(a)
1-18-39	L	35	36	(h)
1-11-40	W	46	25	(ws)
1-31-41	W	60	35	(h)
1-15-43	W	38	35	
	W			(a)
1-22-44		42	29	(h)
2-25-44	W	39	24	(rm-SCT)
1-18-45	W	55	30	(a)
1-24-45	W	60	28	(h)
1-12-46	W	48	40	(a)
2-15-46	W	63	42	(h)
2-7-47	W	57	51	(h)
1-9-48	W	39	31	(a)
1-26-48	W	68	35	(h)
3-4-48	W	61	40	(du-SCT)
1-8-49	W	56	48	(a)
1-24-49	W	78	59	(h)
12-5-49	L	48	62	(n) (a)
1-27-50	W	66	53	(h)
1-18-64	L (2ot)	88	90	(h)
2-12-66	L	75	81	(h)
2-25-67	W	110	78	(h)
12-2-67	W	89	76	(h)
2-10-68	W	80	70	(a)
1-11-69	W	99	77	(h)
2-25-70	W	98	70	(h)
12-11-71	W	93	60	(h)
12-9-72	W	96	82	(ch)
12-20-73	W	83	78	(ch)
2-17-75	W	87	75	(a)
12-6-75	W	88	75	(h)
12-11-76	W	81	77	(m)
2-4-78	W	101	88	(iii) (ch)
2-3-79	W (ot)	92	80	(ch)
12-9-92	W	78	62	(m)
1-21-95	W	87	76	(gr)
12-6-97	W	78	57	(ch)
12-19-04	W	85	51	(a)
1-10-06	W	64	61	(a)

## **UNC-Virginia Tech Series Notes**

UNC at Smith Center: 0-0 UNC at Cassell Coliseum: 2-0 UNC at home: 25-5 UNC on the road: 17-5 UNC at neutral sites: 13-0

Roy Williams vs. Virginia Tech: 2-0 UNC By Decades:

**10s:** 2-5 **70s:** 9-0 **20s:** 3-0 **30s**: 16-2 **90s:** 3-0 **00s:** 2-0 **40s**: 15-1

**50s:** 1-0

UNC in Overtime: 1-1

UNC Biggest Win: 33 (68-35, 1947-48; 93-60, 1971-72)

UNC Biggest Loss: 23 (14-37, 1918-19)

68 69 (a)

1-12-91

W (2ot) 89 86 (a)

2-25-59 L

## SERIES VS. 2006-07 OPPONENTS



UNC	Most	Points:	110	(1966-67)	)
-----	------	---------	-----	-----------	---

WAYE FOREST							
Tar Heels	WAKE FOREST Tar Heels Won 148 Lost 63						
Year	W-L	NC	WF	site			
2-3-11	W	31	28	(h)			
2-18-11	L	16	38	(a)			
2-26-12	W	18	15	(rnc)			
2-15-13	L (ot)	21	22	(a)			
3-4-13	W	19	15	(h)			
2-6-14	W	28	24	(h)			
2-13-14	L	30	39	(a)			
2-23-14	L	29	32	(rnc)			
1-16-15	W	32	20	(rnc)			
2-2-15	L	23	26	(h)			
2-11-15	L	25	30	(a)			
1-15-16	L	22	27	(mc)			
2-26-19	W	36	17	(a)			
1-19-22 2-14-22	W	32 42	28 27	(a)			
1-19-23	W	38	26	(h) (h)			
2-5-23	W	25	23	(n) (a)			
1-26-24	W	32	16	(a)			
2-21-24	W	33	12	(h)			
1-22-25	W	22	18	(a)			
2-17-25	W	43	24	(h)			
1-20-26	L	28	29	(a)			
2-16-26	W	32	22	(h)			
1-27-27	L	23	30	(h)			
2-15-27	W	32	26	(rnc)			
1-21-28	W	38	22	(rnc)			
2-20-28	W	29	17	(h)			
1-19-29	W	42	19	(rnc)			
2-11-29	W	34	10	(h)			
1-25-30	W	49	18	(h)			
2-18-30	W	37	15	(rnc)			
1-20-31	W	30	13	(h)			
2-17-31	W	45	25	(rnc)			
1-23-32	W	32	17	(a)			
2-3-32	W	34	24	(h)			
1-12-33	W	36 38	33	(h)			
1-21-33 1-16-34	W	41	26 21	(a)			
2-6-34	W	41	24	(mc) (h)			
1-8-35	W	31	11	(h)			
2-2-35	W	32	21	(a)			
1-7-36	W	26	19	(h)			
2-4-36	W	32	23	(a)			
1-7-37	L	23	24	(h)			
1-21-37	W	31	30	(a)			
3-5-37	W	37	35	(r-SCTm)			
1-11-38	W	31	26	(h)			
1-18-38	L	34	44	(a)			
1-17-39	L	37	57	(h)			
1-31-39	W	56	54	(a)			
1-15-40	W	54	51	(h)			
1-30-40	L	36	42	(a)			
3-1-40	W	43	35	(r-SCTm)			
1-14-41	W	61	45	(h)			
1-28-41	W	43	40	(a)			
1-13-42	W L	51	30	(h)			
1-27-42 3-6-42	L	20 26	36 32	(a) (r-SCTm)			
1-9-43	W	49	37	(h)			
1-30-43	W	32	31	(du)			
1-30-43	W	65	29	(du) (h)			
1-22-45	W	65	40	(n) (a)			
1-28-46	W	70	47	(a)			
2-2-46	W	61	32	(h)			
3-1-46	L	29	31	(r-SCTm)			
1-30-47	W	70	49	(h)			

ic i		<i>-</i> .	
/ <b>)</b> . :	20	UO	<b>-07 (</b>
2-20-47	W	54 46	` '
1-12-48	W	56 35	
2-16-48 1-12-49	L W	47 53 55 50	. ,
2-15-49	W	69 54	. ,
1-16-50	W	54 50	. ,
2-7-50	L	54 57	` '
1-11-51	W	65 56	6 (a)
1-30-51	W	82 70	` '
1-10-52 1-29-52	L L	53 55 46 55	. ,
1-20-53	W	72 68	. ,
2-17-53	L	63 89	` '
1-9-54	W	66 65	5 (a)
2-11-54	L	62 76	` '
1-8-55	W	95 78	
2-16-55 3-3-55	L	83 79 82 95	` '
1-7-56	L	71 76	
2-15-56	W	77 73	B (h)
3-2-56	L	56 77	r-ACC)
12-29-56	W	63 55	, ,
2-13-57 2-26-57	W	72 69 69 64	` '
2-20-3 <i>1</i> 3-8-57	W	61 59	` '
1-4-58	W	71 45	
2-13-58	W	60 57	' (a)
1-8-59	W	44 34	. ,
2-12-59	W	75 66	` '
12-30-59	L W	50 53	. ,
1-9-60 2-11-60	L L	62 59 69 80	107
1-10-61	W	83 74	` '
2-11-61	W	93 78	
1-10-62	L	72 91	(a)
2-10-62	L	80 87	` '
1-9-63 2-9-63	L L	71 80 71 72	. ,
3-1-63	L	55 56	` '
1-9-64	L	71 80	
2-8-64	W	81 73	B (h)
1-6-65	L	85 10	` '
2-9-65 3-4-65	W	107 91 76 92	( )
1-5-66	L W	76 92 99 83	
2-3-66	W	115 87	. ,
1-4-67	W	76 74	
2-9-67	W	75 73	. ,
3-10-67	W	89 79	
1-3-68 2-8-68	W	74 62 80 60	. ,
3-7-68	W	83 70	` '
1-18-69	W	94 89	, ,
2-6-69	W	84 76	6 (h)
3-7-69	W	80 72	,
1-17-70	L	90 91	. ,
2-5-70 1-16-71	L L	85 88 84 96	` '
2-4-71	W	93 75	. ,
12-17-71	W	99 76	` '
1-19-72	W	92 77	
2-3-72	W	71 59	` '
1-17-73	W	99 80	` '
1-31-73 3-8-73	W L (ot)	69 51 52 54	` '
1-16-74	W (Ot)	95 78	
1-30-74	W	77 67	
3-7-74	W	76 62	. ,
1-15-75	W	80 78	` '
1-29-75	W (ot)	101 91	` '

3-6-75 W (ot) 101 100 (g-ACC)

PP(	ON		N	TS
4.0.70			0.5	( 55)
1-2-76 1-14-76	L W	88 99	95 75	(g-BF)
1-14-76	W (ot)	88	85	(h) (a)
11-27-76	L (ot)	96	97	(g-BF)
1-13-77	W	77	75	(a)
1-26-77	L	66	67	(h)
1-15-78	W	71	69	(h)
1-26-78	L	62	71	(a)
3-2-78 12-1-78	L W	77 73	82 55	(g-ACC) (g-BF)
1-10-79	L	56	59	(a)
1-25-79	W	76	69	(h)
1-9-80	W	72	68	(h)
1-23-80	W	73	61	(a)
2-28-80 12-6-80	W L	75 71	62 82	(g-ACC)
1-22-81	W	74	60	(g-BF) (a)
2-11-81	L	68	84	(h)
3-6-81	W	58	57	(cc-ACC)
1-21-82	L	48	55	(h)
2-17-82	W	69	51	(a)
1-27-83 2-24-83	W	80 100	78 85	(a) (h)
1-14-84	W	70	62	(ii) (a)
1-25-84	W	100	63	(h)
12-15-84	W	79	73	(a)
2-20-85	W	69	59	(h)
3-8-85	W (ot)	72	61	(om-ACC)
1-11-86 2-8-86	W	89 91	65 62	(a)
1-22-87	W	79	53	(h) (a)
2-11-87	W	94	85	(h)
1-28-88	L	80	83	(a)
2-17-88	W	80	62	(h)
3-11-88	W	83	62	(g-ACC)
1-25-89 2-16-89	W	88 99	74 76	(a) (h)
1-22-90	W	73	61	(h)
2-11-90	W	72	67	(a)
1-23-91	W	91	81	(a)
2-13-91	W	85	70	(h)
1-16-92	W	90	79 70	(a)
2-8-92 3-13-92	W	80 80	78 65	(h) (c-ACC)
1-30-93	L	62	88	(a)
3-3-93	W	83	65	(h)
1-30-94	W	85	61	(h)
3-2-94	L	61	68	(a)
3-12-94 1-28-95	W (ot) W	86 62	84 61	(c-ACC) (a)
2-28-95	L	70	79	(a) (h)
3-12-95	L (ot)	80	82	(g-ACC)
1-27-96	W	65	59	(h)
2-27-96	L	60	84	(a)
1-4-97	L	57	81	(a)
2-19-97 3-8-97	W	74 86	60 73	(h) (g-ACC)
1-31-98	W	79	73	(a)
2-24-98	W	72	53	(h)
1-23-99	W	52	40	(a)
2-23-99	W (ot)	68	65	(h)
1-12-00	L	57 07	66	(a)
2-12-00 3-10-00	W L	87 52	64 58	(h) (c-ACC)
1-6-01	W	52 70	56 69	(b)
2-6-01	W	80	74	(a)
1-5-02	L	62	84	(h)
2-6-02	L	66	90	(a)
2-2-03	L	75	79 75	(h)
3-5-03	L (3ot)	60 11 <i>4</i>	75 119	(a) (b)

12-20-03 L (3ot) 114 119 (h)

2-7-04	W	79	73	(a)
1-15-05	L	82	95	(a)
2-19-06	W	83	72	(a)

UNC-Wake Forest Series Notes				
UNC at Smith Center: 15-4				
UNC at Lawrence Joel Veterans				
Memorial Coliseum: 9-8				
UNC at home: 68-18				
UNC on the road: 53-29				
UNC at neutral sites: 27-16				
Dean Smith vs. Wake Forest: 66-28				
Bill Guthridge vs. Wake Forest: 5-2				
Matt Doherty vs. Wake Forest: 2-4				
Roy Williams vs. Wake Forest: 2-2				
UNC By Decades:				
<b>10s</b> : 6-7	<b>60s:</b> 16-9			
<b>20s</b> : 14-2	<b>70s:</b> 18-10			
<b>30s:</b> 18-3	<b>80s</b> : 21-4			

UNC in Overtime: 4-4 UNC Biggest Win: 37 (100-63, 1983-84) UNC Biggest Loss: 26 (63-89, 1952-53; 62-88, 1992-93)

**90s**: 18-6

**00s:** 5-8

**UNC Most Points:** 115 (1965-66)

**40s**: 16-5

**50s**: 16-9

## WINTHROP

 Tar Heels
 Won 1
 Lost 0

 Date
 W-L
 NC
 WU
 site

 11-10-00
 W
 66
 61
 (h)



# ASSOCIATED PRESS WEEKLY POLLS

#### CAROLINA WEEK-BY-WEEK IN THE ASSOCIATED PRESS POLL

Year	Preseason	1	2	3	4	5	6	7	8	9	10	11	12	13	14	15	16	17	18	Poll Dates
1948-49	-Not Ranked-																			1/20-3/8
1949-50	-Not Ranked-																			1/5-3/7
1950-51	-Not Ranked-																			12/19-3/7
1951-52	-Not Ranked-																			12/11-3/4
1952-53		-	-	-	-	-	-	18	12	-	-	-	-	-						12/16-3/10
1953-54	-Not Ranked-																			12/8-3/23
1954-55	-Not Ranked-	•																		12/7-3/8
1955-56		-	16	6	4	5	9	9	8	9	12	10	9	8	15					12/6-3/6
1956-57		6	3	2	2	2	2	1	1	1	1	1	1	1	1					12/11-3/12
1957-58		1	1	4	4	3	6	8	7	7	11	16	9	13	13					12/10-3/11
1958-59		13	10	3	4	3	3	2	2	2	2	1	3	5	9					12/9-3/9
1959-60		-	-	19	16	12	12	17	13	19	-	16	-							12/22-3/8
1960-61		5	10	11	6	7	6	4	5	6	7	7	5	5						12/13-3/7
1961-62	-Not Ranked-	•																		12/19-3/13
1962-63	-	-	-	-	-	-	10	-	-	-	-	-	-	-	-	-				12/4-3/12
1963-64	-Not Ranked-	•																		12/10-3/10
1964-65	13	-	-	-	-	-	-	-	-	-	-	-	-	-	-					12/8-3/9
1965-66	-Not Ranked-																			12/7-3/8
1966-67		8	6	3	3	3	5	4	2	2	2	4	5	3	4					12/6-3/7
1967-68		5	7	4	5	3	3	3	3	3	3	3	3	3	5	4				12/5-3/12
1968-69		2	2	2	2	4	2	2	2	2	2	2	3	2	4					12/3-3/4
1969-70	7	5	7	4	4	4	7	9	9	7	10	13	19	-	-					12/9-3/10
1970-71		-	20	17	-	20	15	20	20	16	11	8	13	12		13				12/8-3/16
1971-72	2	3	4	4	4	3	3	3	3	4	3	3	5	3	3	2				12/7-3/14
1972-73		13	11	13	11	9	7	4	3	8	6	6	6	7	8	11				12/5-3/13
1973-74		5	5	4	4	4	5	5	4	4	4	4	6	4	6	8	10	12		12/4-3/27
1974-75	11	9	8	10	8	8	15	14	14	10	12	11	13	14	12	7	6	9	9	12/3-4/2
1975-76	5	4	4	4	3	3	6	7	5	4	4	3	3	4	4	5	8			12/2-3/16
1976-77		9	12	11	10	9	6	5	4	4	13	14	13	9	6	4	5			11/30-3/15
1977-78	1	2	2	5	3	2	2	2	5	3	6	7	11	8	10		16			11/29-3/13
1978-79	16	14	14	13	6	5	3	3	2	2	4	6	4	4	7	3	9			11/28-3/13
1979-80		8	8	8	6	6	15	9	13	11	11	11	8	10	15					12/4-3/4
1980-81	13	10	10	8	6	6	16	17	17	12	11	10	13	11	12	6				12/2-3/10
1981-82	1	1	1	1	1	1	1	1	1	2	2	2	2	2	1	1				12/1-3/9
1982-83	3	15	17	17	-	-	18	11	3	3	1	1	3	11	8	5	8			11/30-3/15
1983-84	1	2	1	1	1	1	1	1	1	1	1	1	1	1	1	1	1			11/29-3/13
1984-85	-	19	16	13	10	7	9	5	6	8	11	15	13	13	8	6	7			11/27-3/12
1985-86	2	1	1	1	1	1	1	1	1	1	1	1	1	1	3	4	8			11/26-3/11
1986-87		1	5	4	4	4	3	3	2	1	3	3	3	2	2	2				12/2-3/10
1987-88	3	1	5	4	4	4	4	2	2	3	8	6	5	9	6	9	7			12/1-3/15
1988-89	6	5	10	8	8	8	7	6	8	13	7	3	6	8	5	5	9	5		11/22-3/14
1989-90		12	17	-	-	24	-	-	-	-	25	-	-	-	-	-	-			11/27-3/13
1990-91		4	10	9	8	7	7	5	5	7	9	9	8	6	4	7	4			11/27-3/12
1991-92		6	5	5	9	8	8	8a	14	10	11	9	6	4	10	16	20	18		11/25-3/16
1992-93	7	8	7	5	5	5	5	6	5	3	3	6	6	3	3	1	1	4		11/23-3/15
1993-94		1	4	2	2	2	2	2	1	4	4	2	1	2	4	5	4	1		11/22-3/14
1994-95		2	2	1	1	1	1	1	4	3	3	2	1	2	3	2	4	4		11/21-3/13
1995-96	20	20	17	13	10	11	11	16	10	10	11	8	12	17		19	20	25		11/20-3/11
1996-97	8	7	14	14	11	12	11	11	13	22	19	19	20	16	12	8	5	4		11/19-3/10
1997-98	4	4	4	3	2	1	1	1	1	1	2	2	2	1	1		4	1		11/16-3/8
1998-99	11	10	9	3	7	7	7	9	11	9	10	10	12	12	14	14	15	13		11/15-3/8
1999-00	6	5	5	2	7	7	6	13	14	13	21	-	-	-	-	-	-	-	-	11/15-3/13
2000-01	6	7	7	6	14	15	15	14	13	9	6	5	4	1	1	2	4	6	6	11/13-3/12
2001-02	19	-	-	-	-	-	-	-	-	-	-	-	-	-	-	-	-	-	-	11/12-3/11
2002-03	-	-	12	22	23	22	-	-	-	-	-	-	-	-	-	-	-	-	-	11/25-3/17
2003-04	9	9	9	10	7	4	9	9	12	9	7	12	17	14	16	12	14	16	18	11/17-3/15
2004-05	4	11	9	8	5	4	4	3	3	6	3	2	2	4	2	2	2	2		11/22-3/15
2005-06	-	-	-	-	23	19	17	23	25	20	24	-	-	23	23	21	13	10		11/14-3/13



# History & Record Book ALL-TIME LETTERMEN

					4-Time NCAA Champs
	AAAA		Cox, John	1971	Sanford, N.C.
Name	Years Lettered	Hometown (if available)	Creticos, Soc	1944	Charleston, S.C.
Aitken, Stewart "Snooks"	1933-1935	Charlotte, N.C.	Crompton, Geff	1974, 1978	Burlington, N.C.
Alexander, Tom	1930-32	Raleigh, N.C.	Crotty, John	1958-60	Bayonne, N.J.
Allen, Bill	1945	Tulsa, Okla.	Cuneo, Frank	1940	5
Altemose, Bob	1943-44	Stroudsburg, Pa.	Cunningham, Billy	1963-65	Brooklyn, N.Y.
Alvarez, Manny	1945 1944-46	Clarksburg, W.Va.	Cunningham, Bob	1956-58	New York, N.Y.
Anderson, Don Andrews, Ezra	1914-46	Ottawa, III.	Curry, Ronald Cuthbertson, Reynolds	1999, 2001 1917-19	Hampton, Va.
Austin, John	1974-10	Charlotte, N.C.	Cumbertson, Reynolds	1917-19	
Austin, John	1971	Chanotte, N.C.		DDDD	
	BBBB		Dameron, Emerson	1930-31	Marion, N.C.
Barber, Howard	1925		Daugherty, Brad	1983-86	Black Mountain, N.C.
Barlow, Jeb	1981-82	Fuquay Varina, N.C.	Davis, Hubert	1989-92	Burke, Va.
Barnes, Octavus	1995	Wilson, N.C.	Davis, Larry	1993-94	Denmark, S.C.
Barrett, Jon	1971-72	St. Louis, Mo.	Davis, Robert	1914-16	
Beale, William	1933-34		Davis, Walter	1974-77	Pineville, N.C.
Bell, Mickey	1973-75	Goldsboro, N.C.	Daye, James	1985-86	Burlington, N.C.
Bennett, Benton	1949-50	Norwood, N.C.	Deasy, Howard	1949-52	The Bronx, N.Y.
Bennett, Bob	1964-66	Mt. Lebanon, Pa.	Dedmon, Lee	1969-71 1968-70	Baltimore, Md.
Bershak, Andy Bersticker, Brian	1936-38 1998-99, 2001-02	Virginia Beach, Va.	Delany, Jim Denny, Jeff	1987-90	South Orange, N.J. Rural Hall, N.C.
Black, Jimmy	1979-82	The Bronx, N.Y.	Devin, Billy	1924-25	Nurai Hall, N.C.
Blood, Ernest	1934-35	Burlington, Vt.	Dewell, John	1944	
Bohlander, Justin	2004	Winston-Salem, N.C.	Dillon, John "Hook"	1945-48	Savannah, Ga.
Boone, Adam	2001-02	Minneapolis, Minn.	Dilworth, Ben	1938-40	ouvannan, ou
Boone, Pete	1938	,	Dodderer, Bill	1924-26	Atlanta, Ga.
Bostick, Jim	1967	Atlanta, Ga.	Doherty, Matt	1981-84	East Meadow, N.J.
Bowers, Bruce	1962	Wellesley Hills, Mass.	Donnan, Dick	1944	
Bowman, Dave	1940	Palm Harbor, Fla.	Donohue, Hugh	1959-60, 1962	Yonkers, N.Y.
Box, Boyce	1944		Donohue, Jim	1960-62	Yonkers, N.Y.
Braddock, Jim	1980-83	Chattanooga, Tenn.	Doughton, Ged	1976-79	Winston-Salem, N.C.
Bradley, Dudley	1976-79	Edgewood, Md.	Dowd, William	1914, 1919	
Brandt, George	1932-33	Charlotte, N.C.	Duls, Ferdinand	1911	
Branson, Les	1939	Raleigh, N.C.			
Brennan, Pete	1956-58	Brooklyn, N.Y.	Farry Miles	EEEE	Ob an all lill N. O.
Brooker, Michael	1998-01 1963-65	Sandersville, Ga. Charlotte, N.C.	Earey, Mike Edwards, Ben	1970 1913-14	Chapel Hill, N.C.
Brown, Bill Brown, Joe	1965-65	Valdese, N.C.	Edwards, Jesse	1930-32	
Brown, Larry	1961-63	Long Beach, N.Y.	Eggleston, Don	1969-71	Charlotte, N.C.
Brown, Lou	1959-60	Jersey City, N.J.	Elston, Darrell	1972-74	Tipton, Ind.
Brown, William	1929-30	co.co, c.i,, i.i.c.	Elstun, Doug	1988	Overland Park, Kan.
Brownlee, John	1982-83	Fort Worth, Texas	Erwin, Roy	1912	
Brust, Chris	1979-82	Babylon, N.Y.	Erwin, Jesse	1920	Durham, N.C.
Buckley, Bruce	1974-77	Bladensburg, Md.	Everett, Charlie	2005	Charlotte, N.C.
Bucknall, Steve	1986-89	London, England	Everett, Jim	2000-01	Charlotte, N.C.
Budko, Pete	1978-81	Lutherville, Md.	Everett, Joe	2002	Charlotte, N.C.
Bunting, Bill	1967-69	New Bern, N.C.	Evtimov, Vasco	1997, 1999	Sofia, Bulgaria
Burgess, Jason	1992	Charlotte, N.C.	Exum, Cecil	1981-84	Dudley, N.C.
Burke, Dewey	2006	Philadelphia, Pa.		FFFF	
Burns, Charlie	1962-63	Wadesboro, N.C.	Ferraro, Hal	<b>FFFF</b> 1949-51	Arcadia, Kan.
	CCCC		Felton, Raymond	2003-05	Latta, S.C.
Calabria, Dante	1993-96	Beaver Falls, Pa.	Fitch, Jack	1944	Etna, Pa.
Callahan, Peppy	1962-63	Smithtown, N.Y.	Fletcher, Ralph	1966-68	Arlington, Va.
Campbell, Greg	1966	Bayonne, N.J.	Floyd, John	1911	
Capel, Jason	1999-02	Fayetteville, N.C.	Fogler, Eddie	1968-70	Flushing, N.Y.
Carmichael, Billy	1920-22	Durham, N.C.	Ford, Phil	1975-78	Rocky Mount, N.C.
Carmichael, Cartwright	1922-24	Durham, N.C.	Forte, Joseph	2000-01	Greenbelt, Md.
Carrington, George	1911-13		Foster, Brooks	2005	
Carson, Coy	1948-49	Asheville, N.C.	Fox, Rick	1988-91	Nassau, The Bahamas
Carter, Jippy Carter, Vince	1951, 1953 1996-98	Charlotte, N.C. Daytona Beach, Fla.	Frasor, Bobby Frederick, Brad	<b>2006</b> 1997-99	<b>Blue Island, III.</b> Lawrence, Kan.
Cathey, George	1928-29	Candler, N.C.	Freedman, Ellis	1943	Harrisburg, Pa.
Chadwick, Dave	1969-71	Orlando, Fla.	Frye, Jim	1966-68	Homewood, III.
Chamberlain, Bill	1970-72	New York, N.Y.	Fuller, Walter	1915	Homowood, iii.
Chambers, Bill B.	1973-76	Greensboro, N.C.	Taner, Transer		
Chambers, Bill L.	1970-72	Durham, N.C.		GGGG	
Chambers, Lenoir	1912-14		Galantai, Bill	1963-64	Brooklyn, N.Y.
Chandler, Stuart	1931-33		Garvin, Dick	1945	
Cherry, Scott	1990-93	Ballston Spa, N.Y.	Gauntlett, Tom	1965-67	Dallas, Pa.
Chilcutt, Pete	1988-91	Eutaw, Ala.	Gersten, Bobby	1940-42	Long Beach, N.Y.
Choate, Page	1930-31		Geth, Ed	1993, 1995-96	Norfolk, Va.
Clancy, Gene	1953		Ginyard, Marcus	2006	Alexandria, Va.
Clark, Buddy	1955	Louisville, Ky.	Gipple, Dale	1969-71	Burlington, N.C.
Clark, Franklin "Rusty"	1967-69	Fayetteville, N.C.	Glace, Ivan "Jack"	1933-35	Johnston De
Cleland, Thomas	1930-31 1924-26	Durham N.C	Glamack, George Glancy, Gene	1939-41 1953	Johnston, Pa.
Cobb, Jack Cole, Mervin	1924-26	Durham, N.C.	Goodwin, Frank	1955	Belleville, N.J. Belleville, N.J.
Colescott, Dave	1977-80	Marion, Ind.	Graham, Tom	1923	Delieville, N.J.
Coley, Woody	1975-77	Lumberton, N.C.	Grandin, Elliott	1916	
Conlon, Martin	1961	Edinborton, 14.0.	Grant, Damion	2003-05	Kingston, Jamaica
Cooke, Mike	1962-64	Mount Airy, N.C.	Green, Danny	2006	North Babylon, N.Y.
Copeland, Mike	2006	Winston-Salem, N.C.	Green, John	1930	Seattle, Wash.
Corson, Craig	1970-72	Contoocook, N.H.	Green, Winton	1922-23	•
Cota, Ed	1997-00	Brooklyn, N.Y.	Greene, Hilliard	1955-56	Zebulon, N.C.
		-			



# History & Record Book ALL-TIME LETTERMEN

4-Time NCAA Champs					
Greene, John	1989-90	Raleigh, N.C.	Likins, Paul	1952-55	Elkhart, Ind.
Gribble, Dickson	1966	Raleigh, N.C.	Lineberger, Henry	1924, 1926	•
Griffith, James	1919-20		Liipfert, Benjamin	1918-21	
Grimaldi, Vince	1951-53	Philadelphia, Pa.	Lobin, Ben	1955	
Grubar, Dick	1967-69	Schenectady, N.Y.	Long, Albert	1954	Durham, N.C.
Grubb, Foy	1937-38	Durham, N.C.	Long, Henry	1911-14	
			Long, Meb	1913-16	
	нннн		Long, Morris	1933-34	
Hackney, Bunn	1925-27	High Point, N.C.	Lotz, Danny	1957-59	Northport, N.Y.
Hackney, Rufus	1927-29		Lougee, Edgar	1943	
Hale, Steve	1983-86	Jenks, Okla.	Lutz, Loren	1976	Alamosa, Colo.
Hamilton, Jim	1947	Weir, Kansas	Lynch, George	1990-93	Roanoke, Va.
Hanby, Howard	1921		Lynch, Percy	1918-19	
Hanners, Dave	1974-76	Columbus, Ohio	Lynn, Clyde	1995-96	Greensboro, N.C.
Hansbrough, Tyler	2006	Poplar Bluff, Mo.			
Harper, Puny	1929-30			MMMM	
Harris, Kenny	1990-91	Petersburg, Va.	Madden, Kevin	1986, 1988-90	Staunton, Va.
Harris, William	1935		Maddie, Bud	1951, 1953-54	The Bronx, N.Y.
Harrison, Ray	1973-74	Greensboro, N.C.	Mahler, Carl	1922-23	
Harrison, William	1935		Makkonen, Timo	1981-84	Lahti, Finland
Harrison, William Jr.	1964	Durham, N.C.	Manuel, Jackie	2002-05	West Palm Beach, Fla.
Harry, Eric	1975-76	Durham, N.C.	Markham, William	1932	Greensboro, N.C.
Hartley, Dick	1943, 1947	High Point, N.C.	Markin, Walter	1945	Hartford City, Ind.
Harvel, William	1926		Marks, Don	1943	Chapel Hill, N.C.
Hassell, Pud	1964-65	Beaufort, N.C.	Marpet, Artie	1929-31	
Hassell, Ray	1964-66	Beaufort, N.C.	Martin, Warren	1982-83, 1985-86	_Axton, Va.
Haywood, Brendan	1998-01	Greensboro, N.C.	Mathes, Albert	1940	Tampa, Fla.
Hayworth, Jim	1946-47	High Point, N.C.	May, David	1988-89	Greensboro, N.C.
Hayworth, Lewis	1942-44	High Point, N.C.	May, Sean	2003-05	Bloomington, Ind.
Henderson, Willis	1955	Charlotte, N.C.	McAdoo, Robert	1972	Greensboro, N.C.
Henry, David	1932-33		McCabe, Gerry	1954-56	The Bronx, N.Y.
Hensley, Marty	1987, 1989-90	Marion, Ind.	McCachren, Dave	1932-34	Knoxville, Tenn.
Hines, Wilmer	1931-33	Unatterilla Md	McCachren, George	1943	Charlotte, N.C.
Hite, Ray	1972-74	Hyattsville, Md.	McCachren, Jim	1934-36	Balaigh N.C
Hoffman, Brad	1973-75	Columbus, Ohio	McCachren, William	1937, 1939	Raleigh, N.C.
Holland, Gehrmann	1957, 1959 2004-05	Beaufort, N.C. Roselle, N.J.	McCants, Rashad McComb, Ken	2003-05 1961	Asheville, N.C. White Plains, N.Y.
Holley, Jesse Holmes, Jonathan	2004-03	Bloomington, Ind.	McDonald, Monk	1921-24	Wille Flails, N. f.
Homewood, Roy	1913-15	Bioonington, ma.	McDonald, Sam	1923-26	
Hooker, C.J.	2004-05	Palmer, Alaska	McDuffie, Lewis	1917	
Howard, Jimmy	1939-41	Norfolk, Va.	McInnis, Jeff	1994-96	Charlotte, N.C.
Huband, Kim	1970-72	Wilmington, N.C.	McKinney, Bones	1946	Durham, N.C.
Hudock, Jim	1960-62	Tunkhannock, Pa.	McKnight, Roy	1911-12	Chapel Hill, N.C.
Hughes, Red	1946	Atlanta, Ga.	McLamb, Phillip	2002-04	Charlotte, N.C.
Hunter, Curtis	1983, 1985-87	Durham, N.C.	McNairy, Charlie	1995-97	Kinston, N.C.
Hutchinson, Joel	1930	244, 11.0.	McSweeney, Bryan	1962-64	Hewlett, N.Y.
Hyatt, Rodney	1987-88	Wadesboro, N.C.	Melendez, Orlando	1999-02	Juana Diaz, Puerto Rico
,		,	Meroney, David	1937	, , , , , , , , , , , , , , , , , , , ,
	JJJJ		Miller, Jonathan	2003-04	Burlington, N.C.
Jamison, Antawn	1996-98	Charlotte, N.C.	Miller, Larry	1966-68	Catasauqua, Pa.
Jamison, Roger	1972		Miller, Wes	2005-06	Charlotte, N.C.
Jenkins, Joe	1988	Elizabeth City, N.C.	Minor, William	1935	Charlotte, N.C.
Johnson, John	1916		Mirken, Mark	1965-67	Brooklyn, N.Y.
Johnson, Will	2000-03	Hickory, N.C.	Mitchell, Norman	1948-49	Bloomington, Ind.
Johnston, Donn	1971-73	Jamestown, N.Y.	Mock, Bernie	1944	Waynesville, N.C.
Jones, Bobby	1972-74	Charlotte, N.C.	Moe, Doug	1959-61	Brooklyn, N.Y.
Jones, Charles	1932		Moe, Donnie	1966-67	Brooklyn, N.Y.
Jones, Harry	1961-62	Charlotte, N.C.	Montross, Eric	1991-94	Indianapolis, Ind.
Jordan, Jim	1945-46	Chester, W. Va.	Moore, James	1931	Trenton, N.C.
Jordan, Michael	1982-84	Wilmington, N.C.	Moore, Jim	1966	Wilmington, N.C.
	17171717		Morris, Billy	1926-28	Dl N. O
Kanalas U	<b>KKKK</b>	Describ ANY	Morris, Cliff	1984-85	Durham, N.C.
Kappler, Hugo	1949-51	Brooklyn, N.Y.	Morris, Cliff Morris, John	1984-85 1919-21	
Karl, George	1949-51 1971-73	Penn Hills, Pa.	Morris, Cliff Morris, John Morrison, Brian	1984-85 1919-21 2001-02	Redmond, Wash.
Karl, George Katz, Art	1949-51 1971-73 1962-64	Penn Hills, Pa. Williston Park, N.Y.	Morris, Cliff Morris, John Morrison, Brian Morrison, Ian	1984-85 1919-21 2001-02 1965	
Karl, George Katz, Art Kaveny, Paul	1949-51 1971-73 1962-64 1935-36	Penn Hills, Pa. Williston Park, N.Y. Montclair, N.J.	Morris, Cliff Morris, John Morrison, Brian	1984-85 1919-21 2001-02	Redmond, Wash.
Karl, George Katz, Art Kaveny, Paul Kearns, Tommy	1949-51 1971-73 1962-64 1935-36 1956-58	Penn Hills, Pa. Williston Park, N.Y. Montclair, N.J. Bergenfield, N.J.	Morris, Cliff Morris, John Morrison, Brian Morrison, Ian	1984-85 1919-21 2001-02 1965 1936-38	Redmond, Wash.
Karl, George Katz, Art Kaveny, Paul Kearns, Tommy Kenny, Eric	1949-51 1971-73 1962-64 1935-36 1956-58 1979-81	Penn Hills, Pa. Williston Park, N.Y. Montclair, N.J. Bergenfield, N.J. Asheville, N.C.	Morris, Cliff Morris, John Morrison, Brian Morrison, Ian Mullis, Pete	1984-85 1919-21 2001-02 1965 1936-38	Redmond, Wash. St. Petersburg, Fla.
Karl, George Katz, Art Kaveny, Paul Kearns, Tommy Kenny, Eric Kepley, Dick	1949-51 1971-73 1962-64 1935-36 1956-58 1979-81 1958-59, 1961	Penn Hills, Pa. Williston Park, N.Y. Montclair, N.J. Bergenfield, N.J. Asheville, N.C. Roanoke, Va.	Morris, Cliff Morris, John Morrison, Brian Morrison, Ian Mullis, Pete	1984-85 1919-21 2001-02 1965 1936-38 NNNN 1943	Redmond, Wash.
Karl, George Katz, Art Kaveny, Paul Kearns, Tommy Kenny, Eric Kepley, Dick Kocornik, Dick	1949-51 1971-73 1962-64 1935-36 1956-58 1979-81 1958-59, 1961 1954	Penn Hills, Pa. Williston Park, N.Y. Montclair, N.J. Bergenfield, N.J. Asheville, N.C. Roanoke, Va. West Orange, N.J.	Morris, Cliff Morris, John Morrison, Brian Morrison, Ian Mullis, Pete  Nagy, Fritz Nathan, Mark	1984-85 1919-21 2001-02 1965 1936-38 NNNN 1943 1948	Redmond, Wash. St. Petersburg, Fla.
Karl, George Katz, Art Kaveny, Paul Kearns, Tommy Kenny, Eric Kepley, Dick Kocornik, Dick Kohler, Norm	1949-51 1971-73 1962-64 1935-36 1956-58 1979-81 1958-59, 1961 1954	Penn Hills, Pa. Williston Park, N.Y. Montclair, N.J. Bergenfield, N.J. Asheville, N.C. Roanoke, Va.	Morris, Cliff Morris, John Morrison, Brian Morrison, Ian Mullis, Pete  Nagy, Fritz Nathan, Mark Ndiaye, Makhtar	1984-85 1919-21 2001-02 1965 1936-38 NNNN 1943 1948 1997-98	Redmond, Wash. St. Petersburg, Fla.  Cuyahoga Falls, Ohio  Dakar, Senegal
Karl, George Katz, Art Kaveny, Paul Kearns, Tommy Kenny, Eric Kepley, Dick Kocornik, Dick Kohler, Norm Koonce, Donald	1949-51 1971-73 1962-64 1935-36 1956-58 1979-81 1958-59, 1961 1954 1947-48	Penn Hills, Pa. Williston Park, N.Y. Montclair, N.J. Bergenfield, N.J. Asheville, N.C. Roanoke, Va. West Orange, N.J. New York, N.Y.	Morris, Cliff Morris, John Morrison, Brian Morrison, Ian Mullis, Pete  Nagy, Fritz Nathan, Mark Ndiaye, Makhtar Neal, David	1984-85 1919-21 2001-02 1965 1936-38 NNNN 1943 1948 1997-98 1995-96	Redmond, Wash. St. Petersburg, Fla.  Cuyahoga Falls, Ohio  Dakar, Senegal Raleigh, N.C.
Karl, George Katz, Art Kaveny, Paul Kearns, Tommy Kenny, Eric Kepley, Dick Kocornik, Dick Kohler, Norm Koonce, Donald Krafcisin, Steve	1949-51 1971-73 1962-64 1935-36 1956-58 1979-81 1958-59, 1961 1954 1947-48 1924	Penn Hills, Pa. Williston Park, N.Y. Montclair, N.J. Bergenfield, N.J. Asheville, N.C. Roanoke, Va. West Orange, N.J. New York, N.Y. Chicago Ridge, Ill.	Morris, Cliff Morris, John Morrison, Brian Morrison, Ian Mullis, Pete  Nagy, Fritz Nathan, Mark Ndiaye, Makhtar Neal, David Nearman, Sherman "Nemo"	1984-85 1919-21 2001-02 1965 1936-38 NNNN 1943 1948 1997-98 1995-96 1947-50	Redmond, Wash. St. Petersburg, Fla.  Cuyahoga Falls, Ohio  Dakar, Senegal
Karl, George Katz, Art Kaveny, Paul Kearns, Tommy Kenny, Eric Kepley, Dick Kocornik, Dick Kohler, Norm Koonce, Donald Krafcisin, Steve Krause, Dieter	1949-51 1971-73 1962-64 1935-36 1956-58 1979-81 1958-59, 1961 1954 1947-48 1924 1977	Penn Hills, Pa. Williston Park, N.Y. Montclair, N.J. Bergenfield, N.J. Asheville, N.C. Roanoke, Va. West Orange, N.J. New York, N.Y. Chicago Ridge, Ill. Norfolk, Va.	Morris, Cliff Morris, John Morrison, Brian Mullis, Pete  Nagy, Fritz Nathan, Mark Ndiaye, Makhtar Neal, David Nearman, Sherman "Nemo" Neiman, Abe	1984-85 1919-21 2001-02 1965 1936-38 NNNN 1943 1948 1997-98 1995-96 1947-50 1922	Redmond, Wash. St. Petersburg, Fla.  Cuyahoga Falls, Ohio  Dakar, Senegal Raleigh, N.C. Charleston, W.Va.
Karl, George Katz, Art Kaveny, Paul Kearns, Tommy Kenny, Eric Kepley, Dick Kocornik, Dick Kohler, Norm Koonce, Donald Krafcisin, Steve Krause, Dieter Kuester, John	1949-51 1971-73 1962-64 1935-36 1956-58 1979-81 1958-59, 1961 1954 1947-48 1924 1977 1961-63 1974-77	Penn Hills, Pa. Williston Park, N.Y. Montclair, N.J. Bergenfield, N.J. Asheville, N.C. Roanoke, Va. West Orange, N.J. New York, N.Y. Chicago Ridge, Ill. Norfolk, Va. Richmond, Va.	Morris, Cliff Morris, John Morrison, Brian Morrison, Ian Mullis, Pete  Nagy, Fritz Nathan, Mark Ndiaye, Makhtar Neal, David Nearman, Sherman "Nemo" Neiman, Abe Neiman, David	1984-85 1919-21 2001-02 1965 1936-38 NNNN 1943 1948 1997-98 1995-96 1947-50 1922 1930	Redmond, Wash. St. Petersburg, Fla.  Cuyahoga Falls, Ohio  Dakar, Senegal Raleigh, N.C.
Karl, George Katz, Art Kaveny, Paul Kearns, Tommy Kenny, Eric Kepley, Dick Kocornik, Dick Kohler, Norm Koonce, Donald Krafcisin, Steve Krause, Dieter	1949-51 1971-73 1962-64 1935-36 1956-58 1979-81 1958-59, 1961 1954 1947-48 1924 1977	Penn Hills, Pa. Williston Park, N.Y. Montclair, N.J. Bergenfield, N.J. Asheville, N.C. Roanoke, Va. West Orange, N.J. New York, N.Y. Chicago Ridge, Ill. Norfolk, Va.	Morris, Cliff Morris, John Morrison, Brian Morrison, Ian Mullis, Pete  Nagy, Fritz Nathan, Mark Ndiaye, Makhtar Neal, David Nearman, Sherman "Nemo" Neiman, Abe Neiman, David Nelson, Melvin	1984-85 1919-21 2001-02 1965 1936-38 NNNN 1943 1948 1997-98 1995-96 1947-50 1922 1930 1934-36	Redmond, Wash. St. Petersburg, Fla.  Cuyahoga Falls, Ohio  Dakar, Senegal Raleigh, N.C. Charleston, W.Va.  Hallandale, Fa.
Karl, George Katz, Art Kaveny, Paul Kearns, Tommy Kenny, Eric Kepley, Dick Kocornik, Dick Kohler, Norm Koonce, Donald Krafcisin, Steve Krause, Dieter Kuester, John	1949-51 1971-73 1962-64 1935-36 1956-58 1979-81 1958-59, 1961 1954 1947-48 1924 1977 1961-63 1974-77	Penn Hills, Pa. Williston Park, N.Y. Montclair, N.J. Bergenfield, N.J. Asheville, N.C. Roanoke, Va. West Orange, N.J. New York, N.Y. Chicago Ridge, Ill. Norfolk, Va. Richmond, Va.	Morris, Cliff Morris, John Morrison, Brian Morrison, Ian Mullis, Pete  Nagy, Fritz Nathan, Mark Ndiaye, Makhtar Neal, David Nearman, Sherman "Nemo" Neiman, Abe Neiman, David	1984-85 1919-21 2001-02 1965 1936-38 NNNN 1943 1948 1997-98 1995-96 1947-50 1922 1930	Redmond, Wash. St. Petersburg, Fla.  Cuyahoga Falls, Ohio  Dakar, Senegal Raleigh, N.C. Charleston, W.Va.
Karl, George Katz, Art Kaveny, Paul Kearns, Tommy Kenny, Eric Kepley, Dick Kocornik, Dick Kohler, Norm Koonce, Donald Krafcisin, Steve Krause, Dieter Kuester, John	1949-51 1971-73 1962-64 1935-36 1956-58 1979-81 1958-59, 1961 1954 1947-48 1924 1977 1961-63 1974-77	Penn Hills, Pa. Williston Park, N.Y. Montclair, N.J. Bergenfield, N.J. Asheville, N.C. Roanoke, Va. West Orange, N.J. New York, N.Y. Chicago Ridge, Ill. Norfolk, Va. Richmond, Va.	Morris, Cliff Morris, John Morrison, Brian Morrison, Ian Mullis, Pete  Nagy, Fritz Nathan, Mark Ndiaye, Makhtar Neal, David Nearman, Sherman "Nemo" Neiman, Abe Neiman, David Nelson, Melvin Newby, Terrence	1984-85 1919-21 2001-02 1965 1936-38 NNNN 1943 1948 1997-98 1995-96 1947-50 1922 1930 1934-36 1997-00	Redmond, Wash. St. Petersburg, Fla.  Cuyahoga Falls, Ohio  Dakar, Senegal Raleigh, N.C. Charleston, W.Va.  Hallandale, Fa.
Karl, George Katz, Art Kaveny, Paul Kearns, Tommy Kenny, Eric Kepley, Dick Kocornik, Dick Kohler, Norm Koonce, Donald Krafcisin, Steve Krause, Dieter Kuester, John Kupchak, Mitch	1949-51 1971-73 1962-64 1935-36 1956-58 1979-81 1958-59, 1961 1954 1947-48 1924 1977 1961-63 1974-77 1973-76	Penn Hills, Pa. Williston Park, N.Y. Montclair, N.J. Bergenfield, N.J. Asheville, N.C. Roanoke, Va. West Orange, N.J. New York, N.Y. Chicago Ridge, Ill. Norfolk, Va. Richmond, Va. Brentwood, N.Y.	Morris, Cliff Morris, John Morrison, Brian Morrison, Ian Mullis, Pete  Nagy, Fritz Nathan, Mark Ndiaye, Makhtar Neal, David Nearman, Sherman "Nemo" Neiman, Abe Neiman, David Nelson, Melvin Newby, Terrence Newcombe, Arthur	1984-85 1919-21 2001-02 1965 1936-38 NNNN 1943 1948 1997-98 1995-96 1947-50 1922 1930 1934-36 1997-00 1926	Redmond, Wash. St. Petersburg, Fla.  Cuyahoga Falls, Ohio  Dakar, Senegal Raleigh, N.C. Charleston, W.Va.  Hallandale, Fa. Siler City, N.C.
Karl, George Katz, Art Kaveny, Paul Kearns, Tommy Kenny, Eric Kepley, Dick Kocornik, Dick Kohler, Norm Koonce, Donald Krafcisin, Steve Krause, Dieter Kuester, John Kupchak, Mitch	1949-51 1971-73 1962-64 1935-36 1956-58 1979-81 1958-59, 1961 1954 1947-48 1924 1977 1961-63 1974-77 1973-76	Penn Hills, Pa. Williston Park, N.Y. Montclair, N.J. Bergenfield, N.J. Asheville, N.C. Roanoke, Va. West Orange, N.J. New York, N.Y. Chicago Ridge, Ill. Norfolk, Va. Richmond, Va. Brentwood, N.Y. Westminster, Md.	Morris, Cliff Morris, John Morrison, Brian Morrison, Ian Mullis, Pete  Nagy, Fritz Nathan, Mark Ndiaye, Makhtar Neal, David Nearman, Sherman "Nemo" Neiman, Abe Neiman, David Nelson, Melvin Newby, Terrence Newcombe, Arthur Noel, David	1984-85 1919-21 2001-02 1965 1936-38 NNNN 1943 1948 1997-98 1995-96 1947-50 1922 1930 1934-36 1997-00 1926 2003-06	Redmond, Wash. St. Petersburg, Fla.  Cuyahoga Falls, Ohio  Dakar, Senegal Raleigh, N.C. Charleston, W.Va.  Hallandale, Fa.  Siler City, N.C.  Durham, N.C.
Karl, George Katz, Art Kaveny, Paul Kearns, Tommy Kenny, Eric Kepley, Dick Kocornik, Dick Kochler, Norm Koonce, Donald Krafcisin, Steve Krause, Dieter Kuester, John Kupchak, Mitch	1949-51 1971-73 1962-64 1935-36 1956-58 1979-81 1958-59, 1961 1954 1947-48 1924 1977 1961-63 1974-77 1973-76	Penn Hills, Pa. Williston Park, N.Y. Montclair, N.J. Bergenfield, N.J. Asheville, N.C. Roanoke, Va. West Orange, N.J. New York, N.Y. Chicago Ridge, Ill. Norfolk, Va. Richmond, Va. Brentwood, N.Y.  Westminster, Md. Detroit, Mich.	Morris, Cliff Morris, John Morrison, Brian Morrison, Ian Mullis, Pete  Nagy, Fritz Nathan, Mark Ndiaye, Makhtar Neal, David Nearman, Sherman "Nemo" Neiman, Abe Neiman, David Nelson, Melvin Newby, Terrence Newcombe, Arthur Noel, David Norfolk, Ira	1984-85 1919-21 2001-02 1965 1936-38  NNNN  1943 1948 1997-98 1995-96 1947-50 1922 1930 1934-36 1997-00 1926 2003-06 1945	Redmond, Wash. St. Petersburg, Fla.  Cuyahoga Falls, Ohio  Dakar, Senegal Raleigh, N.C. Charleston, W.Va.  Hallandale, Fa. Siler City, N.C.  Durham, N.C. Baltimore, Md.
Karl, George Katz, Art Kaveny, Paul Kearns, Tommy Kenny, Eric Kepley, Dick Kocornik, Dick Kohler, Norm Koonce, Donald Krafcisin, Steve Krause, Dieter Kuester, John Kupchak, Mitch	1949-51 1971-73 1962-64 1935-36 1956-58 1979-81 1958-59, 1961 1954 1947-48 1924 1977 1961-63 1974-77 1973-76  LLLL 2000 1974-77 1994-95	Penn Hills, Pa. Williston Park, N.Y. Montclair, N.J. Bergenfield, N.J. Asheville, N.C. Roanoke, Va. West Orange, N.J. New York, N.Y. Chicago Ridge, Ill. Norfolk, Va. Richmond, Va. Brentwood, N.Y.  Westminster, Md. Detroit, Mich. Greensboro, N.C.	Morris, Cliff Morris, John Morrison, Brian Morrison, Ian Mullis, Pete  Nagy, Fritz Nathan, Mark Ndiaye, Makhtar Neal, David Nearman, Sherman "Nemo" Neiman, Abe Neiman, David Nelson, Melvin Newby, Terrence Newcombe, Arthur Noel, David Norfolk, Ira Norwood, Michael	1984-85 1919-21 2001-02 1965 1936-38  NNNN  1943 1948 1997-98 1995-96 1947-50 1922 1930 1934-36 1997-00 1926 2003-06 1945 1986-87	Redmond, Wash. St. Petersburg, Fla.  Cuyahoga Falls, Ohio  Dakar, Senegal Raleigh, N.C. Charleston, W.Va.  Hallandale, Fa. Siler City, N.C.  Durham, N.C. Baltimore, Md. Henderson, N.C.
Karl, George Katz, Art Kaveny, Paul Kearns, Tommy Kenny, Eric Kepley, Dick Kocornik, Dick Kohler, Norm Koonce, Donald Krafcisin, Steve Krause, Dieter Kuester, John Kupchak, Mitch  Laczkowski, Matt LaGarde, Tommy Landry, Pearce Lang, Kris	1949-51 1971-73 1962-64 1935-36 1956-58 1979-81 1958-59, 1961 1954 1947-48 1924 1977 1961-63 1974-77 1973-76  LLLL 2000 1974-77 1994-95 1999-02	Penn Hills, Pa. Williston Park, N.Y. Montclair, N.J. Bergenfield, N.J. Asheville, N.C. Roanoke, Va. West Orange, N.J. New York, N.Y. Chicago Ridge, Ill. Norfolk, Va. Richmond, Va. Brentwood, N.Y.  Westminster, Md. Detroit, Mich. Greensboro, N.C. Gastonia, N.C.	Morris, Cliff Morris, John Morrison, Brian Morrison, Ian Mullis, Pete  Nagy, Fritz Nathan, Mark Ndiaye, Makhtar Neal, David Nearman, Sherman "Nemo" Neiman, Abe Neiman, David Nelson, Melvin Newby, Terrence Newcombe, Arthur Noel, David Norfolk, Ira Norwood, Michael	1984-85 1919-21 2001-02 1965 1936-38  NNNN  1943 1948 1997-98 1995-96 1947-50 1922 1930 1934-36 1997-00 1926 2003-06 1945 1986-87	Redmond, Wash. St. Petersburg, Fla.  Cuyahoga Falls, Ohio  Dakar, Senegal Raleigh, N.C. Charleston, W.Va.  Hallandale, Fa. Siler City, N.C.  Durham, N.C. Baltimore, Md. Henderson, N.C. Rahway, N.J.
Karl, George Katz, Art Kaveny, Paul Kearns, Tommy Kenny, Eric Kepley, Dick Kocornik, Dick Kohler, Norm Koonce, Donald Krafcisin, Steve Krause, Dieter Kuester, John Kupchak, Mitch  Laczkowski, Matt LaGarde, Tommy Landry, Pearce Lang, Kris Larese, York Lebo, Jeff Lewis, Bob	1949-51 1971-73 1962-64 1935-36 1956-58 1979-81 1958-59, 1961 1954 1947-48 1924 1977 1961-63 1974-77 1973-76  **LLLL**  2000 1974-77 1994-95 1999-02 1959-61 1986-89 1965-67	Penn Hills, Pa. Williston Park, N.Y. Montclair, N.J. Bergenfield, N.J. Asheville, N.C. Roanoke, Va. West Orange, N.J. New York, N.Y. Chicago Ridge, Ill. Norfolk, Va. Richmond, Va. Brentwood, N.Y.  Westminster, Md. Detroit, Mich. Greensboro, N.C. Gastonia, N.C. New York, N.Y.	Morris, Cliff Morris, John Morrison, Brian Morrison, Ian Mullis, Pete  Nagy, Fritz Nathan, Mark Ndiaye, Makhtar Neal, David Nearman, Sherman "Nemo" Neiman, Abe Neiman, David Nelson, Melvin Newby, Terrence Newcombe, Arthur Noel, David Norfolk, Ira Norwood, Michael	1984-85 1919-21 2001-02 1965 1936-38  NNNN  1943 1948 1997-98 1995-96 1947-50 1922 1930 1934-36 1997-00 1926 2003-06 1945 1986-87 1948-49  ••••• ••••• •••• 1972-74	Redmond, Wash. St. Petersburg, Fla.  Cuyahoga Falls, Ohio  Dakar, Senegal Raleigh, N.C. Charleston, W.Va.  Hallandale, Fa. Siler City, N.C.  Durham, N.C. Baltimore, Md. Henderson, N.C. Rahway, N.J.
Karl, George Katz, Art Kaveny, Paul Kearns, Tommy Kenny, Eric Kepley, Dick Kocornik, Dick Kochler, Norm Koonce, Donald Krafcisin, Steve Krause, Dieter Kuester, John Kupchak, Mitch  Laczkowski, Matt LaGarde, Tommy Landry, Pearce Lang, Kris Larese, York Lebo, Jeff	1949-51 1971-73 1962-64 1935-36 1956-58 1979-81 1958-59, 1961 1954 1947-48 1924 1977 1961-63 1974-77 1973-76  LLLL 2000 1974-77 1994-95 1999-02 1959-61 1986-89	Penn Hills, Pa. Williston Park, N.Y. Montclair, N.J. Bergenfield, N.J. Asheville, N.C. Roanoke, Va. West Orange, N.J. New York, N.Y. Chicago Ridge, Ill. Norfolk, Va. Richmond, Va. Brentwood, N.Y.  Westminster, Md. Detroit, Mich. Greensboro, N.C. Gastonia, N.C. New York, N.Y. Carlisle, Pa.	Morris, Cliff Morris, John Morrison, Brian Morrison, Ian Mullis, Pete  Nagy, Fritz Nathan, Mark Ndiaye, Makhtar Neal, David Nearman, Sherman "Nemo" Neiman, Abe Neiman, David Nelson, Melvin Newby, Terrence Newcombe, Arthur Noel, David Norfolk, Ira Norwood, Michael Nyimicz, Dan	1984-85 1919-21 2001-02 1965 1936-38  NNNN  1943 1948 1997-98 1995-96 1947-50 1922 1930 1934-36 1997-00 1926 2003-06 1945 1986-87 1948-49	Redmond, Wash. St. Petersburg, Fla.  Cuyahoga Falls, Ohio  Dakar, Senegal Raleigh, N.C. Charleston, W.Va.  Hallandale, Fa. Siler City, N.C.  Durham, N.C. Baltimore, Md. Henderson, N.C. Rahway, N.J.



# History & Record Book ALL-TIME LETTERMEN



					4-Time NCAA Champs
Okulaja, Ademola	1996-99	Berlin, Germany	Strong, George	1913	<del>-</del>
Owens, Max	1998-01	Macon, Ga.	Suggs, Reid	1941-42	Thomasville, N.C.
	DDDD		Sullivan, Pat	1991-93, 1995	Bogota, N.J.
Daine Coorne	PPPP	Wanneywood Do	Sullivan, Ryan	1996-97	Bogota, N.J.
Paine, George Patterson, Richard	1941-42 1950-51	Wynnewood, Pa. Pilot Mountain, N.C.	Sutton, Ed Swartzberg, Fred	1955 1948	Cullowhee, N.C. High Point, N.C.
Paxton, Bob	1945-48	Spokane, Wash.	Swartzberg, ried	1340	riigii Foint, N.C.
Pepper, Mike	1978-81	Vienna, Va.		TTTT	
Peppers, Julius	2000-01	Bailey, N.C.	Tandy, George	1914, 1916	
Perkins, Sam	1981-84	Latham, N.Y.	Taylor, Cooper	1952, 1954	Raleigh, N.C.
Perry, Henry	1917-18	244.4,	Tennent, Charles	1914-15	rtaioigii, rtioi
Perry, Sidney	1922		Tennent, George	1916-18	
Pessar, Hank	1940-41	New York, N.Y.	Terrell, Simon	1950	Warrenton, N.C.
Peterson, Buzz	1982-85	Asheville, N.C.	Terry, Reyshawn	2004-06	Winston-Salem, N.C.
Phelps, Derrick	1991-94	Pleasantville, N.Y.	Thomas, Quentin	2005-06	Oakland, Calif.
Phillips, Bob	1951-53	Chapel Hill, N.C.	Thompson, Clive	1945	Washington, D.C.
Poole, Jimmy	1923-25	Onaper riii, 14.0.	Thorne, Charlie	1949-51	Camp Hill, Pa.
Poole, Grey	1958-60	Raleigh, N.C.	Thorne, Taylor	1946-48	Rocky Mount, N.C.
Popson, David	1984-87	Ashley, Pa.	Tillett, William	1911-13	rtooky would, rt.o.
Poteet, Yogi	1960-61, 1963	Hendersonville, N.C.	Tsantes, John	1949-50	Wilmington, N.C.
Potts, Ramsay	1936-37	Washington, D.C.	Turk, Irving	1950	Rocky Mount, N.C.
Previs, Steve	1970-72	Bethel Park, Pa.	Tuttle, Gerald	1967-69	London, Ky.
Price, Damien	2002-04	Greensboro, N.C.	Tuttle, Richard	1969-71	London, Ky.
Price, James	1927-29	Greensboro, 14.0.	Tyndall, Webb	1996-97	Kinston, N.C.
Purser, Carr	1927-28		Tyridali, Webb	1000 01	ranston, re.o.
Purser, John	1922-23, 1925	Lumberton, N.C.		VVVV	
i disci, doili	1322 20, 1320	Eumberton, N.O.	Valentine, Keith	1976	Richmond, Va.
	QQQQ		Vanstory, William	1927-28	raoimona, va.
Quigg, Joe	1956-57	Brooklyn, N.Y.	Vayda, Jerry	1953-56	Bayonnne, N.J.
gaigg, 000	1000 07	Brooklyn, W. I.	Vinroot. Richard	1962	Charlotte, N.C.
	RRRR		Virgil, John	1977-80	Elm City, N.C.
Radovich, Tony	1953-57	Hoboken, N.J.	Virgii, John	1377-00	Lim Oity, N.O.
Ranson, Lucius	1913	Hoboken, N.J.		wwww	
Redding, Frank	1952	Asheboro, N.C.	Waddell, Charles	1973-74	Southern Pines, N.C.
Redmon, Herman	1913	7.5110,0010, 14.0.	Wakeley, William	1911	Codificiti i ilico, iv.o.
Reese, Brian	1991-94	The Bronx, N.Y.	Wallace, Jack	1951-53	Elkins, W.Va.
Reid, J.R.	1987-89	Virginia Beach, Va.	Wallace, Rasheed	1994-95	Philadelphia, Pa.
Respess, Ray	1963-65	Pantego, N.C.	Walsh, Donnie	1960-62	Riverdale, N.Y.
Rice, King	1988-91	Binghamton, N.Y.	Washington, Donald	1973	Washington, D.C.
Ritch, Marvin	1911	Dingriamton, N.T.	Watson, Bill	1939	vvasimigton, b.o.
Roberson, Foy	1939-40		Weathers, Virgil	1932-34	Shelby, N.C.
Robinson, Lynwood	1982	Mt. Olive, N.C.	Webb, Ricky	1968-69	Greenville, N.C.
Robinson, Will	2006	Chapel Hill, N.C.	Webster, Bernie	1935-36	Greensboro, N.C.
Rodl, Henrik	1990-93	Heusenstamm, Germany	Wells, Darius	1950-51	Roseboro, N.C.
Roper, Gary	1985	Andrews, N.C.	Wenstrom, Matt	1990-93	Katy, Texas
Rose, Bob	1940-42	Smithfield, N.C.	White, Jim	1943, 1946-47	Kannapolis, N.C.
Rosemond, Ken	1956-57	Hillsborough, N.C.	White, Kenny	2000	Chatanooga, Tenn.
Rosenbluth, Lennie	1955-57	The Bronx, N.Y.	White, William	1949-51	Brooklyn, N.Y.
Rourk, William	1920	THE BIOLIX, N. I.	Whitehead, Gra	1968	Scotland Neck, N.C.
Rozier, Clifford	1991	Bradenton, Fla.	Wiel, Randy	1976-79	Curação, N.A.
Ruth, Earl	1936-38	Salisbury, N.C.	Wiley, John	1930	Odracao, N.A.
Ryan, Fred	1949	Trenton, N.J.	Wilkins, Thomas	2006	Cary, N.C.
rtyan, r red	1343	Trenton, N.J.	Williams, Donald	1992-95	Garner, N.C.
	SSSS		Williams, Jawad	2002-05	Cleveland. Ohio
Salvadori, Kevin	1991-94	Pittsburgh, Pa.	Williams, Marvin	2005	Bremerton, Wash.
Salz, Harvey	1958-60	Brooklyn, N.Y.	Williams, Scott Christopher	1987-90	Hacienda Heights, Calif.
Sanders, Byron	2003-06	Gulfport, Miss.	Williams, Scott Carmichael	1998-99	Lawrence, Kan.
Satterfield, Henry	1928-29	Chattanooga, Tenn.	Williams, Shammond	1995-98	Greenville, S.C.
Scholbe, Roger	1946-48	Milwaukee, Wisc.	Wilson, Don	1942	Northbrook, III.
Schwartz, Ernie	1951-53	Philadelphia. Pa.	Winstead, Skippy	1953-54	Roxboro, N.C.
Scott, Charles	1968-70	New York, N.Y.	Willstead, Skippy Wolf, Jeff	1977-80	Kohler, Wisc.
Scott, Melvin	2002-05	Baltimore, Md.	Wolf, Joe	1984-87	Kohler, Wisc.
Scruggs, Boyce	1916	Daitilliole, Mu.	Wood, Al	1978-81	Gray, Ga.
Searcy, Roy	1956-58	Draper, N.C.	Wood, Surry	2006	Raleigh, N.C.
Severin, Paul	1939-41	Tarentum, Pa.	Woodall, Junius	1921	Raieigii, 14.0.
Shaffer, Charlie	1962-64	Chapel Hill, N.C.	Worley, Dick	1938-39	
Shaffer, Dean	1981-82	Durham, N.C.	Worthy, James	1980-82	Gastonia, N.C.
Shaffer, Lee	1958-60	Pittsburgh, Pa.	Wright, Henry	1937	Andrews, S.C.
Shaver, Tony	1974	High Point, N.C.	Wright, Robert	1913	7 tildicw3, 0.0.
Shepard, Carlyle	1917, 1920-21	riigir r oint, rv.o.	Wuycik, Dennis	1970-72	Ambridge, Pa.
Shytle, Ed	1941-42	Hendersonville, N.C.	vvayon, bening	1010 12	Ambriage, i a.
Sides, Robert	1927	Hendersonville, N.C.		YYYY	
Smith, James	1974	Lantana, Fla.	Yokley, John	1964-66	Mount Airy, N.C.
Smith, Julian	1941-42	Farmville, N.C.	Yonakor, Rich	1977-80	Euclid, Ohio
Smith, Junius	1911-13	i annivine, iv.o.	Young, Bob	1955-57	New York, N.Y.
Smith, Kenny	1984-87	Queens, N.Y.	Toding, Dob	1000-01	New IOIK, IN. I.
Smith, Larry	1992	Smithfield, N.C.		ZZZZ	
Smith, Mike	1966	Indianapolis, Ind.	Zaliagiris, Tom	1975-78	Livonia, Mich.
Smith, Ranzino			Zwikker, Serge	1975-76	Maassluis, The Netherlands
				1004-01	iviaassiuis, THE NEUTERIANUS
	1985-88	Chapel Hill, N.C.			
Smith, Winslow	1985-88 1931	Спарет піії, іч.с.			
Smith, Winslow Smithwick, Jim	1985-88 1931 1965-66	•	Current team members in bo		
Smith, Winslow Smithwick, Jim Stackhouse, Jerry	1985-88 1931 1965-66 1994-95	Kinston, N.C.			
Smith, Winslow Smithwick, Jim Stackhouse, Jerry Stahl, Ed	1985-88 1931 1965-66 1994-95 1973-75	Kinston, N.C. Columbus, Ohio			
Smith, Winslow Smithwick, Jim Stackhouse, Jerry Stahl, Ed Stanley, Ray	1985-88 1931 1965-66 1994-95 1973-75 1958-60	Kinston, N.C. Columbus, Ohio Brookyn, N.Y.			
Smith, Winslow Smithwick, Jim Stackhouse, Jerry Stahl, Ed	1985-88 1931 1965-66 1994-95 1973-75	Kinston, N.C. Columbus, Ohio			



# STATS FOR 1,000-POINT SCORERS

Year	Name	G	FG	FGA	РСТ	3PT	3РД	PCT	FT	FΤΔ	РСТ	OR	TR	ΔVG	AST	то	PF	STL	BI K	PTS	AVG
74-78	Ford, Phil	123	865	1640	52.7	0	0	0.0	560	693	80.8	0	261	2.1	753	0	228	163	5	2290	18.6
80-84	Perkins, Sam	135	786	1364	57.6	12	28	42.9	561	705	79.6	0	1167		160	185	350	125	245	2145	15.9
54-57	Rosenbluth, Lennie	76	721	1571	45.9	0	0	0.0	603	815	74.0	0	790	10.4		0	210	0	0	2045	26.9
77-81	Wood, Al	126	825	1474	56.0	0	0	0.0	365	478	76.4	0	624	5.0	171	0	328	126	64	2015	16.0
67-70	Scott, Charles	91	805	1678	48.0	0	0	0.0	397	547		0		7.1	193	0	217	0	0	2007	22.1
65-68	Miller, Larry	91	765	1498	51.1	0	0	0.0	452	661	68.4	0	834	9.2	0	0	224	0	0	1982	21.8
95-98	Jamison, Antawn	104	787	1364	57.7	8	27	29.6		635	61.7	376	1027		93	183	256	93	85	1974	19.0
82-86	Daugherty, Brad	135	760	1226	62.0	0	1	0.0	392	560	70.0	0	1003		214	295	402	92	146	1912	14.2
73-77	Davis, Walter	119	754	1420	53.1	0	0	0.0	355	459	77.3	0	670	5.6	409	0	247	149	38	1863	15.7
64-67	Lewis, Bob	83	662	1352	49.0	0	0	0.0	512	660	77.6	0	510	6.1	0	0	194	0	0	1836	22.1
81-84	Jordan, Michael	101	720	1333	54.0	34	76	44.7	314	420	74.8	0	509	5.0	181	200	271	169	71	1788	17.7
76-80	O'Koren, Mike	117	643	1124	57.2	0	0	0.0	479	660	72.6	0	815	7.0	348	0	327	183	37	1765	15.1
89-93	Lynch, George	140	711	1369	51.9	11	32	34.4	314	482	65.1	431	1097	7.8	233	318	386	241	60	1747	12.5
02-05	McCants, Rashad	98	614	1263	48.6	221	553	41.5	272	377	72.1	147	397	4.1	204	221	237	145	61	1721	17.6
62-65	Cunningham, Billy	69	656	1387	47.3	0	0	0.0	397	633	62.7	0	1062	15.4	0	0	262	0	0	1709	24.8
87-91	Fox, Rick	140	633	1221	51.8	153	394	38.8	284	375	75.7	0	594	4.2	323	339	405	197	44	1703	12.2
83-87	Smith, Kenny	127	628	1226	51.2	87	213	40.8	293	356	82.3	0	283	2.2	768	373	185	195	6	1636	12.9
90-94	Montross, Eric	139	626	1070	58.5	0	0	0.0	375	601	62.4	381	941	6.8	86	211	408	63	169	1627	11.7
01-05	Williams, Jawad	128	591	1214	48.7	124	355	34.9	320	442	72.4	231	615	4.8	192	288	225	90	86	1626	12.7
88-92	Davis, Hubert	137	557	1118	49.8	197	453	43.5	304	371	81.9	98	248	1.8	179	135	129	108	23	1615	11.8
72-76	Kupchak, Mitch	119	651	1110	58.6	0	0	0.0	309	465	66.5	0	1006	8.5	160	0	214	15	32	1611	13.5
85-89	Lebo, Jeff	133	524	1095	47.9	211	493	42.8	308	367	83.9	0	327	2.5	580	263	284	159	7	1567	11.8
86-89	Reid, J.R.	96	584	972	60.1	0	0	0.0	384	575	66.8	0	731	7.6	159	292	304	109	86	1552	16.2
86-90	Williams, Scott	138	595	1080	55.1	4	17	23.5	314	496	63.3	0	861	6.2	124	266	443	140	161	1508	10.9
91-95	Williams, Donald	126	516	1192	43.3	221	572	38.6	239	321	74.5	62	252	2.0	202	132	130	93	6	1492	11.8
69-72	Wuycik, Dennis	87	519	880	59.0	0	0	0.0	431	517	83.4	0	556	6.4	193	0	266	0	0	1469	16.9
98-02	Capel, Jason	120	453	1022	44.3	164	437	37.5	377	458	82.3	214	807	6.7	329	257	302	123	23	1447	12.1
94-98	Williams, Shammond	134	460	1012	45.5	233	578	40.3	292	344	84.9	55	332	2.5	399	271	164	92	2	1445	10.8
97-01	Haywood, Brendan	141	541	849	63.7	0	0	0.0	329	554	59.2	323	839	6.0	118	223	345	47	304	1411	10.0
98-02	Lang, Kris	128	576	1078	53.4	0	1	0.0	240	387	62.0	219	678	5.3	74	155	216	81	81	1392	10.9
66-69	Clark, Rusty	91	513	1003	51.1	0	0	0.0	313	448	69.9	0	929	10.2	35	0	282	0	0	1339	14.7
55-58	Brennan, Pete	81	413	991	41.7	0	0	0.0	506	715	70.8	0	854	10.5	0	0	248	0	0	1332	16.4
51-55	Lifson, Al	90	477	1211	39.4	0	0	0.0	368	581	63.3	0	154		0	0	0	0	0	1322	14.7
85-90	Madden, Kevin	134	519	893	58.1	29	84	34.5		346	66.2	0	475		217	210	199	100	35	1296	9.7
70-73	Karl, George	94	494	964	51.2	0	0	0.0	305	391	78.0	0	279	3.0	394	0	278	0	0	1293	13.8
99-01	Forte, Joseph	69	479	1055	45.4	111	302	36.8		273	81.0	99	399	5.8	210	169	138	121	12	1290	18.7
58-61	Larese, York	72	468	1057	44.3	0	0	0.0	351	441	79.6	0	407	5.7	73	0	206	0	0	1287	17.9
95-98	Carter, Vince	103	481	880	54.7	99	269	36.8	206	292	70.5	183	466	4.5	197	123	190	114	80	1267	12.3
71-74	Jones, Bobby	92	522	859	60.8	0	0	0.0	220	343		0	817		285	0	239	0	0	1264	13.7
96-00	Cota, Ed	138	438	969	45.2	93	250		292	398	73.4	106	517	3.7	1030	470	176	192	25	1261	9.1
02-05	Felton, Raymond	101	414	978	42.3		464				73.1	69			698	233	233	192	27	1260	12.5
95-99	Okulaja, Ademola	139	424	967	43.8	143	382			387		310	890		327	256		175	33	1254	9.0
83-87	Wolf, Joe	128	511	928	55.1	23	40		186		76.5	0	707		243	207	279	84	39	1231	9.6
79-82	Worthy, James	84	485	896	54.1	0	0	0.0	249		65.2	0	620		208	94	211	117	94	1219	14.5
02-05	May, Sean	77	308	862	51.3	0	11	0.0	329		71.7	267		10.0		183		100	94	1213	15.8
53-56	Vayda, Jerry	92	398	981	40.6	0	0	0.0	391		67.0	0	508		64	81	185		30	1187	12.9
80-84 87 01	Doherty, Matt	129	418	876	47.7 53.4	20	49 58		309 164		76.1	0	446 766		199	197	230		30	1165	9.0
87-91 93-96	Chilcutt, Pete	140	483	904 878	53.4	138	58 348	34.5			71.0 71.9	63	766 277		188	226	155		83 0	1150	8.2
93-96	McInnis, Jeff	100	403	869	45.9 50.1	138 47	348	31.8			64.3	185	436		435 266	200		108 70		1128	11.3
90-94 92-96	Reese, Brian Calabria, Dante	134 135	435 373	825	50.1 45.2	193		41.2			71.9	185 115	426		266 336	260 195	140 226		17 8	1113 1098	8.3
93-95	Stackhouse, Jerry	69	353	712	49.6	39	110	35.5			72.0	171	456		162	198	129		<u> </u>	1080	15.7
93-95 66-69	Bunting, Bill	95	398	774	51.4	0	0	0.0	273		74.0	0	612		42	0	264		0	1069	11.3
57-60	Shaffer, Lee	95 75	400	901	44.4	0	0	0.0	253		76.7	0	606		30	0		0	0	1053	14.0
68-71	Dedmon, Lee	89	378	786	48.1	0	0	0.0	263		67.8	0	729		180	0	303		0	1019	11.4
44-48	Dillon, John	03	380	700	70.1	0	0	0.0	258	000	07.0	U	123	0.2	100	0	000	0	U	1018	11.7
50-53	Grimaldi, Vince	81	424	1261	33.6	0	0	0.0	170	310	54.8									1018	12.6
73-77	LaGarde, Tommy	102	367	630	58.3	0	0	0.0	273		76.3	0	545	5.3	82	0	191	44	46	1007	9.9
	_a a a a a a a a a a a a a a a a a a a	102	501	500	55.0	U	~	٥.٠	_, 0	300	. 0.0	J	J 10	0.0	~-	~	101		.0	. 501	0.0

Note: Complete statistics are not available for players prior to the formation of the Atlantic Coast Conference in 1953-54.



## THE UNIVERSITY



Through its teaching, research and public service, the University of North Carolina is an educational and economic beacon for the people of North Carolina and beyond.

#### History

The University of North Carolina at Chapel Hill was the nation's first state university to open its doors and the only public university to award degrees in the 18th century.

Authorized by the N.C. Constitution in 1776, the university was chartered by the N.C. General Assembly Dec. 11, 1789, the same year George Washington first was inaugurated as president.

The cornerstone was laid for Old East, the nation's first state university building, Oct. 12, 1793. Hinton James, the first student, arrived from Wilmington, N.C., Feb. 12, 1795.

#### Location

The 729-acre central campus includes the two oldest state university buildings, Old East and Person Hall. Old East and Playmakers Theatre, an 1852 Greek-revival building are National Historic Landmarks.

The American Society of Landscape Architects selected the Carolina campus as one of the most beautifully landscaped spots in the country. That listing is among the praise affirming the charm of mighty oaks, majestic quadrangles, brick sidewalks and other landscaping synonymous with UNC.

Recent bond referendums have provided \$510 million for renovations, repairs and new buildings so 21st century students at Carolina can learn in a 21st century environment. UNC's total \$1.5 billion capital construction program is among the largest underway at any major American university.

UNC anchors one corner of the famed Research Triangle Park, which has played a vital role in nurturing the economic development of North Carolina.

#### Recent Rankings

Several national publications regularly publish rankings that list Carolina prominently in categories ranging from academic quality to affordability to diversity to public service to international presence. Recent highlights include:

✓ Fifth-best public university in U.S. News & World Report's 2007 "Best Colleges" guidebook. Affirmation as a national leader in student accessibility; first among public campuses and ninth overall in "Best Values," based on academic quality, net cost of attendance and average student debt. 54 percent of course sections enrolled fewer than 20 students – a key UNC measure of excellence.

✓ Kenan-Flagler Business School: tied for fifth among undergraduate programs; tied for second among public campuses.

✓ Fourth among public universities in "The Top American Research Universities," produced in December 2004 by the Lombardi Program on Measuring University Performance at the University of Florida.

✓ First among the 100 best public colleges combining great academics and affordable tuitions as ranked by Kiplinger's

Personal Finance. Carolina has been first five consecutive times.

✓ A "best value" among 81 schools chosen for "America's Best Value Colleges, 2006 Edition" by The Princeton Review/Random House for outstanding academics, relatively low costs, and generous financial aid packages.

✓ 14th – the highest ranking for any major public research university – in the 2004 "Black Enterprise-DayStar Top 50 Colleges and Universities for African Americans" list. This ranking was based on responses to questions about which schools were both a good academic and social fit for African-Americans.


✓ One of the nation's top universities in fostering social responsibility and public service, according to The Princeton Review and Campus Compact.

✓ Among the 20 very "best buy" public universities in the U.S. and Canada as judged by the 2005 Fiske Guide to Colleges based on the quality of the academic programs in relation to the cost of attendance.

✓ Degree programs or specialty areas from the schools of business, education, law, medicine, pharmacy, public health as well as the College of Arts and Sciences appeared prominently in the Spring 2005 edition of U.S. News & World Report's "America's Best Graduate Schools" issue.

✓ Kenan-Flagler Business School ranked 11th in BusinessWeek magazine's first-ever ranking of the best undergraduate business programs. That stacked up as fifth-best among the programs at public universities.







# UNIVERSITY ADMINISTRATION



#### <u>Dr. James Moeser</u> CHANCELLOR SEVENTH YEAR AT CAROLINA

Under the leadership of Dr. James Moeser, its ninth chancellor, the University of North Carolina at Chapel Hill embraces an ambitious vision for the future - to be America's leading public university.

Moeser has championed a nationally recognized commitment to improving the University's accessibility to

deserving low-income students. He leads an effort to strengthen the University's service to North Carolina's people and communities. He has overseen an unprecedented physical transformation of the main campus, the most successful private fund-raising campaign in University history, growth in faculty research, development of an academic plan and significant enhancements to undergraduate education.

Moeser's bold leadership resulted in the University's launch of the Carolina Covenant, a groundbreaking initiative to make a UNC education possible debt-free for low-income students. When announced in 2003, the Carolina Covenant was a first for a major U.S. public university. Other campuses including Harvard, Stanford, Virginia, Maryland, Michigan and the State of Wisconsin later created similar programs.

The University's ties to North Carolina are so important that Moeser began an effort in 2004 to strengthen connections between Carolina and the state. Through his "Carolina Connects" initiative, Moeser seeks to highlight and enhance how the University serves North Carolina's people and communities.

Moeser was unanimously elected chancellor in 2000 by the UNC Board of Governors and arrived after four years as chancellor of the University of Nebraska at Lincoln.

A concert organist, Moeser began his career at the University of Kansas, eventually becoming organ department chairman and School of Fine Arts dean. He served The Pennsylvania State University as dean of the College of Arts and Architecture and executive director of University Arts Services. He was vice president for academic affairs and provost of the University of South Carolina until becoming Nebraska's chancellor in 1996.

The Federal Bureau of Investigation appointed Moeser to the National Security Higher Education Advisory Board in 2005. He serves on the College Board's National Commission on Writing and two Association of American University committees studying the cost of research and internationalization. The NCAA selected him for its Presidential Task Force on the Future of Division I Intercollegiate Athletics and its fiscal responsibility subcommittee. He is part of the CEO Group of Six, a group of presidents and chancellors from the major athletic conferences.

A native of Colorado City, Texas, Moeser holds two degrees from the University of Texas: a bachelor of music with honors in 1961 and a master of music in musicology in 1964. The Graduate School at Texas honored him with its 2001 Outstanding Alumnus Award. He studied in Berlin and Paris on a Fulbright Scholarship and earned a doctorate from the University of Michigan in 1967.

Moeser is married to Dr. Susan Dickerson Moeser, a fellow concert organist and music lecturer and University organist at Carolina. His children are a son, Chris, an attorney in Phoenix, Ariz., and a daughter, Carter, a physical therapist in Tacoma, Wash.

#### **CAROLINA ATHLETICS EXECUTIVE STAFF**

Dick Baddour, Athletic Director

Larry Gallo, Senior Associate Athletic Director

Martina Ballen, Senior Associate A.D./Business & Finance

John Blanchard, Senior Associate A.D./Student-Athlete Services

Beth Miller, Senior Associate A.D./Olympic Sports

Willie Scroggs, Senior Associate A.D./Operations & Facilities

Clint Gwaltney, Associate A.D./Smith Center & Ticket Operations

Steve Kirschner, Associate A.D./Athletic Communications

Rick Steinbacher, Associate A.D./Marketing & Promotions

Jeff Connors, Assistant A.D./Strength & Conditioning

Ellen Culler, Assistant A.D./Football & Olympic Sports Operations

Susan Maloy, Assistant A.D./Eligibility & Certification

John Montgomery, Rams Club President



# Dick Baddour DIRECTOR OF ATHLETICS 40TH YEAR AT CAROLINA

Carolina is one of the most widely recognized and respected athletic programs in the country, known both for its commitment to academic integrity and competitive excellence in men's and women's sports. The leader of this 28-sport program is Goldsboro native Dick Baddour, who counts nine years as Director of Athletics among his 40

years of service to his alma mater.

The 1966 UNC graduate is committed to keeping the Tar Heels among the nation's elite, while maintaining the University's proud traditions of graduating its student-athletes and playing within NCAA and ACC rules. It's a balance Baddour often emphasizes to Carolina's coaches and staff.

"We want to be successful in every sport, but we also expect our coaches to recruit outstanding young people who are ready to excel academically, athletically and socially," says Baddour. "Fortunately, that has been the norm here for generations. That's why Carolina alumni are so proud of their athletics program – we have been blessed to compete successfully and we've been able to do that with great people."

In Baddour's nine years as Director of Athletics, the Tar Heels have won 49 Atlantic Coast Conference championships, eight more than Duke, which is second with 41 titles. Eighteen different UNC men's and women's sports have won ACC titles during his tenure. Carolina shared the ACC lead last year with five team titles.

In 2005-06, Carolina had 24 of 28 teams reach NCAA postseason competition and finished fourth in the NACDA Cup, which measures NCAA performance. This was the seventh time in the last nine years the Tar Heels were the highest finishing ACC program in the NACDA Cup. Carolina finished behind only Stanford, UCLA and Texas. It was Carolina's fifth consecutive Top 10 finish and seventh Top 10 showing during Baddour's tenure as athletic director. UNC has averaged a sixth-place finish in the last five years.

Carolina is the only school in the nation that has placed teams in a football bowl game, the NCAA Men's Basketball Final Four, the NCAA Women's Basketball Final

NACDA CUP FIN	SHES
1997-98	tied 2nd
1998-99	tied 17th
1999-2000	5th
2000-01	15th
2001-02	4th
2002-03	8th
2003-04	7th
2004-05	9th
2005-06	4th

## ACC TEAM CHAMPIONSHIPS,

1990-2000	
North Carolina	49
Duke	41
Virginia	33
Florida State	25
Clemson	20
Maryland	19
NC State	16
Georgia Tech	13
Wake Forest	5
Miami	4*
Virginia Tech	1*
Boston College	0**
* joined ACC in 2004-05	
** joined ACC in 2005-06	

Four and the NCAA Baseball College World Series in the last two seasons.

Two years ago, Baddour initiated the Carolina Leadership Academy, a training

program for student-athletes, coaches and administrators. The program develops leadership skills through interactive workshops, 360-degree feedback, one-on-one coaching, peer mentoring and educational resources. Nearly 600 student-athletes have received training in the first two years, which was viewed as an overwhelming success by UNC's coaches.

During Baddour's tenure, the Tar Heels have won national championships in men's basketball, men's and women's soccer and field hockey, won two football bowl games and had numerous Top 10 national finishes in Olympic Sports. UNC has had 20 individual national champions in the last five seasons.


Baddour began his UNC career in 1967 as assistant dean of men. In 1971 he became assistant dean of undergraduate admissions. He served as Assistant Dean at the UNC School of Law from 1983 to 1986. He served as the school's director of admissions and scholarship programs, head of personnel and supervisor of career planning and placement.

Baddour spent 11 years as John Swofford's top assistant before being named the Director of Athletics on June 25, 1997. In 2001, he received a Distinguished Service Medal from the UNC General Alumni Association.

Baddour and his wife, Lynda, have three children. Allen, a superior court judge for Orange and Chatham Counties, and his wife, Holly, have two sons, Henry and Jack; David, an attorney with RTP-based Womble-Carlyle, and his wife, Carey, have a daughter, Lauren, and son, Johnathan; Jennifer, a family therapist in private practice in Cary, is married to Kevin Snead.

## **DEAN E. SMITH CENTER**





arolina basketball is competing in the Dean E. Smith Center for the 22nd season. The Tar Heels have played 282 games in the Smith Center in front of a combined audience of more than 5.6 million fans. Carolina has a 235-47 record in the Smith Center, a dominant winning percentage of 83.3.

Last year, Carolina's average attendance was the third-best in the nation. The Tar Heels have been in the top five in the national attendance leaders in 19 of the last 20 seasons.

The Smith Center has recently undergone a number of facelifts to keep it on the cutting edge of basketball arenas. Four new, high-resolution video boards were installed for the 2005-06 season. The dimensions of the boards are 17.8 feet x 23.6 feet, making them some of the largest indoor boards in the country.

During the 2004-05 season, two 50-foot long, high-resolution ribbon video boards were added to the fascia around the upper level of the Smith Center. At the same time, a 40-foot video board was added to the scorer's table.

In the early 2000s, the UNC locker room and weight room were completely renovated. A new media center was built and the Bowles Room and Rams Club offices were retrofitted to include a practice gym.

In 2000-01, a special standing-room-only section reserved for students opened on the baseline closest to the Carolina bench. The Rams Club funded a \$150,000 renovation that allowed approximately 400 students to move

As a multi-purpose facility, the Smith Center has played host to a wide range of athletic events and concerts. In 1987, U.S. Olympic Festival basketball attracted a Smith Center record crowd of 23,713 for the gold medal game. In 1988, the venue served as the site of the first and second rounds of the NCAA East Regional. In 1994, the Smith Center hosted the NCAA Division I Wrestling Championships, attracting a three-day total of over 60,000 fans.

In 1999, the Smith Center and Koury Natatorium served as the basketball and aquatic venues for the 1999 Special Olympics World Summer Games.

CAROLINA IN THE

SMITH CENTER

Overall

Record

12-2

11-2

13-2 12-0

14-1

12-1

9-3

11-1

12-1

12-2

7-5

6-9 13-5

12-2

15-0

235-47

√Record versus non-conference oppo-

√All-time Smith Center attendance

nents is 109-12 (.901).

(.833)

1986–87

1987-88

1988-89

1991–92

1992–93

1993-94

1994\_95

1995-96

1996–97

1997-98

1998-99

1999-00

2001-02

2002-03

2003-04

Totals

ACC

6-2 8-0

6-2

126-35

Record

Kenny Rogers staged the first concert in the arena on April 12, 1986. Other entertainers to perform here include the Grateful Dead. Garth Brooks and James Taylor.

Adjacent to the Smith Center is the Maurice J. Koury Natatorium. The natatorium features an eight-lane, 50-meter pool.

The Smith Center and Koury Natatorium also host such community activities as the Chapel Hill High School Commencement, American Cancer Society Swim-for-Life, the Kenan-Flagler Business School Dedication, University Blood Drive, University Career Fairs and December and May Commencement Exercises. Thousands of school children visit the Smith Center annually.

Prior to moving into the Smith Center, Carolina played its home games at Carmichael Auditorium. The Tar Heels were 169-20 at Carmichael. UNC debuted there on Dec. 4, 1965, against William and Mary, and finished play on Jan. 4, 1986, in a win over NC State.

In May 1980, the Department of Athletics, in conjunction with the Educational Foundation, embarked on a mission to raise millions of dollars from private donations to construct an arena. The real inspiration for the fund-raising effort came from the campaign chairman, the late Hargrove "Skipper" Bowles.

Six years, 2,362 donors and over \$34 million later, the premiere basketball arena in America became a reality. Dedicated in September 1986 as the Dean Edwards Smith Center, the 300,000-square-foot structure stands on seven and one-half acres on the University's south campus. Over 20,000 cubic yards of rock were removed to make room for the 340-foot-wide, 380-foot-long and 140-foot-high building.

#### **GREAT GAMES**

The first game featured No. 1 Carolina defeating No. 3 Duke, 95-92, in a battle of unbeatens on Jan. 18, 1986. The first Tar Heel basket was scored by Carolina center Warren Martin off a pass from Kenny Smith. Since that first game, the Smith Center has been the site of many memorable moments in Tar Heel history.

✓ On Jan. 27, 1993, UNC trailed Florida State by 21 points with 11:48 to play in the game, but rallied for an 82-77 win. George Lynch's steal and dunk gave Carolina the lead.

✓ On Feb. 3, 1994, No. 2 Carolina beat No. 1 Duke, 89-78, in the first-ever matchup

> between the rivals in which the teams held the top two spots in the Associated Press poll.

> ✓ UNC and Duke repeated their No. 1 vs. No. 2 battle on Feb. 5, 1998, as the secondranked Tar Heels routed the top-rated Blue Devils, 97-73. Antawn Jamison scored 35 points that evening, one of three occasions he netted at least 35 points in the Smith Center.

> ✓ On Feb. 8, 1992, UNC rallied from 22 points down to beat Wake Forest, the largest comeback in school history.

> ✓ On Jan. 17, 2004, Rashad McCants' threepointer with 6.2 seconds remaining gave Carolina an 86-83 win over No. 1-ranked Connecticut. McCants scored UNC's last 10 points of the game.

✓ On March 6, 2005, Marvin Williams' three-point play with 17 seconds to go gave Carolina a 75-73 win over Duke to clinch the ACC regular-season title. Sean May had 26 points and 24 rebounds in the win.

# (entering 2006-07) is 5,670,094.

## THE SMITH CENTER JERSEYS One of the most prominent features in the

Smith Center is the series of banners rewarding the accomplishments of Carolina players and teams, including NCAA championship banners for 1956-57, 1981-82, 1992-93 and 2004-05, respectively. Also hanging high above the playing floor are 43 replica jerseys honoring Carolina's greatest individual standouts. To read more about the Smith Center jerseys, please see p. 128-137.



# SMITH CENTER RECORDS

#### **TEAM RECORDS: SINGLE-GAME**

**Note:** The "vs." designation means the record was established by UNC; the "by" designation means the record was established by an opposing team or a team competing in an NCAA Tournament game at the Dean E. Smith Center.

#### MOST POINTS

129 vs. VMI, Dec. 17, 1994 122 vs. Miami (Fla.), Dec. 6, 1986

#### MOST POINTS IN A HALF

77 vs. VMI, Dec. 17, 1994 (1st half) 72 vs. Miami (Fla.), Dec. 6, 1986 (1st half)

#### LARGEST MARGIN OF VICTORY BY UNC

68 vs. The Citadel, Feb. 18, 1991 (118-50) 53 vs. East Tennessee State, Feb. 18, 1987 (118-65) 53 vs. Cleveland State, Nov. 22, 2005 (112-55)

#### MOST POINTS IN A LOSS BY UNC

114 vs. Wake Forest, Dec. 20, 2003 (114-119) (3OT) 97 vs. lowa, Jan. 7, 1989 (97-98)

#### LARGEST MARGIN OF DEFEAT FOR UNC

29 vs. Duke, Jan. 31, 2002 (58-87) 22 vs. Wake Forest, Jan. 5, 2002 (62-84) 20 vs. Duke, Feb. 27, 1999 (61-81) 18 vs. NC State, Jan. 23, 2002 (59-77)

#### MOST OPPONENT POINTS

119 by Wake Forest, Dec. 20, 2003 (3OT) 99 by NC State, Feb. 22, 1992 98 by Iowa, Jan. 7, 1989 98 by Kentucky, Dec. 7, 2002

#### **FEWEST POINTS BY UNC**

50 vs. Princeton, Dec. 13, 1997 59 vs. NC State, Jan. 15, 1997

#### **FEWEST OPPONENT POINTS**

39 by Clemson, Feb. 16, 1995 42 by Central Florida, Dec. 2, 1989 42 by Princeton, Dec. 13, 1997

#### MOST POINTS, BOTH TEAMS 233 vs. Wake Forest, Dec. 20, 2003

(114-119) (3OT) 218 vs. VMI, Dec. 17, 1994 (129-89) 201 vs. Old Dominion, Dec. 1, 1992 (119-82)

#### **FEWEST POINTS, BOTH TEAMS**

92 vs. Princeton, Dec. 13, 1997 (50-42) 105 vs. Clemson, Feb. 16, 1995 (66-39)

#### MOST FIELD GOALS

53 vs. VMI, Dec. 17, 1994 48 vs. The Citadel, Feb. 18, 1991

#### **MOST FIELD GOAL ATTEMPTS**

91 by VMI, Dec. 17, 1995 90 vs. Wake Forest, Dec. 20, 2003 (3OT)

#### HIGHEST FIELD GOAL PERCENTAGE

.754 vs. Old Dominion, Dec. 1, 1992

#### HIGHEST FIELD GOAL PERCENTAGE IN A HALF

.857 vs. Old Dominion, Dec. 1, 1992 (24 of 28, 2nd half)

#### MOST FREE THROWS MADE

41 vs. Clemson, Jan. 28, 1998 37 vs. Louisville, Dec. 17, 1998 36 vs. Maryland, Feb. 15, 2004

#### MOST FREE THROW ATTEMPTS

59 vs. Clemson, Jan. 28, 1998

#### MOST THREE-POINT FIELD GOAL ATTEMPTS

42 by Clemson, Jan. 15, 1994 40 by VMI, Dec. 17, 1994 40 by Tennessee Tech, Dec. 12, 1999

#### MOST THREE-POINT FIELD GOALS MADE

17 vs. Florida State, Jan. 25, 1995 16 by Georgia Tech, Feb. 10, 1996 16 vs. NC A&T, Dec. 27, 2001

#### HIGHEST THREE-POINT FIELD GOAL

PERCENTAGE

(min. eight made)

.889 vs. Stetson, Dec. 3, 1986 (8 for 9)

#### MOST BLOCKED SHOTS

14 vs. NC State, Jan. 5, 1994 14 vs. Virginia, Feb. 19, 1994 14 vs. VMI, Dec. 17, 1994

#### MOST REBOUNDS

61 vs. Virginia, Jan. 21, 1999 60 vs. Buffalo, Dec. 8, 1998 60 vs. Middle Tennessee State, Feb. 1, 1997 60 vs. Cleveland State, Nov. 22, 2005

#### MOST ASSISTS

37 vs. VMI, Dec. 17, 1994 35 vs. Stetson, Dec. 3, 1986 35 vs. The Citadel, Feb. 18, 1991

#### MOST PERSONAL FOULS

41 by Clemson, Jan. 28, 1998 34 by Louisville, Dec. 17, 1998 34 by Cleveland State, Nov. 22, 2005

Cevin Cox



Tyler Hansbrough scored a Smith Centerrecord 40 points against Georgia Tech on Feb. 15, 2006.



Tar Heel fans stream onto the Smith Center floor after the 75-73 win over Duke on March 6, 2005.

## **SMITH CENTER RECORDS**





#### TEAM RECORDS: SEASON

Note: All records held by UNC

#### HIGHEST SCORING AVERAGE

95.2 in 1986-87 (1,238 in 13 games) 95.0 in 1988-89 (1,330 in 14 games)

95.0 in 1991-92 (1,425 in 15 games)

#### HIGHEST AVERAGE VICTORY MARGIN

26.5 in 2004-05 23.4 in 1986-87

#### HIGHEST SCORING AVERAGE PER GAME ALLOWED

83.2 in 1989–90 (1,082 in 13 games)

#### INDIVIDUAL RECORDS

#### HIGHEST FIELD GOAL PERCENTAGE

.577 in 1985-86 (237 of 411)

#### HIGHEST FREE THROW PERCENTAGE

.740 in 1986-87 (231 of 312)

#### HIGHEST THREE-POINT FIELD GOAL **PERCENTAGE**

.451 in 1986-87 (79 of 175)

#### MOST POINTS

#### (35 or More Points)

- Tyler Hansbrough vs. Georgia Tech, Feb. 15, 40 2006
- 38 Joseph Forte vs. Tulsa, Nov. 11, 2000
- 37 Lionel Simmons (LaSalle) vs. UNC, Jan. 9, 1988 36
- Joseph Forte vs. Florida State, Feb. 22, 2001 Antawn Jamison vs. Pittsburgh, Nov. 29, 1996 36
- Antawn Jamison vs. Maryland, Feb. 14, 1998 36
- Derrick Chievous (Missouri) vs. Rhode Island, 35 March 17, 1988 (NCAA Tournament)
- Len Bias (Maryland) vs. UNC. Feb. 20. 1986 35
- Antawn Jamison vs. Duke, Feb. 5, 1998 35

#### **MOST POINTS BY A TAR HEEL**

#### (30 or More Points)

- Tyler Hansbrough vs. Georgia Tech, Feb. 15, 40 2006
- 38 Joseph Forte vs. Tulsa, Nov. 11, 2000
- 36 Joseph Forte vs. Florida State, Feb. 22, 2001
  - Antawn Jamison vs. Pittsburgh, Nov. 29, 1996

- 36 Antawn Jamison vs. Maryland, Feb. 14, 1998
- 35 Antawn Jamison vs. Duke, Feb. 5, 1998
- 33 Joseph Forte vs. Virginia, Jan. 24, 2001
- 33 Antawn Jamison vs. Duke, March 2, 1997
- 31 J.R. Reid vs. NC State, Jan. 18, 1987
- Kevin Madden vs. UT-Chattanooga, Nov. 18, 31 1988
- 32 Sean May vs. Florida State, Mar. 3, 2005
- Scott Williams vs. Virginia, Jan. 13, 1990 31
- 30 Hubert Davis vs. Wake Forest, Feb. 8, 1992 Hubert Davis vs. NC State, Feb. 22, 1992 30
- 30 Rasheed Wallace vs. Pittsburgh, Nov. 29, 1994
  - Rashad McCants vs. Clemson, March 2, 2004

#### MOST POINTS (SEASON)

- Rashad McCants (2002-03)
- Tyler Hansbrough (2005-06)

#### HIGHEST SCORING AVERAGE (SEASON)

22.2 Antawn Jamison (1997-98) (266 in 13 games)

#### MOST GAMES SCORING IN DOUBLE FIGURES

- Rashad McCants (2002-03)
- Tyler Hansbrough (2005-06)

#### CONSECUTIVE GAMES SCORING IN DOUBLE FIGURES

Hubert Davis, 1990-92

#### MOST FG MADE (GAME)

- Antawn Jamison vs. Maryland, Feb. 14, 1998
- Derrick Chievous (Missouri) vs. Rhode Island, March 17, 1988

#### MOST FG MADE (SEASON)

- Rashad McCants (2002-03)
- Rashad McCants (2003-04)
- Tyler Hansbrough (2005-06)

#### HIGHEST FG PERCENTAGE (GAME)

1.000 Scott Williams vs. Virginia, Jan. 13, 1990 (12 of 12)

#### MOST THREE-POINT FG MADE (GAME)

- Dennis Scott (Georgia Tech), Jan. 28, 1989
- Drew Barry (Georgia Tech), Feb. 10, 1996
- Chris Whitney (Clemson), Feb. 17, 1993 8
- 8 Fred Vinson (Georgia Tech), Feb. 12, 1994 Dante Calabria vs. Florida State, Jan. 25, 1995
- Clint Harrison (NC State), Feb. 21, 1998 8
- Tony Stockman (Clemson), Feb. 27, 2002 8
- Rashad McCants vs. Clemson, March 2, 2004

#### MOST THREE-POINT FG MADE (SEASON)

- Rashad McCants (2002-03)
- Hubert Davis (1991-92)

#### **MOST 3-FG ATTEMPTS (GAME)**

Dennis Scott (Georgia Tech) vs. UNC, Jan. 28,

#### **HIGHEST 3-FG PERCENTAGE (GAME)**

#### (min. 5 made)

- 1.000 Geoff Brower (Florida State) vs. UNC, Feb. 24, 1996 (5 of 5)
- Clint Harrison (NC State) vs. UNC, Feb. 21, 1998 (8 of 9)
- Shammond Williams vs. Wake Forest, March 2, 1997 (6 of 7)
- Shammond Williams vs. Middle Tennessee State, Feb. 1, 1997 (5 of 6)

#### MOST FT MADE (GAME)

- Tyler Hansbrough vs. NC State, Jan. 7, 2006
- Tyler Hansbrough vs. Georgia Tech, Feb. 15,
- Jawad Williams vs. Maryland, Feb. 15, 2004
- Tyler Hansbrough vs. Miami, Jan. 14, 2006

#### MOST FT ATTEMPTS (GAME)

- Tyler Hansbrough vs. Georgia Tech, Feb. 15, 2006
- 17 J.R. Reid vs. Virginia, Jan. 16, 1988

#### **BEST FT PERCENTAGE (GAME)**

#### (min. 10 made)

- 1.000 J.R. Reid vs. Marquette, Feb. 15, 1987 (11 of 11)
- 1.000 Steve Bucknall vs. Clemson, Feb. 25, 1989
- 1.000 Petey Sessoms (Old Dominion) vs. UNC, Dec. 1, 1992 (10 of 10)
- 1.000 Kenny Inge (NC State) vs. UNC, Feb. 21, 1998 (10 of 10)
- 1.000 Kris Lang vs. NC State, Jan. 8, 2000 (10 of 10)

#### **BEST FT PERCENTAGE (SEASON)**

#### (min. 25 made)

- .905 Jeff Lebo, 1988-89 (38 of 42)
- Hubert Davis, 1991-92 (65 of 72)

#### MOST REBOUNDS (GAME)

- Sean May vs. Duke, Mar. 6, 2005
- 21 Sean May vs. Akron, Dec. 14, 2003
- Sean May vs. Duke, Feb. 5, 2004 21
- Ed Horton (Iowa) vs. UNC, Jan. 7, 1989
- Sean May vs. Kentucky, Dec. 4, 2004
- 18 Alvin Jones (Georgia Tech) vs. UNC, Feb. 3,

#### MOST ASSISTS (GAME)

- Raymond Felton vs. George Mason, Dec. 7,
- Jeff Lebo vs. UT-Chattanooga, Nov. 18, 1988
- Tyrone Bogues (Wake Forest) vs. UNC, Feb. 12, 1986

#### MOST STEALS (GAME)

- Derrick Phelps vs. Central Florida, Dec. 7,
- 8 Tyler Hansbrough vs. UNC Asheville, Dec. 28, 2005

#### MOST BLOCKED SHOTS (GAME)

- Brendan Haywood vs. Miami (Fla.), Dec. 4,
- Brendan Haywood vs. Tulsa, Nov. 11, 2000



36



# 2006-07 OPPONENT INFORMATION

4-Time NCAA Champs				
OPPONENT		Head Coach (Overall Record)	Conference	2006 Record (Conf. Rec.)
Basketball SID		SID Phones (Office, Cell)	SID Email	Internet Site
ARIZONA	Ж	Lute Olson (761-269, 33 yrs)	Pacific-10	20-13 (11-7, 4th)
Richard Paige	A	(520-621-4163, 520-850-2118)	rpaige@email.arizona.edu	arizonaathletics.com
<b>BOSTON COLLEGE</b>	R	Al Skinner (313-234, 18 yrs)	Atlantic Coast	28-8 (11-5, 3rd)
Dick Kelley	75	(617-552-3039, 617-388-5404)	kelleyri@bc.edu	bceagles.com
CLEMSON	000	Oliver Purnell (301-238, 19 yrs)	Atlantic Coast	19-13 (7-9, T-7th)
Philip Sikes		(864-656-1985, 864-525-4889)	Philips@clemson.edu	clemsontigers.com
DAYTON	DAYTON	Brian Gregory (56-37, 3 years)	Atlantic 10	14-17 (6-10, T-11th)
Doug Hauschild	KYEKS	(937-229-4390, 937-272-4503)	sid@udayton.edu	daytonflyers.com
DUKE	63	Mike Krzyzewski (753-250, 31 yrs)	Atlantic Coast	32-4 (14-2, 1st)
Jon Jackson		(919-684-2624, 919-491-1663)	jjackson@duke.edu	goduke.com
FLORIDA ATLANTIC	) PANY	Rex Walters (1st year)	Atlantic Sun	15-13 (14-6, 3rd)
Mike Boseak	(C)	(561-297-3063, 561-756-0653)	mboseak@fau.edu	fausports.com
FLORIDA STATE	6	Leonard Hamilton (265-268, 18 yrs)	Atlantic Coast	20-10 (9-7, 5th)
Chuck Walsh		(850-644-1077, 850-545-7039)	cwalsh@mailer.fsu.edu	seminoles.com
GARDNER-WEBB	out.	Rick Scruggs (331-258, 18 yrs)	Atlantic Sun	17-12 (13-7, 4th)
Marc Rabb	413	(704-406-4355, 704-974-3662)	mrabb@gardner-webb.edu	gwusports.com
GEORGIA TECH	2	Paul Hewitt (173-110, 9 years)	Atlantic Coast	11-17 (4-12, 11th)
Mike Stamus	HEIGHTON THE STATE OF THE STATE	(404-894-5445, 404-218-9723)	mike.stamus@gtaa.gatech.edu	ramblinwreck.com
HIGH POINT		Bart Lundy (163-83, 8 years)	Big South	16-13 (8-8, 5th)
Brian Morgan	哪	(336-841-4605, 336-848-7932)	bmorgan@highpoint.edu	highpointpanthers.com
IONA	-	Jeff Ruland (137-107, 8 years)	Metro Atlantic Athletic	23-8 (13-5, 2nd)
Brian Beyrer	Junivaria Ghits	(914-633-2334, 914-497-3136)	bbeyrer@iona.edu	iona.edu/gaels
KENTUCKY	T	Tubby Smith (365-133, 15 yrs)	Southeastern	22-13 (9-7, 3rd East)
Scott Stricklin		(859-257-3838)	stricklin@uky.edu	ukathletics.com
MARYLAND	0.7	Gary Williams (560-319, 28 yrs)	Atlantic Coast	19-13 (8-8, 6th)
Jason Yaman	N.	(301-314-8052)	jyaman@umd.edu	umterps.com
MIAMI		Frank Haith (34-29, 2 yrs)	Atlantic Coast	18-16 (7-9, T-7th)
Samuel Henderson	Ų	(305-284-3248, 305-803-2159)	shenderson@miami.edu	hurricanesports.com
UNC ASHEVILLE	400	Eddie Biedenbach (160-208, 13 yrs)	Big South	9-19 (6-10, 7th)
Mike Gore	Carrier Control	(828-251-6923, 828-215-6387)	mgore@unca.edu	uncabulldogs.com
NC STATE		Sidney Lowe (first year)	Atlantic Coast	22-10 (10-6, 4th)
Annabelle Vaughan		(919-515-2102, 919-819-8302)		•
OHIO STATE		Thad Matta (148-49, 6 years)	annabelle_vaughan@ncsu.edu Big Ten	26-6 (12-4, 1st)
Dan Wallenberg		(614-292-4095, 614-266-4306)	wallenberg.1@osu.edu	ohiostatebuckeyes.com
PENNSYLVANIA	PENN	Glen Miller (188-157)	Ivy League	20-9 (12-2, 1st)
	PENN	(215-898-9232, 267-278-7795)	mahoneyw@pobox.upenn.edu	pennathletics.com
Mike Mahoney RUTGERS			, , , , ,	
John Wooding	R	Fred Hill (first year) (732-445-4200, TBA)	Big East TBA	19-14 (7-9, T-9th)
				scarletknights.com
SACRED HEART		Dave Bike (428-386, 28 years)	Northeast	12-16 (8-10, 7th)
Gene Gumbs		(203-396-8127, 860-805-7957)	gumbsg@sacredheart.edu Atlantic 10	sacredheartpioneers.com
SAINT LOUIS	SAINTLOUIS	Brad Soderberg (191-134, 12 yrs)		16-13 (10-6, T-3rd)
Diana Koval	22.22	(314-977-3463, 314-369-6050)	kovaldl@slu.edu	slubillikens.com
VIRGINIA	$\mathbb{Z}$	Dave Leitao (95-84, 6 yrs)	Atlantic Coast	15-15 (7-9, T-7th)
Rich Murray		(434-982-5500, 434-981-4942)	rmurray@virginia.edu	virginiasports.com
VIRGINIA TECH	<b>V</b> 7	Seth Greenberg (258-214, 16 yrs)	Atlantic Coast	14-16 (4-12, 10th)
Bill Dyer	-	(540-231-8852, 540-998-5906)	wdyer@vt.edu	hokiesports.com
WAKE FOREST	$\mathbf{W}_{\mathbf{F}}$	Skip Prosser (276-130, 13 yrs)	Atlantic Coast	17-17 (3-13, 12th)
Dean Buchan	-	(336-758-5640, 336-287-8954)	buchandw@wfu.edu	wakeforestsports.com
WINTHROP	13	Gregg Marshall (165-77, 8 years)	Big South	23-8 (13-3, 1st)
Jack Frost		(803-323-2129, 803-984-3422)	frostj@winthrop.edu	winthropeagles.com

# MEDIA INFORMATION

#### **ATHLETIC COMMUNICATIONS**



Steve Kirschner
Associate Athletic Director
for Communications
(Basketball Contact Roy Williams/Credentials)

Office: (919) 962-2123/1376 Direct: (919) 962-7258 Home: (919) 968-1531 Mobile: (919) 475-2695 stevekirschner@unc.edu



### Matt Bowers Associate Athletic

Associate Athletic Communications Director, Director of Internet Services (Basketball Contact -Players/Photos)

Office: (919) 962-2123/1376 Direct: (919) 962-7259 Home: (919) 929-7814 Mobile: (919) 619-7021 mattbowers@unc.edu

#### **CREDENTIALS**

Send requests to Steve Kirschner at Athletic Communications, University of North Carolina, P.O. Box 2126, Chapel Hill, NC 27515-2126. Fax requests on letterhead stationery to (919) 962-0612 or email to stevekirschner@unc.edu.

Credentials will be mailed or held at media will call located in the UNC athletic communications office, which is on the second floor of the Smith Center just inside the media entrance.

Media with season credentials must contact Kirschner to guarantee a seat at individual games.

## INTERVIEWS & PRACTICE

Contact Kirschner with interview requests for Roy Williams or to attend practice. Williams has a weekly press conference at the Smith Center that is usually available to out-of-town media via teleconference.

Make player interview requests to Matt Bowers. Player interviews are done before practice. Freshmen are available for interviews once they have played in a regular-season contest.

Players are not available for interviews on game day or on non-practice days. All requests must be made through the athletic communications office. Players will not participate in radio call-in shows, but are available to tape radio interviews. Due to contractual obligations, Coach Williams is unavailable to participate in radio call-in shows.

#### POSTGAME PRESS CONFERENCES

Players are available in the lounge adjacent to the locker room for 20 minutes following each home game. Coach Williams holds a postgame press conference in the media room.

#### **ACC TELECONFERENCE**

Roy Williams is available each Monday (beginning in January 2007) at 11:10 a.m. on

## Roy Williams Press Conferences (all at 2 p.m. in Smith Center unless noted)

Thurs., Oct. 12, 2 p.m. (Preseason media day) Sun., Oct. 22, 1 p.m. in Greensboro (ACC media day) Monday, Nov. 13 (next game: Sacred Heart) Tuesday, Nov. 28 (next game: Ohio State) Friday, Dec. 1 (next game: Kentucky) Friday, Dec. 15 (next game: UNC Asheville) Thursday, Dec. 21 (next game: at Saint Louis) Wednesday, Dec. 27 (next game: Rutgers) Friday, Jan. 5 (next game: Florida State) Friday, Jan. 12 (next game: at Virginia Tech) Friday, Jan. 19 (next game: Georgia Tech) Friday, Feb. 2 (next game: at NC State) Tuesday, Feb. 6 (next game: at Duke) Friday, Feb. 16 (next game: at Boston College) Tuesday, Feb. 20 (next game: NC State) Saturday, Mar. 3 (next game: Duke) Tuesday, Mar. 6 (next game: ACC Tournament)

**Note:** should the team advance to New York in the NIT Tip-Off, there will be a press conference in New York on Tues., Nov. 21; Coach Williams and select players will be available for interviews in Tucson, Ariz., on Fri., Jan. 26, before the Arizona game.

the ACC teleconference. Please call Kirschner or Brian Morrison at the ACC at (336) 851-6062 for the number.

#### **PHOTO COMPOUND**

Photographers may transmit from the "Orange" locker room, adjacent to the visiting team's locker room. Jeffrey Camarati of UNC Athletic Communications coordinates this compound. Two dozen high-speed ethernet lines and an analog phone line are available. Statistics are brought to the photo compound.

Photographers are assigned floor shooting locations. Specific requests and special camera placements should be made ahead of time to Kirschner. Cameras are not permitted on the blue padding on the basket supports.

#### **FILING**

A dozen telephones are available in the media room. No courtside phone hookups are permitted at the Smith Center. High-speed wireless Internet access is available in the media room.

## PARKING, SMITH CENTER ENTRANCE

Media park in the Bowles Lot on Skipper Bowles Drive, adjacent to the Kenan-Flagler Business School. Spaces are not reserved. Directions: NC Hwy 15-101 to Manning Drive, turn onto Bowles Drive and the Bowles Lot will be on your right at the bottom of the hill.

The media entrance is located near the basketball and athletic communications offices. All briefcases, computer bags and photography equipment are subject to search for security purposes.

#### **TARHEELBLUE.COM**

Carolina's official internet website is TarHeelBlue.com. The media guide, statistics, game notes, roster, schedule, feature stories by Tar Heel Monthly publisher Adam Lucas, and past season archives are available there.



## TAR HEEL SPORTS NETWORK

Learfield Communications is the rights-holder for game broadcasts, Coach Williams' weekly live call-in show (each Monday evening at 7 p.m.) and TV show.

Woody Durham, former Tar Heel All-America center Eric Montross and Jones Angell make up the Tar Heel Sports Network broadcast team.

Durham is in his 36th year as voice of the Tar Heels. Montross earned All-America honors at Carolina in 1993 and 1994 and was the starting center on the 1993 NCAA champions.

Contact General Manager Gary Sobba and staff at (919) 419-8100.

See TarHeelBlue.com for more information on the Roy Williams TV show and for a list of radio stations that carry Carolina game broadcasts and coaches' shows.

#### **HUGH MORTON TRIBUTE**



The Carolina family lost one of its own when Hugh Morton (43) passed away on June 1, 2006.

Morton took some of the most famous photos in North Carolina history, including the image of Bill Guthridge, Larry Brown and Dean Smith (below).

